

# Metropolitan Nashville Government Department of Finance Office of Management and Budget



July 2021 Budget Accountability Report

# **BUDGET ACCOUNTABILITY REPORT**

SECTION - I

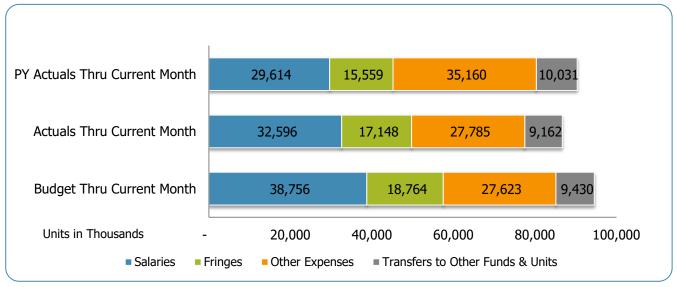
**SUMMARY** 

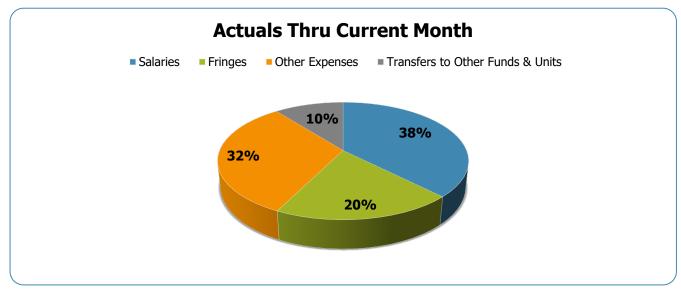
| Section I – Summary | Page |
|---------------------|------|
| o GSD               | 1    |
| o USD               | 3    |
| o MNPS Operating    | 5    |

# All Departments GSD General

| Groups  | Prior Annual<br>Budget   | Prior YTD<br>Budget    | Prior YTD<br>Actuals       | Prior YTD<br>Variance % | Prior YTD<br>Variance \$   | Current Annual<br>Budget | Current YTD<br>Budget | Current Month<br>Actuals | Current YTD<br>Actuals | Current YTD Variance % | Current YTD Variance \$ | FY22-FY21<br>Act. Variance |
|---|--------------------------|------------------------|----------------------------|-------------------------|----------------------------|--------------------------|-----------------------|--------------------------|------------------------|------------------------|-------------------------|----------------------------|
| EXPENSES & TRANSFERS:   | Duuget                   | Duuget                 | Actuals                    | Variance /0             | variance p                 | Duuget                   | Buuget                | Actuals                  | Actuals                | Variance /6            | variance p              | Act. Variance              |
| EXI LINGLO & TIVANOI LING.                                    |                          |                        |                            |                         |                            |                          |                       |                          |                        |                        |                         |                            |
| Salaries:   |                          |                        |                            |                         |                            |                          |                       |                          |                        |                        |                         |                            |
| Regular Pay   | 363,155,400              | 30,262,950             | 24,294,770                 | 80.3%                   | 5,968,180                  | 430,547,900              | 35,878,992            | 25,328,395               | 25,328,395             | 70.6%                  | 10,550,597              | 1,033,625                  |
| Overtime  | 10,752,800               | 896,067                | (145,143)                  | -16.2%                  | 1,041,210                  | 11,641,700               | 970,142               | 1,086,390                | 1,086,390              | 112.0%                 | (116,248)               | 1,231,533                  |
| All Other Salary Codes  | 46,101,100               | 3,841,758              | 5,464,412                  | 142.2%                  | (1,622,654)                | 22,881,800               | 1,906,817             | 6,181,234                | 6,181,234              | 324.2%                 | (4,274,417)             | 716,822                    |
|   |                          |                        |                            |                         |                            |                          |                       |                          |                        |                        |                         |                            |
| Total Salaries  | 420,009,300              | 35,000,775             | 29,614,039                 | 84.6%                   | 5,386,736                  | 465,071,400              | 38,755,950            | 32,596,019               | 32,596,019             | 84.1%                  | 6,159,931               | 2,981,980                  |
| Fringes   | 214,872,600              | 17,906,050             | 15,558,705                 | 86.9%                   | 2,347,345                  | 225,171,500              | 18,764,292            | 17,147,857               | 17,147,857             | 91.4%                  | 1,616,435               | 1,589,152                  |
| Tiniges   | 214,072,000              | 11,000,000             | 10,000,100                 | 00.070                  | 2,047,040                  | 220,171,000              | 10,704,202            | 11,141,001               | 17,147,007             | 01.470                 | 1,010,400               | 1,000,102                  |
| Other Expenses:   |                          |                        |                            |                         |                            |                          |                       |                          |                        |                        |                         |                            |
| Utilities   | 21,539,900               | 1,794,992              | 1,457,089                  | 81.2%                   | 337,903                    | 18,489,600               | 1,540,800             | 1,492,313                | 1,492,313              | 96.9%                  | 48,487                  | 35,224                     |
| Professional & Purchased Services                             | 72,459,200               | 6,038,267              | 6,703,706                  | 111.0%                  | (665,439)                  | 73,632,200               | 6,136,017             | 6,044,238                | 6,044,238              | 98.5%                  | 91,779                  | (659,468)                  |
| Travel, Tuition & Dues  | 1,871,300                | 155,942                | 92,096                     | 59.1%                   | 63,846                     | 2,799,400                | 233,283               | 177,654                  | 177,654                | 76.2%                  | 55,629                  | 85,558                     |
| Communications  | 7,449,800                | 620,817                | 547,942                    | 88.3%                   | 72,875                     | 8,667,900                | 722,325               | 504,073                  | 504,073                | 69.8%                  | 218,252                 | (43,869)                   |
| Repairs & Maintenance Services                                | 9,448,100                | 787,342                | 416,803                    | 52.9%                   | 370,539                    | 11,653,500               | 971,125               | 381,012                  | 381,012                | 39.2%                  | 590,113                 | (35,791)                   |
| Internal Service Fees   | 31,497,000               | 2,624,750              | 2,605,349                  | 99.3%                   | 19,401                     | 38,319,200               | 3,193,267             | 3,162,658                | 3,162,658              | 99.0%                  | 30,609                  | 557,309                    |
| All Other Expenses  | 128,692,400              | 10,724,367             | 23,337,358                 | 217.6%                  | (12,612,991)               | 177,915,100              | 14,826,258            | 16,023,289               | 16,023,289             | 108.1%                 | (1,197,031)             | (7,314,069)                |
| ·   |                          | ,                      | ,                          |                         | , , , ,                    | ,                        | ,                     | , ,                      | ,                      |                        | · · · · · · ·           | , , , ,                    |
| Total Other Expenses  | 272,957,700              | 22,746,475             | 35,160,343                 | 154.6%                  | (12,413,868)               | 331,476,900              | 27,623,075            | 27,785,237               | 27,785,237             | 100.6%                 | (162,162)               | (7,375,106)                |
| Transfers to Other Funds & Units                              | 137,140,000              | 11,428,333             | 10,030,745                 | 87.8%                   | 1,397,588                  | 113,159,500              | 9,429,958             | 9,161,878                | 9,161,878              | 97.2%                  | 268,080                 | (868,867)                  |
| TOTAL EXPENSES & TRANSFERS                                    | 1,044,979,600            | 87,081,633             | 90,363,832                 | 103.8%                  | (3,282,199)                | 1,134,879,300            | 94,573,275            | 86,690,991               | 86,690,991             | 91.7%                  | 7,882,284               | (3,672,841)                |
| TOTAL EXPENSES & TRANSPERS                                    | 1,044,979,000            | 07,001,033             | 90,303,032                 | 103.0 /6                | (3,202,199)                | 1,134,079,300            | 94,973,273            | 00,030,331               | 00,030,331             | 91.7/0                 | 1,002,204               | (3,072,041)                |
|   |                          |                        |                            |                         |                            |                          |                       |                          |                        |                        |                         |                            |
| REVENUES & TRANSFERS:   |                          |                        |                            |                         |                            |                          |                       |                          |                        |                        |                         |                            |
|   |                          |                        |                            |                         |                            |                          |                       |                          |                        |                        |                         |                            |
| Charges, Commissions & Fees                                   | 54,468,900               | 4,539,075              | 1,490,738                  | 32.8%                   | 3,048,337                  | 56,124,600               | 4,677,050             | 2,628,876                | 2,628,876              | 56.2%                  | 2,048,174               | 1,138,138                  |
| Other Covernments & Agencies                                  |                          |                        |                            |                         |                            |                          |                       |                          |                        |                        |                         |                            |
| Other Governments & Agencies:<br>Federal Direct               | 2 211 200                | 104 267                | (500 027)                  | 225.0%                  | 702 104                    | 2 249 700                | 270 725               | (210 760)                | (210 760)              | ) -117.7%              | E00 402                 | 280,069                    |
|   | 2,211,200                | 184,267                | (598,837)                  | -325.0%                 | 783,104                    | 3,248,700                | 270,725               | (318,768)<br>191         | • • •                  |                        | 589,493                 | 260,069                    |
| Fed Through State Pass-Through Fed Through Other Pass-Through | 2,033,300                | 169,442                | -                          | 0.0%<br>0.0%            | 169,442<br>650,000         | 3,078,300<br>7,200,000   | 256,525<br>600,000    | 4,502                    | 191<br>4,502           | 0.1%<br>0.8%           | 256,334<br>595,498      | 4,502                      |
| State Direct  | 7,800,000                | 650,000<br>6 560 567   | (12 001 670)               | -196.2%                 |                            | 103,264,100              |                       |                          |                        |                        |                         | 10,529,752                 |
| Other Government & Agencies                                   | 78,834,800<br>42,071,200 | 6,569,567<br>3,505,933 | (12,891,678)<br>35,501,266 | 1012.6%                 | 19,461,245<br>(31,995,333) | 7,146,300                | 8,605,342<br>595,525  | (2,361,926)<br>(41,527)  |                        |                        | 10,967,268<br>637,052   | (35,542,793)               |
| Other Government & Agencies                                   | 42,071,200               | 3,303,933              | 33,301,200                 | 1012.070                | (31,993,333)               | 7,140,300                | 393,323               | (41,321)                 | (41,321                | ) -7.070               | 037,032                 | (33,342,793)               |
| Total Other Governments & Agencies                            | 132,950,500              | 11,079,208             | 22,010,751                 | 198.7%                  | (10,931,543)               | 123,937,400              | 10,328,117            | (2,717,528)              | (2,717,528)            | -26.3%                 | 13,045,645              | (24,728,279)               |
|   |                          |                        |                            |                         |                            |                          |                       |                          |                        |                        |                         |                            |
| Other Revenue:  |                          |                        |                            |                         |                            |                          |                       |                          |                        |                        |                         |                            |
| Property Taxes  | 624,547,100              | 52,045,592             | 80,269                     | 0.2%                    | 51,965,323                 | 621,435,200              | 51,786,267            | 9,820,602                | 9,820,602              |                        | 41,965,665              | 9,740,333                  |
| Local Option Sales Tax  | 122,814,300              | 10,234,525             | (11,160,964)               | -109.1%                 | 21,395,489                 | 161,049,600              | 13,420,800            | -                        | -                      | 0.0%                   | 13,420,800              | 11,160,964                 |
| Other Tax, Licences & Permits                                 | 100,480,600              | 8,373,383              | (68,804)                   | -0.8%                   | 8,442,187                  | 142,965,000              | 11,913,750            | 5,437,888                | 5,437,888              | 45.6%                  | 6,475,862               | 5,506,692                  |
| Fines, Forfeits & Penalties                                   | 5,619,600                | 468,300                | 44,684                     | 9.5%                    | 423,616                    | 4,744,200                | 395,350               | 110,345                  | 110,345                | 27.9%                  | 285,005                 | 65,661                     |
| Compensation from Property                                    | 631,300                  | 52,608                 | 111,151                    | 211.3%                  | (58,543)                   | 698,500                  | 58,208                | 64,888                   | 64,888                 |                        | (6,680)                 | (46,263)                   |
| Miscellaneous Revenue   | 915,300                  | 76,275                 | 30,820                     | 40.4%                   | 45,455                     | 1,011,700                | 84,308                | 16,993                   | 16,993                 | 20.2%                  | 67,315                  | (13,827)                   |
| Total Other Revenue   | 855,008,200              | 71,250,683             | (10,962,844)               | -15.4%                  | 82,213,527                 | 931,904,200              | 77,658,683            | 15,450,716               | 15,450,716             | 19.9%                  | 62,207,967              | 26,413,560                 |
|   |                          |                        |                            |                         |                            |                          |                       |                          |                        |                        |                         |                            |
| Transfers From Other Funds & Units                            | 20,307,300               | 1,692,275              | 694,722                    | 41.1%                   | 997,553                    | 23,111,800               | 1,925,983             | 452,037                  | 452,037                | 23.5%                  | 1,473,946               | (242,685)                  |
| TOTAL REVENUE & TRANSFERS                                     | 1,062,734,900            | 88,561,242             | 13,233,367                 | 14.9%                   | 75,327,875                 | 1,135,078,000            | 94,589,833            | 15,814,101               | 15,814,101             | 16.7%                  | 78,775,732              | 2,580,734                  |
|   |                          |                        |                            |                         |                            |                          |                       |                          |                        |                        |                         |                            |

# **GSD Expenditures Summary** FY21-22 as of July 2021

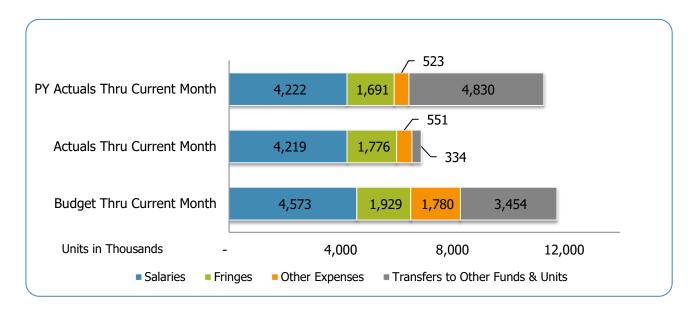


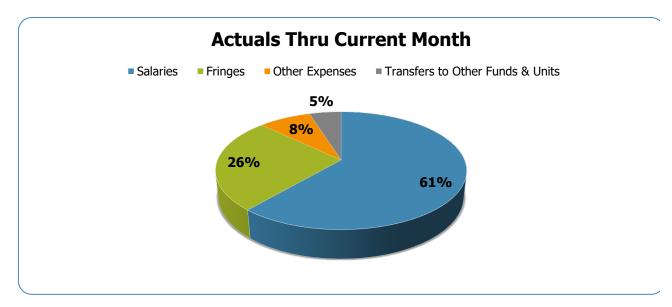


#### All Departments USD General

| Groups  | Prior Annual<br>Budget | Prior YTD<br>Budget | Prior YTD<br>Actuals | Prior YTD<br>Variance % | Prior YTD<br>Variance \$ | Current Annual<br>Budget | Current YTD<br>Budget | Current Month<br>Actuals | Current YTD<br>Actuals | Current YTD Variance % | Current YTD Variance \$               | FY22-FY21<br>Act. Variance |
|---|------------------------|---------------------|----------------------|-------------------------|--------------------------|--------------------------|-----------------------|--------------------------|------------------------|------------------------|---------------------------------------|----------------------------|
| EXPENSES & TRANSFERS:                           |                        |                     |                      |                         |                          |                          |                       |                          |                        | ,                      | , , , , , , , , , , , , , , , , , , , |                            |
| Salaries:                                       |                        |                     |                      |                         |                          |                          |                       |                          |                        |                        |                                       |                            |
| Regular Pay                                     | 50,429,000             | 4,202,417           | 2,643,923            | 62.9%                   | 1,558,494                | 53,993,500               | 4,499,458             | 2,888,874                | 2,888,874              | 64.2%                  | 1,610,584                             | 244,951                    |
| Overtime  | 1,015,200              | 84,600              | 252,112              | 298.0%                  | (167,512)                | 2,381,200                | 198,433               | 81,424                   | 81,424                 | 41.0%                  | 117,009                               | (170,688)                  |
| All Other Salary Codes                          | 999,700                | 83,308              | 1,326,327            | 1592.1%                 | (1,243,019)              | (1,500,400)              | (125,033)             | 1,248,581                | 1,248,581              | -998.6%                | (1,373,614)                           | (77,746)                   |
| Total Salaries                                  | 52,443,900             | 4,370,325           | 4,222,362            | 96.6%                   | 147,963                  | 54,874,300               | 4,572,858             | 4,218,879                | 4,218,879              | 92.3%                  | 353,979                               | (3,483)                    |
| Fringes   | 22,830,400             | 1,902,533           | 1,690,531            | 88.9%                   | 212,002                  | 23,149,400               | 1,929,117             | 1,775,636                | 1,775,636              | 92.0%                  | 153,481                               | 85,105                     |
| Other Expenses:                                 |                        |                     |                      |                         |                          |                          |                       |                          |                        |                        |                                       |                            |
| Utilities                                       | 8,067,200              | 672,267             | 10,331               | 1.5%                    | 661,936                  | 8,093,200                | 674,433               | 1,778                    | 1,778                  | 0.3%                   | 672,655                               | (8,553)                    |
| Professional & Purchased Services               | 152,700                | 12,725              | , <u> </u>           | 0.0%                    | 12,725                   | 15,000                   | 1,250                 | -                        | ´-                     | 0.0%                   | 1,250                                 | -                          |
| Travel, Tuition & Dues                          | 2,000                  | 167                 | 50                   | 30.0%                   | 117                      | 11,100                   | 925                   | 30                       | 30                     | 3.2%                   | 895                                   | (20)                       |
| Communications                                  | 57,900                 | 4,825               | 3,512                | 72.8%                   | 1,313                    | 87,900                   | 7,325                 | 3,430                    | 3,430                  | 46.8%                  | 3,895                                 | (82)                       |
| Repairs & Maintenance Services                  | 54,000                 | 4,500               | -                    | 0.0%                    | 4,500                    | 54,000                   | 4,500                 | (1,233)                  | (1,233)                | -27.4%                 | 5,733                                 | (1,233)                    |
| Internal Service Fees                           | 5,492,800              | 457,733             | 457,733              | 100.0%                  | 0                        | 6,011,800                | 500,983               | 500,983                  | 500,983                | 100.0%                 | 0                                     | 43,250                     |
| All Other Expenses                              | 3,997,500              | 333,125             | 51,112               | 15.3%                   | 282,013                  | 7,092,700                | 591,058               | 46,498                   | 46,498                 | 7.9%                   | 544,560                               | (4,614)                    |
| Total Other Expenses                            | 17,824,100             | 1,485,342           | 522,738              | 35.2%                   | 962,604                  | 21,365,700               | 1,780,475             | 551,486                  | 551,486                | 31.0%                  | 1,228,989                             | 28,748                     |
| Transfers to Other Funds & Units                | 40,592,800             | 3,382,733           | 4,830,367            | 142.8%                  | (1,447,634)              | 41,442,600               | 3,453,550             | 333,675                  | 333,675                | 9.7%                   | 3,119,875                             | (4,496,692)                |
| TOTAL EXPENSES & TRANSFERS                      | 133,691,200            | 11,140,933          | 11,265,998           | 101.1%                  | (125,065)                | 140,832,000              | 11,736,000            | 6,879,676                | 6,879,676              | 58.6%                  | 4,856,324                             | (4,386,322)                |
| REVENUES & TRANSFERS:                           |                        |                     |                      |                         |                          |                          |                       |                          |                        |                        |                                       |                            |
| Charges, Commissions & Fees                     | 1,458,500              | 121,542             | 67,521               | 55.6%                   | 54,021                   | 106,000                  | 8,833                 | 11,387                   | 11,387                 | 128.9%                 | (2,554)                               | (56,134)                   |
| Other Governments & Agencies:                   |                        |                     |                      |                         |                          |                          |                       |                          |                        |                        |                                       |                            |
| Other Governments & Agencies:<br>Federal Direct |                        |                     |                      | 0.0%                    |                          |                          |                       |                          |                        | 0.0%                   |                                       |                            |
| Fed Through State Pass-Through                  | _                      | _                   | _                    | 0.0%                    | -                        | _                        | _                     | _                        | _                      | 0.0%                   | _                                     | _                          |
| Fed Through Other Pass-Through                  | _                      | _                   | _                    | 0.0%                    | _                        | _                        | _                     | _                        | _                      | 0.0%                   | _                                     | _                          |
| State Direct                                    | 402,600                | 33,550              | _                    | 0.0%                    | 33,550                   | 522,600                  | 43,550                | _                        | _                      | 0.0%                   | 43,550                                | _                          |
| Other Government & Agencies                     | -                      | -                   | -                    | 0.0%                    | -                        | -                        | -                     | -                        | -                      | 0.0%                   | -                                     |                            |
| Total Other Governments & Agencies              | 402,600                | 33,550              | -                    | 0.0%                    | 33,550                   | 522,600                  | 43,550                | -                        | -                      | 0.0%                   | 43,550                                |                            |
| Other Bevenue                                   |                        |                     |                      |                         |                          |                          |                       |                          |                        |                        |                                       |                            |
| Other Revenue:                                  | 105 501 600            | 10 465 067          | 70                   | 0.00/                   | 10,465,895               | 121 050 500              | 10 000 075            | (70.040)                 | (70.040)               | 0.60/                  | 10 001 007                            | (70.004)                   |
| Property Taxes<br>Local Option Sales Tax        | 125,591,600            | 10,465,967          | 72                   | 0.0%<br>0.0%            | 10,405,895               | 131,050,500              | 10,920,875            | (70,212)                 | (70,212)               |                        | 10,991,087                            | (70,284)                   |
| Other Tax, Licences & Permits                   | 11,923,900             | 993,658             | (74,429)             |                         | 1,068,087                | 9,152,900                | 762,742               | -                        | -                      | 0.0%<br>0.0%           | 762,742                               | -<br>74,429                |
| Fines, Forfeits & Penalties                     | 11,323,300             | -                   | (14,428)             | 0.0%                    | 1,000,007                | J, 1JZ,JUU<br>-          | 102,142               | <u>-</u>                 | <u>-</u>               | 0.0%                   | 102,142                               | 14,423<br>-                |
| Compensation from Property                      | 100,000                | 8,333               | <u>-</u>             | 0.0%                    | 8,333                    | -<br>-                   | -<br>-                | -<br>-                   | -<br>-                 | 0.0%                   | -                                     |                            |
| Miscellaneous Revenue                           |                        |                     | 3,549                | 100.0%                  | (3,549)                  |                          | <u> </u>              | 1,296                    | 1,296                  | 100.0%                 | (1,296)                               | (2,253)                    |
| Total Other Revenue                             |                        |                     |                      |                         |                          |                          | 44.000.04=            | (00.040)                 | (22.242)               | 0.00/                  |                                       |                            |
|   | 137,615,500            | 11,467,958          | (70,808)             | -0.6%                   | 11,538,766               | 140,203,400              | 11,683,617            | (68,916)                 | (68,916)               | -0.6%                  | 11,752,533                            | 1,892                      |
| Transfers From Other Funds & Units              | 137,615,500            | 11,467,958          | (70,808)             | -0.6%<br>0.0%           | 11,538,766               | 140,203,400              | 11,683,617            | (68,916)                 | (68,916 <u>)</u><br>-  | 0.0%                   | 11,752,533                            | 1,892                      |

# **USD Expenditures Summary** FY21-22 as of July 2021

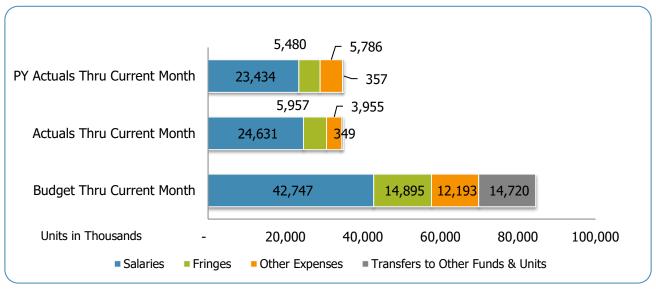


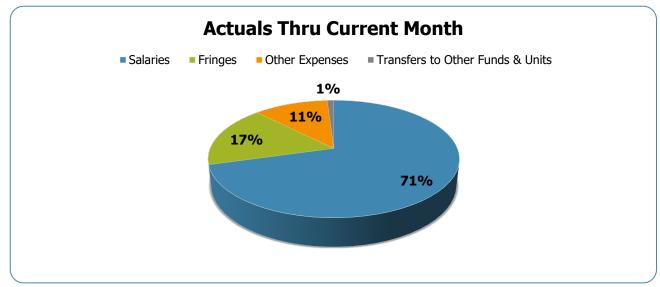


#### MNPS Operating

| Croups                             | Prior Annual<br>Budget | Prior YTD<br>Budget | Prior YTD<br>Actuals | Prior YTD Variance %      | Prior YTD Variance \$ | Current Annual<br>Budget | Current YTD<br>Budget | Current Month Actuals | Current YTD Actuals | Current YTD Variance % | Current YTD<br>Variance \$ | FY22-FY21<br>Act. Variance |
|------------------------------------|------------------------|---------------------|----------------------|---------------------------|-----------------------|--------------------------|-----------------------|-----------------------|---------------------|------------------------|----------------------------|----------------------------|
| Groups EXPENSES & TRANSFERS:       | Buugei                 | Buugei              | Actuals              | Variance %                | Variance \$           | Бийдег                   | Buuget                | Actuals               | Actuals             | Variance 76            | variance \$                | ACL. Variance              |
| EXPENSES & TRANSPERS.              |                        |                     |                      |                           |                       |                          |                       |                       |                     |                        |                            |                            |
| Salaries:                          |                        |                     |                      |                           |                       |                          |                       |                       |                     |                        |                            |                            |
| Regular Pay                        | 429,527,524            | 35,793,960          | 22,372,463           | 62.5%                     | 13,421,497            | 494,023,000              | 41,168,583            | 23,576,434            | 23,576,434          | 57.3%                  | 17,592,149                 | 1,203,971                  |
| Overtime                           | 1,905,400              | 158,783             | 45,571               | 28.7%                     | 113,212               | 2,439,200                | 203,267               | 109,515               | 109,515             | 53.9%                  | 93,752                     | 63,944                     |
| All Other Salary Codes             | 7,633,700              | 636,142             | 1,016,305            | 159.8%                    | (380,163)             | 16,502,100               | 1,375,175             | 944,604               | 944,604             | 68.7%                  | 430,571                    | (71,701)                   |
| Total Salaries                     | 439,066,624            | 36,588,885          | 23,434,339           | 64.0%                     | 13,154,546            | 512,964,300              | 42,747,025            | 24,630,553            | 24,630,553          | 57.6%                  | 18,116,472                 | 1,196,214                  |
| Fringes                            | 180,948,276            | 15,079,023          | 5,479,730            | 36.3%                     | 9,599,293             | 178,743,000              | 14,895,250            | 5,957,198             | 5,957,198           | 40.0%                  | 8,938,052                  | 477,468                    |
| Other Expenses:                    |                        |                     |                      |                           |                       |                          |                       |                       |                     |                        |                            |                            |
| Utilities                          | 25,408,000             | 2,117,333           | 1,045,121            | 49.4%                     | 1,072,212             | 24,156,000               | 2,013,000             | 1,155,246             | 1,155,246           | 57.4%                  | 857,754                    | 110,125                    |
| Professional & Purchased Services  | 41,362,300             | 3,446,858           | 1,341,119            | 38.9%                     | 2,105,739             | 47,909,200               | 3,992,433             | 871,325               | 871,325             | 21.8%                  | 3,121,108                  | (469,794)                  |
| Travel, Tuition & Dues             | 1,683,000              | 140,250             | (110,664)            | -78.9%                    | 250,914               | 1,864,700                | 155,392               | (195,117)             | (195,117)           |                        | 350,509                    | (84,453)                   |
| Communications                     | 2,252,800              | 187,733             | 12,902               | 6.9%                      | 174,831               | 2,462,100                | 205,175               | (67,988)              | (67,988)            |                        | 273,163                    | (80,890)                   |
| Repairs & Maintenance Services     | 5,218,800              | 434,900             | (156,271)            | -35.9%                    | 591,171               | 2,972,600                | 247,717               | (253,735)             | (253,735)           |                        | 501,452                    | (97,464)                   |
| Internal Service Fees              | 3,913,200              | 326,100             | 326,307              | 100.1%                    | (207)                 | 3,756,500                | 313,042               | 313,042               | 313,042             | 100.0%                 | (0)                        | (13,265)                   |
| All Other Expenses                 | 59,828,400             | 4,985,700           | 3,327,862            | 66.7%                     | 1,657,838             | 63,195,300               | 5,266,275             | 2,132,341             | 2,132,341           | 40.5%                  | 3,133,934                  | (1,195,521)                |
| All Other Expenses                 | 39,020,400             | 4,905,700           | 3,327,002            | 00.7 70                   | 1,037,030             | 03,193,300               | 3,200,273             | 2,132,341             | 2,132,341           | 40.376                 | 3,133,934                  | (1,193,321)                |
| Total Other Expenses               | 139,666,500            | 11,638,875          | 5,786,376            | 49.7%                     | 5,852,499             | 146,316,400              | 12,193,033            | 3,955,114             | 3,955,114           | 32.4%                  | 8,237,919                  | (1,831,262)                |
| Transfers to Other Funds & Units   | 173,970,700            | 14,497,558          | 357,083              | 2.5%                      | 14,140,475            | 176,637,900              | 14,719,825            | 348,889               | 348,889             | 2.4%                   | 14,370,936                 | (8,194)                    |
| TOTAL EXPENSES & TRANSFERS         | 933,652,100            | 77,804,342          | 35,057,528           | 45.1%                     | 42,746,814            | 1,014,661,600            | 84,555,133            | 34,891,754            | 34,891,754          | 41.3%                  | 49,663,379                 | (165,774)                  |
| REVENUES & TRANSFERS:              |                        |                     |                      |                           |                       |                          |                       |                       |                     |                        |                            |                            |
| Charges, Commissions & Fees        | 2,250,000              | 187,500             | (4,296)              | -2.3%                     | 191,796               | 2,250,000                | 187,500               | 52,454                | 52,454              | 28.0%                  | 135,046                    | 56,750                     |
| Other Governments & Agencies:      |                        |                     |                      |                           |                       |                          |                       |                       |                     |                        |                            |                            |
| Federal Direct                     | _                      | _                   | _                    | 0.0%                      | _                     | _                        | _                     | _                     | _                   | 0.0%                   | _                          | _                          |
| Fed Through State Pass-Through     | 500,000                | 41,667              | _<br>_               | 0.0%                      | 41,667                | 500,000                  | 41,667                | 4,050                 | 4,050               | 9.7%                   | 37,617                     | 4,050                      |
| Fed Through Other Pass-Through     | 500,000                | -1,007              | _                    | 0.0%                      | -1,007                | 500,000                  | +1,00 <i>1</i>        | -,000                 | -,000               | 0.0%                   | -                          | -,000                      |
| State Direct                       | 288,467,800            | 24,038,983          | (120,184)            |                           | 24,159,167            | 285,619,700              | 23,801,642            | 1,475                 | 1,475               | 0.0%                   | 23,800,167                 | 121,659                    |
| Other Government & Agencies        | 10,000                 | 833                 | 177                  | 21.2%                     | 656                   | 10,000                   | 833                   | 177                   | 177                 | 21.2%                  | 656                        | 121,009                    |
| Total Other Governments & Agencies | 288,977,800            | 24,081,483          | (120,007)            | -0.5%                     | 24,201,490            | 286,129,700              | 23,844,142            | 5,702                 | 5,702               |                        | 23,838,440                 | 125,709                    |
| Total Other Governments & Agencies | 200,911,000            | 24,001,403          | (120,007)            | -0.5 /6                   | 24,201,490            | 200,129,700              | 23,044,142            | 3,702                 | 3,702               | 0.0 /6                 | 23,030,440                 | 123,709                    |
| Other Revenue:                     |                        |                     |                      |                           |                       |                          |                       |                       |                     |                        |                            |                            |
| Property Taxes                     | 431,608,100            | 35,967,342          | 227                  | 0.0%                      | 35,967,115            | 458,308,900              | 38,192,408            | (13,183)              | (13,183)            | 0.0%                   | 38,205,591                 | (13,410)                   |
| Local Option Sales Tax             | 178,361,400            | 14,863,450          | (19,831,332)         | -133.4%                   | 34,694,782            | 250,083,200              | 20,840,267            | -                     |                     | 0.0%                   | 20,840,267                 | 19,831,332                 |
| Other Tax, Licences & Permits      | 17,182,100             | 1,431,842           | (735,091)            | -51.3%                    | 2,166,933             | 12,995,600               | 1,082,967             | 42,576                | 42,576              | 3.9%                   | 1,040,391                  | 777,667                    |
| Fines, Forfeits & Penalties        | 1,200                  | 100                 | -                    | 0.0%                      | 100                   | 1,200                    | 100                   | 75                    | 75                  | 75.0%                  | 25                         | 75                         |
| Compensation from Property         | 1,640,000              | 136,667             | 1,567                | 1.1%                      | 135,100               | 2,443,000                | 203,583               | 18,619                | 18,619              | 9.1%                   | 184,964                    | 17,052                     |
| Miscellaneous Revenue              | 150,000                | 12,500              | 143,223              | 1145.8%                   | (130,723)             |                          | 12,500                | 4,007                 | 4,007               | 32.1%                  | 8,493                      | (139,216)                  |
| Total Other Revenue                | 628,942,800            | 52,411,900          | (20,421,406)         | -39.0%                    | 72,833,306            | 723,981,900              | 60,331,825            | 52,094                | 52,094              | 0.1%                   | 60,279,731                 | 20,473,500                 |
| Transfers From Other Funds & Units | 13,481,500             | 1,123,458           | 4,820,862            | 429.1%                    | (3,697,404)           | 2,300,000                | 191,667               | _                     | _                   | 0.0%                   | 191,667                    | (4,820,862)                |
| TOTAL REVENUE & TRANSFERS          | 933,652,100            | 77,804,342          | (15,724,847)         |                           | 93,529,189            | 1,014,661,600            | 84,555,133            | 110,250               | 110,250             |                        | 84,444,883                 | 15,835,097                 |
| I O I AL INLIVERIOL & INANSFERS    | 333,032,100            | 11,004,342          | (13,724,047)         | - <u>4</u> U. <u>4</u> /0 | 33,323,103            | 1,014,001,000            | 04,000,100            | 110,230               | 110,230             | U. 1 /0                | 04,444,003                 | 10,000,001                 |

# MNPS Operating Fund Expenditures Summary FY21-22 as of July 2021





# **BUDGET ACCOUNTABILITY REPORT**

**SECTION - II** 

INTERNAL SERVICE, ENTERPRISE, AND SPECIAL FUNDS

| Section II – | Internal Service, Enterprise, and Special Funds             | <u>Page</u> |
|--------------|---|-------------|
|              |   |             |
| 0            | Report Card   | 1           |
| 0            | Administrative – Hotel Occupancy Funds                      | 4           |
| 0            | Administrative – Mediation Services Fund                    | 5           |
| 0            | Arts Commission – Grants                                    | 6           |
| 0            | Arts Commission – Percent for Public Art Staff              | 7           |
| 0            | Board of Fair Commissioners – Board of Fair Commissioners   | 8           |
| 0            | Board of Fair Commissioners – Grants/Sponsorships           | 9           |
| 0            | Codes Administration – Demolition Fund                      | 10          |
| 0            | County Clerk – Computer Fund                                | 11          |
| 0            | County Clerk – Fees   | 12          |
| 0            | Criminal Court Clerk – Computer Fund                        | 13          |
| 0            | Criminal Court Clerk – Victims Assistance Fund              | 14          |
| 0            | District Attorney – Fraud & Economic Crime                  | 15          |
| 0            | District Attorney – Grant                                   | 16          |
| 0            | District Attorney – Metro Major Drug Program                | 17          |
| 0            | District Attorney – Elderly and Vulnerable Adult Protection | 18          |
| 0            | District Energy System                                      | 19          |
| 0            | Farmers' Market   | 20          |
| 0            | Farmers' Market – Grants                                    | 21          |
| 0            | Finance – Grants  | 22          |
| 0            | Finance – Innovation Investment Fund                        | 23          |
| 0            | Finance – Treasury  | 24          |
| 0            | Fire – Grants   | 25          |
| 0            | Fire – Special Events                                       | 26          |
| 0            | General Services – Fleet Management                         | 27          |

| Section II – | Internal Service, Enterprise, and Special Funds                  | <u>Page</u> |
|--------------|--|-------------|
|              |  |             |
| 0            | General Services – Surplus Property Auction (E–Bid)              | 28          |
| 0            | General Sessions Court – DUI Offender                            | 29          |
| 0            | General Sessions Court – Grants                                  | 30          |
| 0            | General Sessions Court – Treatment Courts                        | 31          |
| 0            | Health – Animal Care and Control                                 | 32          |
| 0            | Health – Clean Air Funds   | 33          |
| 0            | Health – Grants  | 34          |
| 0            | Historical Commission – Grants                                   | 35          |
| 0            | Information Technology Service – Information Technology Services | 36          |
| 0            | Juvenile Court – Grants  | 37          |
| 0            | Juvenile Court Clerk – Computer Fund                             | 38          |
| 0            | Mayor's Office – Barnes Fund for Affordable Housing              | 39          |
| 0            | Mayor's Office – Donations                                       | 40          |
| 0            | Mayor's Office – Grants  | 41          |
| 0            | Metro Action Commission – Admin & Leasehold                      | 42          |
| 0            | Metro Action Commission – Headstart Grant                        | 43          |
| 0            | Metro Action Commission – CSBG Grant                             | 44          |
| 0            | Metro Action Commission – Summer Food Program                    | 45          |
| 0            | Metro Action Commission – CACFP                                  | 46          |
| 0            | Metro Action Commission – BF/AF Care Program                     | 47          |
| 0            | Metro Action Commission – Community Services Poverty Summit      | 48          |
| 0            | Metro Action Commission – LIHEAP Grant                           | 49          |
| 0            | Metro Action Commission – Kresge Foundation Grant                | 50          |
| 0            | Metro Action Commission – Youth Grant                            | 51          |
| 0            | Metro Action Commission – Workforce                              | 52          |

| Section II – | Internal Service, Enterprise, and Special Funds                | <u>Page</u> |
|--------------|--|-------------|
|              |  |             |
| 0            | Metro Action Commission – VOCA                                 | 53          |
| 0            | Metro Action Commission – MDHA                                 | 54          |
| 0            | Metro Action Commission – Rental Assistance                    | 55          |
| 0            | Metro Action Commission – Emergency Rental Assistance (ERA II) | 56          |
| 0            | Metro Action Commission – Donations                            | 57          |
| 0            | MNPS – Charter Schools   | 58          |
| 0            | MNPS – Print Shop  | 59          |
| 0            | MNPS – School Lunchroom  | 60          |
| 0            | Municipal Auditorium   | 61          |
| 0            | Office of Emergency Management – Grants                        | 62          |
| 0            | Office of Family Safety – Grants                               | 63          |
| 0            | Office of Family Safety – Donations                            | 64          |
| 0            | Parks & Recreation – Donations Fund                            | 65          |
| 0            | Parks & Recreation – Grants                                    | 66          |
| 0            | Parks & Recreation – Master Plan                               | 67          |
| 0            | Parks & Recreation – Resale Inventory                          | 68          |
| 0            | Parks & Recreation – Special Projects                          | 69          |
| 0            | Planning – Advance Planning & Research                         | 70          |
| 0            | Planning – Metro Area Computer Mapping                         | 71          |
| 0            | Police – Donations   | 72          |
| 0            | Police – Grants  | 73          |
| 0            | Police – Impound   | 74          |
| 0            | Police – Special Funds   | 75          |
| 0            | Police – Task Force Fund                                       | 76          |
| 0            | Public Library – Library Services                              | 77          |

| Section II – Internal Service, Enterprise, and Special Funds | Page |
|--|------|
|  |      |
| <ul> <li>Public Library – Special Projects</li> </ul>        | 78   |
| <ul> <li>Public Works/NDOT – Sidewalk Fund</li> </ul>        | 79   |
| <ul> <li>Public Works/NDOT – Surplus Parking Fund</li> </ul> | 80   |
| <ul> <li>Public Works/NDOT – Paving Fund</li> </ul>          | 81   |
| <ul> <li>Register of Deeds – Computer Fund</li> </ul>        | 82   |
| <ul> <li>Sheriff's Office – Grants</li> </ul>                | 83   |
| <ul> <li>Social Services – Donations</li> </ul>              | 84   |
| <ul> <li>Social Services – Grants</li> </ul>                 | 85   |
| <ul> <li>Sports Authority</li> </ul>                         | 86   |
| <ul> <li>State Trial Courts – Drug Enforcement</li> </ul>    | 87   |
| <ul> <li>State Trial Courts – Grants</li> </ul>              | 88   |
| <ul> <li>Water Services – Operations</li> </ul>              | 89   |
| <ul> <li>Water Services – Stormwater Operating</li> </ul>    | 90   |
| <ul> <li>Water Services – Solid Waste Operations</li> </ul>  | 91   |
| <ul> <li>Water Services – Solid Waste Grant</li> </ul>       | 92   |
| <ul> <li>Water Services – Tire Waste</li> </ul>              | 93   |

# Metro Government of Nashville BUDGET ACCOUNTABILITY REPORT CARD Enterprise, Internal Service and Special Revenue Funds Fiscal Year 2022 July 31, 2021



| Fund  | Department - Fund Name   | YTD Expense Variance % | YTD Expense<br>Variance \$ | YTD Revenue<br>Variance % | % FTEs Filled | Department<br>Submission |
|---|--|------------------------|----------------------------|---------------------------|---------------|--------------------------|
| 30031, 30041, 30042, 30043, 30044,<br>30045, 30046, 30047 & 30088 | Administrative - Hotel Occupancy Funds                               | -130.2%                | 6,938,696                  | -97.8%                    | N/A           | N/A                      |
| 30130   | Administrative - Mediation Services Fund                             | -100.0%                | 4,500                      | -91.6%                    | N/A           | N/A                      |
| 32241   | Arts Commission - Grant Fund   | -107.0%                | 11,179                     | -913.4%                   | N/A           | N/A                      |
| 30141   | Arts Commission - Percent for Public Art Staff                       | -130.2%                | 31,950                     | -97.8%                    | N/A           | N/A                      |
| 60156   | Board of Fair Commissioners  | -108.7%                | 287,383                    | -81.1%                    | N/A           | N/A                      |
| 30262   | Board of Fair Commissioners - Grants and Donations                   | -100.0%                | -                          | -100.0%                   | N/A           | N/A                      |
| 30600   | Codes - Demolition Fund  | -274.0%                | 62,800                     | -99.3%                    | N/A           | N/A                      |
| 30118   | County Clerk - Computer Fund   | -103.2%                | 7,313                      | -99.3%                    | N/A           | N/A                      |
| 30218, 30318  | County Clerk - Fees  | -100.3%                | 5,015                      | -99.2%                    | N/A           | N/A                      |
| 30034   | Criminal Court Clerk - Computer Fund                                 | -100.0%                | 17,992                     | -99.1%                    | N/A           | N/A                      |
| 33024   | Criminal Court Clerk - Victims Assistance Fund                       | -100.0%                | 4,208                      | -100.0%                   | N/A           | N/A                      |
| 30103   | District Attorney - Fraud & Economic Crime                           | -98.5%                 | 4,925                      | -99.7%                    | N/A           | N/A                      |
| 32219   | District Attorney - Grant Funds                                      | -39.4%                 | 11,189                     | -100.0%                   | N/A           | N/A                      |
| 30101   | District Attorney - Metro Major Drug Program                         | -59.0%                 | 44,217                     | -99.9%                    | N/A           | N/A                      |
| 30107   | District Attorney - Elderly and Vulnerable Adult Protection          | -130.2%                | 833                        | -99.9%                    | N/A           | N/A                      |
| 68201   | District Energy System   | -36.4%                 | 597,546                    | -100.0%                   | N/A           | N/A                      |
| 60152   | Farmers' Market - Operating Fund                                     | -78.8%                 | 134,395                    | -36.6%                    | N/A           | N/A                      |
| 30260   | Farmers Market - Grants and Donations                                | -130.2%                | -                          | -97.8%                    | N/A           | N/A                      |
| 30077   | Finance - Donations  | -100.0%                | 217                        | -99.5%                    | N/A           | N/A                      |
| 30215   | Finance - Innovation Investment Fund                                 | -100.0%                | 28,183                     | N/A                       | N/A           | N/A                      |
| 51180   | Finance - Treasury   | -41.1%                 | 39,910                     | -100.0%                   | N/A           | N/A                      |
| 30048, 32232  | Fire - Grants & Donations  | -100.0%                | -                          | 0.0%                      | N/A           | N/A                      |
| 30219   | Fire - Special Events  | -41.1%                 | 39,910                     | -100.0%                   | N/A           | N/A                      |
| 51154   | General Services - Fleet Management                                  | -68.8%                 | 1,468,086                  | 12.7%                     | N/A           | N/A                      |
| 61190   | General Services - Surplus Property Auction - E-Bid                  | -51.4%                 | 52,288                     | 76.5%                     | N/A           | N/A                      |
| 30102   | General Sessions Court - DUI Offender                                | 167.9%                 | (7,277)                    | -100.0%                   | N/A           | N/A                      |
| 32227   | General Sessions Court - Grant Fund                                  | -127.1%                | 15,402                     | -64.7%                    | N/A           | N/A                      |
| 30027, 32229  | General Sessions Court - Treatment Courts                            | 105.1%                 | (1,698)                    | -99.7%                    | N/A           | N/A                      |
| 30006, 30072  | Health - Animal Care and Control                                     | -93.3%                 | 3,189                      | 84.7%                     | N/A           | N/A                      |
| 30204, 30206  | Health - Clean Air Funds   | -31.8%                 | 9,806                      | -99.1%                    | N/A           | N/A                      |
| 32200   | Health - Grant Fund  | -31.7%                 | 871,918                    | -87.6%                    | N/A           | N/A                      |
| 32211   | Historical Commission - Grant Fund                                   | -100.0%                | -                          | -100.0%                   | N/A           | N/A                      |
| 51137   | Information Technology Services - Information<br>Technology Services | -13.1%                 | 409,219                    | -11.2%                    | N/A           | N/A                      |
| 32226   | Juvenile Court - Grant Fund  | -36.5%                 | 77,433                     | -100.0%                   | N/A           | N/A                      |
| 30122   | Juvenile Court Clerk - Computer Fund                                 | -100.0%                | 2,800                      | -44.3%                    | N/A           | N/A                      |
| 30114   | Mayor's Office - Barnes Fund for Affordable Housing                  | -79.8%                 | 1,827,683                  | -99.8%                    | N/A           | N/A                      |
| 30076   | Mayor's Office - Donations   | -100.0%                | 25                         | -100.0%                   | N/A           | N/A                      |
| 32004, 32305  | Mayor's Office - Grant Funds   | -100.0%                | -                          | -100.0%                   | N/A           | N/A                      |

#### Metro Government of Nashville BUDGET ACCOUNTABILITY REPORT CARD Enterprise, Internal Service and Special Revenue Funds Fiscal Year 2022



July 31, 2021 **YTD Expense YTD Expense YTD Revenue Department** % FTEs Filled **Fund Department - Fund Name** Variance \$ Variance % Variance % Submission 31500 Metro Action Commission - Admin & Leasehold N/A N/A (524,034)188.6% 31502 **Metro Action Commission - Headstart Grant** -25.5% 434,743 N/A N/A **Metro Action Commission - LIHEAP Grant** 337,478 31503 -57.2% -57.3% N/A N/A 31504 138.667 Metro Action Commission - CSBG Grant -55.3% -55.8 N/A N/A **Metro Action Commission - Summer Food Program** 31505 16.1% (23, 266)116.7% N/A N/A -112.6% N/A 31506 **Metro Action Commission - CACFP** 157,652 N/A **-96.3**° 31508 Metro Action Commission - BF/AF Care Program -102.8% 99.830 -100.0 N/A N/A **Metro Action Commission - Community Srvs Poverty** -100.0% 2,092 31514 N/A N/A 31521 **Metro Action Commission - Kresge Foundation** -33.3% 12.684 N/A N/A -99.9 31522 **Metro Action Commission - Youth Grant** 48.3% (128, 915)298.3% N/A N/A 31523 **Metro Action Commission - Workforce** -53.7% 20,428 728.6% N/A N/A 31524 **Metro Action Commission - VOCA** -100.0% 52,425 N/A N/A 31501, 31511, 31512, 31519 **Metro Action Commission - All Other Funds** -100.0% 0.0% N/A N/A 31525 Metro Action Commissoin - CDBG - CV- MDHA -130.2% 0.0% N/A N/A (4,844,250)31526 **Metro Action Commission - Rental Assistance** N/A N/A 288 6% 828853.2% 31527 Metro Action Commission - Emergency Rental -100.0% 0.0% N/A N/A Assistance (ERA II) 35135 -122.6% 16,844,314 N/A N/A **MNPS - Charter Schools** -100.0° 55146 MNPS - Print Shop -80.5% 40,254 N/A N/A 35158 MNPS - School Lunchroom -85.1% 3,363,382 **-97.4**% N/A N/A 60161 Municipal Auditorium -56.8% 100,648 -242.59 N/A N/A Office of Emergency Management - Grant Funds 32250 -949.7% 315,618 N/A N/A Office of Family Safety - Grant Funds 32051, 32233 -33.3% 29,545 4.5% N/A N/A 32104 Office of Family Safety - Donations -130.2% 0.0% N/A N/A 30087 Parks & Recreation - Donation Fund (12,828)0.0% N/A N/A 0.0% 32300 Parks & Recreation - Grant Funds -198.0% 32,745 7.5% N/A N/A 33000 Parks & Recreation - Master Plan 14,454 N/A N/A -75.7% \_74 59 51.6% 30802 Parks & Recreation - Resale Inventory N/A N/A 178.29 (319, 360)30801 Parks & Recreation - Special Projects (10,754)169.0% N/A N/A 30702 Planning - Advance Planning & Research -100.0% 20.000 1100.4% N/A N/A 30764 Planning - Metro Area Computer Mapping (59,718)N/A N/A Police - Donations N/A N/A -100.0% 708 0.0% 30084, 30086, 30090, 30091, 30201, Police - Grant Funds 200,348 -60.0% N/A N/A -226.7% 32231, 32233, 30319 Police - Impound -100.0% 41.667 N/A N/A 61200 -73.0% 30146, 30147, 30149, 30151, 30154, Police - Special Funds -89.1% 254,426 -96.8% N/A N/A 30155, 30156, 30157, 30159 -2.3% 9,840 30200 Police - Task Force Fund -7.0% N/A N/A 30401 **Public Library - Library Services** 90.221 N/A N/A -89.5% -90.9° 30404 Public Library - Special Projects -103.4% 11,544 19.3% N/A N/A Public Works/NDOT - Sidewalk 30508 -100.0% 291,667 -8.1% N/A N/A 30509 **Public Works/NDOT - Surplus Parking Fund** -141.0% 696,325 N/A N/A -39.0% 30511 Public Works/NDOT - Paving Fund -100.0% 333,498 -100.0% N/A N/A 30004 Register of Deeds - Computer Fund 192 -100.0% -100.0° N/A N/A 32230 Sheriff's Office - Grant Funds 0.0% 1,777 0.0% N/A N/A 30007, 30137 **Social Services - Donations** -100.0% 0.0% N/A N/A 32137, 32237 N/A N/A Social Services - Grant Funds (87,313)296.1% 147.7% 60008 **Sports Authority** -78.3% 99,203 N/A N/A

# Metro Government of Nashville BUDGET ACCOUNTABILITY REPORT CARD Enterprise, Internal Service and Special Revenue Funds Fiscal Year 2022



July 31, 2021

| Fund  | Department - Fund Name                  | YTD Expense<br>Variance % | YTD Expense<br>Variance \$ | YTD Revenue<br>Variance % | % FTEs Filled | Department<br>Submission |
|-------|---|---------------------------|----------------------------|---------------------------|---------------|--------------------------|
| 30020 | State Trial Courts - Drug Enforcement   | -21.9%                    | 5,572                      | -74.0%                    | N/A           | N/A                      |
| 32228 | State Trial Courts - Grant Funds        | -29.6%                    | 79,491                     | -83.3%                    | N/A           | N/A                      |
| 67331 | Water Services - Operations             | 19.7%                     | (2,508,126)                | -15.6%                    | N/A           | N/A                      |
| 67431 | Water Services - Stormwater             | -7.0%                     | 167,425                    | 18.8%                     | N/A           | N/A                      |
| 30501 | Water Services - Solid Waste Operations | 0.0%                      | 879,053                    | 0.0%                      | N/A           | N/A                      |
| 30502 | Water Services - Solid Waste Grant      | -100.0%                   | -                          | -100.0%                   | N/A           | N/A                      |
| 30503 | Water Services - Tire Waste             | -100.0%                   | -                          | -99.9%                    | N/A           | N/A                      |

Information submitted on time; Revenue meets or exceeds budget; Expenses within or under budget Revenue 0.1% - 5% below budget; Expenses 0.1% - 5% over budget Information not submitted on time; Revenue greater than 5% under budget; Expenses greater than 5% over budget Submitted On Time Submitted Late

Not Submitted

#### Administrative Hotel Funds

| Groups                             | Prior Annual<br>Budget | Prior YTD<br>Budget | Prior YTD<br>Actuals | Prior YTD<br>Variance % | Prior YTD<br>Variance \$ | Current Annual<br>Budget | Current YTD<br>Budget | Current Month<br>Actuals | Current YTD<br>Actuals | Current YTD Variance % |           | FY22-FY21<br>Act. Variance |
|------------------------------------|------------------------|---------------------|----------------------|-------------------------|--------------------------|--------------------------|-----------------------|--------------------------|------------------------|------------------------|-----------|----------------------------|
| EXPENSES & TRANSFERS:              |                        |                     |                      |                         |                          |                          |                       |                          |                        |                        |           |                            |
| Salaries:                          |                        |                     |                      |                         |                          |                          |                       |                          |                        |                        |           |                            |
| Regular Pay                        | -                      | -                   | -                    | 0.0%                    | -                        | -                        | -                     | -                        | -                      | 0.0%                   | _         | -                          |
| Overtime                           | -                      | -                   | -                    | 0.0%                    | _                        | -                        | -                     | -                        | -                      | 0.0%                   | -         | -                          |
| All Other Salary Codes             |                        | -                   |                      | 0.0%                    |                          | -                        | -                     | -                        | -                      | 0.0%                   | _         |                            |
| Total Salaries                     |                        | -                   | -                    | 0.0%                    | -                        | -                        | -                     | -                        | -                      | 0.0%                   | -         |                            |
| Fringes                            |                        | -                   | -                    | 0.0%                    | -                        | -                        | -                     | -                        | -                      | 0.0%                   | -         |                            |
| Other Expenses:                    |                        |                     |                      |                         |                          |                          |                       |                          |                        |                        |           |                            |
| Utilities                          | _                      | _                   | _                    | 0.0%                    | _                        | _                        | _                     | -                        | _                      | 0.0%                   | _         | _                          |
| Professional & Purchased Services  | -                      | -                   | -                    | 0.0%                    | _                        | -                        | -                     | -                        | -                      | 0.0%                   | -         | -                          |
| Travel, Tuition & Dues             | -                      | -                   | -                    | 0.0%                    | _                        | -                        | -                     | -                        | -                      | 0.0%                   | -         | -                          |
| Communications                     | 12,742,200             | 1,061,850           | -                    | 0.0%                    | 1,061,850                | 20,068,700               | 1,672,392             | (1,717,839)              | (1,717,839)            |                        | 3,390,231 | (1,717,839)                |
| Repairs & Maintenance Services     | -                      | -                   | -                    | 0.0%                    | -                        | -                        | -                     | -                        | -                      | 0.0%                   | -         | -                          |
| Internal Service Fees              | -                      | -                   | -                    | 0.0%                    | -                        | -                        | -                     | -                        | -                      | 0.0%                   | -         | -                          |
| All Other Expenses                 | 34,714,700             | 2,892,892           |                      | 0.0%                    | 2,892,892                | 34,812,600               | 2,901,050             | 109,968                  | 109,968                | 3.8%                   | 2,791,082 | 109,968                    |
| Total Other Expenses               | 47,456,900             | 3,954,742           | -                    | 0.0%                    | 3,954,742                | 54,881,300               | 4,573,442             | (1,607,871)              | (1,607,871)            | -35.2%                 | 6,181,313 | (1,607,871)                |
| Transfers to Other Funds & Units   | 8,586,300              | 715,525             | -                    | 0.0%                    | 715,525                  | 9,088,600                | 757,383               | -                        | -                      | 0.0%                   | 757,383   |                            |
| TOTAL EXPENSES & TRANSFERS         | 56,043,200             | 4,670,267           |                      | 0.0%                    | 4,670,267                | 63,969,900               | 5,330,825             | (1,607,871)              | (1,607,871)            | -30.2%                 | 6,938,696 | (1,607,871)                |
| REVENUES & TRANSFERS:              |                        |                     |                      |                         |                          |                          |                       |                          |                        |                        |           |                            |
| Charges, Commissions & Fees        |                        | -                   | <u>-</u>             | 0.0%                    | -                        | <u>-</u>                 |                       | -                        |                        | 0.0%                   |           |                            |
| Other Governments & Agencies:      |                        |                     |                      |                         |                          |                          |                       |                          |                        |                        |           |                            |
| Federal Direct                     | _                      | _                   | _                    | 0.0%                    | _                        | _                        | _                     | -                        | _                      | 0.0%                   | _         | _                          |
| Fed Through State Pass-Through     | _                      | _                   | -                    | 0.0%                    | _                        | -                        | -                     | -                        | -                      | 0.0%                   | -         | -                          |
| Fed Through Other Pass-Through     | -                      | -                   | -                    | 0.0%                    | -                        | -                        | -                     | -                        | -                      | 0.0%                   | -         | -                          |
| State Direct                       | -                      | -                   | -                    | 0.0%                    | -                        | -                        | -                     | -                        | -                      | 0.0%                   | -         | -                          |
| Other Government & Agencies        |                        | -                   | -                    | 0.0%                    | -                        | -                        | -                     | -                        | -                      | 0.0%                   | -         |                            |
| Total Other Governments & Agencies |                        | -                   | -                    | 0.0%                    | -                        | -                        | -                     | -                        | -                      | 0.0%                   | -         |                            |
| Other Revenue:                     |                        |                     |                      |                         |                          |                          |                       |                          |                        |                        |           |                            |
| Property Taxes                     | -                      | -                   | -                    | 0.0%                    | -                        | _                        | _                     | -                        | _                      | 0.0%                   | _         | _                          |
| Local Option Sales Tax             | -                      | -                   | -                    | 0.0%                    | -                        | -                        | -                     | -                        | -                      | 0.0%                   | -         | -                          |
| Other Tax, Licences & Permits      | 56,043,200             | 4,670,267           | (107,731)            | -2.3%                   | 4,777,998                | 62,558,400               | 5,213,200             | 110,590                  | 110,590                | 2.1%                   | 5,102,610 | 218,321                    |
| Fines, Forfeits & Penalties        | -                      | -                   | -                    | 0.0%                    | -                        | -                        | -                     | -                        | -                      | 0.0%                   | -         | -                          |
| Compensation from Property         | -                      | -                   | _                    | 0.0%                    | _                        | -                        | -                     | -                        | -                      | 0.0%                   | _         | -                          |
| Miscellaneous Revenue              |                        | -                   | 1,329                | 100.0%                  | (1,329)                  | -                        | -                     | 1,726                    | 1,726                  | 100.0%                 | (1,726)   | 397                        |
| Total Other Revenue                | 56,043,200             | 4,670,267           | (106,402)            | -2.3%                   | 4,776,669                | 62,558,400               | 5,213,200             | 112,316                  | 112,316                | 2.2%                   | 5,100,884 | 218,718                    |
| Transfers From Other Funds & Units |                        | -                   | -                    | 0.0%                    | -                        | -                        | -                     | -                        | -                      | 0.0%                   | -         |                            |
| TOTAL REVENUE & TRANSFERS          | 56,043,200             | 4,670,267           | (106,402)            | -2.3%                   | 4,776,669                | 62,558,400               | 5,213,200             | 112,316                  | 112,316                | 2.2%                   | 5,100,884 | 218,718                    |

# Administrative DA Mediation Services Fund

| Groups                             | Prior Annual<br>Budget | Prior YTD<br>Budget | Prior YTD<br>Actuals | Prior YTD<br>Variance % | Prior YTD<br>Variance \$ | Current Annual<br>Budget | Current YTD<br>Budget | Current Month<br>Actuals | Current YTD<br>Actuals |        |       | FY22-FY21<br>Act. Variance |
|------------------------------------|------------------------|---------------------|----------------------|-------------------------|--------------------------|--------------------------|-----------------------|--------------------------|------------------------|--------|-------|----------------------------|
| EXPENSES & TRANSFERS:              |                        | _                   |                      |                         |                          | <u>-</u>                 |                       |                          |                        |        |       |                            |
| Salaries:                          |                        |                     |                      |                         |                          |                          |                       |                          |                        |        |       |                            |
| Regular Pay                        | -                      | -                   | -                    | 0.0%                    | -                        | -                        | -                     | -                        | -                      | 0.0%   | -     | -                          |
| Overtime                           | -                      | -                   | -                    | 0.0%                    | -                        | -                        | -                     | -                        | -                      | 0.0%   | -     | -                          |
| All Other Salary Codes             |                        | -                   | -                    | 0.0%                    | -                        | -                        | -                     | -                        | -                      | 0.0%   | -     | <u>-</u>                   |
| Total Salaries                     |                        | _                   |                      | 0.0%                    | -                        | <u>-</u>                 | -                     | -                        |                        | 0.0%   |       |                            |
| Fringes                            |                        | -                   | -                    | 0.0%                    | -                        | -                        | -                     | -                        | -                      | 0.0%   | -     |                            |
| Other Expenses:                    |                        |                     |                      |                         |                          |                          |                       |                          |                        |        |       |                            |
| Utilities                          | _                      | -                   | _                    | 0.0%                    | -                        | _                        | -                     | _                        | _                      | 0.0%   | _     | _                          |
| Professional & Purchased Services  | _                      | -                   | _                    | 0.0%                    | -                        | _                        | -                     | -                        | _                      | 0.0%   | -     | -                          |
| Travel, Tuition & Dues             | -                      | -                   | -                    | 0.0%                    | -                        | -                        | -                     | -                        | -                      | 0.0%   | -     | -                          |
| Communications                     | -                      | -                   | -                    | 0.0%                    | -                        | -                        | -                     | -                        | -                      | 0.0%   | -     | -                          |
| Repairs & Maintenance Services     | -                      | -                   | -                    | 0.0%                    | -                        | -                        | -                     | -                        | -                      | 0.0%   | -     | -                          |
| Internal Service Fees              | -                      | -                   | -                    | 0.0%                    | -                        | -                        | -                     | -                        | -                      | 0.0%   | -     | -                          |
| All Other Expenses                 | 83,500                 | 6,958               | -                    | 0.0%                    | 6,958                    | 54,000                   | 4,500                 | -                        | -                      | 0.0%   | 4,500 | <u>-</u>                   |
| Total Other Expenses               | 83,500                 | 6,958               |                      | 0.0%                    | 6,958                    | 54,000                   | 4,500                 |                          |                        | 0.0%   | 4,500 | <u>-</u>                   |
| Transfers to Other Funds & Units   |                        | -                   |                      | 0.0%                    |                          | -                        | -                     | -                        |                        | 0.0%   | -     |                            |
| TOTAL EXPENSES & TRANSFERS         | 83,500                 | 6,958               | -                    | 0.0%                    | 6,958                    | 54,000                   | 4,500                 | -                        | -                      | 0.0%   | 4,500 |                            |
| REVENUES & TRANSFERS:              |                        |                     |                      |                         |                          |                          |                       |                          |                        |        |       |                            |
| Charges, Commissions & Fees        |                        | -                   | -                    | 0.0%                    | -                        | -                        | -                     | -                        | -                      | 0.0%   | -     | -                          |
| Other Governments & Agencies:      |                        |                     |                      |                         |                          |                          |                       |                          |                        |        |       |                            |
| Federal Direct                     | -                      | -                   | -                    | 0.0%                    | -                        | -                        | -                     | -                        | -                      | 0.0%   | -     | -                          |
| Fed Through State Pass-Through     | -                      | -                   | -                    | 0.0%                    | -                        | -                        | -                     | -                        | -                      | 0.0%   | -     | -                          |
| Fed Through Other Pass-Through     | -                      | -                   | -                    | 0.0%                    | -                        | -                        | -                     | -                        | -                      | 0.0%   | -     | -                          |
| State Direct                       | -                      | -                   | -                    | 0.0%                    | -                        | -                        | -                     | -                        | -                      | 0.0%   | -     | -                          |
| Other Government & Agencies        |                        | -                   | -                    | 0.0%                    | -                        | -                        | -                     | -                        | -                      | 0.0%   | -     | <u>-</u>                   |
| Total Other Governments & Agencies |                        | -                   | -                    | 0.0%                    | -                        | -                        | -                     | -                        | -                      | 0.0%   | -     |                            |
| Other Revenue:                     |                        |                     |                      |                         |                          |                          |                       |                          |                        |        |       |                            |
| Property Taxes                     | _                      | -                   | -                    | 0.0%                    | -                        | -                        | -                     | -                        | _                      | 0.0%   | _     | _                          |
| Local Option Sales Tax             | _                      | -                   | _                    | 0.0%                    |                          | _                        | -                     | -                        | _                      | 0.0%   | -     | -                          |
| Other Tax, Licences & Permits      | -                      | -                   | -                    | 0.0%                    | -                        | -                        | -                     | -                        | -                      | 0.0%   | -     | -                          |
| Fines, Forfeits & Penalties        | 83,500                 | 6,958               | -                    | 0.0%                    | 6,958                    | 54,000                   | 4,500                 | 378                      | 378                    | 8.4%   | 4,122 | 378                        |
| Compensation from Property         | -                      | -                   | -                    | 0.0%                    | -                        | -                        | -                     | -                        | -                      | 0.0%   | -     | -                          |
| Miscellaneous Revenue              |                        | -                   | 2                    | 100.0%                  | (2)                      | -                        | -                     | 1                        | 1                      | 100.0% | (1)   | (1)                        |
| Total Other Revenue                | 83,500                 | 6,958               | 2                    | 0.0%                    | 6,956                    | 54,000                   | 4,500                 | 379                      | 379                    | 8.4%   | 4,121 | 377                        |
| Transfers From Other Funds & Units |                        | -                   | -                    | 0.0%                    |                          | -                        | -                     | -                        | -                      | 0.0%   | -     |                            |
| TOTAL REVENUE & TRANSFERS          | 83,500                 | 6,958               | 2                    | 0.0%                    | 6,956                    | 54,000                   | 4,500                 | 379                      | 379                    | 8.4%   | 4,121 | 377                        |

#### Arts Commission ART Arts Commission Grant Fund

| _Groups  | Prior Annual<br>Budget | Prior YTD<br>Budget | Prior YTD<br>Actuals | Prior YTD<br>Variance % | Prior YTD<br>Variance \$ | Current Annual<br>Budget | Current YTD<br>Budget | Current Month<br>Actuals | Current YTD<br>Actuals | Current YTD Variance % |        | FY22-FY21<br>Act. Variance |
|--|------------------------|---------------------|----------------------|-------------------------|--------------------------|--------------------------|-----------------------|--------------------------|------------------------|------------------------|--------|----------------------------|
| EXPENSES & TRANSFERS:                                    |                        |                     |                      |                         |                          |                          |                       |                          |                        |                        |        | _                          |
| Salaries:  |                        |                     |                      |                         |                          |                          |                       |                          |                        |                        |        |                            |
| Regular Pay  | -                      | -                   | (6,229)              |                         | 6,229                    | -                        | -                     | -                        | -                      | 0.0%                   | -      | 6,229                      |
| Overtime<br>All Other Salary Codes                       | -                      | -                   | (647)                | 0.0%<br>100.0%          | 647                      | -                        | -                     | -                        | -                      | 0.0%<br>0.0%           | -      | -<br>647                   |
| All Other Galary Godes                                   |                        |                     | (041)                | 100.070                 | 047                      |                          |                       |                          |                        | 0.070                  |        | 047                        |
| Total Salaries   | -                      | -                   | (6,876)              | 100.0%                  | 6,876                    | -                        | -                     | -                        | -                      | 0.0%                   | -      | 6,876                      |
| Fringes  |                        | -                   | (526)                | 100.0%                  | 526                      | -                        | -                     | -                        | -                      | 0.0%                   | -      | 526                        |
| Other Expenses:  |                        |                     |                      |                         |                          |                          |                       |                          |                        |                        |        |                            |
| Utilities  | -                      | -                   | - (45 500)           | 0.0%                    | -                        | -                        | -                     | (700)                    | (700)                  | 0.0%                   | -      | -                          |
| Professional & Purchased Services Travel, Tuition & Dues | 173,300                | 14,442              | (15,500)             | -107.3%<br>0.0%         | 29,942                   | 79,400                   | 6,617                 | (729)                    | (729)                  | -11.0%<br>0.0%         | 7,346  | 14,771                     |
| Communications   | -                      | -                   | -                    | 0.0%                    | -                        | -                        | -                     | -                        | -                      | 0.0%                   | -      | -                          |
| Repairs & Maintenance Services                           | -                      | -                   | -                    | 0.0%                    | -                        | -                        | -                     | -                        | -                      | 0.0%                   | -      | -                          |
| Internal Service Fees                                    | -                      | -                   | -                    | 0.0%                    | -                        | -                        | -                     | -                        | -                      | 0.0%                   | -      | -                          |
| All Other Expenses                                       | 32,900                 | 2,742               | (1,463)              | -53.4%                  | 4,205                    | 46,000                   | 3,833                 | -                        | -                      | 0.0%                   | 3,833  | 1,463                      |
| Total Other Expenses                                     | 206,200                | 17,183              | (16,963)             | -98.7%                  | 34,146                   | 125,400                  | 10,450                | (729)                    | (729)                  | -7.0%                  | 11,179 | 16,234                     |
| Transfers to Other Funds & Units                         |                        | -                   | -                    | 0.0%                    | -                        | -                        | -                     | -                        | -                      | 0.0%                   | -      |                            |
| TOTAL EXPENSES & TRANSFERS                               | 206,200                | 17,183              | (24,365)             | -141.8%                 | 41,548                   | 125,400                  | 10,450                | (729)                    | (729)                  | -7.0%                  | 11,179 | 23,636                     |
| REVENUES & TRANSFERS:                                    |                        |                     |                      |                         |                          |                          |                       |                          |                        |                        |        |                            |
| Charges, Commissions & Fees                              |                        | -                   | -                    | 0.0%                    | -                        | -                        | -                     | -                        | -                      | 0.0%                   | -      |                            |
| Other Governments & Agencies:                            |                        |                     |                      |                         |                          |                          |                       |                          |                        |                        |        |                            |
| Federal Direct   | 85,000                 | 7,083               | -                    | 0.0%                    | 7,083                    | -                        | -                     | (85,000)                 | (85,000)               | 100.0%                 | 85,000 | (85,000)                   |
| Fed Through State Pass-Through                           | -                      | -                   | -                    | 0.0%                    | -                        | -                        | -                     | -                        | -                      | 0.0%                   | -      | -                          |
| Fed Through Other Pass-Through<br>State Direct           | -<br>121,200           | 10,100              | (66,843)             | 0.0%<br>-661.8%         | -<br>76,943              | 125,400                  | 10,450                | -                        | -                      | 0.0%<br>0.0%           | 10,450 | -<br>66,843                |
| Other Government & Agencies                              | -                      | -                   | -                    | 0.0%                    | -                        | -                        | -                     | -                        | -                      | 0.0%                   | -      | -                          |
| Total Other Governments & Agencies                       | 206,200                | 17,183              | (66,843)             | -389.0%                 | 84,026                   | 125,400                  | 10,450                | (85,000)                 | (85,000)               | -813.4%                | 95,450 | (18,157)                   |
| Other Revenue:   |                        |                     |                      |                         |                          |                          |                       |                          |                        |                        |        |                            |
| Property Taxes   | -                      | -                   | -                    | 0.0%                    | -                        | -                        | -                     | -                        | -                      | 0.0%                   | -      | -                          |
| Local Option Sales Tax                                   | -                      | -                   | -                    | 0.0%                    | -                        | -                        | -                     | -                        | -                      | 0.0%                   | -      | -                          |
| Other Tax, Licences & Permits                            | -                      | -                   | -                    | 0.0%                    | -                        | -                        | -                     | -                        | -                      | 0.0%                   | -      | -                          |
| Fines, Forfeits & Penalties                              | -                      | -                   | -                    | 0.0%                    | -                        | -                        | -                     | -                        | -                      | 0.0%                   | -      | -                          |
| Compensation from Property Miscellaneous Revenue         | -                      | -                   | -                    | 0.0%<br>0.0%            | -                        | -                        | -                     | -                        | -                      | 0.0%<br>0.0%           | -      | -                          |
| Total Other Revenue                                      |                        | _                   | _                    | 0.0%                    | _                        | _                        | _                     | _                        | _                      | 0.0%                   | _      | _                          |
| Transfers From Other Funds & Units                       |                        |                     |                      | 0.0%                    |                          |                          | <del>_</del>          | <del>_</del>             |                        | 0.0%                   |        |                            |
|  | <del>-</del>           | -                   | -                    | 0.0%                    | -                        | <u>-</u>                 | -                     | -                        | -                      | 0.0%                   | -      | <u>-</u>                   |
| TOTAL REVENUE & TRANSFERS                                | 206,200                | 17,183              | (66,843)             | -389.0%                 | 84,026                   | 125,400                  | 10,450                | (85,000)                 | (85,000)               | -813.4%                | 95,450 | (18,157)                   |

#### Arts Commission Percent for Public Art Staff

| Groups                             | Prior Annual<br>Budget | Prior YTD<br>Budget | Prior YTD<br>Actuals | Prior YTD<br>Variance % | Prior YTD<br>Variance \$ | Current Annual<br>Budget | Current YTD<br>Budget | Current Month<br>Actuals | Current YTD<br>Actuals | Current YTD Variance % |        | FY22-FY21<br>Act. Variance |
|------------------------------------|------------------------|---------------------|----------------------|-------------------------|--------------------------|--------------------------|-----------------------|--------------------------|------------------------|------------------------|--------|----------------------------|
| EXPENSES & TRANSFERS:              |                        |                     |                      |                         |                          |                          |                       |                          |                        |                        |        | _                          |
| Salaries:                          |                        |                     |                      |                         |                          |                          |                       |                          |                        |                        |        |                            |
| Regular Pay                        | -                      | -                   | -                    | 0.0%                    | -                        | 278,900                  | 23,242                | -                        | -                      | 0.0%                   | 23,242 | -                          |
| Overtime                           | -                      | -                   | -                    | 0.0%                    | -                        | -                        | -                     | -                        | -                      | 0.0%                   | -      | -                          |
| All Other Salary Codes             |                        | -                   | -                    | 0.0%                    | -                        | -                        | -                     | -                        | -                      | 0.0%                   | -      | <u>-</u>                   |
| Total Salaries                     |                        |                     |                      | 0.0%                    | -                        | 278,900                  | 23,242                |                          | -                      | 0.0%                   | 23,242 |                            |
| Fringes                            |                        | -                   | -                    | 0.0%                    | -                        | 104,500                  | 8,708                 | -                        | -                      | 0.0%                   | 8,708  |                            |
| Other Expenses:                    |                        |                     |                      |                         |                          |                          |                       |                          |                        |                        |        |                            |
| Utilities                          | -                      | -                   | -                    | 0.0%                    | -                        | -                        | -                     | -                        | -                      | 0.0%                   | -      | -                          |
| Professional & Purchased Services  | -                      | -                   | -                    | 0.0%                    | -                        | -                        | -                     | -                        | -                      | 0.0%                   | -      | -                          |
| Travel, Tuition & Dues             | -                      | -                   | -                    | 0.0%                    | -                        | -                        | -                     | -                        | -                      | 0.0%                   | -      | -                          |
| Communications                     | -                      | -                   | -                    | 0.0%                    | -                        | -                        | -                     | -                        | -                      | 0.0%                   | -      | -                          |
| Repairs & Maintenance Services     | -                      | -                   | -                    | 0.0%                    | -                        | -                        | -                     | -                        | -                      | 0.0%                   | -      | -                          |
| Internal Service Fees              | -                      | -                   | -                    | 0.0%                    | -                        | -                        | -                     | -                        | -                      | 0.0%                   | -      | -                          |
| All Other Expenses                 |                        | -                   | -                    | 0.0%                    | -                        | -                        | -                     | -                        | -                      | 0.0%                   | -      | -                          |
| Total Other Expenses               |                        | -                   | -                    | 0.0%                    | -                        | -                        | -                     | -                        | -                      | 0.0%                   | -      |                            |
| Transfers to Other Funds & Units   |                        |                     |                      | 0.0%                    | _                        | -                        | -                     |                          | -                      | 0.0%                   | _      |                            |
| TOTAL EXPENSES & TRANSFERS         |                        | -                   | -                    | 0.0%                    |                          | 383,400                  | 31,950                | -                        | -                      | 0.0%                   | 31,950 |                            |
| REVENUES & TRANSFERS:              |                        |                     |                      |                         |                          |                          |                       |                          |                        |                        |        |                            |
| Charges, Commissions & Fees        |                        | -                   | -                    | 0.0%                    | -                        | -                        | -                     | -                        | -                      | 0.0%                   | -      | <u>-</u>                   |
| Other Governments & Agencies:      |                        |                     |                      |                         |                          |                          |                       |                          |                        |                        |        |                            |
| Federal Direct                     | -                      | -                   | -                    | 0.0%                    | -                        | -                        | -                     | -                        | -                      | 0.0%                   | -      | -                          |
| Fed Through State Pass-Through     | -                      | -                   | -                    | 0.0%                    | -                        | -                        | -                     | -                        | -                      | 0.0%                   | -      | -                          |
| Fed Through Other Pass-Through     | -                      | -                   | -                    | 0.0%                    | -                        | -                        | -                     | -                        | -                      | 0.0%                   | -      | -                          |
| State Direct                       | -                      | -                   | -                    | 0.0%                    | -                        | -                        | -                     | -                        | -                      | 0.0%                   | -      | -                          |
| Other Government & Agencies        |                        | -                   | -                    | 0.0%                    | -                        | -                        | -                     | -                        | -                      | 0.0%                   | -      | -                          |
| Total Other Governments & Agencies |                        | -                   | -                    | 0.0%                    | -                        |                          |                       |                          | -                      | 0.0%                   | -      |                            |
| Other Revenue:                     |                        |                     |                      |                         |                          |                          |                       |                          |                        |                        |        |                            |
| Property Taxes                     | -                      | -                   | -                    | 0.0%                    | -                        | -                        | -                     | _                        | -                      | 0.0%                   | -      | -                          |
| Local Option Sales Tax             | -                      | -                   | -                    | 0.0%                    | -                        | -                        | -                     | -                        | -                      | 0.0%                   | -      | -                          |
| Other Tax, Licences & Permits      | -                      | -                   | -                    | 0.0%                    | -                        | -                        | -                     | -                        | -                      | 0.0%                   | -      | -                          |
| Fines, Forfeits & Penalties        | -                      | -                   | -                    | 0.0%                    | -                        | -                        | -                     | -                        | -                      | 0.0%                   | -      | -                          |
| Compensation from Property         | -                      | -                   | -                    | 0.0%                    | -                        | -                        | -                     | -                        | -                      | 0.0%                   | -      | -                          |
| Miscellaneous Revenue              |                        | -                   | -                    | 0.0%                    | -                        | -                        | -                     | -                        | -                      | 0.0%                   | -      |                            |
| Total Other Revenue                |                        | -                   | -                    | 0.0%                    | -                        | -                        | -                     | -                        | -                      | 0.0%                   | -      |                            |
| Transfers From Other Funds & Units |                        | -                   | -                    | 0.0%                    | -                        | 383,400                  | 31,950                | -                        | -                      | 0.0%                   | 31,950 |                            |
| TOTAL REVENUE & TRANSFERS          |                        | -                   |                      | 0.0%                    | -                        | 383,400                  | 31,950                | -                        | -                      | 0.0%                   | 31,950 | <u>-</u>                   |

#### State Fair Board State Fair

| Groups                             | Prior Annual<br>Budget | Prior YTD<br>Budget | Prior YTD<br>Actuals | Prior YTD<br>Variance % | Prior YTD<br>Variance \$ | Current Annual<br>Budget | Current YTD<br>Budget | Current Month<br>Actuals | Current YTD<br>Actuals | Current YTD Variance % |          | FY22-FY21<br>Act. Variance |
|------------------------------------|------------------------|---------------------|----------------------|-------------------------|--------------------------|--------------------------|-----------------------|--------------------------|------------------------|------------------------|----------|----------------------------|
| EXPENSES & TRANSFERS:              |                        |                     |                      |                         |                          |                          |                       |                          |                        |                        |          |                            |
| Salaries:                          |                        |                     |                      |                         |                          |                          |                       |                          |                        |                        |          |                            |
| Regular Pay                        | 1,014,400              | 84,533              | 66,606               | 78.8%                   | 17,927                   | 1,105,300                | 92,108                | (73,785)                 | (73,785)               | -80.1%                 | 165,893  | (140,391)                  |
| Overtime                           | 25,000                 | 2,083               | 214                  | 10.3%                   | 1,869                    | 25,000                   | 2,083                 | 4,075                    | 4,075                  | 195.6%                 | (1,992)  | 3,861                      |
| All Other Salary Codes             | 7,200                  | 600                 | (8,669)              | -1444.8%                | 9,269                    | 15,200                   | 1,267                 | 256                      | 256                    | 20.2%                  | 1,011    | 8,925                      |
| Total Salaries                     | 1,046,600              | 87,217              | 58,151               | 66.7%                   | 29,066                   | 1,145,500                | 95,458                | (69,454)                 | (69,454)               | -72.8%                 | 164,912  | (127,605)                  |
| Fringes                            | 394,700                | 32,892              | 28,514               | 86.7%                   | 4,378                    | 428,900                  | 35,742                | (9,121)                  | (9,121)                | -25.5%                 | 44,863   | (37,635)                   |
| Other Expenses:                    |                        |                     |                      |                         |                          |                          |                       |                          |                        |                        |          |                            |
| Utilities                          | 608,400                | 50,700              | 22,023               | 43.4%                   | 28,677                   | 488,200                  | 40,683                | 15,348                   | 15,348                 | 37.7%                  | 25,335   | (6,675)                    |
| Professional & Purchased Services  | 328,900                | 27,408              | 2,562                | 9.3%                    | 24,846                   | 334,300                  | 27,858                | 4,017                    | 4,017                  | 14.4%                  | 23,841   | 1,455                      |
| Travel, Tuition & Dues             | 700                    | 58                  | -                    | 0.0%                    | 58                       | 1,100                    | 92                    | -                        | -                      | 0.0%                   | 92       | -                          |
| Communications                     | 82,000                 | 6,833               | 2,832                | 41.4%                   | 4,001                    | 90,100                   | 7,508                 | 1,789                    | 1,789                  | 23.8%                  | 5,719    | (1,043)                    |
| Repairs & Maintenance Services     | 35,000                 | 2,917               | 4,247                | 145.6%                  | (1,330)                  |                          | 4,167                 | 5,663                    | 5,663                  | 135.9%                 | (1,496)  | 1,416                      |
| Internal Service Fees              | 91,600                 | 7,633               | 7,633                | 100.0%                  | 0                        | 95,800                   | 7,983                 | 7,983                    | 7,983                  | 100.0%                 | 0        | 350                        |
| All Other Expenses                 | 304,400                | 25,367              | 656                  | 2.6%                    | 24,711                   | 310,700                  | 25,892                | 20,867                   | 20,867                 | 80.6%                  | 5,025    | 20,211                     |
| Total Other Expenses               | 1,451,000              | 120,917             | 39,953               | 33.0%                   | 80,964                   | 1,370,200                | 114,183               | 55,667                   | 55,667                 | 48.8%                  | 58,516   | 15,714                     |
| Transfers to Other Funds & Units   | 229,100                | 19,092              | 19,092               | 100.0%                  | (0)                      | 229,100                  | 19,092                | -                        | -                      | 0.0%                   | 19,092   | (19,092)                   |
| TOTAL EXPENSES & TRANSFERS         | 3,121,400              | 260,117             | 145,710              | 56.0%                   | 114,407                  | 3,173,700                | 264,475               | (22,908)                 | (22,908)               | -8.7%                  | 287,383  | (168,618)                  |
| REVENUES & TRANSFERS:              |                        |                     |                      |                         |                          |                          |                       |                          |                        |                        |          |                            |
| Charges, Commissions & Fees        | 3,121,400              | 260,117             | 2,433                | 0.9%                    | 257,684                  | 20,800                   | 1,733                 | 50,117                   | 50,117                 | 2891.4%                | (48,384) | 47,684                     |
| Other Governments & Agencies:      |                        |                     |                      |                         |                          |                          |                       |                          |                        |                        |          |                            |
| Federal Direct                     | _                      | _                   | _                    | 0.0%                    | _                        | _                        | _                     | _                        | _                      | 0.0%                   | _        | _                          |
| Fed Through State Pass-Through     | _                      | _                   | -                    | 0.0%                    | -                        | -                        | -                     | _                        | _                      | 0.0%                   | -        | -                          |
| Fed Through Other Pass-Through     | -                      | _                   | -                    | 0.0%                    | _                        | -                        | -                     | _                        | -                      | 0.0%                   | -        | -                          |
| State Direct                       | -                      | -                   | -                    | 0.0%                    | -                        | -                        | -                     | -                        | -                      | 0.0%                   | -        | -                          |
| Other Government & Agencies        |                        |                     | _                    | 0.0%                    |                          | -                        |                       |                          | -                      | 0.0%                   |          | <u>-</u>                   |
| Total Other Governments & Agencies |                        |                     |                      | 0.0%                    |                          | -                        |                       | -                        |                        | 0.0%                   |          |                            |
| Other Revenue:                     |                        |                     |                      |                         |                          |                          |                       |                          |                        |                        |          |                            |
| Property Taxes                     | _                      | _                   | _                    | 0.0%                    | _                        | _                        | _                     | _                        | _                      | 0.0%                   | _        | _                          |
| Local Option Sales Tax             | _                      | _                   | _                    | 0.0%                    | _                        | _                        | _                     | _                        | _                      | 0.0%                   | _        | _                          |
| Other Tax, Licences & Permits      | -                      | -                   | -                    | 0.0%                    | -                        | -                        | -                     | _                        | -                      | 0.0%                   | -        | -                          |
| Fines, Forfeits & Penalties        | -                      | -                   | -                    | 0.0%                    | -                        | -                        | -                     | -                        | -                      | 0.0%                   | -        | -                          |
| Compensation from Property         | -                      | -                   | -                    | 0.0%                    | -                        | 200,000                  | 16,667                | -                        | -                      | 0.0%                   | 16,667   | -                          |
| Miscellaneous Revenue              |                        |                     | _                    | 0.0%                    |                          | -                        |                       |                          |                        | 0.0%                   |          |                            |
| Total Other Revenue                |                        |                     |                      | 0.0%                    | -                        | 200,000                  | 16,667                | -                        |                        | 0.0%                   | 16,667   |                            |
| Transfers From Other Funds & Units |                        |                     | 988                  | 100.0%                  | (988)                    | 2,952,900                | 246,075               | -                        |                        | 0.0%                   | 246,075  | (988)                      |
| TOTAL REVENUE & TRANSFERS          | 3,121,400              | 260,117             | 3,421                | 1.3%                    | 256,696                  | 3,173,700                | 264,475               | 50,117                   | 50,117                 | 18.9%                  | 214,358  | 46,696                     |

#### State Fair Board BFC Grants/Sponsorships

| Groups                             | Prior Annual<br>Budget | Prior YTD<br>Budget | Prior YTD<br>Actuals | Prior YTD<br>Variance % | Prior YTD<br>Variance \$ | Current Annual<br>Budget | Current YTD<br>Budget | Current Month<br>Actuals | Current YTD<br>Actuals | Current YTD Variance % |   | FY22-FY21<br>Act. Variance |
|------------------------------------|------------------------|---------------------|----------------------|-------------------------|--------------------------|--------------------------|-----------------------|--------------------------|------------------------|------------------------|---|----------------------------|
| EXPENSES & TRANSFERS:              | <u> </u>               | <u> </u>            |                      |                         | ·                        | •                        | <u> </u>              |                          |                        |                        | • |                            |
| Salaries:                          |                        |                     |                      |                         |                          |                          |                       |                          |                        |                        |   |                            |
| Regular Pay                        | -                      | -                   | -                    | 0.0%                    | -                        | -                        | -                     | -                        | -                      | 0.0%                   | - | -                          |
| Overtime                           | -                      | -                   | -                    | 0.0%                    | -                        | -                        | -                     | -                        | -                      | 0.0%                   | - | -                          |
| All Other Salary Codes             |                        | -                   | -                    | 0.0%                    | -                        | -                        | -                     | -                        | -                      | 0.0%                   | - | <u>-</u>                   |
| Total Salaries                     |                        | -                   | -                    | 0.0%                    | -                        | -                        | -                     | -                        | -                      | 0.0%                   | - |                            |
| Fringes                            |                        | -                   | -                    | 0.0%                    | -                        | -                        | -                     | -                        | -                      | 0.0%                   | - |                            |
| Other Expenses:                    |                        |                     |                      |                         |                          |                          |                       |                          |                        |                        |   |                            |
| Utilities                          | -                      | -                   | -                    | 0.0%                    | -                        | -                        | -                     | -                        | -                      | 0.0%                   | - | -                          |
| Professional & Purchased Services  | -                      | -                   | -                    | 0.0%                    | -                        | -                        | -                     | -                        | -                      | 0.0%                   | - | -                          |
| Travel, Tuition & Dues             | -                      | -                   | -                    | 0.0%                    | -                        | -                        | -                     | -                        | -                      | 0.0%                   | - | -                          |
| Communications                     | -                      | -                   | -                    | 0.0%                    | -                        | -                        | -                     | -                        | -                      | 0.0%                   | - | -                          |
| Repairs & Maintenance Services     | -                      | -                   | -                    | 0.0%                    | -                        | -                        | -                     | -                        | -                      | 0.0%                   | - | -                          |
| Internal Service Fees              | -                      | -                   | -                    | 0.0%                    | -                        | -                        | -                     | -                        | -                      | 0.0%                   | - | -                          |
| All Other Expenses                 | -                      | -                   | -                    | 0.0%                    | -                        | -                        | -                     | -                        | -                      | 0.0%                   | - |                            |
| Total Other Expenses               |                        | -                   | -                    | 0.0%                    | -                        | -                        | -                     | -                        | -                      | 0.0%                   | - |                            |
| Transfers to Other Funds & Units   |                        | -                   | -                    | 0.0%                    | -                        | -                        | -                     | -                        | -                      | 0.0%                   | - |                            |
| TOTAL EXPENSES & TRANSFERS         |                        |                     |                      | 0.0%                    |                          | -                        | -                     | -                        |                        | 0.0%                   |   |                            |
| REVENUES & TRANSFERS:              |                        |                     |                      |                         |                          |                          |                       |                          |                        |                        |   |                            |
| Charges, Commissions & Fees        |                        | -                   |                      | 0.0%                    |                          |                          |                       | -                        |                        | 0.0%                   |   |                            |
| Other Governments & Agencies:      |                        |                     |                      |                         |                          |                          |                       |                          |                        |                        |   |                            |
| Federal Direct                     | -                      | -                   | -                    | 0.0%                    | -                        | -                        | -                     | -                        | -                      | 0.0%                   | - | -                          |
| Fed Through State Pass-Through     | -                      | -                   | -                    | 0.0%                    | -                        | -                        | -                     | -                        | -                      | 0.0%                   | - | -                          |
| Fed Through Other Pass-Through     | -                      | -                   | -                    | 0.0%                    | -                        | -                        | -                     | -                        | -                      | 0.0%                   | - | -                          |
| State Direct                       | -                      | -                   | -                    | 0.0%                    | -                        | -                        | -                     | -                        | -                      | 0.0%<br>0.0%           | - | -                          |
| Other Government & Agencies        | <u> </u>               |                     |                      | 0.0%                    | <u> </u>                 | <u> </u>                 | <u> </u>              |                          | <u> </u>               | 0.0%                   |   | <u> </u>                   |
| Total Other Governments & Agencies |                        | -                   | -                    | 0.0%                    | -                        | -                        | -                     | -                        | -                      | 0.0%                   | - |                            |
| Other Revenue:                     |                        |                     |                      |                         |                          |                          |                       |                          |                        |                        |   |                            |
| Property Taxes                     | -                      | -                   | -                    | 0.0%                    | -                        | -                        | -                     | -                        | -                      | 0.0%                   | - | -                          |
| Local Option Sales Tax             | -                      | -                   | -                    | 0.0%                    | -                        | -                        | -                     | -                        | -                      | 0.0%                   | - | -                          |
| Other Tax, Licences & Permits      | -                      | -                   | -                    | 0.0%                    | -                        | -                        | -                     | -                        | -                      | 0.0%                   | - | -                          |
| Fines, Forfeits & Penalties        | -                      | -                   | -                    | 0.0%                    | -                        | -                        | -                     | -                        | -                      | 0.0%                   | - | -                          |
| Compensation from Property         | -                      | -                   | -                    | 0.0%                    | -                        | -                        | -                     | -                        | -                      | 0.0%                   | - | -                          |
| Miscellaneous Revenue              |                        | -                   | -                    | 0.0%                    | -                        | -                        | -                     | -                        | -                      | 0.0%                   | - | -                          |
| Total Other Revenue                |                        | -                   | -                    | 0.0%                    | -                        | -                        | -                     | -                        | -                      | 0.0%                   | - |                            |
| Transfers From Other Funds & Units |                        | -                   | -                    | 0.0%                    | -                        | -                        | -                     | -                        | -                      | 0.0%                   | - |                            |
| TOTAL REVENUE & TRANSFERS          |                        | -                   | -                    | 0.0%                    | -                        | -                        | -                     | -                        |                        | 0.0%                   |   |                            |

#### Codes Administration Demolition Fund

| Groups   | Prior Annual<br>Budget | Prior YTD<br>Budget | Prior YTD<br>Actuals | Prior YTD<br>Variance % | Prior YTD<br>Variance \$ | Current Annual<br>Budget | Current YTD<br>Budget | Current Month<br>Actuals | Current YTD<br>Actuals | Current YTD Variance % | Current YTD Variance \$ A |              |
|--|------------------------|---------------------|----------------------|-------------------------|--------------------------|--------------------------|-----------------------|--------------------------|------------------------|------------------------|---------------------------|--------------|
| EXPENSES & TRANSFERS:                                |                        | <b>-</b>            |                      |                         | -                        |                          | •                     |                          |                        |                        | ·                         |              |
| Salaries:  |                        |                     |                      |                         |                          |                          |                       |                          |                        |                        |                           |              |
| Regular Pay  | -                      | -                   | -                    | 0.0%                    | -                        | -                        | -                     | -                        | -                      | 0.0%                   | -                         | -            |
| Overtime<br>All Other Salary Codes                   | -                      | -                   | -                    | 0.0%<br>0.0%            | -                        | -                        | -                     | -                        | -                      | 0.0%<br>0.0%           | -                         | -            |
| All Other Salary Codes                               |                        | -                   | -                    | 0.0%                    | -                        | <u>-</u>                 | <del>-</del>          | <u>-</u>                 | -                      | 0.0%                   | <u>-</u>                  | <del>-</del> |
| Total Salaries                                       |                        | -                   | -                    | 0.0%                    | -                        | -                        | -                     | -                        | -                      | 0.0%                   | -                         |              |
| Fringes  |                        | -                   | -                    | 0.0%                    | -                        | -                        | -                     | -                        | -                      | 0.0%                   | -                         |              |
| Other Expenses:                                      |                        |                     |                      |                         |                          |                          |                       |                          |                        |                        |                           |              |
| Utilities  | -                      | -                   | -                    | 0.0%                    | -                        | -                        | -                     | -                        | -                      | 0.0%                   | -                         | -            |
| Professional & Purchased Services                    | 275,000                | 22,917              | (39,883)             | -174.0%                 | 62,800                   | 275,000                  | 22,917                | (39,883)                 | (39,883)               | -174.0%                | 62,800                    | -            |
| Travel, Tuition & Dues                               | -                      | -                   | -                    | 0.0%                    | -                        | -                        | -                     | -                        | -                      | 0.0%                   | -                         | -            |
| Communications                                       | -                      | -                   | -                    | 0.0%                    | -                        | -                        | -                     | -                        | -                      | 0.0%                   | -                         | -            |
| Repairs & Maintenance Services Internal Service Fees | -                      | -                   | -                    | 0.0%<br>0.0%            | -                        | -                        | -                     | -                        | -                      | 0.0%<br>0.0%           | -                         | -            |
| All Other Expenses                                   | -                      | -                   | -                    | 0.0%                    | -                        | -                        | -<br>-                | -                        | -                      | 0.0%                   | -                         | -            |
| ·  |                        |                     |                      |                         |                          |                          |                       |                          |                        |                        |                           |              |
| Total Other Expenses                                 | 275,000                | 22,917              | (39,883)             | -174.0%                 | 62,800                   | 275,000                  | 22,917                | (39,883)                 | (39,883)               | -174.0%                | 62,800                    | -            |
| Transfers to Other Funds & Units                     |                        |                     |                      | 0.0%                    | -                        | -                        | -                     | -                        |                        | 0.0%                   | -                         |              |
| TOTAL EXPENSES & TRANSFERS                           | 275,000                | 22,917              | (39,883)             | -174.0%                 | 62,800                   | 275,000                  | 22,917                | (39,883)                 | (39,883)               | -174.0%                | 62,800                    |              |
| REVENUES & TRANSFERS:                                |                        |                     |                      | 407.00/                 | (440)                    |                          | 20.04=                |                          |                        | 2.20/                  |                           | (0.000)      |
| Charges, Commissions & Fees                          | 75,000                 | 6,250               | 6,690                | 107.0%                  | (440)                    | 275,000                  | 22,917                | -                        | -                      | 0.0%                   | 22,917                    | (6,690)      |
| Other Governments & Agencies:                        |                        |                     |                      |                         |                          |                          |                       |                          |                        |                        |                           |              |
| Federal Direct                                       | -                      | -                   | -                    | 0.0%                    | -                        | -                        | -                     | -                        | -                      | 0.0%                   | -                         | -            |
| Fed Through State Pass-Through                       | -                      | -                   | -                    | 0.0%                    | -                        | -                        | -                     | -                        | -                      | 0.0%                   | -                         | -            |
| Fed Through Other Pass-Through                       | -                      | -                   | -                    | 0.0%                    | -                        | -                        | -                     | -                        | -                      | 0.0%                   | -                         | -            |
| State Direct Other Government & Agencies             | -                      | -                   | -                    | 0.0%<br>0.0%            | -                        | -                        | -                     | -                        | -                      | 0.0%<br>0.0%           | -                         | -            |
| Other Government & Agencies                          | <del>-</del>           | <u>-</u>            | <del>-</del>         | 0.076                   |                          | <u>-</u>                 | <del>-</del>          |                          | <u>-</u>               | 0.076                  | <u> </u>                  |              |
| Total Other Governments & Agencies                   |                        | -                   | -                    | 0.0%                    | -                        | -                        | -                     | -                        | -                      | 0.0%                   | -                         |              |
| Other Revenue:                                       |                        |                     |                      |                         |                          |                          |                       |                          |                        |                        |                           |              |
| Property Taxes                                       | -                      | -                   | -                    | 0.0%                    | -                        | -                        | -                     | -                        | -                      | 0.0%                   | -                         | -            |
| Local Option Sales Tax                               | -                      | -                   | -                    | 0.0%                    | -                        | -                        | -                     | -                        | -                      | 0.0%                   | -                         | -            |
| Other Tax, Licences & Permits                        | -                      | -                   | -                    | 0.0%                    | -                        | -                        | -                     | -                        | -                      | 0.0%                   | -                         | -            |
| Fines, Forfeits & Penalties                          | -                      | -                   | -                    | 0.0%                    | -                        | -                        | -                     | -                        | -                      | 0.0%                   | -                         | -            |
| Compensation from Property Miscellaneous Revenue     | -                      | -                   | 483                  | 0.0%<br>100.0%          | -<br>(402)               | -                        | -                     | -<br>165                 | 165                    | 0.0%                   | -<br>(165)                | -<br>(210)   |
| Miscellaneous Revenue                                |                        | -                   | 463                  | 100.0%                  | (483)                    | <u> </u>                 | -                     | 100                      | 100                    | 100.0%                 | (105)                     | (318)        |
| Total Other Revenue                                  |                        | -                   | 483                  | 100.0%                  | (483)                    | -                        | -                     | 165                      | 165                    | 100.0%                 | (165)                     | (318)        |
| Transfers From Other Funds & Units                   | 200,000                | 16,667              |                      | 0.0%                    | 16,667                   | -                        |                       | <u>-</u>                 |                        | 0.0%                   |                           |              |
| TOTAL REVENUE & TRANSFERS                            | 275,000                | 22,917              | 7,173                | 31.3%                   | 15,744                   | 275,000                  | 22,917                | 165                      | 165                    | 0.7%                   | 22,752                    | (7,008)      |

# County Clerk County Clerk Computer

| Groups   | Prior Annual<br>Budget | Prior YTD<br>Budget | Prior YTD<br>Actuals | Prior YTD<br>Variance % | Prior YTD<br>Variance \$ | Current Annual<br>Budget | Current YTD<br>Budget | Current Month<br>Actuals | Current YTD<br>Actuals | Current YTD Variance % |       | FY22-FY21<br>Act. Variance                    |
|--|------------------------|---------------------|----------------------|-------------------------|--------------------------|--------------------------|-----------------------|--------------------------|------------------------|------------------------|-------|---|
| EXPENSES & TRANSFERS:                            |                        |                     |                      |                         | ,                        |                          |                       |                          |                        |                        | •     |   |
| Salaries:  |                        |                     |                      |                         |                          |                          |                       |                          |                        |                        |       |   |
| Regular Pay                                      | -                      | -                   | -                    | 0.0%                    | -                        | -                        | -                     | -                        | -                      | 0.0%                   |       | -   |
| Overtime   | -                      | -                   | -                    | 0.0%                    | -                        | -                        | -                     | -                        | -                      | 0.0%                   |       | -   |
| All Other Salary Codes                           |                        | -                   | -                    | 0.0%                    | -                        | -                        | -                     | -                        | -                      | 0.0%                   | -     |   |
| Total Salaries                                   |                        |                     |                      | 0.0%                    |                          | -                        | -                     |                          |                        | 0.0%                   | -     |   |
| Fringes  |                        | -                   | -                    | 0.0%                    | -                        | -                        | -                     | -                        | -                      | 0.0%                   | -     |   |
| Other Expenses:                                  |                        |                     |                      |                         |                          |                          |                       |                          |                        |                        |       |   |
| Utilities  | -                      | -                   | -                    | 0.0%                    | -                        | -                        | -                     | -                        | -                      | 0.0%                   |       | -   |
| Professional & Purchased Services                | -                      | -                   | -                    | 0.0%                    | -                        | -                        | -                     | -                        | -                      | 0.0%                   |       | -   |
| Travel, Tuition & Dues                           | 10,000                 | 833                 | -                    | 0.0%                    | 833                      | 10,000                   | 833                   | -                        | -                      | 0.0%                   |       | -   |
| Communications                                   | -                      | -                   | - 0.45               | 0.0%                    | - (0.45)                 | -                        | -                     | -                        | -                      | 0.0%                   |       | - (0.45)                                      |
| Repairs & Maintenance Services                   | -                      | -                   | 345                  | 100.0%                  | (345)                    | -                        | -                     | -                        | -                      | 0.0%                   |       | (345)   |
| Internal Service Fees All Other Expenses         | -<br>75,000            | 6,250               | (220)                | 0.0%<br>-3.5%           | 6,470                    | 75,000                   | 6,250                 | (230)                    | (230)                  | 0.0%<br>-3.7%          |       | (10)  |
| ·  |                        | •                   | ,                    |                         |                          |                          |                       |                          | · ·                    |                        |       |   |
| Total Other Expenses                             | 85,000                 | 7,083               | 125                  | 1.8%                    | 6,958                    | 85,000                   | 7,083                 | (230)                    | (230)                  | -3.2%                  | 7,313 | (355)   |
| Transfers to Other Funds & Units                 |                        | -                   | _                    | 0.0%                    | -                        | -                        | -                     | -                        | -                      | 0.0%                   | -     |   |
| TOTAL EXPENSES & TRANSFERS                       | 85,000                 | 7,083               | 125                  | 1.8%                    | 6,958                    | 85,000                   | 7,083                 | (230)                    | (230)                  | -3.2%                  | 7,313 | (355)   |
| REVENUES & TRANSFERS:                            |                        |                     |                      |                         |                          |                          |                       |                          |                        |                        |       |   |
| Charges, Commissions & Fees                      | 85,000                 | 7,083               | -                    | 0.0%                    | 7,083                    | 85,000                   | 7,083                 | -                        | -                      | 0.0%                   | 7,083 |   |
| Other Governments & Agencies:                    |                        |                     |                      |                         |                          |                          |                       |                          |                        |                        |       |   |
| Federal Direct                                   | -                      | -                   | -                    | 0.0%                    | -                        | -                        | -                     | -                        | -                      | 0.0%                   | -     | -   |
| Fed Through State Pass-Through                   | -                      | -                   | -                    | 0.0%                    | -                        | -                        | -                     | -                        | -                      | 0.0%                   |       | -   |
| Fed Through Other Pass-Through                   | -                      | -                   | -                    | 0.0%                    | -                        | -                        | -                     | -                        | -                      | 0.0%                   |       | -   |
| State Direct                                     | -                      | -                   | -                    | 0.0%                    | -                        | -                        | -                     | -                        | -                      | 0.0%                   |       | -   |
| Other Government & Agencies                      |                        | -                   | -                    | 0.0%                    | -                        | -                        | -                     | -                        | -                      | 0.0%                   | -     |   |
| Total Other Governments & Agencies               |                        | -                   | -                    | 0.0%                    | -                        | -                        | -                     |                          | -                      | 0.0%                   | -     | -   |
| Other Revenue:                                   |                        |                     |                      |                         |                          |                          |                       |                          |                        |                        |       |   |
| Property Taxes                                   | -                      | -                   | -                    | 0.0%                    | -                        | -                        | -                     | -                        | -                      | 0.0%                   |       | -   |
| Local Option Sales Tax                           | -                      | -                   | -                    | 0.0%                    | -                        | -                        | -                     | -                        | -                      | 0.0%                   |       | -   |
| Other Tax, Licences & Permits                    | -                      | -                   | -                    | 0.0%                    | -                        | -                        | -                     | -                        | -                      | 0.0%                   |       | -   |
| Fines, Forfeits & Penalties                      | -                      | -                   | -                    | 0.0%<br>0.0%            | -                        | -                        | -                     | -                        | -                      | 0.0%<br>0.0%           |       | -   |
| Compensation from Property Miscellaneous Revenue | -                      | -                   | -<br>125             | 100.0%                  | (125)                    | -                        | -                     | 48                       | 48                     | 100.0%                 |       | (77)  |
| Total Other Revenue                              | _                      | _                   | 125                  | 100.0%                  | (125)                    |                          | _                     | 48                       | 48                     | 100.0%                 |       |   |
| Transfers From Other Funds & Units               |                        |                     |                      | 0.0%                    | (:==)                    |                          |                       |                          |                        | 0.0%                   |       | <u>, , , , , , , , , , , , , , , , , , , </u> |
|  | <del>-</del>           | -                   | -                    | 0.0%                    | -                        | -                        | -                     | -                        | -                      |                        |       | <u> </u>                                      |
| TOTAL REVENUE & TRANSFERS                        | 85,000                 | 7,083               | 125                  | 1.8%                    | 6,958                    | 85,000                   | 7,083                 | 48                       | 48                     | 0.7%                   | 7,035 | (77)  |

#### County Clerk Fees

| Groups   | Prior Annual<br>Budget | Prior YTD<br>Budget | Prior YTD<br>Actuals | Prior YTD<br>Variance % | Prior YTD<br>Variance \$ | Current Annual<br>Budget | Current YTD<br>Budget | Current Month<br>Actuals | Current YTD<br>Actuals | Current YTD Variance % |       | FY22-FY21<br>Act. Variance |
|--|------------------------|---------------------|----------------------|-------------------------|--------------------------|--------------------------|-----------------------|--------------------------|------------------------|------------------------|-------|----------------------------|
| EXPENSES & TRANSFERS:                                    |                        |                     |                      |                         |                          |                          |                       |                          |                        |                        |       |                            |
| Salaries:  |                        |                     |                      |                         |                          |                          |                       |                          |                        |                        |       |                            |
| Regular Pay  | -                      | -                   | -                    | 0.0%                    |                          | -                        | -                     | -                        | -                      | 0.0%                   |       | -                          |
| Overtime   | -                      | -                   | -                    | 0.0%                    |                          | -                        | -                     | -                        | -                      | 0.0%                   |       | -                          |
| All Other Salary Codes                                   |                        | -                   | -                    | 0.0%                    | -                        | -                        | -                     | -                        | -                      | 0.0%                   | -     | -                          |
| Total Salaries   |                        | -                   | -                    | 0.0%                    | -                        | -                        | -                     | -                        | -                      | 0.0%                   | -     |                            |
| Fringes  |                        | -                   | -                    | 0.0%                    |                          |                          | -                     |                          |                        | 0.0%                   | -     |                            |
| Other Expenses:  |                        |                     |                      |                         |                          |                          |                       |                          |                        |                        |       |                            |
| Utilities  | -                      | -                   | -                    | 0.0%                    |                          | -                        | -                     | -                        | -                      | 0.0%                   |       | -                          |
| Professional & Purchased Services Travel, Tuition & Dues | -                      | -                   | -                    | 0.0%<br>0.0%            |                          | -                        | -                     | -                        | -                      | 0.0%<br>0.0%           |       | -                          |
| Communications   | -                      | -                   | _                    | 0.0%                    |                          | _                        | -                     | -                        | _                      | 0.0%                   |       | <u>-</u>                   |
| Repairs & Maintenance Services                           | -<br>-                 | -<br>-              | -<br>-               | 0.0%                    |                          | -<br>-                   | -                     | -<br>-                   | -<br>-                 | 0.0%                   |       | -<br>-                     |
| Internal Service Fees                                    | -                      | -                   | _                    | 0.0%                    |                          | _                        | -                     | -                        | -                      | 0.0%                   |       | -                          |
| All Other Expenses                                       | 60,000                 | 5,000               | (15)                 |                         |                          | 60,000                   | 5,000                 | (15)                     | (15)                   |                        |       |                            |
| Total Other Expenses                                     | 60,000                 | 5,000               | (15)                 | -0.3%                   | 5,015                    | 60,000                   | 5,000                 | (15)                     | (15)                   | -0.3%                  | 5,015 |                            |
| Transfers to Other Funds & Units                         |                        | -                   | _                    | 0.0%                    | -                        | -                        | -                     | -                        | _                      | 0.0%                   | -     |                            |
| TOTAL EXPENSES & TRANSFERS                               | 60,000                 | 5,000               | (15)                 | -0.3%                   | 5,015                    | 60,000                   | 5,000                 | (15)                     | (15)                   | -0.3%                  | 5,015 |                            |
|  |                        |                     |                      |                         |                          |                          |                       |                          |                        |                        |       | _                          |
| REVENUES & TRANSFERS:                                    |                        |                     |                      |                         |                          |                          |                       |                          |                        |                        |       |                            |
| Charges, Commissions & Fees                              |                        | -                   | -                    | 0.0%                    | -                        | -                        | -                     | -                        | -                      | 0.0%                   | -     |                            |
| Other Governments & Agencies:                            |                        |                     |                      |                         |                          |                          |                       |                          |                        |                        |       |                            |
| Federal Direct   | -                      | -                   | -                    | 0.0%                    | -                        | -                        | -                     | -                        | -                      | 0.0%                   | -     | -                          |
| Fed Through State Pass-Through                           | -                      | -                   | -                    | 0.0%                    |                          | -                        | -                     | -                        | -                      | 0.0%                   |       | -                          |
| Fed Through Other Pass-Through                           | -                      | -                   | -                    | 0.0%                    |                          | -                        |                       | -                        | -                      | 0.0%                   |       | -                          |
| State Direct   | 57,500                 | 4,792               | -                    | 0.0%                    | 4,792                    | 57,500                   | 4,792                 | -                        | -                      | 0.0%                   | 4,792 | -                          |
| Other Government & Agencies                              |                        | -                   | -                    | 0.0%                    | -                        | -                        | -                     | -                        | -                      | 0.0%                   | -     |                            |
| Total Other Governments & Agencies                       | 57,500                 | 4,792               | -                    | 0.0%                    | 4,792                    | 57,500                   | 4,792                 | -                        | -                      | 0.0%                   | 4,792 |                            |
| Other Revenue:   |                        |                     |                      |                         |                          |                          |                       |                          |                        |                        |       |                            |
| Property Taxes   | -                      | -                   | -                    | 0.0%                    | -                        | -                        | -                     | -                        | -                      | 0.0%                   | -     | -                          |
| Local Option Sales Tax                                   | -                      | -                   | -                    | 0.0%                    | -                        | -                        | -                     | -                        | -                      | 0.0%                   |       | -                          |
| Other Tax, Licences & Permits                            | -                      | -                   | -                    | 0.0%                    |                          | -                        | -                     | -                        | -                      | 0.0%                   |       | -                          |
| Fines, Forfeits & Penalties                              | 2,500                  | 208                 | -                    | 0.0%                    |                          | 2,500                    | 208                   | -                        | -                      | 0.0%                   |       | -                          |
| Compensation from Property                               | -                      | -                   | -                    | 0.0%                    |                          | -                        | -                     | -                        | -                      | 0.0%                   |       | -                          |
| Miscellaneous Revenue                                    |                        | -                   | 93                   | 100.0%                  | (93)                     | -                        | -                     | 38                       | 38                     | 100.0%                 | (38)  | (55)                       |
| Total Other Revenue                                      | 2,500                  | 208                 | 93                   | 44.6%                   | 115                      | 2,500                    | 208                   | 38                       | 38                     | 18.2%                  | 170   | (55)                       |
| Transfers From Other Funds & Units                       |                        | -                   | -                    | 0.0%                    | -                        | -                        | -                     | -                        | -                      | 0.0%                   | -     |                            |
| TOTAL REVENUE & TRANSFERS                                | 60,000                 | 5,000               | 93                   | 1.9%                    | 4,907                    | 60,000                   | 5,000                 | 38                       | 38                     | 0.8%                   | 4,962 | (55)                       |

#### Criminal Court Clerk Criminal Ct Clerk Computerizat

| Groups                             | Prior Annual<br>Budget | Prior YTD<br>Budget | Prior YTD<br>Actuals | Prior YTD<br>Variance % | Prior YTD<br>Variance \$ | Current Annual<br>Budget | Current YTD<br>Budget | Current Month<br>Actuals | Current YTD<br>Actuals |              |           | FY22-FY21<br>Act. Variance |
|------------------------------------|------------------------|---------------------|----------------------|-------------------------|--------------------------|--------------------------|-----------------------|--------------------------|------------------------|--------------|-----------|----------------------------|
| EXPENSES & TRANSFERS:              | Baagot                 | Buugot              | 71014410             | variance //             | Variatios V              | Buagot                   | Budgot                | riotadio                 | Hotaulo                | Variation 70 | ναπαπου ψ | 710ti Varianioo            |
| Salaries:                          |                        |                     |                      |                         |                          |                          |                       |                          |                        |              |           |                            |
| Regular Pay                        | -                      | -                   | -                    | 0.0%                    | -                        | -                        | -                     | -                        | -                      | 0.0%         | -         | -                          |
| Overtime                           | -                      | -                   | -                    | 0.0%                    | -                        | -                        | -                     | -                        | -                      | 0.0%         | -         | -                          |
| All Other Salary Codes             | -                      | -                   | -                    | 0.0%                    | -                        | -                        | -                     | -                        | -                      | 0.0%         | -         |                            |
| Total Salaries                     |                        | -                   | -                    | 0.0%                    | -                        |                          | -                     | -                        |                        | 0.0%         |           |                            |
| Fringes                            |                        | _                   |                      | 0.0%                    |                          | <u>-</u>                 |                       |                          |                        | 0.0%         |           |                            |
| Other Expenses:                    |                        |                     |                      |                         |                          |                          |                       |                          |                        |              |           |                            |
| Utilities                          | -                      | -                   | -                    | 0.0%                    | -                        | -                        | -                     | -                        | -                      | 0.0%         | -         | -                          |
| Professional & Purchased Services  | 50,000                 | 4,167               | -                    | 0.0%                    | 4,167                    | 50,000                   | 4,167                 | -                        | -                      | 0.0%         | 4,167     | -                          |
| Travel, Tuition & Dues             | 4,000                  | 333                 | -                    | 0.0%                    | 333                      | 4,000                    | 333                   | -                        | -                      | 0.0%         | 333       | -                          |
| Communications                     | 7,300                  | 608                 | -                    | 0.0%                    | 608                      | 7,300                    | 608                   | -                        | -                      | 0.0%         | 608       | -                          |
| Repairs & Maintenance Services     | -                      | -                   | -                    | 0.0%                    | -                        | -                        | -                     | -                        | -                      | 0.0%         | -         | -                          |
| Internal Service Fees              | -                      | -                   | -                    | 0.0%                    | -                        | -                        | -                     | -                        | -                      | 0.0%         | -         | -                          |
| All Other Expenses                 | 154,600                | 12,883              | 12,262               | 95.2%                   | 621                      | 154,600                  | 12,883                | _                        |                        | 0.0%         | 12,883    | (12,262)                   |
| Total Other Expenses               | 215,900                | 17,992              | 12,262               | 68.2%                   | 5,730                    | 215,900                  | 17,992                |                          |                        | 0.0%         | 17,992    | (12,262)                   |
| Transfers to Other Funds & Units   |                        | -                   | -                    | 0.0%                    | -                        | -                        | -                     | -                        | -                      | 0.0%         | -         |                            |
| TOTAL EXPENSES & TRANSFERS         | 215,900                | 17,992              | 12,262               | 68.2%                   | 5,730                    | 215,900                  | 17,992                |                          |                        | 0.0%         | 17,992    | (12,262)                   |
|                                    |                        |                     |                      |                         |                          |                          |                       |                          |                        |              |           |                            |
| REVENUES & TRANSFERS:              |                        |                     |                      |                         |                          |                          |                       |                          |                        |              |           |                            |
| Charges, Commissions & Fees        | 29,000                 | 2,417               | -                    | 0.0%                    | 2,417                    | 26,500                   | 2,208                 | -                        | -                      | 0.0%         | 2,208     | <u>-</u>                   |
| Other Governments & Agencies:      |                        |                     |                      |                         |                          |                          |                       |                          |                        |              |           |                            |
| Federal Direct                     | _                      | _                   | _                    | 0.0%                    | _                        | _                        | _                     | _                        | _                      | 0.0%         | _         | _                          |
| Fed Through State Pass-Through     | -                      | _                   | _                    | 0.0%                    | -                        | -                        | _                     | _                        | _                      | 0.0%         | _         | -                          |
| Fed Through Other Pass-Through     | _                      | -                   | -                    | 0.0%                    | -                        | -                        | _                     | -                        | -                      | 0.0%         | -         | -                          |
| State Direct                       | -                      | -                   | -                    | 0.0%                    | -                        | -                        | -                     | -                        | -                      | 0.0%         | -         | -                          |
| Other Government & Agencies        |                        |                     | -                    | 0.0%                    |                          | -                        |                       |                          |                        | 0.0%         | -         | <u>-</u>                   |
| Total Other Governments & Agencies |                        | -                   | -                    | 0.0%                    | -                        | -                        | -                     | -                        | -                      | 0.0%         | -         |                            |
| Other Revenue:                     |                        |                     |                      |                         |                          |                          |                       |                          |                        |              |           |                            |
| Property Taxes                     | _                      | _                   | _                    | 0.0%                    | _                        | -                        | _                     | _                        | _                      | 0.0%         | _         | _                          |
| Local Option Sales Tax             | _                      | _                   | _                    | 0.0%                    | _                        | _                        | _                     | _                        | _                      | 0.0%         | _         | _                          |
| Other Tax, Licences & Permits      | -                      | _                   | _                    | 0.0%                    | -                        | -                        | -                     | -                        | _                      | 0.0%         | _         | -                          |
| Fines, Forfeits & Penalties        | _                      | -                   | _                    | 0.0%                    | -                        | -                        | -                     | -                        | -                      | 0.0%         | _         | -                          |
| Compensation from Property         | -                      | -                   | -                    | 0.0%                    | -                        | -                        | -                     | -                        | -                      | 0.0%         | -         | -                          |
| Miscellaneous Revenue              |                        | -                   | 65                   | 100.0%                  | (65)                     | -                        | -                     | 19                       | 19                     |              | (19)      | (46)                       |
| Total Other Revenue                |                        | -                   | 65                   | 100.0%                  | (65)                     | -                        | -                     | 19                       | 19                     | 100.0%       | (19)      | (46)                       |
| Transfers From Other Funds & Units |                        | -                   | -                    | 0.0%                    | -                        | -                        | -                     | -                        | -                      | 0.0%         | -         |                            |
| TOTAL REVENUE & TRANSFERS          | 29,000                 | 2,417               | 65                   | 2.7%                    | 2,352                    | 26,500                   | 2,208                 | 19                       | 19                     | 0.9%         | 2,189     | (46)                       |

#### Criminal Court Clerk Criminal Crt Clk Victims Asst

| Groups   | Prior Annual<br>Budget | Prior YTD<br>Budget | Prior YTD<br>Actuals | Prior YTD<br>Variance % | Prior YTD<br>Variance \$ | Current Annual<br>Budget | Current YTD<br>Budget | Current Month<br>Actuals | Current YTD<br>Actuals |              |            | FY22-FY21<br>Act. Variance |
|--|------------------------|---------------------|----------------------|-------------------------|--------------------------|--------------------------|-----------------------|--------------------------|------------------------|--------------|------------|----------------------------|
| EXPENSES & TRANSFERS:                                |                        |                     |                      |                         |                          |                          |                       |                          |                        |              |            |                            |
| Salaries:  |                        |                     |                      |                         |                          |                          |                       |                          |                        |              |            |                            |
| Regular Pay  | -                      | -                   | -                    | 0.0%                    | -                        | -                        | -                     | -                        | -                      | 0.0%         | -          | -                          |
| Overtime   | -                      | -                   | -                    | 0.0%                    | -                        | -                        | -                     | -                        | -                      | 0.0%         | -          | -                          |
| All Other Salary Codes                               |                        | -                   | -                    | 0.0%                    | -                        | -                        | -                     | -                        | -                      | 0.0%         | -          |                            |
| Total Salaries                                       |                        | -                   | -                    | 0.0%                    | -                        | -                        | -                     | -                        | -                      | 0.0%         | -          | <u>-</u>                   |
| Fringes  |                        | -                   | -                    | 0.0%                    | -                        | -                        | -                     | -                        | -                      | 0.0%         | -          |                            |
| Other Expenses:                                      |                        |                     |                      |                         |                          |                          |                       |                          |                        |              |            |                            |
| Utilities  | -                      | -                   | -                    | 0.0%                    | -                        | _                        | -                     | _                        | -                      | 0.0%         | -          | -                          |
| Professional & Purchased Services                    | -                      | -                   | -                    | 0.0%                    | -                        | -                        | -                     | -                        | -                      | 0.0%         | -          | -                          |
| Travel, Tuition & Dues                               | -                      | -                   | -                    | 0.0%                    | -                        | -                        | -                     | -                        | -                      | 0.0%         | -          | -                          |
| Communications                                       | -                      | -                   | -                    | 0.0%                    | -                        | -                        | -                     | -                        | -                      | 0.0%         | -          | -                          |
| Repairs & Maintenance Services Internal Service Fees | -                      | -                   | -                    | 0.0%                    | -                        | -                        | -                     | -                        | -                      | 0.0%         | -          | -                          |
| All Other Expenses                                   | 52,000                 | 4,333               | -                    | 0.0%<br>0.0%            | 4,333                    | 50,500                   | -<br>4,208            | -                        | -                      | 0.0%<br>0.0% | -<br>4,208 | -                          |
| All Other Expenses                                   | 32,000                 | 4,555               |                      | 0.070                   | 4,000                    | 30,300                   | 4,200                 | <del>-</del>             |                        | 0.070        | 4,200      | <del></del>                |
| Total Other Expenses                                 | 52,000                 | 4,333               | -                    | 0.0%                    | 4,333                    | 50,500                   | 4,208                 | -                        | -                      | 0.0%         | 4,208      | <u>-</u>                   |
| Transfers to Other Funds & Units                     |                        | -                   | -                    | 0.0%                    | -                        | -                        | -                     | -                        | -                      | 0.0%         | -          | <u>-</u>                   |
| TOTAL EXPENSES & TRANSFERS                           | 52,000                 | 4,333               | -                    | 0.0%                    | 4,333                    | 50,500                   | 4,208                 | -                        | -                      | 0.0%         | 4,208      | <u>-</u>                   |
|  |                        |                     |                      |                         |                          |                          |                       |                          |                        |              |            |                            |
| REVENUES & TRANSFERS:                                |                        |                     |                      |                         |                          |                          |                       |                          |                        |              |            |                            |
| Charges, Commissions & Fees                          |                        |                     |                      | 0.0%                    |                          |                          | _                     |                          |                        | 0.0%         |            | <u>-</u>                   |
| Other Governments & Agencies:                        |                        |                     |                      |                         |                          |                          |                       |                          |                        |              |            |                            |
| Federal Direct                                       | -                      | -                   | -                    | 0.0%                    | -                        | -                        | -                     | _                        | -                      | 0.0%         | _          | -                          |
| Fed Through State Pass-Through                       | -                      | -                   | -                    | 0.0%                    | -                        | -                        | -                     | -                        | -                      | 0.0%         | -          | -                          |
| Fed Through Other Pass-Through                       | -                      | -                   | -                    | 0.0%                    | -                        | -                        | -                     | -                        | -                      | 0.0%         | -          | -                          |
| State Direct   | -                      | -                   | -                    | 0.0%                    | -                        | -                        | -                     | -                        | -                      | 0.0%         | -          | -                          |
| Other Government & Agencies                          | -                      | -                   | -                    | 0.0%                    | -                        | -                        | -                     | -                        | -                      | 0.0%         | -          | <u> </u>                   |
| Total Other Governments & Agencies                   |                        | -                   | -                    | 0.0%                    | -                        |                          | -                     | -                        | -                      | 0.0%         | -          | -                          |
| Other Revenue:                                       |                        |                     |                      |                         |                          |                          |                       |                          |                        |              |            |                            |
| Property Taxes                                       | -                      | -                   | -                    | 0.0%                    | -                        | -                        | -                     | -                        | -                      | 0.0%         |            | -                          |
| Local Option Sales Tax                               | -                      | -                   | -                    | 0.0%                    | -                        | -                        | -                     | -                        | -                      | 0.0%         |            | -                          |
| Other Tax, Licences & Permits                        | -                      | <del>-</del>        | -                    | 0.0%                    | <del>-</del>             | <del>-</del>             | -                     | -                        | -                      | 0.0%         |            | -                          |
| Fines, Forfeits & Penalties                          | 52,000                 | 4,333               | -                    | 0.0%                    | 4,333                    | 50,500                   | 4,208                 | -                        | -                      | 0.0%         |            | -                          |
| Compensation from Property Miscellaneous Revenue     | -                      | -                   | - 0                  | 0.0%                    | - (0)                    | -                        | -                     | - 4                      | - 4                    | 0.0%         | - (1)      | - (4)                      |
| iviiscellaneous Revenue                              | <del>-</del>           | -                   | 2                    | 100.0%                  | (2)                      | <del>-</del>             | <del>-</del>          | 1_                       | 1                      | 100.0%       | (1)        | ) (1)                      |
| Total Other Revenue                                  | 52,000                 | 4,333               | 2                    | 0.0%                    | 4,331                    | 50,500                   | 4,208                 | 1                        | 1                      | 0.0%         | 4,207      | (1)                        |
| Transfers From Other Funds & Units                   |                        |                     |                      | 0.0%                    |                          | -                        | _                     | -                        |                        | 0.0%         |            | -                          |
| TOTAL REVENUE & TRANSFERS                            | 52,000                 | 4,333               | 2                    | 0.0%                    | 4,331                    | 50,500                   | 4,208                 | 1                        | 1                      | 0.0%         | 4,207      | (1)                        |

# District Attorney DA Fraud & Economic Crime

| Groups                             | Prior Annual<br>Budget | Prior YTD<br>Budget | Prior YTD<br>Actuals | Prior YTD<br>Variance % | Prior YTD<br>Variance \$ | Current Annual<br>Budget | Current YTD<br>Budget | Current Month<br>Actuals | Current YTD<br>Actuals |        |        | FY22-FY21<br>Act. Variance |
|------------------------------------|------------------------|---------------------|----------------------|-------------------------|--------------------------|--------------------------|-----------------------|--------------------------|------------------------|--------|--------|----------------------------|
| EXPENSES & TRANSFERS:              |                        |                     |                      |                         | •                        |                          |                       |                          |                        |        |        |                            |
| Salaries:                          |                        |                     |                      |                         |                          |                          |                       |                          |                        |        |        |                            |
| Regular Pay                        | 5,000                  | 417                 | -                    | 0.0%                    | 417                      | 5,000                    | 417                   | -                        | -                      | 0.0%   |        | -                          |
| Overtime                           | -                      | -                   | -                    | 0.0%                    | -                        | -                        | -                     | -                        | -                      | 0.0%   |        | -                          |
| All Other Salary Codes             |                        | -                   | -                    | 0.0%                    | -                        | -                        |                       |                          | -                      | 0.0%   | -      |                            |
| Total Salaries                     | 5,000                  | 417                 | -                    | 0.0%                    | 417                      | 5,000                    | 417                   | -                        | -                      | 0.0%   | 417    | -                          |
| Fringes                            | 700                    | 58                  | -                    | 0.0%                    | 58                       | 700                      | 58                    | -                        | -                      | 0.0%   | 58     | -                          |
| Other Expenses:                    |                        |                     |                      |                         |                          |                          |                       |                          |                        |        |        |                            |
| Utilities                          | -                      | -                   | -                    | 0.0%                    | -                        | -                        | -                     | -                        | -                      | 0.0%   | -      | -                          |
| Professional & Purchased Services  | 1,000                  | 83                  | -                    | 0.0%                    | 83                       | 1,000                    | 83                    | =                        | -                      | 0.0%   |        |                            |
| Travel, Tuition & Dues             | 25,600                 | 2,133               | 1,725                | 80.9%                   | 408                      | 25,700                   | 2,142                 | -                        | -                      | 0.0%   |        |                            |
| Communications                     | 6,200                  | 517                 | 390                  | 75.5%                   | 127                      | 6,200                    | 517                   | 75                       | 75                     | 14.5%  |        | (315)                      |
| Repairs & Maintenance Services     | -                      | -                   | -                    | 0.0%                    | -                        | -                        | -                     | =                        | -                      | 0.0%   |        | -                          |
| Internal Service Fees              | <u>-</u>               | <u>-</u>            | -                    | 0.0%                    | <u>-</u>                 | <u>-</u>                 | -                     | -                        | -                      | 0.0%   |        | =                          |
| All Other Expenses                 | 21,500                 | 1,792               | -                    | 0.0%                    | 1,792                    | 21,400                   | 1,783                 | -                        | -                      | 0.0%   | 1,783  | -                          |
| Total Other Expenses               | 54,300                 | 4,525               | 2,115                | 46.7%                   | 2,410                    | 54,300                   | 4,525                 | 75                       | 75                     | 1.7%   | 4,450  | (2,040)                    |
| Transfers to Other Funds & Units   |                        | -                   | -                    | 0.0%                    | -                        | -                        | -                     | -                        | -                      | 0.0%   | -      | -                          |
| TOTAL EXPENSES & TRANSFERS         | 60,000                 | 5,000               | 2,115                | 42.3%                   | 2,885                    | 60,000                   | 5,000                 | 75                       | 75                     | 1.5%   | 4,925  | (2,040)                    |
| REVENUES & TRANSFERS:              |                        |                     |                      |                         |                          |                          |                       |                          |                        |        |        |                            |
| Charges, Commissions & Fees        |                        | -                   | -                    | 0.0%                    | -                        | -                        | -                     | -                        | -                      | 0.0%   | -      | -                          |
| Other Governments & Agencies:      |                        |                     |                      |                         |                          |                          |                       |                          |                        |        |        |                            |
| Federal Direct                     | _                      | -                   | _                    | 0.0%                    | _                        | _                        | _                     | _                        | _                      | 0.0%   | _      | -                          |
| Fed Through State Pass-Through     | -                      | -                   | _                    | 0.0%                    | -                        | -                        | _                     | -                        | _                      | 0.0%   |        | -                          |
| Fed Through Other Pass-Through     | -                      | -                   | -                    | 0.0%                    | -                        | -                        | -                     | -                        | -                      | 0.0%   |        | -                          |
| State Direct                       | -                      | -                   | -                    | 0.0%                    | -                        | -                        | -                     | -                        | -                      | 0.0%   | -      | -                          |
| Other Government & Agencies        |                        | -                   | -                    | 0.0%                    | -                        | -                        |                       |                          | -                      | 0.0%   | -      |                            |
| Total Other Governments & Agencies |                        | -                   | -                    | 0.0%                    | -                        | -                        | -                     | -                        | -                      | 0.0%   | -      | -                          |
| Other Revenue:                     |                        |                     |                      |                         |                          |                          |                       |                          |                        |        |        |                            |
| Property Taxes                     | _                      | _                   | _                    | 0.0%                    | _                        | _                        | _                     | _                        | _                      | 0.0%   | _      | _                          |
| Local Option Sales Tax             | -                      | -                   | _                    | 0.0%                    |                          | -                        | _                     | -                        | _                      | 0.0%   |        | -                          |
| Other Tax, Licences & Permits      | -                      | -                   | -                    | 0.0%                    | -                        | -                        | _                     | -                        | -                      | 0.0%   |        | _                          |
| Fines, Forfeits & Penalties        | 60,000                 | 5,000               | -                    | 0.0%                    | 5,000                    | 60,000                   | 5,000                 | -                        | -                      | 0.0%   | 5,000  | -                          |
| Compensation from Property         | -                      | -                   | -                    | 0.0%                    | -                        | -                        | -                     | -                        | -                      | 0.0%   | -      | =                          |
| Miscellaneous Revenue              |                        | -                   | 39                   | 100.0%                  | (39)                     | -                        | -                     | 13                       | 13                     | 100.0% | (13    | ) (26)                     |
| Total Other Revenue                | 60,000                 | 5,000               | 39                   | 0.8%                    | 4,961                    | 60,000                   | 5,000                 | 13                       | 13                     | 0.3%   | 4,987  | (26)                       |
| Transfers From Other Funds & Units |                        | -                   | -                    | 0.0%                    | -                        | -                        | -                     | -                        | -                      | 0.0%   | -      | -                          |
| TOTAL REVENUE & TRANSFERS          | 60,000                 | 5,000               | 39                   | 0.8%                    | 4,961                    | 60,000                   | 5,000                 | 13                       | 13                     | 0.3%   | 4,987  | (26)                       |
|                                    |                        | <u> </u>            |                      | 0.070                   | 7,001                    | 20,000                   | 0,000                 | 10                       |                        | 0.0 /0 | -1,001 | (=0)                       |

# District Attorney DA District Atty Grant Fund

| Groups   | Prior Annual<br>Budget | Prior YTD<br>Budget | Prior YTD<br>Actuals | Prior YTD<br>Variance % | Prior YTD<br>Variance \$ | Current Annual<br>Budget | Current YTD<br>Budget | Current Month<br>Actuals | Current YTD<br>Actuals | Current YTD Variance % |            |                   |
|--|------------------------|---------------------|----------------------|-------------------------|--------------------------|--------------------------|-----------------------|--------------------------|------------------------|------------------------|------------|-------------------|
| EXPENSES & TRANSFERS:                          |                        |                     |                      |                         |                          |                          |                       |                          |                        |                        |            | _                 |
| Salaries:                                      |                        |                     |                      |                         |                          |                          |                       |                          |                        |                        |            |                   |
| Regular Pay                                    | 226,700                | 18,892              | 14,219               | 75.3%                   | 4,673                    | 228,700                  | 19,058                | 15,283                   | 15,283                 | 80.2%                  | 3,775      | 1,064             |
| Overtime All Other Salary Codes                | -                      | _                   | (1,862)              | 0.0%<br>100.0%          | 1,862                    | <del>-</del>             | -                     | (2,942)                  | (2,942)                | 0.0%<br>100.0%         | -<br>2,942 | (1,080)           |
| •  | -                      |                     |                      |                         | ,                        | <del>_</del>             |                       |                          |                        |                        |            |                   |
| Total Salaries                                 | 226,700                | 18,892              | 12,357               | 65.4%                   | 6,535                    | 228,700                  | 19,058                | 12,341                   | 12,341                 | 64.8%                  | 6,717      | (16)              |
| Fringes  | 112,100                | 9,342               | 5,404                | 57.8%                   | 3,938                    | 112,100                  | 9,342                 | 4,870                    | 4,870                  | 52.1%                  | 4,472      | (534)             |
| Other Expenses:                                |                        |                     |                      |                         |                          |                          |                       |                          |                        |                        |            |                   |
| Utilities                                      | -                      | -                   | -                    | 0.0%                    | -                        | -                        | -                     | -                        | -                      | 0.0%                   | -          | -                 |
| Professional & Purchased Services              | -                      | -                   | -                    | 0.0%                    | -                        | -                        | -                     | -                        | -                      | 0.0%                   | -          | -                 |
| Travel, Tuition & Dues                         | 2 000                  | -<br>167            | -                    | 0.0%<br>0.0%            | -<br>167                 | -                        | -                     | -                        | -                      | 0.0%<br>0.0%           | -          | -                 |
| Communications Repairs & Maintenance Services  | 2,000                  | 107                 | -                    | 0.0%                    | 107                      | -                        | -                     | -                        | -                      | 0.0%                   | -          | -                 |
| Internal Service Fees                          | -                      | _                   | _                    | 0.0%                    | _                        | -                        | -                     | -                        | _                      | 0.0%                   | -          | _                 |
| All Other Expenses                             |                        | -                   | <u>-</u>             | 0.0%                    | -                        | <u>-</u>                 | <u>-</u>              | <u> </u>                 | <u>-</u>               | 0.0%                   |            | <u>-</u>          |
| Total Other Expenses                           | 2,000                  | 167                 | _                    | 0.0%                    | 167                      | -                        | -                     | -                        | -                      | 0.0%                   | -          |                   |
| Transfers to Other Funds & Units               |                        | -                   | -                    | 0.0%                    | -                        | -                        | -                     | -                        | -                      | 0.0%                   | -          |                   |
| TOTAL EXPENSES & TRANSFERS                     | 340,800                | 28,400              | 17,761               | 62.5%                   | 10,639                   | 340,800                  | 28,400                | 17,211                   | 17,211                 | 60.6%                  | 11,189     | (550)             |
|  |                        |                     |                      |                         |                          |                          |                       |                          |                        |                        |            |                   |
| REVENUES & TRANSFERS:                          |                        |                     |                      |                         |                          |                          |                       |                          |                        |                        |            |                   |
| Charges, Commissions & Fees                    | _                      | -                   | -                    | 0.0%                    | -                        | -                        | -                     | -                        | -                      | 0.0%                   | -          |                   |
| Other Governments & Agencies:                  |                        |                     |                      |                         |                          |                          |                       |                          |                        |                        |            |                   |
| Federal Direct                                 | -                      | -                   | -                    | 0.0%                    | -                        | -                        | -                     | -                        | -                      | 0.0%                   | -          | -                 |
| Fed Through State Pass-Through                 | 272,600                | 22,717              | -                    | 0.0%                    | 22,717                   | 272,600                  | 22,717                | -                        | -                      | 0.0%                   | 22,717     | -                 |
| Fed Through Other Pass-Through<br>State Direct | -                      | -                   | -                    | 0.0%<br>0.0%            | -                        | -                        | -                     | -                        | -                      | 0.0%<br>0.0%           | -          | -                 |
| Other Government & Agencies                    | <u>_</u>               | -<br>-              | -                    | 0.0%                    | -                        | -<br>-                   | -                     | -<br>-                   | -                      | 0.0%                   | <u>-</u>   | <u> </u>          |
| Total Other Governments & Agencies             | 272,600                | 22,717              | _                    | 0.0%                    | 22,717                   | 272,600                  | 22,717                | _                        | _                      | 0.0%                   | 22,717     | _                 |
| Other Beveryer                                 |                        |                     |                      |                         |                          |                          |                       |                          |                        |                        |            | _                 |
| Other Revenue: Property Taxes                  |                        |                     | _                    | 0.0%                    |                          |                          |                       |                          | _                      | 0.0%                   |            |                   |
| Local Option Sales Tax                         | -                      | <u>-</u>            | <u>-</u>             | 0.0%                    | <u>-</u>                 | <u>-</u>                 | -                     | <u>-</u>                 | <u>-</u>               | 0.0%                   | <u>-</u>   | <u>-</u>          |
| Other Tax, Licences & Permits                  | -<br>-                 | -                   | -                    | 0.0%                    | -                        | -<br>-                   | -<br>-                | -                        | -                      | 0.0%                   | -          | <del>-</del><br>- |
| Fines, Forfeits & Penalties                    | _                      | _                   | _                    | 0.0%                    | _                        | -                        | _                     | _                        | _                      | 0.0%                   | _          | _                 |
| Compensation from Property                     | -                      | -                   | -                    | 0.0%                    | -                        | -                        | -                     | -                        | -                      | 0.0%                   | -          | -                 |
| Miscellaneous Revenue                          |                        | -                   | -                    | 0.0%                    | -                        | -                        | -                     | -                        | -                      | 0.0%                   | -          |                   |
| Total Other Revenue                            |                        | -                   | -                    | 0.0%                    | -                        | -                        | -                     | -                        | -                      | 0.0%                   |            |                   |
| Transfers From Other Funds & Units             | 68,200                 | 5,683               | -                    | 0.0%                    | 5,683                    | 68,200                   | 5,683                 | -                        | -                      | 0.0%                   | 5,683      |                   |
| TOTAL REVENUE & TRANSFERS                      | 340,800                | 28,400              |                      | 0.0%                    | 28,400                   | 340,800                  | 28,400                |                          | -                      | 0.0%                   | 28,400     |                   |

#### District Attorney Metro Major Drug Program

| Groups                             | Prior Annual<br>Budget | Prior YTD<br>Budget | Prior YTD<br>Actuals | Prior YTD<br>Variance % | Prior YTD<br>Variance \$ | Current Annual<br>Budget | Current YTD<br>Budget | Current Month<br>Actuals | Current YTD Actuals |         | Current YTD Variance \$ |          |
|------------------------------------|------------------------|---------------------|----------------------|-------------------------|--------------------------|--------------------------|-----------------------|--------------------------|---------------------|---------|-------------------------|----------|
| EXPENSES & TRANSFERS:              |                        | <u> </u>            |                      |                         | ·                        |                          | <u> </u>              |                          |                     |         | ·                       |          |
| Salaries:                          |                        |                     |                      |                         |                          |                          |                       |                          |                     |         |                         |          |
| Regular Pay                        | 449,000                | 37,417              | 21,625               | 57.8%                   | 15,792                   | 449,000                  | 37,417                | 18,526                   | 18,526              | 49.5%   |                         | (3,099)  |
| Overtime                           | 1,000                  | 83                  | (0.000)              | 0.0%                    | 83                       | 1,000                    | 83                    | (2.040)                  | (2.240)             | 0.0%    | 83                      | - (0.40) |
| All Other Salary Codes             | 13,800                 | 1,150               | (2,600)              | -226.1%                 | 3,750                    | 18,800                   | 1,567                 | (3,240)                  | (3,240)             | -206.8% | 4,807                   | (640)    |
| Total Salaries                     | 463,800                | 38,650              | 19,025               | 49.2%                   | 19,625                   | 468,800                  | 39,067                | 15,286                   | 15,286              | 39.1%   | 23,781                  | (3,739)  |
| Fringes                            | 129,300                | 10,775              | 4,839                | 44.9%                   | 5,936                    | 130,300                  | 10,858                | 3,596                    | 3,596               | 33.1%   | 7,262                   | (1,243)  |
| Other Expenses:                    |                        |                     |                      |                         |                          |                          |                       |                          |                     |         |                         |          |
| Utilities                          | 25,800                 | 2,150               | 1,652                | 76.8%                   | 498                      | 27,800                   | 2,317                 | 1,290                    | 1,290               | 55.7%   |                         | (362)    |
| Professional & Purchased Services  | 18,000                 | 1,500               | 30                   | 2.0%                    | 1,470                    | 16,000                   | 1,333                 | 79                       | 79                  | 5.9%    |                         | 49       |
| Travel, Tuition & Dues             | 21,600                 | 1,800               | 405                  | 22.5%                   | 1,395                    | 15,600                   | 1,300                 | 405                      | 405                 | 31.2%   | 895                     | -        |
| Communications                     | 111,900                | 9,325               | 2,250                | 24.1%                   | 7,075                    | 111,500                  | 9,292                 | 2,698                    | 2,698               | 29.0%   |                         | 448      |
| Repairs & Maintenance Services     | 55,300                 | 4,608               | 291                  | 6.3%                    | 4,317                    | 55,300                   | 4,608                 | 109                      | 109                 | 2.4%    | 4,499                   | (182)    |
| Internal Service Fees              | 38,100                 | 3,175               | 3,797                | 119.6%                  | (622)                    |                          | 3,333                 | 3,333                    | 3,333               | 100.0%  | 0                       | (464)    |
| All Other Expenses                 | 36,200                 | 3,017               | _                    | 0.0%                    | 3,017                    | 34,700                   | 2,892                 | 3,987                    | 3,987               | 137.9%  | (1,095)                 | 3,987    |
| Total Other Expenses               | 306,900                | 25,575              | 8,425                | 32.9%                   | 17,150                   | 300,900                  | 25,075                | 11,901                   | 11,901              | 47.5%   | 13,174                  | 3,476    |
| Transfers to Other Funds & Units   |                        |                     | -                    | 0.0%                    |                          | -                        | -                     |                          | -                   | 0.0%    | -                       | <u>-</u> |
| TOTAL EXPENSES & TRANSFERS         | 900,000                | 75,000              | 32,289               | 43.1%                   | 42,711                   | 900,000                  | 75,000                | 30,783                   | 30,783              | 41.0%   | 44,217                  | (1,506)  |
| REVENUES & TRANSFERS:              |                        |                     |                      |                         |                          |                          |                       |                          |                     |         |                         |          |
| Charges, Commissions & Fees        |                        | -                   | -                    | 0.0%                    | -                        | -                        | -                     | -                        | -                   | 0.0%    | -                       |          |
| Other Governments & Agencies:      |                        |                     |                      |                         |                          |                          |                       |                          |                     |         |                         |          |
| Federal Direct                     | -                      | -                   | -                    | 0.0%                    | -                        | -                        | -                     | -                        | _                   | 0.0%    | -                       | -        |
| Fed Through State Pass-Through     | -                      | -                   | -                    | 0.0%                    | -                        | -                        | -                     | -                        | -                   | 0.0%    | -                       | -        |
| Fed Through Other Pass-Through     | -                      | -                   | -                    | 0.0%                    | -                        | _                        | _                     | -                        | _                   | 0.0%    | -                       | -        |
| State Direct                       | -                      | -                   | -                    | 0.0%                    | -                        | _                        | _                     | -                        | _                   | 0.0%    | -                       | -        |
| Other Government & Agencies        |                        | -                   | -                    | 0.0%                    | -                        | -                        | -                     | -                        | -                   | 0.0%    | -                       |          |
| Total Other Governments & Agencies |                        | -                   | -                    | 0.0%                    | -                        | -                        | -                     | -                        | -                   | 0.0%    | -                       |          |
| Other Revenue:                     |                        |                     |                      |                         |                          |                          |                       |                          |                     |         |                         |          |
| Property Taxes                     | _                      | _                   | _                    | 0.0%                    | _                        | _                        | _                     | -                        | _                   | 0.0%    | _                       | _        |
| Local Option Sales Tax             | _                      | _                   | _                    | 0.0%                    | _                        | _                        | _                     | _                        | _                   | 0.0%    |                         | _        |
| Other Tax, Licences & Permits      | _                      | _                   | _                    | 0.0%                    | _                        | _                        | _                     | _                        | _                   | 0.0%    |                         | _        |
| Fines, Forfeits & Penalties        | 900,000                | 75,000              | _                    | 0.0%                    | 75,000                   | 900,000                  | 75,000                | _                        | _                   | 0.0%    | 75,000                  | _        |
| Compensation from Property         | -                      | -                   | -<br>-               | 0.0%                    | -                        | -                        | -                     | -<br>-                   | -<br>-              | 0.0%    | -                       | -<br>-   |
| Miscellaneous Revenue              |                        |                     | 358                  | 100.0%                  | (358)                    | <u> </u>                 | _                     | 70                       | 70                  | 100.0%  | (70)                    | (288)    |
| Total Other Revenue                | 900,000                | 75,000              | 358                  | 0.5%                    | 74,642                   | 900,000                  | 75,000                | 70                       | 70                  | 0.1%    | 74,930                  | (288)    |
| Transfers From Other Funds & Units |                        | -                   | -                    | 0.0%                    | -                        | -                        | -                     | -                        | -                   | 0.0%    | -                       | -        |
| TOTAL REVENUE & TRANSFERS          | 900,000                | 75,000              | 358                  | 0.5%                    | 74,642                   | 900,000                  | 75,000                | 70                       | 70                  | 0.1%    | 74,930                  | (288)    |

# District Attorney DA EVAP Act

| Groups                             | Prior Annual<br>Budget | Prior YTD<br>Budget | Prior YTD<br>Actuals | Prior YTD<br>Variance % | Prior YTD<br>Variance \$ | Current Annual<br>Budget | Current YTD 6<br>Budget | Current Month<br>Actuals | Current YTD<br>Actuals |      |     | FY22-FY21<br>Act. Variance |
|------------------------------------|------------------------|---------------------|----------------------|-------------------------|--------------------------|--------------------------|-------------------------|--------------------------|------------------------|------|-----|----------------------------|
| EXPENSES & TRANSFERS:              |                        |                     |                      |                         |                          |                          |                         |                          |                        |      |     |                            |
| Salaries:                          |                        |                     |                      |                         |                          |                          |                         |                          |                        |      |     |                            |
| Regular Pay                        | -                      | -                   | -                    | 0.0%                    | -                        | -                        | -                       | -                        | -                      | 0.0% | -   | -                          |
| Overtime                           | -                      | -                   | -                    | 0.0%                    | -                        | -                        | -                       | -                        | -                      | 0.0% | -   | -                          |
| All Other Salary Codes             |                        |                     | -                    | 0.0%                    | -                        | -                        |                         |                          | -                      | 0.0% | -   | <u>-</u>                   |
| Total Salaries                     |                        | -                   | -                    | 0.0%                    | -                        | -                        | -                       | -                        | -                      | 0.0% | -   |                            |
| Fringes                            |                        | _                   | -                    | 0.0%                    |                          | -                        | -                       | -                        | -                      | 0.0% | -   | <u>-</u>                   |
| Other Expenses:                    |                        |                     |                      |                         |                          |                          |                         |                          |                        |      |     |                            |
| Utilities                          | -                      | -                   | -                    | 0.0%                    | -                        | -                        | -                       | -                        | _                      | 0.0% | -   | -                          |
| Professional & Purchased Services  | -                      | -                   | -                    | 0.0%                    | -                        | -                        | -                       | -                        | _                      | 0.0% | -   | -                          |
| Travel, Tuition & Dues             | 8,500                  | 708                 | -                    | 0.0%                    | 708                      | 8,500                    | 708                     | -                        | -                      | 0.0% | 708 | -                          |
| Communications                     | 1,000                  | 83                  | -                    | 0.0%                    | 83                       | 1,000                    | 83                      | -                        | -                      | 0.0% | 83  | -                          |
| Repairs & Maintenance Services     | -                      | -                   | -                    | 0.0%                    | -                        | -                        | -                       | -                        | _                      | 0.0% | -   | -                          |
| Internal Service Fees              | -                      | -                   | -                    | 0.0%                    | -                        | -                        | -                       | -                        | -                      | 0.0% | -   | -                          |
| All Other Expenses                 | 500                    | 42                  | -                    | 0.0%                    | 42                       | 500                      | 42                      | -                        | -                      | 0.0% | 42  |                            |
| Total Other Expenses               | 10,000                 | 833                 |                      | 0.0%                    | 833                      | 10,000                   | 833                     |                          |                        | 0.0% | 833 |                            |
| Transfers to Other Funds & Units   |                        | -                   |                      | 0.0%                    | -                        | -                        | -                       |                          |                        | 0.0% |     |                            |
| TOTAL EXPENSES & TRANSFERS         | 10,000                 | 833                 | -                    | 0.0%                    | 833                      | 10,000                   | 833                     | -                        | -                      | 0.0% | 833 |                            |
| REVENUES & TRANSFERS:              |                        |                     |                      |                         |                          |                          |                         |                          |                        |      |     |                            |
| Charges, Commissions & Fees        |                        | -                   | -                    | 0.0%                    | -                        | -                        | -                       | -                        | -                      | 0.0% | -   |                            |
| Other Governments & Agencies:      |                        |                     |                      |                         |                          |                          |                         |                          |                        |      |     |                            |
| Federal Direct                     | -                      | -                   | -                    | 0.0%                    | -                        | -                        | -                       | -                        | -                      | 0.0% | -   | -                          |
| Fed Through State Pass-Through     | -                      | -                   | -                    | 0.0%                    | -                        | -                        | -                       | -                        | -                      | 0.0% | -   | -                          |
| Fed Through Other Pass-Through     | -                      | -                   | -                    | 0.0%                    | -                        | -                        | -                       | -                        | -                      | 0.0% | -   | -                          |
| State Direct                       | -                      | -                   | -                    | 0.0%                    | -                        | -                        | -                       | -                        | -                      | 0.0% | -   | -                          |
| Other Government & Agencies        |                        | -                   | -                    | 0.0%                    | -                        | -                        | -                       | -                        | -                      | 0.0% | -   | <u> </u>                   |
| Total Other Governments & Agencies |                        | -                   | -                    | 0.0%                    | -                        | -                        | -                       | -                        | -                      | 0.0% | -   |                            |
| Other Revenue:                     |                        |                     |                      |                         |                          |                          |                         |                          |                        |      |     |                            |
| Property Taxes                     | -                      | -                   | -                    | 0.0%                    | -                        | _                        | -                       | -                        | _                      | 0.0% | _   | -                          |
| Local Option Sales Tax             | -                      | -                   | -                    | 0.0%                    | -                        | -                        | -                       | -                        | _                      | 0.0% | -   | -                          |
| Other Tax, Licences & Permits      | -                      | -                   | -                    | 0.0%                    | -                        | -                        | -                       | -                        | _                      | 0.0% | -   | -                          |
| Fines, Forfeits & Penalties        | 10,000                 | 833                 | _                    | 0.0%                    | 833                      | 10,000                   | 833                     | -                        | _                      | 0.0% | 833 | -                          |
| Compensation from Property         | -,                     | -                   | _                    | 0.0%                    | -                        | -                        | -                       | -                        | _                      | 0.0% | -   | -                          |
| Miscellaneous Revenue              |                        | -                   | -                    | 0.0%                    | -                        | -                        | -                       | -                        | -                      | 0.0% | -   | -                          |
| Total Other Revenue                | 10,000                 | 833                 | -                    | 0.0%                    | 833                      | 10,000                   | 833                     | -                        | -                      | 0.0% | 833 |                            |
| Transfers From Other Funds & Units |                        | -                   | -                    | 0.0%                    | -                        | -                        | -                       | -                        | -                      | 0.0% | -   |                            |
| TOTAL REVENUE & TRANSFERS          | 10,000                 | 833                 |                      | 0.0%                    | 833                      | 10,000                   | 833                     |                          |                        | 0.0% | 833 |                            |

# DES-District Energy System DES Oper General Acct

| Groups                             | Prior Annual<br>Budget | Prior YTD<br>Budget | Prior YTD<br>Actuals | Prior YTD<br>Variance % | Prior YTD<br>Variance \$ | Current Annual<br>Budget | Current YTD<br>Budget | Current Month<br>Actuals | Current YTD<br>Actuals | Current YTD Variance % |           | FY22-FY21<br>Act. Variance |
|------------------------------------|------------------------|---------------------|----------------------|-------------------------|--------------------------|--------------------------|-----------------------|--------------------------|------------------------|------------------------|-----------|----------------------------|
| EXPENSES & TRANSFERS:              |                        | _                   |                      |                         | ·                        |                          | <u> </u>              |                          |                        |                        | <u> </u>  |                            |
| Salaries:                          |                        |                     |                      |                         |                          |                          |                       |                          |                        |                        |           |                            |
| Regular Pay                        | _                      | -                   | -                    | 0.0%                    | _                        | -                        | _                     | -                        | -                      | 0.0%                   | -         | -                          |
| Overtime                           | -                      | -                   | -                    | 0.0%                    | -                        | -                        | -                     | -                        | -                      | 0.0%                   | -         | -                          |
| All Other Salary Codes             |                        | -                   | -                    | 0.0%                    | -                        | -                        | -                     | -                        | -                      | 0.0%                   | -         |                            |
| Total Salaries                     |                        | -                   | -                    | 0.0%                    | -                        | -                        | -                     | -                        | -                      | 0.0%                   | -         |                            |
| Fringes                            |                        | -                   | -                    | 0.0%                    | -                        | -                        | -                     | -                        | -                      | 0.0%                   | -         |                            |
| Other Expenses:                    |                        |                     |                      |                         |                          |                          |                       |                          |                        |                        |           |                            |
| Utilities                          | 9,187,900              | 765,658             | 105,134              | 13.7%                   | 660,524                  | 9,713,000                | 809,417               | 36,734                   | 36,734                 | 4.5%                   | 772,683   | (68,400)                   |
| Professional & Purchased Services  | 4,134,900              | 344,575             | 19,725               | 5.7%                    | 324,850                  | 4,246,700                | 353,892               | 650,749                  | 650,749                | 183.9%                 | (296,857) | 631,024                    |
| Travel, Tuition & Dues             | 2,800                  | 233                 | -                    | 0.0%                    | 233                      | 1,400                    | 117                   | -                        | -                      | 0.0%                   | 117       | -                          |
| Communications                     | 11,200                 | 933                 | _                    | 0.0%                    | 933                      | 11,200                   | 933                   | -                        | -                      | 0.0%                   | 933       | -                          |
| Repairs & Maintenance Services     | -                      | -                   | -                    | 0.0%                    | -                        | -                        | -                     | -                        | -                      | 0.0%                   | -         | -                          |
| Internal Service Fees              | -                      | -                   | -                    | 0.0%                    | _                        | -                        | -                     | -                        | -                      | 0.0%                   | -         | -                          |
| All Other Expenses                 | 282,500                | 23,542              | -                    | 0.0%                    | 23,542                   | 256,000                  | 21,333                | 38,404                   | 38,404                 | 180.0%                 | (17,071)  | 38,404                     |
| Total Other Expenses               | 13,619,300             | 1,134,942           | 124,859              | 11.0%                   | 1,010,083                | 14,228,300               | 1,185,692             | 725,887                  | 725,887                | 61.2%                  | 459,805   | 601,028                    |
| Transfers to Other Funds & Units   | 5,389,900              | 449,158             | 632,837              | 140.9%                  | (183,679)                | 5,444,600                | 453,717               | 315,975                  | 315,975                | 69.6%                  | 137,742   | (316,862)                  |
| TOTAL EXPENSES & TRANSFERS         | 19,009,200             | 1,584,100           | 757,696              | 47.8%                   | 826,404                  | 19,672,900               | 1,639,408             | 1,041,862                | 1,041,862              | 63.6%                  | 597,546   | 284,166                    |
| REVENUES & TRANSFERS:              |                        |                     |                      |                         |                          |                          |                       |                          |                        |                        |           |                            |
| Charges, Commissions & Fees        |                        | -                   | (634)                | 100.0%                  | 634                      | -                        | -                     | 24                       | 24                     | 100.0%                 | (24)      | 658                        |
| Other Governments & Agencies:      |                        |                     |                      |                         |                          |                          |                       |                          |                        |                        |           |                            |
| Federal Direct                     | -                      | -                   | -                    | 0.0%                    | _                        | -                        | -                     | -                        | -                      | 0.0%                   | -         | -                          |
| Fed Through State Pass-Through     | -                      | -                   | -                    | 0.0%                    | -                        | -                        | -                     | -                        | -                      | 0.0%                   | -         | -                          |
| Fed Through Other Pass-Through     | -                      | -                   | -                    | 0.0%                    | -                        | -                        | -                     | -                        | -                      | 0.0%                   | -         | -                          |
| State Direct                       | -                      | -                   | -                    | 0.0%                    | -                        | -                        | -                     | -                        | -                      | 0.0%                   | -         | -                          |
| Other Government & Agencies        |                        | -                   | -                    | 0.0%                    | -                        | -                        | -                     | -                        | -                      | 0.0%                   | -         | <u>-</u>                   |
| Total Other Governments & Agencies |                        | -                   | -                    | 0.0%                    | -                        | -                        | -                     | -                        | -                      | 0.0%                   | -         |                            |
| Other Revenue:                     |                        |                     |                      |                         |                          |                          |                       |                          |                        |                        |           |                            |
| Property Taxes                     | _                      | -                   | -                    | 0.0%                    | -                        | -                        | _                     | -                        | -                      | 0.0%                   | -         | -                          |
| Local Option Sales Tax             | -                      | _                   | -                    | 0.0%                    | _                        | -                        | -                     | -                        | -                      | 0.0%                   | -         | -                          |
| Other Tax, Licences & Permits      | -                      | -                   | -                    | 0.0%                    | _                        | -                        | -                     | -                        | -                      | 0.0%                   | -         | -                          |
| Fines, Forfeits & Penalties        | -                      | -                   | -                    | 0.0%                    | -                        | -                        | -                     | -                        | -                      | 0.0%                   | -         | -                          |
| Compensation from Property         | -                      | -                   | -                    | 0.0%                    | -                        | -                        | -                     | -                        | -                      | 0.0%                   | -         | -                          |
| Miscellaneous Revenue              |                        |                     | -                    | 0.0%                    | -                        | _                        |                       |                          |                        | 0.0%                   |           |                            |
| Total Other Revenue                |                        | -                   | -                    | 0.0%                    | -                        | -                        | -                     | -                        | -                      | 0.0%                   | -         |                            |
| Transfers From Other Funds & Units | 19,009,200             | 1,584,100           | 1,565,347            | 98.8%                   | 18,753                   | 19,672,900               | 1,639,408             | -                        | -                      | 0.0%                   | 1,639,408 | (1,565,347)                |
| TOTAL REVENUE & TRANSFERS          | 19,009,200             | 1,584,100           | 1,564,713            | 98.8%                   | 19,387                   | 19,672,900               | 1,639,408             | 24                       | 24                     | 0.0%                   | 1,639,384 | (1.564.689)                |

#### Farmers' Market Farmers Market

| Groups                             | Prior Annual<br>Budget | Prior YTD<br>Budget | Prior YTD<br>Actuals | Prior YTD<br>Variance % | Prior YTD<br>Variance \$ | Current Annual<br>Budget | Current YTD<br>Budget | Current Month<br>Actuals | Current YTD<br>Actuals |                  | Current YTD   Variance \$ A |              |
|------------------------------------|------------------------|---------------------|----------------------|-------------------------|--------------------------|--------------------------|-----------------------|--------------------------|------------------------|------------------|-----------------------------|--------------|
| EXPENSES & TRANSFERS:              |                        |                     |                      |                         |                          |                          |                       |                          |                        |                  |                             |              |
| Salaries:                          |                        |                     |                      |                         |                          |                          |                       |                          |                        |                  |                             |              |
| Regular Pay                        | 424,700                | 35,392              | 16,452               | 46.5%                   | 18,940                   | 439,200                  | 36,600                | 17,622                   | 17,622                 | 48.1%            | 18,978                      | 1,170        |
| Overtime All Other Salary Codes    | -                      | -                   | (2,029)              | 0.0%<br>100.0%          | -<br>2,029               | 1,000                    | -<br>83               | (3,331)                  | (3,331)                | 0.0%<br>-3997.2% | -<br>3,414                  | -<br>(1,302) |
| All Other Salary Codes             | <del>-</del>           | <u> </u>            | (2,029)              | 100.0%                  | 2,029                    | 1,000                    | 03                    | (3,331)                  | (3,331)                | -3991.2%         | 3,414                       | (1,302)      |
| Total Salaries                     | 424,700                | 35,392              | 14,423               | 40.8%                   | 20,969                   | 440,200                  | 36,683                | 14,291                   | 14,291                 | 39.0%            | 22,392                      | (132)        |
| Fringes                            | 150,000                | 12,500              | 3,941                | 31.5%                   | 8,559                    | 153,200                  | 12,767                | 5,038                    | 5,038                  | 39.5%            | 7,729                       | 1,097        |
| Other Expenses:                    |                        |                     |                      |                         |                          |                          |                       |                          |                        |                  |                             |              |
| Utilities                          | 352,700                | 29,392              | 21,754               | 74.0%                   | 7,638                    | 338,300                  | 28,192                | 31,872                   | 31,872                 | 113.1%           | (3,680)                     | 10,118       |
| Professional & Purchased Services  | 679,500                | 56,625              | 14,366               | 25.4%                   | 42,259                   | 745,500                  | 62,125                | -                        | -                      | 0.0%             | 62,125                      | (14,366)     |
| Travel, Tuition & Dues             | 5,500                  | 458                 | <del>-</del>         | 0.0%                    | 458                      | 5,500                    | 458                   | . <del>.</del>           | . <del>.</del>         | 0.0%             | 458                         | <del>-</del> |
| Communications                     | 71,600                 | 5,967               | 1,491                | 25.0%                   | 4,476                    | 83,900                   | 6,992                 | 4,958                    | 4,958                  | 70.9%            | 2,034                       | 3,467        |
| Repairs & Maintenance Services     | 157,900                | 13,158              | (22,066)             | -167.7%                 | 35,224                   | 110,100                  | 9,175                 | (23,653)                 | (23,653)               | -257.8%          | 32,828                      | (1,587)      |
| Internal Service Fees              | 61,700                 | 5,142               | 3,753                | 73.0%                   | 1,389                    | 40,900                   | 3,408                 | 3,357                    | 3,357                  | 98.5%            | 51                          | (396)        |
| All Other Expenses                 | 29,300                 | 2,442               | 3,375                | 138.2%                  | (933)                    | 34,000                   | 2,833                 | 292                      | 292                    | 10.3%            | 2,541                       | (3,083)      |
| Total Other Expenses               | 1,358,200              | 113,183             | 22,673               | 20.0%                   | 90,510                   | 1,358,200                | 113,183               | 16,826                   | 16,826                 | 14.9%            | 96,357                      | (5,847)      |
| Transfers to Other Funds & Units   | 119,400                | 9,950               | 9,950                | 100.0%                  | -                        | 95,000                   | 7,917                 | -                        | -                      | 0.0%             | 7,917                       | (9,950)      |
| TOTAL EXPENSES & TRANSFERS         | 2,052,300              | 171,025             | 50,987               | 29.8%                   | 120,038                  | 2,046,600                | 170,550               | 36,155                   | 36,155                 | 21.2%            | 134,395                     | (14,832)     |
| REVENUES & TRANSFERS:              |                        |                     |                      |                         |                          |                          |                       |                          |                        |                  |                             |              |
| Charges, Commissions & Fees        | 1,665,000              | 138,750             | 75,664               | 54.5%                   | 63,086                   | 1,450,000                | 120,833               | 108,968                  | 108,968                | 90.2%            | 11,865                      | 33,304       |
| Other Governments & Agencies:      |                        |                     |                      |                         |                          |                          |                       |                          |                        |                  |                             |              |
| Federal Direct                     | -                      | -                   | -                    | 0.0%                    | -                        | -                        | -                     | -                        | -                      | 0.0%             | -                           | -            |
| Fed Through State Pass-Through     | -                      | -                   | -                    | 0.0%                    | -                        | -                        | -                     | -                        | -                      | 0.0%             | -                           | -            |
| Fed Through Other Pass-Through     | -                      | -                   | -                    | 0.0%                    | -                        | -                        | -                     | -                        | -                      | 0.0%             | -                           | -            |
| State Direct                       | -                      | -                   | -                    | 0.0%                    | -                        | -                        | -                     | -                        | -                      | 0.0%             | -                           | -            |
| Other Government & Agencies        |                        | -                   | -                    | 0.0%                    | -                        | -                        | -                     | -                        | -                      | 0.0%             | -                           |              |
| Total Other Governments & Agencies |                        | -                   | -                    | 0.0%                    | -                        | <u>-</u>                 | -                     | -                        | -                      | 0.0%             | -                           |              |
| Other Revenue:                     |                        |                     |                      |                         |                          |                          |                       |                          |                        |                  |                             |              |
| Property Taxes                     | _                      | _                   | _                    | 0.0%                    | _                        | _                        | _                     | _                        | _                      | 0.0%             | -                           | _            |
| Local Option Sales Tax             | _                      | _                   | _                    | 0.0%                    | _                        | _                        | _                     | _                        | _                      | 0.0%             | _                           | _            |
| Other Tax, Licences & Permits      | -                      | -                   | -                    | 0.0%                    | _                        | -                        | _                     | -                        | _                      | 0.0%             | -                           | -            |
| Fines, Forfeits & Penalties        | -                      | -                   | -                    | 0.0%                    | _                        | -                        | _                     | -                        | -                      | 0.0%             | -                           | -            |
| Compensation from Property         | -                      | -                   | -                    | 0.0%                    | -                        | -                        | -                     | -                        | _                      | 0.0%             | -                           | -            |
| Miscellaneous Revenue              | 35,000                 | 2,917               | (902)                | -30.9%                  | 3,819                    | 20,000                   | 1,667                 | (846)                    | (846)                  | -50.8%           | 2,513                       | 56           |
| Total Other Revenue                | 35,000                 | 2,917               | (902)                | -30.9%                  | 3,819                    | 20,000                   | 1,667                 | (846)                    | (846)                  | -50.8%           | 2,513                       | 56           |
| Transfers From Other Funds & Units | 352,300                | 29,358              | -                    | 0.0%                    | 29,358                   | 576,600                  | 48,050                | -                        | -                      | 0.0%             | 48,050                      |              |
| TOTAL REVENUE & TRANSFERS          | 2,052,300              | 171.025             | 74,762               | 43.7%                   | 96,263                   | 2,046,600                | 170,550               | 108,122                  | 108,122                | 63.4%            | 62,428                      | 33,360       |

#### Farmers' Market Farmers' Market Grant Fund

| Groups                             | Prior Annual<br>Budget | Prior YTD<br>Budget | Prior YTD<br>Actuals | Prior YTD<br>Variance % | Prior YTD<br>Variance \$ | Current Annual<br>Budget | Current YTD<br>Budget | Current Month<br>Actuals | Current YTD<br>Actuals |        |   | FY22-FY21<br>Act. Variance |
|------------------------------------|------------------------|---------------------|----------------------|-------------------------|--------------------------|--------------------------|-----------------------|--------------------------|------------------------|--------|---|----------------------------|
| EXPENSES & TRANSFERS:              |                        |                     |                      |                         |                          |                          |                       |                          |                        |        |   | _                          |
| Salaries:                          |                        |                     |                      |                         |                          |                          |                       |                          |                        |        |   |                            |
| Regular Pay                        | -                      | -                   | -                    | 0.0%                    | -                        | -                        | -                     | -                        | -                      | 0.0%   |   | =                          |
| Overtime                           | -                      | -                   | -                    | 0.0%                    | -                        | -                        | -                     | -                        | -                      | 0.0%   |   | -                          |
| All Other Salary Codes             |                        | -                   | -                    | 0.0%                    | -                        | -                        | -                     | -                        | -                      | 0.0%   | - |                            |
| Total Salaries                     |                        | -                   | _                    | 0.0%                    |                          | -                        | -                     | -                        | -                      | 0.0%   |   |                            |
| Fringes                            |                        | -                   | -                    | 0.0%                    | -                        | -                        | -                     | -                        | -                      | 0.0%   | - |                            |
| Other Expenses:                    |                        |                     |                      |                         |                          |                          |                       |                          |                        |        |   |                            |
| Utilities                          | -                      | _                   | _                    | 0.0%                    | -                        | -                        | -                     | -                        | _                      | 0.0%   | - | =                          |
| Professional & Purchased Services  | -                      | _                   | _                    | 0.0%                    | -                        | -                        | -                     | -                        | -                      | 0.0%   |   | =                          |
| Travel, Tuition & Dues             | -                      | -                   | -                    | 0.0%                    | -                        | -                        | -                     | -                        | -                      | 0.0%   |   | -                          |
| Communications                     | -                      | -                   | -                    | 0.0%                    | -                        | -                        | -                     | -                        | -                      | 0.0%   |   | -                          |
| Repairs & Maintenance Services     | -                      | -                   | -                    | 0.0%                    | -                        | -                        | -                     | -                        | -                      | 0.0%   |   | -                          |
| Internal Service Fees              | -                      | -                   | -                    | 0.0%                    | -                        | -                        | -                     | -                        | _                      | 0.0%   | - | -                          |
| All Other Expenses                 | 45,000                 | 3,750               | -                    | 0.0%                    | 3,750                    | -                        | -                     | -                        | -                      | 0.0%   |   | -                          |
| Total Other Expenses               | 45,000                 | 3,750               | -                    | 0.0%                    | 3,750                    | -                        | -                     | -                        | -                      | 0.0%   | - | <u>-</u> _                 |
| Transfers to Other Funds & Units   | 205,000                | 17,083              |                      | 0.0%                    | 17,083                   | -                        | -                     | -                        | -                      | 0.0%   |   |                            |
| TOTAL EXPENSES & TRANSFERS         | 250,000                | 20,833              | -                    | 0.0%                    | 20,833                   | -                        | -                     | -                        | -                      | 0.0%   |   |                            |
| REVENUES & TRANSFERS:              |                        |                     |                      |                         |                          |                          |                       |                          |                        |        |   |                            |
| Charges, Commissions & Fees        |                        | -                   | -                    | 0.0%                    | -                        | -                        | -                     | (1)                      | (1)                    | 100.0% | 1 | (1)                        |
| Other Governments & Agencies:      |                        |                     |                      |                         |                          |                          |                       |                          |                        |        |   |                            |
| Federal Direct                     | _                      | _                   | _                    | 0.0%                    | -                        | =                        | -                     | =                        | _                      | 0.0%   | _ | -                          |
| Fed Through State Pass-Through     | -                      | _                   | -                    | 0.0%                    | -                        | =                        | -                     | =                        | _                      | 0.0%   |   | -                          |
| Fed Through Other Pass-Through     | _                      | _                   | _                    | 0.0%                    | -                        | =                        | -                     | =                        | _                      | 0.0%   |   | -                          |
| State Direct                       | 250,000                | 20,833              | _                    | 0.0%                    | 20,833                   | -                        | -                     | -                        | -                      | 0.0%   |   | =                          |
| Other Government & Agencies        |                        |                     | -                    | 0.0%                    | <u>-</u>                 | -                        | -                     | -                        | -                      | 0.0%   |   |                            |
| Total Other Governments & Agencies | 250,000                | 20,833              | -                    | 0.0%                    | 20,833                   | -                        | -                     | -                        | -                      | 0.0%   | - |                            |
| Other Revenue:                     |                        |                     |                      |                         |                          |                          |                       |                          |                        |        |   |                            |
| Property Taxes                     | _                      | _                   | _                    | 0.0%                    | _                        | _                        | _                     | -                        | _                      | 0.0%   | _ | _                          |
| Local Option Sales Tax             | _                      | _                   | _                    | 0.0%                    | _                        | _                        | _                     | _                        | _                      | 0.0%   |   | _                          |
| Other Tax, Licences & Permits      | _                      | _                   | _                    | 0.0%                    | _                        | _                        | _                     | _                        | _                      | 0.0%   |   | _                          |
| Fines, Forfeits & Penalties        | _                      | _                   | _                    | 0.0%                    | _                        | _                        | _                     | _                        | _                      | 0.0%   |   | _                          |
| Compensation from Property         | _                      | _                   | _                    | 0.0%                    | _                        | _                        | _                     | -                        | _                      | 0.0%   |   | _                          |
| Miscellaneous Revenue              |                        | -                   | -                    | 0.0%                    | -                        | -                        | -                     | -                        | -                      | 0.0%   |   | _                          |
| Total Other Revenue                | _                      | -                   | -                    | 0.0%                    | -                        | -                        | -                     | -                        | -                      | 0.0%   | - |                            |
| Transfers From Other Funds & Units |                        | -                   | -                    | 0.0%                    | -                        | -                        | -                     | -                        | -                      | 0.0%   | - |                            |
| TOTAL REVENUE & TRANSFERS          | 250,000                | 20,833              |                      | 0.0%                    | 20,833                   | -                        |                       | (1)                      | (1)                    | 100.0% | 1 | (1)                        |

# Finance Department Grants

| Groups                             | Prior Annual<br>Budget | Prior YTD<br>Budget | Prior YTD<br>Actuals | Prior YTD<br>Variance % | Prior YTD<br>Variance \$ | Current Annual<br>Budget | Current YTD<br>Budget | Current Month<br>Actuals | Current YTD<br>Actuals |      |     | FY22-FY21<br>Act. Variance |
|------------------------------------|------------------------|---------------------|----------------------|-------------------------|--------------------------|--------------------------|-----------------------|--------------------------|------------------------|------|-----|----------------------------|
| EXPENSES & TRANSFERS:              |                        |                     |                      |                         |                          |                          |                       |                          |                        |      |     |                            |
| Salaries:                          |                        |                     |                      |                         |                          |                          |                       |                          |                        |      |     |                            |
| Regular Pay                        | _                      | -                   | _                    | 0.0%                    | -                        | -                        | -                     | -                        | -                      | 0.0% | _   | -                          |
| Overtime                           | -                      | -                   | -                    | 0.0%                    | -                        | -                        | -                     | -                        | -                      | 0.0% | -   | -                          |
| All Other Salary Codes             |                        |                     | -                    | 0.0%                    |                          |                          |                       |                          |                        | 0.0% |     |                            |
| Total Salaries                     |                        | -                   | _                    | 0.0%                    | -                        | -                        | -                     | -                        | -                      | 0.0% | -   |                            |
| Fringes                            |                        | -                   | -                    | 0.0%                    | -                        | -                        | -                     | -                        | -                      | 0.0% | -   |                            |
| Other Expenses:                    |                        |                     |                      |                         |                          |                          |                       |                          |                        |      |     |                            |
| Utilities                          | _                      | <del>-</del>        | _                    | 0.0%                    | _                        | -                        | _                     | _                        | _                      | 0.0% | _   | _                          |
| Professional & Purchased Services  | _                      | _                   | _                    | 0.0%                    | _                        | _                        | _                     | _                        | _                      | 0.0% |     | _                          |
| Travel, Tuition & Dues             | _                      | -                   | -                    | 0.0%                    | -                        | -                        | -                     | -                        | _                      | 0.0% |     | -                          |
| Communications                     | _                      | -                   | _                    | 0.0%                    | -                        | -                        | _                     | -                        | -                      | 0.0% |     | -                          |
| Repairs & Maintenance Services     | _                      | -                   | _                    | 0.0%                    | -                        | -                        | -                     | -                        | -                      | 0.0% |     | -                          |
| Internal Service Fees              | -                      | -                   | -                    | 0.0%                    | -                        | -                        | -                     | -                        | -                      | 0.0% | -   | -                          |
| All Other Expenses                 | 2,600                  | 217                 | -                    | 0.0%                    | 217                      | 2,600                    | 217                   | -                        | -                      | 0.0% | 217 |                            |
| Total Other Expenses               | 2,600                  | 217                 | -                    | 0.0%                    | 217                      | 2,600                    | 217                   | -                        | -                      | 0.0% | 217 |                            |
| Transfers to Other Funds & Units   |                        |                     |                      | 0.0%                    | -                        | -                        |                       | -                        |                        | 0.0% |     |                            |
| TOTAL EXPENSES & TRANSFERS         | 2,600                  | 217                 | -                    | 0.0%                    | 217                      | 2,600                    | 217                   |                          |                        | 0.0% | 217 |                            |
| REVENUES & TRANSFERS:              |                        |                     |                      |                         |                          |                          |                       |                          |                        |      |     |                            |
| Charges, Commissions & Fees        |                        | -                   | -                    | 0.0%                    | -                        | -                        | -                     | -                        | -                      | 0.0% | -   |                            |
| Other Governments & Agencies:      |                        |                     |                      |                         |                          |                          |                       |                          |                        |      |     |                            |
| Federal Direct                     | -                      | -                   | -                    | 0.0%                    | -                        | -                        | -                     | -                        | -                      | 0.0% |     | -                          |
| Fed Through State Pass-Through     | -                      | -                   | -                    | 0.0%                    | -                        | -                        | -                     | -                        | -                      | 0.0% |     | -                          |
| Fed Through Other Pass-Through     | -                      | -                   | -                    | 0.0%                    | -                        | -                        | -                     | -                        | -                      | 0.0% |     | -                          |
| State Direct                       | -                      | -                   | -                    | 0.0%                    | -                        | =                        | -                     | -                        | -                      | 0.0% |     | =                          |
| Other Government & Agencies        |                        | -                   | -                    | 0.0%                    | -                        | -                        | -                     | -                        | -                      | 0.0% | -   | <u> </u>                   |
| Total Other Governments & Agencies |                        | -                   | -                    | 0.0%                    | -                        | -                        | -                     | -                        | -                      | 0.0% | -   |                            |
| Other Revenue:                     |                        |                     |                      |                         |                          |                          |                       |                          |                        |      |     |                            |
| Property Taxes                     | -                      | -                   | -                    | 0.0%                    | -                        | -                        | -                     | -                        | -                      | 0.0% | -   | -                          |
| Local Option Sales Tax             | -                      | -                   | -                    | 0.0%                    |                          | -                        | -                     | -                        | -                      | 0.0% | -   | -                          |
| Other Tax, Licences & Permits      | -                      | -                   | -                    | 0.0%                    | -                        | -                        | -                     | -                        | -                      | 0.0% |     | -                          |
| Fines, Forfeits & Penalties        | -                      | -                   | -                    | 0.0%                    | -                        | -                        | -                     | -                        | -                      | 0.0% |     | -                          |
| Compensation from Property         | -                      | -                   | -                    | 0.0%                    | -                        | -                        | -                     | -                        | -                      | 0.0% |     | -                          |
| Miscellaneous Revenue              | 2,600                  | 217                 | 12                   | 5.5%                    | 205                      | 2,600                    | 217                   | 1                        | 1                      | 0.5% | 216 | (11)                       |
| Total Other Revenue                | 2,600                  | 217                 | 12                   | 5.5%                    | 205                      | 2,600                    | 217                   | 1                        | 1                      | 0.5% | 216 | (11)                       |
| Transfers From Other Funds & Units |                        | -                   | -                    | 0.0%                    | -                        | -                        | -                     | -                        | -                      | 0.0% | -   |                            |
| TOTAL REVENUE & TRANSFERS          | 2,600                  | 217                 | 12                   | 5.5%                    | 205                      | 2,600                    | 217                   | 1                        | 1                      | 0.5% | 216 | (11)                       |

### Finance Finance Innovation Investment

| Salaries   | Groups  | Prior Annual<br>Budget | Prior YTD<br>Budget | Prior YTD<br>Actuals | Prior YTD<br>Variance % | Prior YTD<br>Variance \$              | Current Annual<br>Budget | Current YTD<br>Budget | Current Month<br>Actuals | Current YTD<br>Actuals |       |          | FY22-FY21<br>Act. Variance |
|--|---|------------------------|---------------------|----------------------|-------------------------|---------------------------------------|--------------------------|-----------------------|--------------------------|------------------------|-------|----------|----------------------------|
| Regular Pay  |   | = 0.0.300              |                     |                      |                         | , , , , , , , , , , , , , , , , , , , | =                        | <b>.</b>              |                          |                        |       | 7        |                            |
| Overline   | Salaries:                                     |                        |                     |                      |                         |                                       |                          |                       |                          |                        |       |          |                            |
| Overline   | Regular Pay                                   | -                      | -                   | -                    | 0.0%                    | -                                     | -                        | -                     | -                        | -                      | 0.0%  | -        | -                          |
| Transfers  | Overtime                                      | -                      | -                   | -                    | 0.0%                    | _                                     | -                        | -                     | -                        | -                      | 0.0%  | -        | -                          |
| Prince   | All Other Salary Codes                        |                        | -                   | -                    | 0.0%                    | -                                     | -                        | -                     | -                        | -                      | 0.0%  | -        | -                          |
| Cher Expenses:   | Total Salaries                                |                        | -                   | -                    | 0.0%                    | -                                     | -                        | -                     | -                        | -                      | 0.0%  | -        | -                          |
| Difficies  | Fringes                                       |                        | -                   | -                    | 0.0%                    | -                                     | -                        | -                     | -                        | -                      | 0.0%  | -        | -                          |
| Definicis  | Other Expenses:                               |                        |                     |                      |                         |                                       |                          |                       |                          |                        |       |          |                            |
| Professional & Purchased Services   338,600   28,217   - 0.0%   28,217   336,200   28,183   - 0.0%   28,183   - 1.0  |   | _                      | _                   | _                    | 0.0%                    | _                                     | _                        | _                     | _                        | _                      | 0.0%  | _        | _                          |
| Tavel, Tuttion & Dues  |   | 338,600                | 28.217              | _                    |                         | 28.217                                | 338,200                  | 28.183                | _                        | _                      |       |          | _                          |
| Communications   |   | -                      |                     | _                    |                         |                                       | -                        |                       | _                        | _                      |       |          | _                          |
| Repairs & Maintenance Services   -   |   | _                      | _                   | _                    |                         | _                                     | _                        | _                     | _                        | _                      |       | _        | _                          |
| Internal Service Fees  |   | _                      | _                   | _                    |                         | _                                     | _                        | _                     | _                        | _                      |       | _        | _                          |
| All Other Expenses   338,400   28,200   . 0.0%   28,200   338,200   28,183   . 0.0%   28,183   . 0.0%   28,183   . 0.0%   . 0.0   |   | (200)                  |                     | _                    |                         | (17)                                  | _                        | _                     | _                        | _                      |       | _        | _                          |
| Transfers to Other Funds & Units   |   | (200)                  |                     |                      |                         |                                       | -                        | -                     | -                        | -                      |       | -        | -<br>-                     |
| TOTAL EXPENSES & TRANSFERS 338.400 28.200 - 0.0% 28.200 338.200 28.183 - 0.0% 28.183  REVENUES & TRANSFERS:  Charges, Commissions & Fees - 0.0% - 0.0 | Total Other Expenses                          | 338,400                | 28,200              | -                    | 0.0%                    | 28,200                                | 338,200                  | 28,183                | -                        | -                      | 0.0%  | 28,183   | -                          |
| REVENUES & TRANSFERS:  Charges, Commissions & Fees   | Transfers to Other Funds & Units              | <del>_</del>           | -                   | -                    | 0.0%                    | -                                     | -                        | -                     | -                        | -                      | 0.0%  | -        | -                          |
| REVENUES & TRANSFERS:  Charges, Commissions & Fees   | TOTAL EXPENSES & TRANSFERS                    | 338 400                | 28 200              | _                    | 0.0%                    | 28 200                                | 338 200                  | 28 183                | _                        | _                      | 0.0%  | 28 183   | _                          |
| Charges, Commissions & Fees   -   0.0%   -   -   0.0%   -  | REVENUES & TRANSFERS:                         |                        |                     |                      |                         |                                       |                          |                       |                          |                        |       |          |                            |
| Fed Through State Pass-Through   |   |                        | -                   | -                    | 0.0%                    | -                                     | -                        | -                     | -                        | -                      | 0.0%  | -        | -                          |
| Federal Direct   | Other Covernments & Agencies                  |                        |                     |                      |                         |                                       |                          |                       |                          |                        |       |          |                            |
| Fed Through State Pass-Through 0.0% 0.0% - 0.0%            |   |                        |                     |                      | 0.00/                   |                                       |                          |                       |                          |                        | 0.00/ |          |                            |
| Fed Through Other Pass-Through   -   0.0%   -   -   0.0%   -   -   0.0%   -     -   0.0%   -     -     0.0%   -     -     0.0%   -     -     0.0%   -     -     0.0%   -     -     0.0%   -     -     0.0%   -     -       0.0%   -     -  |   | -                      | -                   | -                    |                         | -                                     | -                        | -                     | -                        | -                      |       | -        | -                          |
| State Direct   |   | -                      | -                   | -                    |                         | -                                     | -                        | -                     | -                        | -                      |       | -        | -                          |
| Other Government & Agencies         -         -         0.0%         -         -         -         0.0%         -           Total Other Governments & Agencies           -         -         0.0%         -         -         -         -         0.0%         -           Other Revenue:           Property Taxes         -         -         0.0%         -         -         -         0.0%         -           Local Option Sales Tax         -         -         0.0%         -         -         -         0.0%         -           Cother Tax, Licences & Permits         -         -         0.0%         -         -         -         0.0%         -           Fines, Forfeits & Penalties         -         -         0.0%         -         -         -         0.0%         -           Compensation from Property         -         -         0.0%         -         -         -         0.0%         -           Miscellaneous Revenue         -         -         0.0%         -         -         -         0.0%         -           Total Other Revenue         -         -         0.0%         -         -         -   |   | -                      | -                   | -                    |                         | -                                     | -                        | -                     | -                        | -                      |       | -        | -                          |
| Total Other Governments & Agencies 0.0% 0.0% 0.0% 0.0% 0.0%  |   | -                      | -                   | -                    |                         | =                                     | =                        | -                     | =                        | -                      |       | -        | -                          |
| Other Revenue:           Property Taxes         -         -         -         0.0%         -         -         -         -         0.0%         -           Local Option Sales Tax         -         -         -         0.0%         -         -         -         -         0.0%         -           Other Tax, Licences & Permits         -         -         -         0.0%         -         -         -         -         0.0%         -           Fines, Forfeits & Penalties         -         -         -         0.0%         -         -         -         -         0.0%         -           Compensation from Property         -         -         -         0.0%         -         -         -         -         0.0%         -           Miscellaneous Revenue         -         -         -         0.0%         -         -         -         -         0.0%         -           Total Other Revenue         -         -         -         0.0%         -         -         -         -         0.0%         -           Transfers From Other Funds & Units         -         -         -         0.0%         -         -         -<   | Other Government & Agencies                   | <del>-</del>           |                     | -                    | 0.0%                    | -                                     | -                        | -                     | <del>-</del>             | -                      | 0.0%  | -        |                            |
| Property Taxes         -         -         -         0.0%         -         -         -         -         0.0%         -           Local Option Sales Tax         -         -         -         0.0%         -         -         -         -         0.0%         -           Other Tax, Licences & Permits         -         -         -         0.0%         -         -         -         -         0.0%         -           Fines, Forfeits & Penalties         -         -         -         0.0%         -         -         -         0.0%         -           Compensation from Property         -         -         -         0.0%         -         -         -         -         0.0%         -           Miscellaneous Revenue         -         -         -         0.0%         -         -         -         -         0.0%         -           Total Other Revenue         -         -         -         0.0%         -         -         -         -         0.0%         -           Transfers From Other Funds & Units         -         -         -         0.0%         -         -         -         -         0.0%         - <td><b>Total Other Governments &amp; Agencies</b></td> <td></td> <td>-</td> <td>-</td> <td>0.0%</td> <td>-</td> <td>-</td> <td>-</td> <td>-</td> <td>-</td> <td>0.0%</td> <td>-</td> <td>-</td>  | <b>Total Other Governments &amp; Agencies</b> |                        | -                   | -                    | 0.0%                    | -                                     | -                        | -                     | -                        | -                      | 0.0%  | -        | -                          |
| Property Taxes         -         -         -         0.0%         -         -         -         -         0.0%         -           Local Option Sales Tax         -         -         -         0.0%         -         -         -         -         0.0%         -           Other Tax, Licences & Permits         -         -         -         0.0%         -         -         -         0.0%         -           Fines, Forfeits & Penalties         -         -         -         0.0%         -         -         -         -         0.0%         -           Compensation from Property         -         -         -         0.0%         -         -         -         -         0.0%         -           Miscellaneous Revenue         -         -         -         0.0%         -         -         -         -         0.0%         -           Total Other Revenue         -         -         -         0.0%         -         -         -         -         0.0%         -           Transfers From Other Funds & Units         -         -         -         -         -         -         -         -         -         -         -  | Other Revenue:                                |                        |                     |                      |                         |                                       |                          |                       |                          |                        |       |          |                            |
| Local Option Sales Tax       -       -       -       0.0%       -       -       -       -       0.0%       -         Other Tax, Licences & Permits       -       -       -       0.0%       -       -       -       -       0.0%       -         Fines, Forfeits & Penalties       -       -       -       0.0%       -       -       -       -       0.0%       -         Compensation from Property       -       -       -       0.0%       -       -       -       -       0.0%       -         Miscellaneous Revenue       -       -       -       0.0%       -       -       -       -       0.0%       -         Total Other Revenue       -       -       -       0.0%       -       -       -       -       0.0%       -         Transfers From Other Funds & Units       -       -       -       0.0%       -       -       -       -       0.0%       -   |   | _                      | -                   | _                    | 0.0%                    | _                                     | _                        | _                     | _                        | -                      | 0.0%  | -        | -                          |
| Other Tax, Licences & Permits       -       -       -       0.0%       -       -       -       -       0.0%       -         Fines, Forfeits & Penalties       -       -       -       -       0.0%       -       -       -       -       0.0%       -         Compensation from Property       -       -       -       -       0.0%       -       -       -       -       0.0%       -         Miscellaneous Revenue       -       -       -       0.0%       -       -       -       -       0.0%       -         Transfers From Other Funds & Units       -       -       -       0.0%       -       -       -       -       0.0%       -  |   | -                      | -                   | _                    |                         | _                                     | _                        | _                     | _                        | _                      |       |          | -                          |
| Fines, Forfeits & Penalties  |   | _                      | _                   | _                    |                         | _                                     | _                        | _                     | _                        | _                      |       | _        | _                          |
| Compensation from Property Miscellaneous Revenue       -       -       -       -       0.0%       -       -       -       -       0.0%       -         Total Other Revenue       -       -       -       -       0.0%       -       -       -       -       0.0%       -         Transfers From Other Funds & Units       -       -       -       0.0%       -       -       -       -       0.0%       -  |   | _                      | _                   | _                    |                         | _                                     | _                        | _                     | _                        | _                      |       | _        | _                          |
| Miscellaneous Revenue         -         -         -         0.0%         -         -         -         -         0.0%         -           Total Other Revenue         -         -         -         -         0.0%         -         -         -         -         0.0%         -           Transfers From Other Funds & Units         -         -         -         0.0%         -         -         -         -         0.0%         -   |   | -                      | -                   | -                    |                         | -                                     | -                        | _                     | _                        | _                      |       | _        | -<br>-                     |
| Transfers From Other Funds & Units 0.0% 0.0% -   |   |                        | <u>-</u>            | <u> </u>             |                         | <u> </u>                              | <u> </u>                 | <u> </u>              | <u> </u>                 | <u>-</u>               |       | <u> </u> | <u> </u>                   |
|  | Total Other Revenue                           |                        | -                   | -                    | 0.0%                    | -                                     | -                        | -                     | -                        | -                      | 0.0%  | _        | -                          |
| TOTAL REVENUE & TRANSFERS 0.0% -   | Transfers From Other Funds & Units            |                        | -                   | -                    | 0.0%                    | -                                     | -                        | -                     | -                        | -                      | 0.0%  | -        | -                          |
|  | TOTAL REVENUE & TRANSFERS                     |                        |                     | _                    | 0.0%                    |                                       | -                        | -                     | -                        | _                      | 0.0%  |          | -                          |

#### Finance Treasury Management

| Groups   | Prior Annual<br>Budget | Prior YTD<br>Budget | Prior YTD<br>Actuals | Prior YTD<br>Variance % | Prior YTD<br>Variance \$ | Current Annual<br>Budget | Current YTD<br>Budget | Current Month<br>Actuals | Current YTD<br>Actuals |                 |            | FY22-FY21<br>Act. Variance |
|--|------------------------|---------------------|----------------------|-------------------------|--------------------------|--------------------------|-----------------------|--------------------------|------------------------|-----------------|------------|----------------------------|
| EXPENSES & TRANSFERS:                          |                        |                     |                      |                         |                          |                          |                       |                          |                        |                 |            |                            |
| Salaries:                                      |                        |                     |                      |                         |                          |                          |                       |                          |                        |                 |            |                            |
| Regular Pay                                    | 625,300                | 52,108              | 42,607               | 81.8%                   | 9,501                    | 747,600                  | 62,300                | 41,090                   | 41,090                 | 66.0%           | 21,210     | (1,517)                    |
| Overtime All Other Salary Codes                | -                      | -                   | (687)                | 0.0%<br>100.0%          | -<br>687                 | -<br>5,200               | 433                   | (1,930)                  | (1,930)                | 0.0%<br>-445.4% | 2,363      | (1,243)                    |
| All Other Salary Codes                         |                        |                     | (007)                | 100.0 %                 | 007                      | 5,200                    | 433                   | (1,930)                  | (1,950)                | -443.4 /0       | 2,303      | (1,243)                    |
| Total Salaries                                 | 625,300                | 52,108              | 41,920               | 80.4%                   | 10,188                   | 752,800                  | 62,733                | 39,160                   | 39,160                 | 62.4%           | 23,573     | (2,760)                    |
| Fringes  | 211,400                | 17,617              | 15,916               | 90.3%                   | 1,701                    | 251,400                  | 20,950                | 16,011                   | 16,011                 | 76.4%           | 4,939      | 95_                        |
| Other Expenses:                                |                        |                     |                      |                         |                          |                          |                       |                          |                        |                 |            |                            |
| Utilities                                      | -                      | -                   | -                    | 0.0%                    | -                        | 500                      | 42                    | -                        | -                      | 0.0%            | 42         | -                          |
| Professional & Purchased Services              | 200                    | 17                  | -                    | 0.0%                    | 17                       | 90,200                   | 7,517                 | -                        | -                      | 0.0%            | 7,517      | -                          |
| Travel, Tuition & Dues Communications          | -<br>15,400            | 1,283               | 335                  | 0.0%<br>26.1%           | 948                      | 3,600<br>13,600          | 300<br>1,133          | -<br>305                 | 305                    | 0.0%<br>26.9%   | 300<br>828 | (30)                       |
| Repairs & Maintenance Services                 | 15,400                 | 1,203               | -                    | 0.0%                    | 940                      | 13,600                   | 1,133                 | -<br>-                   | -                      | 0.0%            | -          | (30)                       |
| Internal Service Fees                          | 42,400                 | 3,533               | 2,883                | 81.6%                   | 650                      | 37,000                   | 3,083                 | 2,460                    | 2,460                  | 79.8%           | 623        | (423)                      |
| All Other Expenses                             | 19,700                 | 1,642               | 895                  | 54.5%                   | 747                      | 17,500                   | 1,458                 | (629)                    | (629)                  | -43.1%          | 2,087      | (1,524)                    |
| Total Other Expenses                           | 77,700                 | 6,475               | 4,113                | 63.5%                   | 2,362                    | 162,400                  | 13,533                | 2,136                    | 2,136                  | 15.8%           | 11,397     | (1,977)                    |
| Transfers to Other Funds & Units               |                        |                     |                      | 0.0%                    | -                        | -                        | -                     | -                        |                        | 0.0%            |            |                            |
| TOTAL EXPENSES & TRANSFERS                     | 914,400                | 76,200              | 61,949               | 81.3%                   | 14,251                   | 1,166,600                | 97,217                | 57,307                   | 57,307                 | 58.9%           | 39,910     | (4,642)                    |
| REVENUES & TRANSFERS:                          |                        |                     |                      |                         |                          |                          |                       |                          |                        |                 |            |                            |
| Charges, Commissions & Fees                    | 914,400                | 76,200              | 58,254               | 76.4%                   | 17,946                   | 1,166,600                | 97,217                | 7                        | 7                      | 0.0%            | 97,210     | (58,247)                   |
| Other Governments & Agencies:                  |                        |                     |                      |                         |                          |                          |                       |                          |                        |                 |            |                            |
| Federal Direct                                 | -                      | -                   | -                    | 0.0%                    | -                        | -                        | -                     | -                        | -                      | 0.0%            | -          | -                          |
| Fed Through State Pass-Through                 | -                      | -                   | -                    | 0.0%                    | -                        | -                        | -                     | -                        | -                      | 0.0%            | -          | -                          |
| Fed Through Other Pass-Through<br>State Direct | -                      | -                   | -                    | 0.0%<br>0.0%            | -                        | -                        | -                     | -                        | -                      | 0.0%<br>0.0%    | -          | -                          |
| Other Government & Agencies                    | -                      | _                   | -                    | 0.0%                    | -                        | -                        | -                     | -                        | -                      | 0.0%            | -          | -                          |
| Total Other Governments & Agencies             |                        | _                   | _                    | 0.0%                    | _                        | _                        | _                     | _                        | _                      | 0.0%            | _          |                            |
| _  | -                      |                     |                      | 0.070                   |                          |                          |                       |                          |                        | 0.070           |            | -                          |
| Other Revenue:                                 |                        |                     |                      | 0.00/                   |                          |                          |                       |                          |                        | 0.00/           |            |                            |
| Property Taxes<br>Local Option Sales Tax       | -                      | -                   | _                    | 0.0%<br>0.0%            | -                        | -                        | -                     | -                        | -                      | 0.0%<br>0.0%    | -          | -                          |
| Other Tax, Licences & Permits                  |                        | -                   | -                    | 0.0%                    | -                        | -                        | -                     | -                        | -                      | 0.0%            | -          | -                          |
| Fines, Forfeits & Penalties                    | _                      | -                   | -                    | 0.0%                    | -                        | _                        | _                     | -                        | _                      | 0.0%            | _          | -                          |
| Compensation from Property                     | -                      | -                   | -                    | 0.0%                    | -                        | -                        | -                     | -                        | -                      | 0.0%            | -          | -                          |
| Miscellaneous Revenue                          |                        | -                   | -                    | 0.0%                    | -                        | -                        | <u>-</u>              | <u>-</u>                 | -                      | 0.0%            | -          |                            |
| Total Other Revenue                            |                        | -                   | -                    | 0.0%                    | -                        | -                        | -                     | -                        | -                      | 0.0%            | -          |                            |
| Transfers From Other Funds & Units             |                        | -                   | -                    | 0.0%                    | -                        | -                        | -                     | -                        | -                      | 0.0%            | -          |                            |
| TOTAL REVENUE & TRANSFERS                      | 914,400                | 76,200              | 58,254               | 76.4%                   | 17,946                   | 1,166,600                | 97,217                | 7                        | 7                      | 0.0%            | 97,210     | (58,247)                   |

Fire Grants and Donations

| Groups   | Prior Annual<br>Budget | Prior YTD<br>Budget | Prior YTD<br>Actuals | Prior YTD<br>Variance % | Prior YTD<br>Variance \$ | Current Annual<br>Budget | Current YTD<br>Budget | Current Month<br>Actuals | Current YTD<br>Actuals |                |     | FY22-FY21<br>Act. Variance |
|--|------------------------|---------------------|----------------------|-------------------------|--------------------------|--------------------------|-----------------------|--------------------------|------------------------|----------------|-----|----------------------------|
| EXPENSES & TRANSFERS:                            |                        | •                   |                      |                         |                          |                          | <u> </u>              |                          |                        |                |     |                            |
| Salaries:  |                        |                     |                      |                         |                          |                          |                       |                          |                        |                |     |                            |
| Regular Pay                                      | -                      | -                   | -                    | 0.0%                    | -                        | -                        | -                     | -                        | -                      | 0.0%           | -   | -                          |
| Overtime   | -                      | -                   | -                    | 0.0%                    | -                        | =                        | -                     | -                        | -                      | 0.0%           | -   | -                          |
| All Other Salary Codes                           |                        |                     | -                    | 0.0%                    |                          | -                        | -                     |                          |                        | 0.0%           | _   |                            |
| Total Salaries                                   |                        | -                   | -                    | 0.0%                    | -                        | -                        | -                     | -                        | -                      | 0.0%           | -   |                            |
| Fringes  |                        | -                   | -                    | 0.0%                    | -                        | -                        | -                     | -                        | -                      | 0.0%           | -   |                            |
| Other Expenses:                                  |                        |                     |                      |                         |                          |                          |                       |                          |                        |                |     |                            |
| Utilities  | -                      | _                   | _                    | 0.0%                    | -                        | _                        | _                     | -                        | _                      | 0.0%           | _   | -                          |
| Professional & Purchased Services                | -                      | -                   | _                    | 0.0%                    | _                        | =                        | _                     | -                        | _                      | 0.0%           |     | -                          |
| Travel, Tuition & Dues                           | -                      | -                   | _                    | 0.0%                    | -                        | -                        | _                     | =                        | -                      | 0.0%           | -   | -                          |
| Communications                                   | -                      | -                   | _                    | 0.0%                    | -                        | -                        | _                     | =                        | -                      | 0.0%           | -   | -                          |
| Repairs & Maintenance Services                   | -                      | _                   | -                    | 0.0%                    | _                        | -                        | _                     | -                        | _                      | 0.0%           | _   | -                          |
| Internal Service Fees                            | -                      | -                   | _                    | 0.0%                    | _                        | =                        | _                     | -                        | _                      | 0.0%           | -   | -                          |
| All Other Expenses                               | 903,300                | 75,275              | -                    | 0.0%                    | 75,275                   | -                        | -                     | -                        |                        | 0.0%           |     |                            |
| Total Other Expenses                             | 903,300                | 75,275              | _                    | 0.0%                    | 75,275                   | _                        | _                     | _                        | _                      | 0.0%           | _   | _                          |
| •  |                        | . 0,2.0             |                      |                         | ,                        |                          |                       |                          |                        |                |     | _                          |
| Transfers to Other Funds & Units                 | -                      | -                   | -                    | 0.0%                    | -                        | -                        | -                     | -                        | -                      | 0.0%           | -   |                            |
| TOTAL EXPENSES & TRANSFERS                       | 903,300                | 75,275              | -                    | 0.0%                    | 75,275                   |                          | -                     | -                        | -                      | 0.0%           | -   | <u> </u>                   |
| REVENUES & TRANSFERS:                            |                        |                     |                      |                         |                          |                          |                       |                          |                        |                |     |                            |
| Charges, Commissions & Fees                      | _                      | _                   | _                    | 0.0%                    | _                        | _                        | _                     | _                        | _                      | 0.0%           | _   | _                          |
| onarges, commissions & rees                      | <del></del>            | <del>_</del>        | <del>_</del>         | 0.0 /0                  |                          | <del>-</del>             | <del>_</del>          | <del>_</del>             |                        | 0.0 /0         |     | <u>-</u>                   |
| Other Governments & Agencies:                    |                        |                     |                      |                         |                          |                          |                       |                          |                        |                |     |                            |
| Federal Direct                                   | 903,300                | 75,275              | _                    | 0.0%                    | 75,275                   | _                        | _                     | _                        | _                      | 0.0%           | _   | _                          |
| Fed Through State Pass-Through                   | -                      | -                   | _                    | 0.0%                    | -                        | _                        | _                     | _                        | _                      | 0.0%           | _   | _                          |
| Fed Through Other Pass-Through                   | _                      | _                   | _                    | 0.0%                    | _                        | _                        | _                     | _                        | _                      | 0.0%           | _   | _                          |
| State Direct                                     | _                      | _                   | _                    | 0.0%                    | _                        | _                        | _                     | _                        | _                      | 0.0%           | _   | _                          |
| Other Government & Agencies                      |                        | -                   | -                    | 0.0%                    | -                        | -                        | -                     | -                        | -                      | 0.0%           | -   |                            |
| Total Other Governments & Agencies               | 903,300                | 75,275              | _                    | 0.0%                    | 75,275                   | _                        | _                     |                          | _                      | 0.0%           | _   |                            |
| Other Revenue:                                   |                        |                     |                      |                         |                          |                          |                       |                          |                        |                |     |                            |
| Property Taxes                                   |                        |                     |                      | 0.0%                    |                          |                          |                       |                          |                        | 0.0%           |     |                            |
| Local Option Sales Tax                           | -                      | -                   | -                    | 0.0%                    | -                        | -                        | -                     | -                        | -                      | 0.0%           |     | -                          |
| Other Tax, Licences & Permits                    | -                      | -                   | -                    | 0.0%                    | -                        | -                        | -                     | -                        | -                      | 0.0%           |     | -                          |
| Fines, Forfeits & Penalties                      | -                      | -                   | -                    | 0.0%                    | -                        | -                        | -                     | -                        | -                      | 0.0%           |     | -                          |
|  | -                      | -                   | -                    | 0.0%                    | -                        | -                        | -                     | -                        | -                      |                |     | -                          |
| Compensation from Property Miscellaneous Revenue | -                      | -                   | - 2                  | 100.0%                  | (2)                      | -                        | -                     | - 1                      | - 1                    | 0.0%<br>100.0% |     | (1)                        |
| Miscellaneous Nevenue                            |                        |                     |                      | 100.070                 | (2)                      |                          |                       | 1                        | ı                      | 100.0 /0       | (1) | (1)                        |
| Total Other Revenue                              |                        | -                   | 2                    | 100.0%                  | (2)                      |                          | -                     | 1                        | 1                      | 100.0%         | (1) | (1)                        |
| Transfers From Other Funds & Units               |                        |                     | -                    | 0.0%                    |                          |                          |                       | _                        |                        | 0.0%           | _   |                            |
| TOTAL REVENUE & TRANSFERS                        | 903,300                | 75,275              | 2                    | 0.0%                    | 75,273                   |                          |                       | 1                        | 1                      | 100.0%         | (1) | (1)                        |
|  |                        |                     |                      |                         |                          |                          |                       |                          |                        |                |     |                            |

Fire FIR Titans Stadium Special Events

| Groups                             | Prior Annual<br>Budget | Prior YTD<br>Budget | Prior YTD<br>Actuals | Prior YTD<br>Variance % | Prior YTD<br>Variance \$ | Current Annual<br>Budget | Current YTD<br>Budget | Current Month<br>Actuals | Current YTD<br>Actuals |      |        | FY22-FY21<br>Act. Variance |
|------------------------------------|------------------------|---------------------|----------------------|-------------------------|--------------------------|--------------------------|-----------------------|--------------------------|------------------------|------|--------|----------------------------|
| EXPENSES & TRANSFERS:              |                        |                     |                      |                         |                          |                          | <u> </u>              |                          |                        |      |        |                            |
| Salaries:                          |                        |                     |                      |                         |                          |                          |                       |                          |                        |      |        |                            |
| Regular Pay                        | -                      | -                   | -                    | 0.0%                    | -                        | 200,000                  | 16,667                | -                        | -                      | 0.0% | 16,667 | -                          |
| Overtime                           | -                      | -                   | -                    | 0.0%                    | -                        | -                        | -                     | -                        | -                      | 0.0% | -      | -                          |
| All Other Salary Codes             |                        | -                   | -                    | 0.0%                    | -                        | -                        | -                     | -                        | -                      | 0.0% | -      |                            |
| Total Salaries                     |                        |                     | -                    | 0.0%                    |                          | 200,000                  | 16,667                | _                        | -                      | 0.0% | 16,667 |                            |
| Fringes                            |                        | -                   | -                    | 0.0%                    | -                        | -                        | -                     | -                        | -                      | 0.0% | -      |                            |
| Other Expenses:                    |                        |                     |                      |                         |                          |                          |                       |                          |                        |      |        |                            |
| Utilities                          | _                      | _                   | _                    | 0.0%                    | _                        | _                        | _                     | _                        | _                      | 0.0% | _      | _                          |
| Professional & Purchased Services  | _                      | _                   | _                    | 0.0%                    | -                        | -                        | -                     | -                        | _                      | 0.0% | _      | -                          |
| Travel, Tuition & Dues             | -                      | -                   | _                    | 0.0%                    | -                        | -                        | _                     | -                        | -                      | 0.0% | -      | -                          |
| Communications                     | -                      | -                   | -                    | 0.0%                    | -                        | -                        | -                     | -                        | -                      | 0.0% | -      | -                          |
| Repairs & Maintenance Services     | -                      | -                   | -                    | 0.0%                    | -                        | -                        | -                     | -                        | -                      | 0.0% | -      | -                          |
| Internal Service Fees              | -                      | -                   | -                    | 0.0%                    | -                        | -                        | -                     | -                        | -                      | 0.0% | -      | -                          |
| All Other Expenses                 |                        | -                   | -                    | 0.0%                    | -                        | -                        | -                     | -                        | -                      | 0.0% | -      | <u> </u>                   |
| Total Other Expenses               | _                      | _                   | _                    | 0.0%                    | _                        | _                        | _                     | -                        | _                      | 0.0% | _      | _                          |
|                                    |                        |                     |                      |                         |                          |                          |                       |                          |                        |      |        |                            |
| Transfers to Other Funds & Units   | <del>-</del>           | -                   | -                    | 0.0%                    | -                        | <u> </u>                 | <u> </u>              | <u> </u>                 | -                      | 0.0% | -      | <del>-</del>               |
| TOTAL EXPENSES & TRANSFERS         |                        | -                   | -                    | 0.0%                    | -                        | 200,000                  | 16,667                | -                        | -                      | 0.0% | 16,667 |                            |
| REVENUES & TRANSFERS:              |                        |                     |                      |                         |                          |                          |                       |                          |                        |      |        |                            |
|                                    |                        |                     |                      |                         |                          |                          |                       |                          |                        |      |        |                            |
| Charges, Commissions & Fees        |                        | -                   | -                    | 0.0%                    | -                        | -                        | -                     | -                        | -                      | 0.0% | -      | <u>-</u>                   |
| Other Governments & Agencies:      |                        |                     |                      |                         |                          |                          |                       |                          |                        |      |        |                            |
| Federal Direct                     | -                      | -                   | -                    | 0.0%                    | -                        | -                        | -                     | -                        | -                      | 0.0% | -      | -                          |
| Fed Through State Pass-Through     | -                      | -                   | -                    | 0.0%                    | -                        | -                        | -                     | -                        | -                      | 0.0% | -      | -                          |
| Fed Through Other Pass-Through     | -                      | -                   | -                    | 0.0%                    | -                        | -                        | -                     | -                        | -                      | 0.0% | -      | -                          |
| State Direct                       | -                      | -                   | -                    | 0.0%                    | -                        | -                        | -                     | -                        | -                      | 0.0% | -      | -                          |
| Other Government & Agencies        |                        | -                   | -                    | 0.0%                    |                          | -                        | -                     | -                        |                        | 0.0% |        |                            |
| Total Other Governments & Agencies |                        |                     | -                    | 0.0%                    | -                        | -                        | -                     | -                        | -                      | 0.0% | -      | -                          |
| Other Revenue:                     |                        |                     |                      |                         |                          |                          |                       |                          |                        |      |        |                            |
| Property Taxes                     | -                      | _                   | _                    | 0.0%                    | -                        | -                        | -                     | -                        | _                      | 0.0% | -      | -                          |
| Local Option Sales Tax             | -                      | _                   | _                    | 0.0%                    | -                        | -                        | -                     | -                        | -                      | 0.0% | -      | -                          |
| Other Tax, Licences & Permits      | -                      | -                   | -                    | 0.0%                    | -                        | -                        | -                     | -                        | -                      | 0.0% | -      | -                          |
| Fines, Forfeits & Penalties        | -                      | -                   | -                    | 0.0%                    | -                        | -                        | -                     | -                        | -                      | 0.0% | -      | -                          |
| Compensation from Property         | -                      | -                   | -                    | 0.0%                    | -                        | -                        | -                     | -                        | -                      | 0.0% | -      | -                          |
| Miscellaneous Revenue              |                        |                     |                      | 0.0%                    |                          | 200,000                  | 16,667                | -                        |                        | 0.0% | 16,667 |                            |
| Total Other Revenue                |                        | -                   | -                    | 0.0%                    | -                        | 200,000                  | 16,667                | -                        | -                      | 0.0% | 16,667 |                            |
| Transfers From Other Funds & Units |                        | -                   | -                    | 0.0%                    | -                        | -                        | -                     | -                        | -                      | 0.0% | -      |                            |
| TOTAL REVENUE & TRANSFERS          |                        |                     |                      | 0.0%                    |                          | 200,000                  | 16,667                |                          |                        | 0.0% | 16,667 |                            |

#### General Services Office of Fleet Management

| Groups                             | Prior Annual<br>Budget | Prior YTD<br>Budget | Prior YTD<br>Actuals | Prior YTD<br>Variance % | Prior YTD<br>Variance \$ | Current Annual<br>Budget | Current YTD<br>Budget | Current Month<br>Actuals | Current YTD<br>Actuals |        |           | FY22-FY21<br>Act. Variance |
|------------------------------------|------------------------|---------------------|----------------------|-------------------------|--------------------------|--------------------------|-----------------------|--------------------------|------------------------|--------|-----------|----------------------------|
| EXPENSES & TRANSFERS:              |                        |                     |                      |                         |                          |                          |                       |                          |                        |        |           |                            |
| Salaries:                          |                        |                     |                      |                         |                          |                          |                       |                          |                        |        |           |                            |
| Regular Pay                        | 2,901,700              | 241,808             | 178,793              | 73.9%                   | 63,015                   | 3,016,800                | 251,400               | 181,064                  | 181,064                | 72.0%  | 70,336    | 2,271                      |
| Overtime                           | 106,800                | 8,900               | 753                  | 8.5%                    | 8,147                    | 106,800                  | 8,900                 | 316                      | 316                    | 3.6%   | 8,584     | (437)                      |
| All Other Salary Codes             | 639,400                | 53,283              | 9,045                | 17.0%                   | 44,238                   | 698,900                  | 58,242                | (10,680)                 | (10,680)               | -18.3% | 68,922    | (19,725)                   |
| Total Salaries                     | 3,647,900              | 303,992             | 188,591              | 62.0%                   | 115,401                  | 3,822,500                | 318,542               | 170,700                  | 170,700                | 53.6%  | 147,842   | (17,891)                   |
| Fringes                            | 1,645,800              | 137,150             | 98,046               | 71.5%                   | 39,104                   | 1,681,400                | 140,117               | 99,513                   | 99,513                 | 71.0%  | 40,604    | 1,467                      |
| Other Expenses:                    |                        |                     |                      |                         |                          |                          |                       |                          |                        |        |           |                            |
| Utilities                          | 1,000                  | 83                  | 70                   | 84.0%                   | 13                       | 1,000                    | 83                    | 70                       | 70                     | 84.0%  | 13        | -                          |
| Professional & Purchased Services  | 136,400                | 11,367              | 12,922               | 113.7%                  | (1,555)                  | 136,400                  | 11,367                | 20,711                   | 20,711                 | 182.2% | (9,344)   | 7,789                      |
| Travel, Tuition & Dues             | 20,500                 | 1,708               | (151)                | -8.8%                   | 1,859                    | 20,500                   | 1,708                 | -                        | -                      | 0.0%   | 1,708     | 151                        |
| Communications                     | 53,700                 | 4,475               | 2,370                | 53.0%                   | 2,105                    | 53,700                   | 4,475                 | 2,336                    | 2,336                  | 52.2%  | 2,139     | (34)                       |
| Repairs & Maintenance Services     | 6,789,400              | 565,783             | 170,629              | 30.2%                   | 395,154                  | 7,397,700                | 616,475               | 81,362                   | 81,362                 | 13.2%  | 535,113   | (89,267)                   |
| Internal Service Fees              | 497,300                | 41,442              | 40,359               | 97.4%                   | 1,083                    | 543,400                  | 45,283                | 43,691                   | 43,691                 | 96.5%  | 1,592     | 3,332                      |
| All Other Expenses                 | 11,685,500             | 973,792             | 140,474              | 14.4%                   | 833,318                  | 11,937,100               | 994,758               | 246,339                  | 246,339                | 24.8%  | 748,419   | 105,865                    |
| Total Other Expenses               | 19,183,800             | 1,598,650           | 366,673              | 22.9%                   | 1,231,977                | 20,089,800               | 1,674,150             | 394,509                  | 394,509                | 23.6%  | 1,279,641 | 27,836                     |
| Transfers to Other Funds & Units   |                        | -                   | -                    | 0.0%                    | -                        | -                        | -                     | -                        | -                      | 0.0%   | -         |                            |
| TOTAL EXPENSES & TRANSFERS         | 24,477,500             | 2,039,792           | 653,310              | 32.0%                   | 1,386,482                | 25,593,700               | 2,132,808             | 664,722                  | 664,722                | 31.2%  | 1,468,086 | 11,412                     |
| REVENUES & TRANSFERS:              |                        |                     |                      |                         |                          |                          |                       |                          |                        |        |           |                            |
| Charges, Commissions & Fees        | 23,475,800             | 1,956,317           | 1,914,627            | 97.9%                   | 41,690                   | 25,593,700               | 2,132,808             | 2,101,375                | 2,101,375              | 98.5%  | 31,433    | 186,748                    |
| Other Governments & Agencies:      |                        |                     |                      |                         |                          |                          |                       |                          |                        |        |           |                            |
| Federal Direct                     | -                      | -                   | -                    | 0.0%                    | _                        | -                        | _                     | -                        | _                      | 0.0%   | -         | -                          |
| Fed Through State Pass-Through     | -                      | -                   | -                    | 0.0%                    | -                        | -                        | -                     | -                        | _                      | 0.0%   | -         | -                          |
| Fed Through Other Pass-Through     | -                      | -                   | -                    | 0.0%                    | -                        | -                        | -                     | -                        | -                      | 0.0%   | -         | -                          |
| State Direct                       | -                      | -                   | -                    | 0.0%                    | -                        | -                        | -                     | -                        | -                      | 0.0%   | -         | -                          |
| Other Government & Agencies        |                        | -                   | -                    | 0.0%                    | -                        | -                        | -                     | -                        | -                      | 0.0%   | -         |                            |
| Total Other Governments & Agencies |                        | -                   | -                    | 0.0%                    | -                        | -                        | -                     | -                        | -                      | 0.0%   | -         |                            |
| Other Revenue:                     |                        |                     |                      |                         |                          |                          |                       |                          |                        |        |           |                            |
| Property Taxes                     | -                      | _                   | _                    | 0.0%                    | _                        | -                        | -                     | _                        | _                      | 0.0%   | _         | _                          |
| Local Option Sales Tax             | -                      | _                   | _                    | 0.0%                    | _                        | -                        | _                     | _                        | _                      | 0.0%   | _         | _                          |
| Other Tax, Licences & Permits      | -                      | -                   | -                    | 0.0%                    | -                        | -                        | -                     | -                        | -                      | 0.0%   | _         | _                          |
| Fines, Forfeits & Penalties        | -                      | -                   | -                    | 0.0%                    | -                        | -                        | -                     | -                        | -                      | 0.0%   | -         | _                          |
| Compensation from Property         | -                      | -                   | 12,054               | 100.0%                  | (12,054)                 | -                        | -                     | 19,721                   | 19,721                 | 100.0% | (19,721)  | 7,667                      |
| Miscellaneous Revenue              |                        | -                   | -                    | 0.0%                    | -                        | -                        | -                     | -                        | -                      | 0.0%   |           | <u> </u>                   |
| Total Other Revenue                |                        |                     | 12,054               | 100.0%                  | (12,054)                 |                          |                       | 19,721                   | 19,721                 | 100.0% | (19,721)  | 7,667                      |
|                                    |                        |                     |                      |                         |                          |                          |                       |                          |                        |        |           |                            |
| Transfers From Other Funds & Units |                        | -                   | 571,957              | 100.0%                  | (571,957)                | <u> </u>                 | -                     | 283,488                  | 283,488                | 100.0% | (283,488) | (288,469)                  |

# General Services Surplus Property Auction

| Groups   | Prior Annual<br>Budget | Prior YTD<br>Budget | Prior YTD<br>Actuals | Prior YTD<br>Variance % | Prior YTD<br>Variance \$ | Current Annual<br>Budget | Current YTD<br>Budget | Current Month<br>Actuals | Current YTD<br>Actuals |                |                | FY22-FY21<br>Act. Variance |
|--|------------------------|---------------------|----------------------|-------------------------|--------------------------|--------------------------|-----------------------|--------------------------|------------------------|----------------|----------------|----------------------------|
| EXPENSES & TRANSFERS:                                  |                        |                     |                      |                         |                          |                          |                       |                          |                        |                |                |                            |
| Salaries:  |                        |                     |                      |                         |                          |                          |                       |                          |                        |                |                |                            |
| Regular Pay  | 385,600                | 32,133              | 24,861               | 77.4%                   | 7,272                    | 407,300                  | 33,942                | 25,028                   | 25,028                 | 73.7%          | 8,914          | 167                        |
| Overtime<br>All Other Salary Codes                     | -<br>38,600            | -<br>3,217          | -<br>876             | 0.0%<br>27.2%           | -<br>2,341               | 43,300                   | 3,608                 | -<br>(696)               | (696)                  | 0.0%<br>-19.3% | 4,304          | (1,572)                    |
|  |                        | 0,217               | 010                  | 21.270                  | 2,041                    | 40,000                   | 0,000                 | (030)                    | (000)                  |                | 7,007          | (1,072)                    |
| Total Salaries   | 424,200                | 35,350              | 25,737               | 72.8%                   | 9,613                    | 450,600                  | 37,550                | 24,332                   | 24,332                 | 64.8%          | 13,218         | (1,405)                    |
| Fringes  | 177,900                | 14,825              | 13,861               | 93.5%                   | 964                      | 183,400                  | 15,283                | 15,293                   | 15,293                 | 100.1%         | (10)           | 1,432                      |
| Other Expenses:  |                        |                     |                      |                         |                          |                          |                       |                          |                        |                |                |                            |
| Utilities  | 700                    | 58                  | 10                   | 17.1%                   | 48                       | 700                      | 58                    | 10                       | 10                     | 17.1%          | 48             | <del>-</del>               |
| Professional & Purchased Services                      | 77,000                 | 6,417               | 36,959               | 576.0%                  | (30,542)                 | 77,000                   | 6,417                 | 2,499                    | 2,499                  | 38.9%          | 3,918          | (34,460)                   |
| Travel, Tuition & Dues Communications                  | 200<br>16,900          | 17<br>1,408         | 231                  | 0.0%<br>16.4%           | 17<br>1,177              | 200<br>16,900            | 17<br>1,408           | -<br>221                 | -<br>221               | 0.0%<br>15.7%  | 17<br>1,187    | (10)                       |
| Repairs & Maintenance Services                         | -                      | -                   | -                    | 0.0%                    | -                        | -                        | -                     | -                        | -                      | 0.0%           | -              | -                          |
| Internal Service Fees                                  | 61,700                 | 5,142               | 5,071                | 98.6%                   | 71                       | 78,400                   | 6,533                 | 6,448                    | 6,448                  | 98.7%          | 85             | 1,377                      |
| All Other Expenses                                     | 16,500                 | 1,375               | 1,222                | 88.9%                   | 153                      | 16,600                   | 1,383                 | 551                      | 551                    | 39.8%          | 832            | (671)                      |
| Total Other Expenses                                   | 173,000                | 14,417              | 43,493               | 301.7%                  | (29,076)                 | 189,800                  | 15,817                | 9,729                    | 9,729                  | 61.5%          | 6,088          | (33,764)                   |
| Transfers to Other Funds & Units                       | 389,000                | 32,417              | 32,417               | 100.0%                  | (0)                      | 395,900                  | 32,992                | -                        | -                      | 0.0%           | 32,992         | (32,417)                   |
| TOTAL EXPENSES & TRANSFERS                             | 1,164,100              | 97,008              | 115,508              | 119.1%                  | (18,500)                 | 1,219,700                | 101,642               | 49,354                   | 49,354                 | 48.6%          | 52,288         | (66,154)                   |
| REVENUES & TRANSFERS:                                  |                        |                     |                      |                         |                          |                          |                       |                          |                        |                |                |                            |
|  |                        |                     |                      |                         |                          |                          |                       |                          |                        |                |                |                            |
| Charges, Commissions & Fees                            | 1,164,100              | 97,008              | 26,745               | 27.6%                   | 70,263                   | 1,219,700                | 101,642               | 55,684                   | 55,684                 | 54.8%          | 45,958         | 28,939                     |
| Other Governments & Agencies:                          |                        |                     |                      |                         |                          |                          |                       |                          |                        |                |                |                            |
| Federal Direct   | -                      | -                   | -                    | 0.0%                    | -                        | -                        | -                     | -                        | -                      | 0.0%           | -              | -                          |
| Fed Through State Pass-Through                         | -                      | -                   | -                    | 0.0%                    | -                        | -                        | -                     | -                        | -                      | 0.0%           | -              | -                          |
| Fed Through Other Pass-Through<br>State Direct         | -                      | -                   | -                    | 0.0%<br>0.0%            | -                        | -                        | -                     | -                        | -                      | 0.0%<br>0.0%   | -              | -                          |
| Other Government & Agencies                            |                        | -                   | -                    | 0.0%                    | -                        | -                        | _                     | -                        | -                      | 0.0%           | -              |                            |
| Total Other Governments & Agencies                     |                        | -                   | _                    | 0.0%                    | _                        | _                        | -                     | -                        | _                      | 0.0%           | _              |                            |
| Other Revenue:   |                        |                     |                      |                         |                          |                          |                       |                          |                        |                |                |                            |
| Property Taxes   | -                      | -                   | _                    | 0.0%                    | -                        | -                        | -                     | -                        | -                      | 0.0%           | -              | _                          |
| Local Option Sales Tax                                 | -                      | -                   | -                    | 0.0%                    | -                        | -                        | -                     | -                        | -                      | 0.0%           | -              | -                          |
| Other Tax, Licences & Permits                          | -                      | -                   | -                    | 0.0%                    | -                        | -                        | -                     | -                        | -                      | 0.0%           | -              | -                          |
| Fines, Forfeits & Penalties Compensation from Property | -                      | -                   | -<br>37              | 0.0%<br>100.0%          | -<br>(27)                | -                        | -                     | -<br>123,746             | -<br>123,746           | 0.0%<br>100.0% | -<br>(122 746) | -<br>123,709               |
| Miscellaneous Revenue                                  |                        | <u> </u>            |                      | 0.0%                    | (37)                     |                          | -<br>-                | 123,740                  | 123,140                | 0.0%           | (123,746)<br>- | 123,709                    |
| Total Other Revenue                                    | -                      | -                   | 37                   | 100.0%                  | (37)                     | -                        | -                     | 123,746                  | 123,746                | 100.0%         | (123,746)      | 123,709                    |
| Transfers From Other Funds & Units                     |                        | -                   | -                    | 0.0%                    | -                        | -                        | -                     | -                        | -                      | 0.0%           | -              | -                          |
| TOTAL REVENUE & TRANSFERS                              | 1,164,100              | 97,008              | 26,782               | 27.6%                   | 70,226                   | 1,219,700                | 101,642               | 179,430                  | 179,430                | 176.5%         | (77,788)       | 152,648                    |

#### General Sessions Court DUI Offender

| Groups                             | Prior Annual<br>Budget | Prior YTD<br>Budget | Prior YTD<br>Actuals | Prior YTD<br>Variance % | Prior YTD<br>Variance \$ | Current Annual<br>Budget | Current YTD<br>Budget | Current Month<br>Actuals | Current YTD<br>Actuals | Current YTD Variance % |          |          |
|------------------------------------|------------------------|---------------------|----------------------|-------------------------|--------------------------|--------------------------|-----------------------|--------------------------|------------------------|------------------------|----------|----------|
| EXPENSES & TRANSFERS:              |                        | <b>-</b>            |                      |                         |                          |                          |                       |                          |                        |                        |          |          |
| Salaries:                          |                        |                     |                      |                         |                          |                          |                       |                          |                        |                        |          |          |
| Regular Pay                        | -                      | -                   | -                    | 0.0%                    | -                        | -                        | -                     | -                        | -                      | 0.0%                   |          | -        |
| Overtime                           | -                      | -                   | -                    | 0.0%                    | -                        | -                        | -                     | -                        | -                      | 0.0%                   |          | -        |
| All Other Salary Codes             |                        |                     | -                    | 0.0%                    |                          | -                        | -                     | -                        |                        | 0.0%                   |          |          |
| Total Salaries                     |                        | -                   | -                    | 0.0%                    | -                        | -                        | -                     | -                        | -                      | 0.0%                   | -        | -        |
| Fringes                            |                        | _                   | _                    | 0.0%                    | -                        | -                        | -                     | _                        | -                      | 0.0%                   | _        | -        |
| Other Expenses:                    |                        |                     |                      |                         |                          |                          |                       |                          |                        |                        |          |          |
| Utilities                          | -                      | -                   | -                    | 0.0%                    | _                        | -                        | -                     | 20                       | 20                     | 100.0%                 |          | 20       |
| Professional & Purchased Services  | 9,200                  | 767                 | -                    | 0.0%                    | 767                      | 8,500                    | 708                   | 1,470                    | 1,470                  | 207.5%                 |          | 1,470    |
| Travel, Tuition & Dues             | 5,900                  | 492                 | -                    | 0.0%                    | 492                      | 12,400                   | 1,033                 | 9,906                    | 9,906                  | 958.6%                 |          | 9,906    |
| Communications                     | 1,000                  | 83                  | -                    | 0.0%                    | 83                       | 1,000                    | 83                    | -                        | -                      | 0.0%                   |          | -        |
| Repairs & Maintenance Services     | 200                    | 17                  | -                    | 0.0%                    | 17                       | 200                      | 17                    | -                        | -                      | 0.0%                   |          | -        |
| Internal Service Fees              | - 24 700               | -                   | -                    | 0.0%                    | - 200                    | -                        | - 0.400               | -                        | -                      | 0.0%                   |          | -        |
| All Other Expenses                 | 34,700                 | 2,892               | 102                  | 3.5%                    | 2,790                    | 29,900                   | 2,492                 | 214                      | 214                    | 8.6%                   | 2,278    | 112      |
| Total Other Expenses               | 51,000                 | 4,250               | 102                  | 2.4%                    | 4,148                    | 52,000                   | 4,333                 | 11,610                   | 11,610                 | 267.9%                 | (7,277)  | 11,508   |
| Transfers to Other Funds & Units   |                        | -                   | -                    | 0.0%                    | -                        | -                        | -                     | -                        | -                      | 0.0%                   | -        |          |
| TOTAL EXPENSES & TRANSFERS         | 51,000                 | 4,250               | 102                  | 2.4%                    | 4,148                    | 52,000                   | 4,333                 | 11,610                   | 11,610                 | 267.9%                 | (7,277)  | 11,508   |
| REVENUES & TRANSFERS:              |                        |                     |                      |                         |                          |                          |                       |                          |                        |                        |          |          |
|                                    |                        |                     |                      |                         |                          |                          |                       |                          |                        |                        |          |          |
| Charges, Commissions & Fees        |                        | -                   | -                    | 0.0%                    | -                        | <u>-</u>                 | <u> </u>              | -                        | -                      | 0.0%                   | -        |          |
| Other Governments & Agencies:      |                        |                     |                      |                         |                          |                          |                       |                          |                        |                        |          |          |
| Federal Direct                     | -                      | -                   | -                    | 0.0%                    | -                        | -                        | -                     | -                        | -                      | 0.0%                   |          | -        |
| Fed Through State Pass-Through     | -                      | -                   | -                    | 0.0%                    | -                        | -                        | -                     | -                        | -                      | 0.0%                   |          | -        |
| Fed Through Other Pass-Through     | -                      | -                   | -                    | 0.0%                    | -                        | -                        | -                     | -                        | -                      | 0.0%                   |          | -        |
| State Direct                       | -                      | -                   | -                    | 0.0%<br>0.0%            | -                        | -                        | _                     | -                        | -                      | 0.0%<br>0.0%           |          | -        |
| Other Government & Agencies        |                        | <u> </u>            | -                    | 0.0%                    | <del>-</del>             | <u>-</u>                 | <u>-</u>              | <u>-</u>                 | <u> </u>               | 0.0%                   | <u> </u> |          |
| Total Other Governments & Agencies |                        | -                   |                      | 0.0%                    | -                        | -                        | -                     | -                        |                        | 0.0%                   | -        | -        |
| Other Revenue:                     |                        |                     |                      |                         |                          |                          |                       |                          |                        |                        |          |          |
| Property Taxes                     | -                      | -                   | -                    | 0.0%                    | -                        | -                        | -                     | -                        | -                      | 0.0%                   | -        | -        |
| Local Option Sales Tax             | -                      | -                   | -                    | 0.0%                    | -                        | -                        | -                     | -                        | -                      | 0.0%                   |          | -        |
| Other Tax, Licences & Permits      | -                      | -                   | -                    | 0.0%                    | -                        | =                        | -                     | -                        | -                      | 0.0%                   |          | -        |
| Fines, Forfeits & Penalties        | 51,000                 | 4,250               | -                    | 0.0%                    | 4,250                    | 52,000                   | 4,333                 | -                        | -                      | 0.0%                   |          | -        |
| Compensation from Property         | -                      | -                   | -                    | 0.0%                    | -                        | -                        | -                     | -                        | -                      | 0.0%                   |          | -        |
| Miscellaneous Revenue              |                        | -                   | _                    | 0.0%                    | _                        | -                        | -                     | -                        | -                      | 0.0%                   | -        | <u>-</u> |
| Total Other Revenue                | 51,000                 | 4,250               | -                    | 0.0%                    | 4,250                    | 52,000                   | 4,333                 | -                        | -                      | 0.0%                   | 4,333    |          |
| Transfers From Other Funds & Units |                        | -                   | -                    | 0.0%                    | -                        | -                        | -                     | -                        | -                      | 0.0%                   | -        |          |
| TOTAL REVENUE & TRANSFERS          | 51,000                 | 4,250               |                      | 0.0%                    | 4,250                    | 52,000                   | 4,333                 |                          | -                      | 0.0%                   | 4,333    |          |

#### General Sessions Court GSC Gen Sess Ct Grant Fund

| Groups  | Prior Annual<br>Budget | Prior YTD<br>Budget | Prior YTD<br>Actuals | Prior YTD<br>Variance % | Prior YTD<br>Variance \$ | Current Annual<br>Budget | Current YTD<br>Budget | Current Month<br>Actuals | Current YTD<br>Actuals | Current YTD Variance % |          |              |
|---|------------------------|---------------------|----------------------|-------------------------|--------------------------|--------------------------|-----------------------|--------------------------|------------------------|------------------------|----------|--------------|
| EXPENSES & TRANSFERS:   |                        |                     |                      |                         |                          |                          |                       |                          |                        |                        |          | _            |
| Salaries:   |                        |                     |                      |                         |                          |                          |                       |                          |                        |                        |          |              |
| Regular Pay   | 80,500                 | 6,708               | 4,150                | 61.9%                   | 2,558                    | 73,100                   | 6,092                 | 3,911                    | 3,911                  | 64.2%                  |          | (239)        |
| Overtime All Other Salary Codes                               | -<br>-                 | -<br>-              | -<br>(542)           | 0.0%<br>100.0%          | -<br>542                 | -<br>-                   | <del>-</del>          | (531)                    | (531)                  | 0.0%<br>100.0%         | -<br>531 | -<br>11      |
| •   |                        |                     |                      |                         |                          |                          |                       |                          |                        |                        |          |              |
| Total Salaries  | 80,500                 | 6,708               | 3,608                | 53.8%                   | 3,100                    | 73,100                   | 6,092                 | 3,380                    | 3,380                  | 55.5%                  | 2,712    | (228)        |
| Fringes   | 18,000                 | 1,500               | 1,315                | 87.7%                   | 185                      | 14,600                   | 1,217                 | 1,367                    | 1,367                  | 112.4%                 | (150)    | 52           |
| Other Expenses:   |                        |                     |                      |                         |                          |                          |                       |                          |                        |                        |          |              |
| Utilities   | -                      | -                   | -                    | 0.0%                    | -                        | -                        | -                     | -                        | -                      | 0.0%                   |          | -            |
| Professional & Purchased Services<br>Travel, Tuition & Dues   | 5,800<br>1,500         | 483<br>125          | -                    | 0.0%<br>0.0%            | 483<br>125               | -                        | -                     | (7,344)                  | (7,344)                | 100.0%<br>0.0%         |          | (7,344)      |
| Communications  | 1,500                  | 125                 | -                    | 0.0%                    | 125                      | -                        | -                     | -                        | -                      | 0.0%                   |          | -            |
| Repairs & Maintenance Services                                | -                      | _                   | -                    | 0.0%                    | -                        | -                        | -                     | -                        | -                      | 0.0%                   |          | -            |
| Internal Service Fees   | -                      | -                   | -                    | 0.0%                    | -                        | -                        | -                     | -                        | -                      | 0.0%                   |          | -            |
| All Other Expenses  | 101,800                | 8,483               | (688)                | -8.1%                   | 9,171                    | 57,700                   | 4,808                 | (688)                    | (688)                  | -14.3%                 | 5,496    |              |
| Total Other Expenses  | 109,100                | 9,092               | (688)                | -7.6%                   | 9,780                    | 57,700                   | 4,808                 | (8,032)                  | (8,032)                | -167.0%                | 12,840   | (7,344)      |
| Transfers to Other Funds & Units                              |                        | -                   |                      | 0.0%                    |                          | _                        | -                     | _                        |                        | 0.0%                   | -        |              |
| TOTAL EXPENSES & TRANSFERS                                    | 207,600                | 17,300              | 4,235                | 24.5%                   | 13,065                   | 145,400                  | 12,117                | (3,285)                  | (3,285)                | -27.1%                 | 15,402   | (7,520)      |
| REVENUES & TRANSFERS:   |                        |                     |                      |                         |                          |                          |                       |                          |                        |                        |          |              |
| Charges, Commissions & Fees                                   |                        | -                   | -                    | 0.0%                    | -                        | -                        | -                     | -                        | -                      | 0.0%                   | -        |              |
| Other Governments & Agencies:                                 |                        |                     |                      |                         |                          |                          |                       |                          |                        |                        |          |              |
| Federal Direct  | -                      | -                   | - (22.242)           | 0.0%                    | -                        | -                        | -                     | -                        | -                      | 0.0%                   |          | -            |
| Fed Through State Pass-Through Fed Through Other Pass-Through | 62,200                 | 5,183               | (28,012)             | -540.4%<br>0.0%         | 33,195                   | -                        | -                     | -                        | -                      | 0.0%<br>0.0%           |          | 28,012       |
| State Direct  | 60,000                 | 5,000               | -                    | 0.0%                    | 5,000                    | 60,000                   | 5,000                 | -<br>-                   | -<br>-                 | 0.0%                   |          | <del>-</del> |
| Other Government & Agencies                                   |                        | -                   | -                    | 0.0%                    | -                        | -                        | -                     | -                        | -                      | 0.0%                   |          | -            |
| Total Other Governments & Agencies                            | 122,200                | 10,183              | (28,012)             | -275.1%                 | 38,195                   | 60,000                   | 5,000                 | -                        | -                      | 0.0%                   | 5,000    | 28,012       |
| Other Revenue:  |                        |                     |                      |                         |                          |                          |                       |                          |                        |                        |          |              |
| Property Taxes  | -                      | -                   | -                    | 0.0%                    | -                        | -                        | -                     | -                        | -                      | 0.0%                   | -        | -            |
| Local Option Sales Tax  | -                      | -                   | -                    | 0.0%                    | -                        | -                        | -                     | -                        | -                      | 0.0%                   |          | -            |
| Other Tax, Licences & Permits                                 | -                      | -                   | -                    | 0.0%                    | -                        | -                        | -                     | -                        | -                      | 0.0%                   |          | -            |
| Fines, Forfeits & Penalties Compensation from Property        | -                      | -                   | -                    | 0.0%<br>0.0%            | -                        | -                        | -                     | -                        | -                      | 0.0%<br>0.0%           |          | -            |
| Miscellaneous Revenue   | 85,400                 | -<br>7,117          | -                    | 0.0%                    | -<br>7,117               | 85,400                   | -<br>7,117            | 4,280                    | 4,280                  | 60.1%                  |          | 4,280        |
| Total Other Revenue   | 85,400                 | 7,117               | _                    | 0.0%                    | 7,117                    | 85,400                   | 7,117                 | 4,280                    | 4,280                  | 60.1%                  |          | 4,280        |
|   |                        | ,,,,,               |                      |                         | ,,,,,                    | 00,400                   | ,,,,,                 | 7,200                    | 7,200                  |                        |          |              |
| Transfers From Other Funds & Units                            |                        | -                   | -                    | 0.0%                    | -                        | -                        | -                     | -                        | -                      | 0.0%                   | -        | <u> </u>     |
| TOTAL REVENUE & TRANSFERS                                     | 207,600                | 17,300              | (28,012)             | <u>-161.9%</u>          | 45,312                   | 145,400                  | 12,117                | 4,280                    | 4,280                  | 35.3%                  | 7,837    | 32,292       |

#### General Sessions Court Treatment Courts

| Groups   | Prior Annual<br>Budget | Prior YTD<br>Budget | Prior YTD<br>Actuals | Prior YTD<br>Variance % | Prior YTD<br>Variance \$ | Current Annual<br>Budget | Current YTD<br>Budget | Current Month<br>Actuals | Current YTD<br>Actuals |              | Current YTD Variance \$ |          |
|--|------------------------|---------------------|----------------------|-------------------------|--------------------------|--------------------------|-----------------------|--------------------------|------------------------|--------------|-------------------------|----------|
| EXPENSES & TRANSFERS:                                |                        | <b>-</b>            |                      |                         |                          |                          | •                     |                          |                        |              |                         |          |
| Salaries:  |                        |                     |                      |                         |                          |                          |                       |                          |                        |              |                         |          |
| Regular Pay  | -                      | -                   | -                    | 0.0%                    | -                        | -                        | -                     | -                        | -                      | 0.0%         |                         | -        |
| Overtime   | -                      | -                   | -                    | 0.0%                    | -                        | -                        | -                     | -                        | -                      | 0.0%         |                         | -        |
| All Other Salary Codes                               |                        | -                   | -                    | 0.0%                    | -                        | -                        | -                     | -                        | -                      | 0.0%         | -                       |          |
| Total Salaries                                       |                        | -                   | -                    | 0.0%                    | -                        | -                        | -                     | -                        | -                      | 0.0%         | -                       | <u> </u> |
| Fringes  |                        | -                   | _                    | 0.0%                    | -                        | -                        | -                     | -                        | _                      | 0.0%         | -                       | -        |
| Other Expenses:                                      |                        |                     |                      |                         |                          |                          |                       |                          |                        |              |                         |          |
| Utilities  | <u>-</u>               | -                   | -                    | 0.0%                    | -                        | <del>-</del>             | <del>-</del>          | <del>-</del>             | . <del>.</del> .       | 0.0%         |                         |          |
| Professional & Purchased Services                    | 3,300                  | 275                 | -                    | 0.0%                    | 275                      | 2,000                    | 167                   | 2,650                    | 2,650                  | 1590.0%      |                         | 2,650    |
| Travel, Tuition & Dues                               | 3,000                  | 250                 | -                    | 0.0%                    | 250                      | 6,800                    | 567                   | 623                      | 623                    | 109.9%       |                         | 623      |
| Communications                                       | -                      | -                   | -                    | 0.0%                    | -                        | -                        | -                     | =                        | -                      | 0.0%         |                         | -        |
| Repairs & Maintenance Services Internal Service Fees | -                      | -                   | -                    | 0.0%                    | -                        | -                        | -                     | -                        | -                      | 0.0%<br>0.0% |                         | -        |
| All Other Expenses                                   | 15,000                 | 1,250               | -                    | 0.0%<br>0.0%            | 1,250                    | 10,600                   | 883                   | 42                       | 42                     | 4.8%         |                         | -<br>42  |
| All Other Expenses                                   | 10,000                 | ,                   |                      | 0.070                   | ,                        | 10,000                   | 000                   | 72                       | 72                     | 4.070        | 041                     | <u> </u> |
| Total Other Expenses                                 | 21,300                 | 1,775               | -                    | 0.0%                    | 1,775                    | 19,400                   | 1,617                 | 3,315                    | 3,315                  | 205.1%       | (1,698)                 | 3,315    |
| Transfers to Other Funds & Units                     |                        | -                   | -                    | 0.0%                    | -                        | -                        | -                     | -                        | -                      | 0.0%         | -                       | -        |
| TOTAL EXPENSES & TRANSFERS                           | 21,300                 | 1,775               |                      | 0.0%                    | 1,775                    | 19,400                   | 1,617                 | 3,315                    | 3,315                  | 205.1%       | (1,698)                 | 3,315    |
| REVENUES & TRANSFERS:                                |                        |                     |                      |                         |                          |                          |                       |                          |                        |              |                         |          |
| Charges, Commissions & Fees                          |                        | -                   | -                    | 0.0%                    | -                        | -                        | -                     | -                        | -                      | 0.0%         | -                       | <u>-</u> |
| Other Governments & Agencies:                        |                        |                     |                      |                         |                          |                          |                       |                          |                        |              |                         |          |
| Federal Direct                                       | -                      | -                   | -                    | 0.0%                    | -                        | -                        | -                     | -                        | -                      | 0.0%         |                         | -        |
| Fed Through State Pass-Through                       | -                      | -                   | -                    | 0.0%                    | -                        | -                        | -                     | -                        | -                      | 0.0%         |                         | -        |
| Fed Through Other Pass-Through                       | -                      | -                   | -                    | 0.0%                    | -                        | -                        | -                     | -                        | -                      | 0.0%         |                         | -        |
| State Direct   | -                      | -                   | -                    | 0.0%                    | -                        | -                        | -                     | -                        | -                      | 0.0%         |                         | -        |
| Other Government & Agencies                          |                        | -                   | -                    | 0.0%                    | -                        | -                        | -                     | -                        | -                      | 0.0%         | -                       |          |
| Total Other Governments & Agencies                   |                        | -                   | -                    | 0.0%                    | -                        | -                        | -                     | -                        | -                      | 0.0%         | -                       |          |
| Other Revenue:                                       |                        |                     |                      |                         |                          |                          |                       |                          |                        |              |                         |          |
| Property Taxes                                       | -                      | -                   | -                    | 0.0%                    | -                        | -                        | -                     | -                        | -                      | 0.0%         |                         | -        |
| Local Option Sales Tax                               | -                      | -                   | -                    | 0.0%                    | -                        | -                        | -                     | -                        | -                      | 0.0%         |                         | -        |
| Other Tax, Licences & Permits                        | -                      | -                   | -                    | 0.0%                    | -                        | -                        | -                     | -                        | -                      | 0.0%         |                         | -        |
| Fines, Forfeits & Penalties                          | 17,000                 | 1,417               | -                    | 0.0%                    | 1,417                    | 19,400                   | 1,617                 | -                        | -                      | 0.0%         |                         | -        |
| Compensation from Property                           | -                      | -                   | -                    | 0.0%                    | -                        | -                        | -                     | <b>-</b>                 |                        | 0.0%         |                         | - (0)    |
| Miscellaneous Revenue                                |                        | -                   | 14                   | 100.0%                  | (14)                     | -                        | -                     | 5                        | 5                      | 100.0%       | (5)                     | (9)      |
| Total Other Revenue                                  | 17,000                 | 1,417               | 14                   | 1.0%                    | 1,403                    | 19,400                   | 1,617                 | 5                        | 5                      | 0.3%         | 1,612                   | (9)      |
| Transfers From Other Funds & Units                   |                        | -                   | -                    | 0.0%                    | -                        | -                        | -                     | -                        | -                      | 0.0%         | -                       | -        |
| TOTAL REVENUE & TRANSFERS                            | 17,000                 | 1,417               | 14                   | 1.0%                    | 1,403                    | 19,400                   | 1,617                 | 5                        | 5                      | 0.3%         | 1,612                   | (9)      |

#### Health Animal Care and Control

| Groups   | Prior Annual<br>Budget | Prior YTD<br>Budget | Prior YTD<br>Actuals | Prior YTD<br>Variance % | Prior YTD<br>Variance \$ | Current Annual<br>Budget | Current YTD<br>Budget | Current Month<br>Actuals | Current YTD<br>Actuals |              |         | FY22-FY21<br>Act. Variance |
|--|------------------------|---------------------|----------------------|-------------------------|--------------------------|--------------------------|-----------------------|--------------------------|------------------------|--------------|---------|----------------------------|
| EXPENSES & TRANSFERS:                                  |                        | -                   |                      |                         |                          |                          |                       |                          |                        |              |         |                            |
| Salaries:  |                        |                     |                      |                         |                          |                          |                       |                          |                        |              |         |                            |
| Regular Pay  | -                      | -                   | -                    | 0.0%                    | -                        | -                        | -                     | -                        | -                      | 0.0%         |         | -                          |
| Overtime   | -                      | -                   | -                    | 0.0%                    | -                        | -                        | -                     | -                        | -                      | 0.0%         |         | -                          |
| All Other Salary Codes                                 |                        | <u>-</u>            | -                    | 0.0%                    | <u>-</u>                 | -                        |                       | -                        |                        | 0.0%         |         | <u> </u>                   |
| Total Salaries   |                        | -                   | -                    | 0.0%                    | -                        | -                        | -                     | -                        | -                      | 0.0%         | -       |                            |
| Fringes  |                        | -                   | -                    | 0.0%                    | -                        | -                        | -                     | -                        | -                      | 0.0%         | -       |                            |
| Other Expenses:  |                        |                     |                      |                         |                          |                          |                       |                          |                        |              |         |                            |
| Utilities Professional & Purchased Services            | -<br>25 000            | -<br>2,083          | -<br>155             | 0.0%<br>7.4%            | -<br>1,928               | 21,000                   | -<br>1,750            | -                        | -                      | 0.0%<br>0.0% |         | -<br>(155)                 |
| Travel, Tuition & Dues                                 | 25,000                 | 2,083               | 155                  | 0.0%                    | 1,928                    | 21,000                   | 1,750                 | -                        | -                      | 0.0%         |         | (155)                      |
| Communications   | <u>-</u>               | <u>-</u>            | <u>-</u>             | 0.0%                    | <u>-</u>                 | -<br>-                   | <u>-</u>              | -<br>-                   | <u>-</u>               | 0.0%         |         | -<br>-                     |
| Repairs & Maintenance Services                         | 5,000                  | 417                 | -                    | 0.0%                    | 417                      | 5,000                    | 417                   | -                        | -                      | 0.0%         |         | -                          |
| Internal Service Fees                                  | -                      | -                   | -                    | 0.0%                    | -                        | -                        | -                     | -                        | -                      | 0.0%         |         | -                          |
| All Other Expenses                                     | 15,000                 | 1,250               | 610                  | 48.8%                   | 640                      | 15,000                   | 1,250                 | 228                      | 228                    | 18.2%        | 1,022   | (382)                      |
| Total Other Expenses                                   | 45,000                 | 3,750               | 765                  | 20.4%                   | 2,985                    | 41,000                   | 3,417                 | 228                      | 228                    | 6.7%         | 3,189   | (537)                      |
| Transfers to Other Funds & Units                       |                        | -                   | -                    | 0.0%                    | -                        | -                        | -                     | -                        | -                      | 0.0%         | -       |                            |
| TOTAL EXPENSES & TRANSFERS                             | 45,000                 | 3,750               | 765                  | 20.4%                   | 2,985                    | 41,000                   | 3,417                 | 228                      | 228                    | 6.7%         | 3,189   | (537)                      |
| REVENUES & TRANSFERS:                                  |                        |                     |                      |                         |                          |                          |                       |                          |                        |              |         |                            |
|  |                        |                     |                      |                         |                          |                          |                       |                          |                        |              |         |                            |
| Charges, Commissions & Fees                            | 5,000                  | 417                 | 18                   | 4.3%                    | 399                      | 1,000                    | 83                    | 107                      | 107                    | 128.4%       | (24)    | 89                         |
| Other Governments & Agencies:                          |                        |                     |                      |                         |                          |                          |                       |                          |                        |              |         |                            |
| Federal Direct   | -                      | -                   | -                    | 0.0%                    | -                        | -                        | -                     | -                        | -                      | 0.0%         |         | -                          |
| Fed Through State Pass-Through                         | -                      | -                   | -                    | 0.0%                    | -                        | -                        | -                     | -                        | -                      | 0.0%         |         | -                          |
| Fed Through Other Pass-Through                         | -                      | -                   | -                    | 0.0%                    | -                        | -                        | -                     | -                        | -                      | 0.0%         |         | -                          |
| State Direct Other Government & Agencies               | -                      | -                   | -<br>-               | 0.0%<br>0.0%            | -<br>-                   | -                        | -                     | -                        | -                      | 0.0%<br>0.0% |         | -                          |
| Other Government & Agencies                            |                        |                     | <u> </u>             | 0.070                   |                          |                          |                       |                          |                        | 0.070        |         | <del>-</del>               |
| Total Other Governments & Agencies                     |                        | -                   | -                    | 0.0%                    | -                        | -                        | -                     | -                        | -                      | 0.0%         | -       | -                          |
| Other Revenue:   |                        |                     |                      |                         |                          |                          |                       |                          |                        |              |         |                            |
| Property Taxes   | -                      | -                   | -                    | 0.0%                    | -                        | -                        | -                     | -                        | -                      | 0.0%         |         | -                          |
| Local Option Sales Tax                                 | -                      | -                   | -                    | 0.0%                    | -                        | -                        | -                     | -                        | -                      | 0.0%         |         | -                          |
| Other Tax, Licences & Permits                          | -                      | -                   | -                    | 0.0%                    | -                        | -                        | -                     | -                        | -                      | 0.0%         |         | -                          |
| Fines, Forfeits & Penalties Compensation from Property | -                      | -                   | -                    | 0.0%<br>0.0%            | -                        | -                        | -                     | -                        | -                      | 0.0%<br>0.0% |         | -                          |
| Miscellaneous Revenue                                  | 40,000                 | 3,333               | 1,063                | 31.9%                   | 2,270                    | 40,000                   | 3,333                 | 6,205                    | 6,205                  | 186.2%       |         | 5,142                      |
|  |                        | ·                   |                      |                         | •                        |                          |                       |                          |                        |              |         |                            |
| Total Other Revenue                                    | 40,000                 | 3,333               | 1,063                | 31.9%                   | 2,270                    | 40,000                   | 3,333                 | 6,205                    | 6,205                  | 186.2%       | (2,872) | 5,142                      |
| Transfers From Other Funds & Units                     |                        | -                   | -                    | 0.0%                    | -                        | -                        | -                     | -                        | -                      | 0.0%         | -       |                            |
| TOTAL REVENUE & TRANSFERS                              | 45,000                 | 3,750               | 1,081                | 28.8%                   | 2,669                    | 41,000                   | 3,417                 | 6,312                    | 6,312                  | 184.7%       | (2,895) | 5,231                      |

#### Health Clean Air Funds

| Groups   | Prior Annual<br>Budget | Prior YTD<br>Budget | Prior YTD<br>Actuals | Prior YTD<br>Variance % | Prior YTD<br>Variance \$ | Current Annual<br>Budget | Current YTD<br>Budget | Current Month<br>Actuals | Current YTD<br>Actuals | Current YTD<br>Variance % |            | FY22-FY21<br>Act. Variance |
|--|------------------------|---------------------|----------------------|-------------------------|--------------------------|--------------------------|-----------------------|--------------------------|------------------------|---------------------------|------------|----------------------------|
| EXPENSES & TRANSFERS:                                |                        |                     |                      |                         |                          |                          |                       |                          |                        |                           |            |                            |
| Salaries:  |                        |                     |                      |                         |                          |                          |                       |                          |                        |                           |            |                            |
| Regular Pay  | 201,400                | 16,783              | 13,104               | 78.1%                   | 3,679                    | 249,300                  | 20,775                | 13,791                   | 13,791                 | 66.4%                     | 6,984      | 687                        |
| Overtime All Other Salary Codes                      | -<br>15,500            | -<br>1,292          | -<br>1,075           | 0.0%<br>83.2%           | -<br>217                 | -<br>17,300              | -<br>1,442            | -<br>96                  | -<br>96                | 0.0%<br>6.7%              | -<br>1,346 | (979)                      |
| •  | 10,000                 | 1,202               | ·                    | 00.270                  | 217                      | 17,000                   |                       | 30                       | 30                     | 0.1 70                    | 1,040      | (373)                      |
| Total Salaries                                       | 216,900                | 18,075              | 14,179               | 78.4%                   | 3,896                    | 266,600                  | 22,217                | 13,887                   | 13,887                 | 62.5%                     | 8,330      | (292)                      |
| Fringes  | 80,200                 | 6,683               | 6,535                | 97.8%                   | 148                      | 80,500                   | 6,708                 | 7,067                    | 7,067                  | 105.3%                    | (359)      | 532                        |
| Other Expenses:                                      |                        |                     |                      |                         |                          |                          |                       |                          |                        |                           |            |                            |
| Utilities  | -                      | -                   | -                    | 0.0%                    | -                        | -                        | -                     | -                        | -                      | 0.0%                      | -          | -                          |
| Professional & Purchased Services                    | -                      | -                   | -                    | 0.0%                    | -                        | -                        | -<br>4.4 <del></del>  | -                        | -                      | 0.0%                      | -          | - (40)                     |
| Travel, Tuition & Dues                               | 5,000                  | 417                 | 113                  | 27.1%                   | 304                      | 5,000                    | 417                   | 73                       | 73                     | 17.5%                     | 344        | (40)                       |
| Communications                                       | 6,000                  | 500                 | =                    | 0.0%                    | 500                      | 6,000                    | 500                   | -                        | -                      | 0.0%                      | 500        | -                          |
| Repairs & Maintenance Services Internal Service Fees | -                      | -                   | _                    | 0.0%                    | -                        | -                        | -                     | -                        | -                      | 0.0%                      | -          | -                          |
| All Other Expenses                                   | 11,900                 | 992                 | -                    | 0.0%<br>0.0%            | 992                      | 11,900                   | -<br>992              | -                        | _                      | 0.0%<br>0.0%              | 992        | -                          |
| All Other Expenses                                   | 11,500                 | 552                 |                      | 0.070                   | 332                      | 11,500                   | 332                   |                          |                        | 0.070                     | 332        |                            |
| Total Other Expenses                                 | 22,900                 | 1,908               | 113                  | 5.9%                    | 1,795                    | 22,900                   | 1,908                 | 73                       | 73                     | 3.8%                      | 1,835      | (40)                       |
| Transfers to Other Funds & Units                     |                        | -                   | -                    | 0.0%                    | -                        | -                        | -                     | -                        | -                      | 0.0%                      | -          |                            |
| TOTAL EXPENSES & TRANSFERS                           | 320,000                | 26,667              | 20,827               | 78.1%                   | 5,840                    | 370,000                  | 30,833                | 21,027                   | 21,027                 | 68.2%                     | 9,806      | 200                        |
| REVENUES & TRANSFERS:                                |                        |                     |                      |                         |                          |                          |                       |                          |                        |                           |            |                            |
| Charges, Commissions & Fees                          | _                      | _                   | -                    | 0.0%                    | _                        | _                        | _                     | -                        | _                      | 0.0%                      | _          | -                          |
|  |                        |                     |                      |                         |                          |                          |                       |                          |                        |                           |            |                            |
| Other Governments & Agencies:<br>Federal Direct      |                        |                     |                      | 0.0%                    |                          |                          |                       |                          |                        | 0.0%                      |            |                            |
| Fed Through State Pass-Through                       | -                      | -                   | -                    | 0.0%                    | -                        | -                        | -                     | -                        | -                      | 0.0%                      | -          | -                          |
| Fed Through Other Pass-Through                       | _                      | _                   | _                    | 0.0%                    | _                        | _                        | _                     | _                        | _                      | 0.0%                      | _          | _                          |
| State Direct   | _                      | _                   | _                    | 0.0%                    | _                        | _                        | _                     | _                        | _                      | 0.0%                      | _          | _                          |
| Other Government & Agencies                          |                        | -                   | -                    | 0.0%                    | -                        | -                        | -                     | -                        | -                      | 0.0%                      | -          |                            |
| Total Other Governments & Agencies                   |                        | -                   | -                    | 0.0%                    | -                        | -                        | -                     | -                        | -                      | 0.0%                      | -          |                            |
| Other Revenue:                                       |                        |                     |                      |                         |                          |                          |                       |                          |                        |                           |            |                            |
| Property Taxes                                       | _                      | _                   | _                    | 0.0%                    | _                        | _                        | _                     | -                        | _                      | 0.0%                      | _          | _                          |
| Local Option Sales Tax                               | _                      | -                   | _                    | 0.0%                    | -                        | -                        | _                     | -                        | _                      | 0.0%                      | -          | -                          |
| Other Tax, Licences & Permits                        | 270,000                | 22,500              | 1,701                | 7.6%                    | 20,799                   | 320,000                  | 26,667                | 200                      | 200                    | 0.8%                      | 26,467     | (1,501)                    |
| Fines, Forfeits & Penalties                          | -                      | -                   | -                    | 0.0%                    | -                        | -                        | -                     | -                        | -                      | 0.0%                      | -          | -                          |
| Compensation from Property                           | -                      | -                   | -                    | 0.0%                    | -                        | =                        | -                     | -                        | -                      | 0.0%                      | -          | -                          |
| Miscellaneous Revenue                                |                        | -                   | 76                   | 100.0%                  | (76)                     | -                        | -                     | 29                       | 29                     | 100.0%                    | (29)       | (47)                       |
| Total Other Revenue                                  | 270,000                | 22,500              | 1,777                | 7.9%                    | 20,723                   | 320,000                  | 26,667                | 229                      | 229                    | 0.9%                      | 26,438     | (1,548)                    |
| Transfers From Other Funds & Units                   |                        | -                   | -                    | 0.0%                    | -                        | -                        | -                     | -                        | -                      | 0.0%                      | -          |                            |
| TOTAL REVENUE & TRANSFERS                            | 270,000                | 22,500              | 1,777                | 7.9%                    | 20,723                   | 320,000                  | 26,667                | 229                      | 229                    | 0.9%                      | 26,438     | (1,548)                    |

#### Health HEA Health Dept Grant Fund

| Groups   | Prior Annual<br>Budget | Prior YTD<br>Budget | Prior YTD<br>Actuals | Prior YTD<br>Variance % | Prior YTD<br>Variance \$ | Current Annual<br>Budget | Current YTD<br>Budget | Current Month<br>Actuals | Current YTD<br>Actuals |         |             | FY22-FY21<br>Act. Variance |
|--|------------------------|---------------------|----------------------|-------------------------|--------------------------|--------------------------|-----------------------|--------------------------|------------------------|---------|-------------|----------------------------|
| EXPENSES & TRANSFERS:                                  |                        | -                   |                      |                         |                          |                          |                       |                          |                        |         | ·           |                            |
| Salaries:  |                        |                     |                      |                         |                          |                          |                       |                          |                        |         |             |                            |
| Regular Pay  | 14,261,100             | 1,188,425           | 897,415              | 75.5%                   | 291,010                  | 15,081,700               | 1,256,808             | 881,904                  | 881,904                | 70.2%   | 374,904     | (15,511)                   |
| Overtime   | 12,500                 | 1,042               | 977                  | 93.8%                   | 65                       | 12,500                   | 1,042                 | 11,396                   | 11,396                 | 1094.0% | (10,354)    | 10,419                     |
| All Other Salary Codes                                 | 1,321,300              | 110,108             | (2,191)              | -2.0%                   | 112,299                  | 1,410,500                | 117,542               | (47,536)                 | (47,536)               | -40.4%  | 165,078     | (45,345)                   |
| Total Salaries   | 15,594,900             | 1,299,575           | 896,201              | 69.0%                   | 403,374                  | 16,504,700               | 1,375,392             | 845,764                  | 845,764                | 61.5%   | 529,628     | (50,437)                   |
| Fringes  | 5,423,200              | 451,933             | 399,027              | 88.3%                   | 52,906                   | 5,737,700                | 478,142               | 437,298                  | 437,298                | 91.5%   | 40,844      | 38,271                     |
| Other Expenses:  |                        |                     |                      |                         |                          |                          |                       |                          |                        |         |             |                            |
| Utilities  | 11,500                 | 958                 | 100                  | 10.4%                   | 858                      | 11,500                   | 958                   | 194                      | 194                    | 20.2%   | 764         | 94                         |
| Professional & Purchased Services                      | 9,603,900              | 800,325             | 178,174              | 22.3%                   | 622,151                  | 8,313,700                | 692,808               | 513,019                  | 513,019                | 74.0%   | 179,789     | 334,845                    |
| Travel, Tuition & Dues                                 | 194,700                | 16,225              | 3,782                | 23.3%                   | 12,443                   | 177,900                  | 14,825                | 6,401                    | 6,401                  | 43.2%   | 8,424       | 2,619                      |
| Communications   | 217,800                | 18,150              | 4,887                | 26.9%                   | 13,263                   | 173,400                  | 14,450                | 15,803                   | 15,803                 | 109.4%  | (1,353)     | 10,916                     |
| Repairs & Maintenance Services                         | 3,000                  | 250                 | ,<br>-               | 0.0%                    | 250                      | 3,000                    | 250                   | ,<br>-                   | , <u>-</u>             | 0.0%    | 250         | ,<br>-                     |
| Internal Service Fees                                  | ,<br>-                 | _                   | -                    | 0.0%                    | -                        | ,<br>-                   | _                     | =                        | _                      | 0.0%    | -           | =                          |
| All Other Expenses                                     | 875,600                | 72,967              | 21,800               | 29.9%                   | 51,167                   | 772,500                  | 64,375                | 59,411                   | 59,411                 | 92.3%   | 4,964       | 37,611                     |
| Total Other Expenses                                   | 10,906,500             | 908,875             | 208,743              | 23.0%                   | 700,132                  | 9,452,000                | 787,667               | 594,828                  | 594,828                | 75.5%   | 192,839     | 386,085                    |
| Transfers to Other Funds & Units                       | 1,395,500              | 116,292             |                      | 0.0%                    | 116,292                  | 1,303,300                | 108,608               | -                        | -                      | 0.0%    | 108,608     |                            |
| TOTAL EXPENSES & TRANSFERS                             | 33,320,100             | 2,776,675           | 1,503,971            | 54.2%                   | 1,272,704                | 32,997,700               | 2,749,808             | 1,877,890                | 1,877,890              | 68.3%   | 871,918     | 373,919                    |
| REVENUES & TRANSFERS:                                  |                        |                     |                      |                         |                          |                          |                       |                          |                        |         |             |                            |
| Charges, Commissions & Fees                            | 53,200                 | 4,433               | (40)                 | -0.9%                   | 4,473                    | 53,200                   | 4,433                 | 40                       | 40                     | 0.9%    | 4,393       | 80                         |
| Other Governments & Agencies:                          |                        |                     |                      |                         |                          |                          |                       |                          |                        |         |             |                            |
| Federal Direct   | 7,006,400              | 583,867             | _                    | 0.0%                    | 583,867                  | 7,301,100                | 608,425               | _                        | _                      | 0.0%    | 608,425     | _                          |
| Fed Through State Pass-Through                         | 15,421,700             | 1,285,142           | _                    | 0.0%                    | 1,285,142                | 14,939,000               | 1,244,917             | (6,772)                  | (6,772)                |         | 1,251,689   | (6,772)                    |
| Fed Through Other Pass-Through                         | 10,421,700             | 1,200,142           | _                    | 0.0%                    | 1,200,142                | 14,000,000               | -                     | (0,112)                  | (0,112)                | 0.0%    | 1,201,000   | (0,112)                    |
| State Direct   | 730,200                | 60,850              | _                    | 0.0%                    | 60,850                   | 730,200                  | 60,850                | _                        | _                      | 0.0%    | 60,850      | _                          |
| Other Government & Agencies                            |                        | -                   | -                    | 0.0%                    | -                        | -                        | -                     | -                        | -                      | 0.0%    | -           | <u> </u>                   |
| Total Other Governments & Agencies                     | 23,158,300             | 1,929,858           | -                    | 0.0%                    | 1,929,858                | 22,970,300               | 1,914,192             | (6,772)                  | (6,772)                | -0.4%   | 1,920,964   | (6,772)                    |
| Other Revenue:   |                        |                     |                      |                         |                          |                          |                       |                          |                        |         |             |                            |
| Property Taxes   |                        |                     |                      | 0.0%                    |                          |                          |                       |                          |                        | 0.0%    |             |                            |
| Local Option Sales Tax                                 | -                      | -                   | -                    | 0.0%                    | -                        | <u>-</u>                 | -                     | _                        | -                      | 0.0%    | -           | -                          |
| Other Tax, Licences & Permits                          | -                      | -                   | -                    | 0.0%                    | -                        | -                        | -                     | -                        | -                      | 0.0%    | -           | -                          |
|  | -                      | -                   | -                    |                         | -                        | -                        | -                     | -                        | -                      | 0.0%    | -           | -                          |
| Fines, Forfeits & Penalties Compensation from Property | -                      | -                   | -                    | 0.0%<br>0.0%            | -                        | -                        | -                     | -                        | -                      | 0.0%    | -           | -                          |
| Miscellaneous Revenue                                  | 356,400                | -<br>29,700         | 23,700               | 79.8%                   | 6,000                    | 207,700                  | -<br>17,308           | <b>-</b>                 | -<br>-                 | 0.0%    | -<br>17,308 | (23,700)                   |
| Miscellaneous Nevenue                                  | 330,400                | 29,700              | 23,700               | 19.070                  | 0,000                    | 201,100                  | 17,500                |                          |                        | 0.0 /0  | 17,500      | (23,700)                   |
| Total Other Revenue                                    | 356,400                | 29,700              | 23,700               | 79.8%                   | 6,000                    | 207,700                  | 17,308                | -                        | -                      | 0.0%    | 17,308      | (23,700)                   |
| Transfers From Other Funds & Units                     | 9,752,200              | 812,683             |                      | 0.0%                    | 812,683                  | 9,766,500                | 813,875               | 348,889                  | 348,889                | 42.9%   | 464,986     | 348,889                    |
| TOTAL REVENUE & TRANSFERS                              | 33,320,100             | 2,776,675           | 23,660               | 0.9%                    | 2,753,015                | 32,997,700               | 2,749,808             | 342,157                  | 342,157                | 12.4%   | 2,407,651   | 318,497                    |

#### Historical Commission HIS Historical Comm Grant Fund

| Groups                             | Prior Annual<br>Budget | Prior YTD<br>Budget | Prior YTD<br>Actuals | Prior YTD<br>Variance % | Prior YTD<br>Variance \$ | Current Annual<br>Budget | Current YTD<br>Budget | Current Month<br>Actuals | Current YTD<br>Actuals |      |   | FY22-FY21<br>Act. Variance |
|------------------------------------|------------------------|---------------------|----------------------|-------------------------|--------------------------|--------------------------|-----------------------|--------------------------|------------------------|------|---|----------------------------|
| EXPENSES & TRANSFERS:              | <u> </u>               | <u> </u>            |                      |                         | •                        | <u> </u>                 | <u> </u>              |                          |                        |      | · |                            |
| Salaries:                          |                        |                     |                      |                         |                          |                          |                       |                          |                        |      |   |                            |
| Regular Pay                        | -                      | -                   | -                    | 0.0%                    | -                        | -                        | -                     | -                        | -                      | 0.0% | - | -                          |
| Overtime                           | -                      | -                   | -                    | 0.0%                    | -                        | -                        | -                     | =                        | -                      | 0.0% | - | -                          |
| All Other Salary Codes             |                        | -                   | -                    | 0.0%                    | -                        | -                        | -                     | -                        | -                      | 0.0% | - |                            |
| Total Salaries                     |                        | -                   | -                    | 0.0%                    | -                        | -                        | -                     | -                        | -                      | 0.0% | - |                            |
| Fringes                            |                        | -                   | -                    | 0.0%                    | -                        | -                        | -                     | -                        | -                      | 0.0% | - |                            |
| Other Expenses:                    |                        |                     |                      |                         |                          |                          |                       |                          |                        |      |   |                            |
| Utilities                          | _                      | _                   | _                    | 0.0%                    | _                        | _                        | _                     | -                        | _                      | 0.0% | _ | _                          |
| Professional & Purchased Services  | <u>-</u>               | _                   | _                    | 0.0%                    | _                        | -                        | _                     | _                        | _                      | 0.0% | _ | <u>-</u>                   |
| Travel, Tuition & Dues             | _                      | _                   | _                    | 0.0%                    | _                        | -                        | _                     | _                        | _                      | 0.0% | _ | _                          |
| Communications                     | _                      | _                   | _                    | 0.0%                    | _                        | _                        | _                     | _                        | _                      | 0.0% | _ | _                          |
| Repairs & Maintenance Services     | _                      | _                   | _                    | 0.0%                    | _                        | _                        | _                     | _                        | _                      | 0.0% | _ | _                          |
| Internal Service Fees              | <u>-</u>               | _                   | _                    | 0.0%                    | _                        | _                        | _                     | _                        | _                      | 0.0% | _ | <u>-</u>                   |
| All Other Expenses                 |                        | -                   | -                    | 0.0%                    | -                        | -                        | _                     | -                        | -                      | 0.0% | _ |                            |
|                                    |                        |                     |                      |                         |                          |                          |                       |                          |                        |      |   | _                          |
| Total Other Expenses               | <del>-</del>           | -                   | -                    | 0.0%                    | -                        | <u> </u>                 | -                     | -                        | -                      | 0.0% | - | -                          |
| Transfers to Other Funds & Units   |                        | -                   | -                    | 0.0%                    | -                        | <u> </u>                 | -                     | -                        | -                      | 0.0% | - |                            |
| TOTAL EXPENSES & TRANSFERS         |                        | -                   | -                    | 0.0%                    | -                        | -                        | -                     | -                        | -                      | 0.0% | - |                            |
|                                    |                        |                     |                      |                         |                          |                          |                       |                          |                        |      |   |                            |
| REVENUES & TRANSFERS:              |                        |                     |                      |                         |                          |                          |                       |                          |                        |      |   |                            |
| Charges, Commissions & Fees        |                        | -                   | -                    | 0.0%                    | -                        | -                        | -                     | -                        | -                      | 0.0% | - |                            |
| Other Governments & Agencies:      |                        |                     |                      |                         |                          |                          |                       |                          |                        |      |   |                            |
| Federal Direct                     | -                      | -                   | -                    | 0.0%                    | -                        | -                        | -                     | -                        | -                      | 0.0% | - | -                          |
| Fed Through State Pass-Through     | -                      | -                   | -                    | 0.0%                    | -                        | -                        | -                     | =                        | -                      | 0.0% | - | =                          |
| Fed Through Other Pass-Through     | -                      | -                   | -                    | 0.0%                    | -                        | -                        | -                     | -                        | -                      | 0.0% | - | -                          |
| State Direct                       | -                      | -                   | -                    | 0.0%                    | -                        | -                        | -                     | =                        | -                      | 0.0% | - | =                          |
| Other Government & Agencies        |                        |                     |                      | 0.0%                    | -                        | -                        |                       | -                        |                        | 0.0% | _ |                            |
| Total Other Governments & Agencies |                        | -                   | -                    | 0.0%                    | -                        | -                        | -                     | -                        | -                      | 0.0% | - |                            |
| Other Revenue:                     |                        |                     |                      |                         |                          |                          |                       |                          |                        |      |   |                            |
| Property Taxes                     | -                      | _                   | _                    | 0.0%                    | _                        | _                        | _                     | _                        | _                      | 0.0% | _ | -                          |
| Local Option Sales Tax             | _                      | _                   | _                    | 0.0%                    | _                        | _                        | _                     | _                        | _                      | 0.0% | _ | _                          |
| Other Tax, Licences & Permits      | -<br>-                 | _                   | _                    | 0.0%                    | -                        | -<br>-                   | _                     | -                        | _                      | 0.0% | _ | -<br>-                     |
| Fines, Forfeits & Penalties        | _                      | _                   | _                    | 0.0%                    | _                        | _                        | _                     | _                        | _                      | 0.0% | _ | _                          |
| Compensation from Property         | -<br>-                 | _                   | _                    | 0.0%                    | -                        | -<br>-                   | _                     | -                        | _                      | 0.0% | _ | -<br>-                     |
| Miscellaneous Revenue              | -<br>-                 | -                   | -                    | 0.0%                    | -                        | -<br>-                   | -<br>-                | -<br>-                   | -                      | 0.0% | - | -<br>-                     |
|                                    |                        |                     |                      |                         |                          |                          |                       |                          |                        |      |   |                            |
| Total Other Revenue                |                        | -                   | -                    | 0.0%                    | -                        | <del>-</del>             | -                     | -                        | -                      | 0.0% | - | <del></del>                |
| Transfers From Other Funds & Units |                        | -                   | -                    | 0.0%                    | -                        | -                        | -                     | -                        | -                      | 0.0% | - |                            |
| TOTAL REVENUE & TRANSFERS          |                        | -                   | -                    | 0.0%                    |                          | -                        | -                     | -                        |                        | 0.0% |   |                            |

# Information Technology Services Information Technology Service

| Groups   | Prior Annual<br>Budget | Prior YTD<br>Budget | Prior YTD<br>Actuals | Prior YTD<br>Variance % | Prior YTD<br>Variance \$ | Current Annual<br>Budget | Current YTD<br>Budget | Current Month<br>Actuals | Current YTD<br>Actuals |                |                   | FY22-FY21<br>Act. Variance |
|--|------------------------|---------------------|----------------------|-------------------------|--------------------------|--------------------------|-----------------------|--------------------------|------------------------|----------------|-------------------|----------------------------|
| EXPENSES & TRANSFERS:                                |                        |                     |                      |                         |                          | <del>-</del>             |                       |                          |                        |                |                   |                            |
| Salaries:  |                        |                     |                      |                         |                          |                          |                       |                          |                        |                |                   |                            |
| Regular Pay  | 11,617,400             | 968,117             | 743,810              | 76.8%                   | 224,307                  | 13,199,500               | 1,099,958             | 757,697                  | 757,697                | 68.9%          | 342,261           | 13,887                     |
| Overtime   | 57,000                 | 4,750               | 1,619                | 34.1%                   | 3,131                    | 57,000                   | 4,750                 | 1,315                    | 1,315                  | 27.7%          | 3,435             | (304)                      |
| All Other Salary Codes                               | 7,000                  | 583                 | (4,054)              | -695.0%                 | 4,637                    | 78,400                   | 6,533                 | (33,154)                 | (33,154)               | -507.5%        | 39,687            | (29,100)                   |
| Total Salaries                                       | 11,681,400             | 973,450             | 741,375              | 76.2%                   | 232,075                  | 13,334,900               | 1,111,242             | 725,858                  | 725,858                | 65.3%          | 385,384           | (15,517)                   |
| Fringes  | 3,719,800              | 309,983             | 293,413              | 94.7%                   | 16,570                   | 4,172,100                | 347,675               | 314,905                  | 314,905                | 90.6%          | 32,770            | 21,492                     |
| Other Expenses:                                      |                        |                     |                      |                         |                          |                          |                       |                          |                        |                |                   |                            |
| Utilities  | 2,500                  | 208                 | 308                  | 147.8%                  | (100)                    |                          | 292                   | 308                      | 308                    | 105.6%         | (16)              |                            |
| Professional & Purchased Services                    | 4,413,900              | 367,825             | 294,153              | 80.0%                   | 73,672                   | 5,192,900                | 432,742               | 403,405                  | 403,405                | 93.2%          | 29,337            | 109,252                    |
| Travel, Tuition & Dues                               | 5,100                  | 425                 | 164                  | 38.6%                   | 261                      | 5,100                    | 425                   | 1,249                    | 1,249                  | 293.9%         | (824)             |                            |
| Communications                                       | 156,800                | 13,067              | 12,454               | 95.3%                   | 613                      | 165,800                  | 13,817                | 11,675                   | 11,675                 | 84.5%          | 2,142             | (779)                      |
| Repairs & Maintenance Services Internal Service Fees | 4,712,700<br>107,900   | 392,725             | 699,251              | 178.1%<br>63.8%         | (306,526)<br>3,256       | 5,414,300                | 451,192<br>8,725      | 429,617<br>6,279         | 429,617<br>6,279       | 95.2%<br>72.0% | 21,575            | (269,634)                  |
| All Other Expenses                                   | 7,501,600              | 8,992<br>625,133    | 5,736<br>735,543     | 117.7%                  | (110,410)                | 104,700<br>9,038,000     | 753,167               | 816,760                  | 816,760                | 108.4%         | 2,446<br>(63,593) | 543<br>81,217              |
| ·  | ·                      | •                   |                      |                         |                          |                          |                       |                          |                        |                |                   |                            |
| Total Other Expenses                                 | 16,900,500             | 1,408,375           | 1,747,609            | 124.1%                  | (339,234)                | 19,924,300               | 1,660,358             | 1,669,293                | 1,669,293              | 100.5%         | (8,935)           | (78,316)                   |
| Transfers to Other Funds & Units                     |                        | -                   | -                    | 0.0%                    | -                        | -                        | -                     | -                        | -                      | 0.0%           | -                 |                            |
| TOTAL EXPENSES & TRANSFERS                           | 32,301,700             | 2,691,808           | 2,782,397            | 103.4%                  | (90,589)                 | 37,431,300               | 3,119,275             | 2,710,056                | 2,710,056              | 86.9%          | 409,219           | (72,341)                   |
|  |                        |                     |                      |                         |                          |                          |                       |                          |                        |                |                   |                            |
| REVENUES & TRANSFERS:                                |                        |                     |                      |                         |                          |                          |                       |                          |                        |                |                   |                            |
| Charges, Commissions & Fees                          | 32,289,800             | 2,690,817           | 2,527,985            | 93.9%                   | 162,832                  | 37,431,300               | 3,119,275             | 2,768,935                | 2,768,935              | 88.8%          | 350,340           | 240,950                    |
| Other Governments & Agencies:                        |                        |                     |                      |                         |                          |                          |                       |                          |                        |                |                   |                            |
| Federal Direct                                       | -                      | -                   | -                    | 0.0%                    | -                        | -                        | -                     | -                        | -                      | 0.0%           | -                 | -                          |
| Fed Through State Pass-Through                       | -                      | -                   | -                    | 0.0%                    | -                        | -                        | -                     | -                        | _                      | 0.0%           | -                 | -                          |
| Fed Through Other Pass-Through                       | -                      | -                   | -                    | 0.0%                    | -                        | -                        | -                     | -                        | -                      | 0.0%           | -                 | -                          |
| State Direct   | -                      | -                   | -                    | 0.0%                    | -                        | -                        | -                     | -                        | -                      | 0.0%           | -                 | -                          |
| Other Government & Agencies                          |                        | -                   | -                    | 0.0%                    | -                        | -                        | -                     | -                        | -                      | 0.0%           | -                 |                            |
| Total Other Governments & Agencies                   |                        | -                   | -                    | 0.0%                    | -                        |                          | -                     | -                        | -                      | 0.0%           | -                 |                            |
| Other Revenue:                                       |                        |                     |                      |                         |                          |                          |                       |                          |                        |                |                   |                            |
| Property Taxes                                       | -                      | -                   | -                    | 0.0%                    | -                        | -                        | -                     | -                        | _                      | 0.0%           | -                 | -                          |
| Local Option Sales Tax                               | -                      | -                   | -                    | 0.0%                    | -                        | -                        | -                     | -                        | _                      | 0.0%           | -                 | -                          |
| Other Tax, Licences & Permits                        | -                      | -                   | -                    | 0.0%                    | -                        | -                        | -                     | -                        | -                      | 0.0%           | -                 | -                          |
| Fines, Forfeits & Penalties                          | -                      | -                   | -                    | 0.0%                    | -                        | -                        | -                     | -                        | -                      | 0.0%           | -                 | -                          |
| Compensation from Property                           | -                      | -                   | -                    | 0.0%                    | -                        | -                        | -                     | =                        | -                      | 0.0%           | -                 | -                          |
| Miscellaneous Revenue                                |                        | -                   |                      | 0.0%                    |                          | <del>-</del>             | -                     | -                        |                        | 0.0%           | -                 |                            |
| Total Other Revenue                                  |                        | -                   | -                    | 0.0%                    | -                        | -                        | -                     | -                        | -                      | 0.0%           | -                 |                            |
| Transfers From Other Funds & Units                   |                        | -                   | -                    | 0.0%                    | -                        | -                        | -                     | -                        | -                      | 0.0%           | -                 |                            |
| TOTAL REVENUE & TRANSFERS                            | 32,289,800             | 2,690,817           | 2,527,985            | 93.9%                   | 162,832                  | 37,431,300               | 3,119,275             | 2,768,935                | 2,768,935              | 88.8%          | 350,340           | 240,950                    |

#### Juvenile Court JUV Juv Court Grant Fund

| Groups                                   | Prior Annual<br>Budget | Prior YTD<br>Budget | Prior YTD<br>Actuals | Prior YTD<br>Variance % | Prior YTD<br>Variance \$ | Current Annual<br>Budget | Current YTD<br>Budget | Current Month<br>Actuals | Current YTD<br>Actuals |                 |         | FY22-FY21<br>Act. Variance |
|--|------------------------|---------------------|----------------------|-------------------------|--------------------------|--------------------------|-----------------------|--------------------------|------------------------|-----------------|---------|----------------------------|
| EXPENSES & TRANSFERS:                    |                        |                     |                      |                         |                          |                          |                       |                          |                        |                 |         |                            |
| Salaries:                                |                        |                     |                      |                         |                          |                          |                       |                          |                        |                 |         |                            |
| Regular Pay                              | 946,800                | 78,900              | 101,641              | 128.8%                  | (22,741)                 |                          | 114,908               | 102,762                  | 102,762                | 89.4%           |         | 1,121                      |
| Overtime                                 | 12,200                 | 1,017               | -<br>(7.400)         | 0.0%                    | 1,017                    | 12,200                   | 1,017                 | -<br>(11 101)            | -<br>(44 404)          | 0.0%            |         | -<br>(2.746)               |
| All Other Salary Codes                   | 78,500                 | 6,542               | (7,408)              | -113.2%                 | 13,950                   | 97,600                   | 8,133                 | (11,124)                 | (11,124)               | -136.8%         | 19,257  | (3,716)                    |
| Total Salaries                           | 1,037,500              | 86,458              | 94,233               | 109.0%                  | (7,775)                  | 1,488,700                | 124,058               | 91,638                   | 91,638                 | 73.9%           | 32,420  | (2,595)                    |
| Fringes                                  | 441,800                | 36,817              | 37,629               | 102.2%                  | (812)                    | 624,400                  | 52,033                | 40,875                   | 40,875                 | 78.6%           | 11,158  | 3,246                      |
| Other Expenses:                          |                        |                     |                      |                         |                          |                          |                       |                          |                        |                 |         |                            |
| Utilities                                | -                      | -                   | -                    | 0.0%                    | -                        | -                        | -                     | -                        | _                      | 0.0%            | -       | -                          |
| Professional & Purchased Services        | 50,300                 | 4,192               | 743                  | 17.7%                   | 3,449                    | 50,500                   | 4,208                 | (1,526)                  | (1,526)                | -36.3%          |         | (2,269)                    |
| Travel, Tuition & Dues                   | 64,000                 | 5,333               | 371                  | 7.0%                    | 4,962                    | 69,600                   | 5,800                 | 771                      | 771                    | 13.3%           |         | 400                        |
| Communications                           | 21,500                 | 1,792               | 570                  | 31.8%                   | 1,222                    | 26,500                   | 2,208                 | 404                      | 404                    | 18.3%           |         | (166)                      |
| Repairs & Maintenance Services           | -<br>10.700            | -<br>1 EEO          | -<br>1 EEO           | 0.0%                    | -                        | -                        | -<br>4 700            | -<br>4 700               | -<br>4 700             | 0.0%            |         | -                          |
| Internal Service Fees All Other Expenses | 18,700<br>43,300       | 1,558<br>3,608      | 1,558<br>20          | 100.0%<br>0.6%          | 0<br>3,588               | 21,400<br>45,600         | 1,783<br>3,800        | 1,783<br>880             | 1,783<br>880           | 100.0%<br>23.2% |         | 225<br>860                 |
| All Other Expenses                       | 43,300                 | 3,000               | 20                   | 0.070                   | 3,300                    | +3,000                   | 3,000                 | 000                      | 000                    | 20.270          | 2,320   | 000                        |
| Total Other Expenses                     | 197,800                | 16,483              | 3,262                | 19.8%                   | 13,221                   | 213,600                  | 17,800                | 2,312                    | 2,312                  | 13.0%           | 15,488  | (950)                      |
| Transfers to Other Funds & Units         | 181,300                | 15,108              | -                    | 0.0%                    | 15,108                   | 220,400                  | 18,367                | -                        | -                      | 0.0%            | 18,367  |                            |
| TOTAL EXPENSES & TRANSFERS               | 1,858,400              | 154,867             | 135,124              | 87.3%                   | 19,743                   | 2,547,100                | 212,258               | 134,825                  | 134,825                | 63.5%           | 77,433  | (299)                      |
|  |                        |                     |                      |                         |                          |                          |                       |                          |                        |                 |         |                            |
| REVENUES & TRANSFERS:                    |                        |                     |                      |                         |                          |                          |                       |                          |                        |                 |         |                            |
| Charges, Commissions & Fees              |                        | _                   |                      | 0.0%                    |                          |                          |                       | -                        |                        | 0.0%            |         |                            |
| Other Governments & Agencies:            |                        |                     |                      |                         |                          |                          |                       |                          |                        |                 |         |                            |
| Federal Direct                           | -                      | -                   | _                    | 0.0%                    | -                        | _                        | -                     | -                        | _                      | 0.0%            | _       | -                          |
| Fed Through State Pass-Through           | 1,088,600              | 90,717              | (88,924)             |                         | 179,641                  | 1,208,700                | 100,725               | -                        | -                      | 0.0%            |         | 88,924                     |
| Fed Through Other Pass-Through           | -                      | -                   | -                    | 0.0%                    | -                        | -                        | -                     | -                        | _                      | 0.0%            |         | -                          |
| State Direct                             | 209,000                | 17,417              | (45,482)             |                         | 62,899                   | 708,600                  | 59,050                | -                        | -                      | 0.0%            |         | 45,482                     |
| Other Government & Agencies              |                        | -                   | -                    | 0.0%                    | -                        | -                        | -                     | -                        | -                      | 0.0%            | -       |                            |
| Total Other Governments & Agencies       | 1,297,600              | 108,133             | (134,406)            | -124.3%                 | 242,539                  | 1,917,300                | 159,775               | -                        | -                      | 0.0%            | 159,775 | 134,406                    |
| Other Revenue:                           |                        |                     |                      |                         |                          |                          |                       |                          |                        |                 |         |                            |
| Property Taxes                           | -                      | -                   | -                    | 0.0%                    | -                        | -                        | -                     | -                        | -                      | 0.0%            | -       | -                          |
| Local Option Sales Tax                   | -                      | -                   | -                    | 0.0%                    | -                        | -                        | -                     | -                        | -                      | 0.0%            |         | -                          |
| Other Tax, Licences & Permits            | -                      | -                   | -                    | 0.0%                    | -                        | -                        | -                     | -                        | -                      | 0.0%            |         | -                          |
| Fines, Forfeits & Penalties              | -                      | -                   | -                    | 0.0%                    | -                        | -                        | -                     | -                        | -                      | 0.0%            |         | -                          |
| Compensation from Property               | -                      | -                   | -                    | 0.0%                    | -                        | -                        | -                     | -                        | -                      | 0.0%            |         | -                          |
| Miscellaneous Revenue                    |                        | -                   | -                    | 0.0%                    | -                        | -                        | -                     | -                        | -                      | 0.0%            | -       |                            |
| Total Other Revenue                      |                        | -                   | -                    | 0.0%                    | -                        | -                        | -                     | -                        | -                      | 0.0%            | -       |                            |
| Transfers From Other Funds & Units       | 560,800                | 46,733              | -                    | 0.0%                    | 46,733                   | 629,800                  | 52,483                | -                        | -                      | 0.0%            | 52,483  |                            |
| TOTAL REVENUE & TRANSFERS                | 1,858,400              | 154,867             | (134,406)            | -86.8%                  | 289,273                  | 2,547,100                | 212,258               | -                        | <u>-</u>               | 0.0%            | 212,258 | 134,406                    |

#### Juvenile Court Clerk Juvenile Court Clerk Computer

| Groups   | Prior Annual<br>Budget | Prior YTD<br>Budget | Prior YTD<br>Actuals | Prior YTD<br>Variance % | Prior YTD<br>Variance \$ | Current Annual<br>Budget | Current YTD<br>Budget | Current Month<br>Actuals | Current YTD<br>Actuals |                |            | FY22-FY21<br>Act. Variance |
|--|------------------------|---------------------|----------------------|-------------------------|--------------------------|--------------------------|-----------------------|--------------------------|------------------------|----------------|------------|----------------------------|
| EXPENSES & TRANSFERS:                            |                        |                     |                      |                         |                          |                          |                       |                          |                        |                |            |                            |
| Salaries:  |                        |                     |                      |                         |                          |                          |                       |                          |                        |                |            |                            |
| Regular Pay                                      | -                      | -                   | -                    | 0.0%                    | -                        | -                        | -                     | -                        | -                      | 0.0%           | -          | -                          |
| Overtime   | -                      | -                   | -                    | 0.0%                    | -                        | -                        | -                     | -                        | -                      | 0.0%           | -          | -                          |
| All Other Salary Codes                           |                        | -                   | -                    | 0.0%                    | <del>-</del>             | <del>-</del>             | -                     | -                        | <del>-</del>           | 0.0%           | -          | <del>-</del>               |
| Total Salaries                                   |                        | -                   | -                    | 0.0%                    | -                        | -                        | -                     | -                        | -                      | 0.0%           | -          | -                          |
| Fringes  |                        | -                   |                      | 0.0%                    | -                        | -                        | -                     | -                        | -                      | 0.0%           | -          |                            |
| Other Expenses:                                  |                        |                     |                      |                         |                          |                          |                       |                          |                        |                |            |                            |
| Utilities  | -                      | -                   | -                    | 0.0%                    | -                        | -                        | -                     | -                        | -                      | 0.0%           | -          | -                          |
| Professional & Purchased Services                | 4,000                  | 333                 | -                    | 0.0%                    | 333                      | 4,000                    | 333                   | -                        | -                      | 0.0%           | 333        | -                          |
| Travel, Tuition & Dues                           | -                      | -                   | -                    | 0.0%                    | -                        | -                        | -                     | -                        | -                      | 0.0%           | -          | -                          |
| Communications                                   | -                      | -                   | -                    | 0.0%                    | -                        | -                        | -                     | -                        | -                      | 0.0%           | -          | -                          |
| Repairs & Maintenance Services                   | 7,500                  | 625                 | -                    | 0.0%                    | 625                      | 7,500                    | 625                   | -                        | -                      | 0.0%           | 625        | =                          |
| Internal Service Fees All Other Expenses         | -<br>4,500             | -<br>375            | -                    | 0.0%<br>0.0%            | 375                      | -<br>22,100              | -<br>1,842            | -                        | -                      | 0.0%<br>0.0%   | -<br>1,842 | -                          |
| All Other Expenses                               | 4,300                  | 373                 | -                    | 0.076                   | 373                      | 22,100                   | 1,042                 | -                        | -                      | 0.0 /6         | 1,042      | <u> </u>                   |
| Total Other Expenses                             | 16,000                 | 1,333               | -                    | 0.0%                    | 1,333                    | 33,600                   | 2,800                 | -                        | -                      | 0.0%           | 2,800      | -                          |
| Transfers to Other Funds & Units                 |                        | -                   | -                    | 0.0%                    | -                        | <u> </u>                 | -                     | -                        | -                      | 0.0%           | -          |                            |
| TOTAL EXPENSES & TRANSFERS                       | 16,000                 | 1,333               |                      | 0.0%                    | 1,333                    | 33,600                   | 2,800                 | -                        | -                      | 0.0%           | 2,800      |                            |
|  |                        |                     |                      |                         |                          |                          |                       |                          |                        |                |            |                            |
| REVENUES & TRANSFERS:                            |                        |                     |                      |                         |                          |                          |                       |                          |                        |                |            |                            |
| Charges, Commissions & Fees                      | 16,000                 | 1,333               | 302                  | 22.7%                   | 1,031                    | 9,600                    | 800                   | 444                      | 444                    | 55.5%          | 356        | 142                        |
| Other Governments & Agencies:                    |                        |                     |                      |                         |                          |                          |                       |                          |                        |                |            |                            |
| Federal Direct                                   | -                      | -                   | -                    | 0.0%                    | -                        | -                        | -                     | -                        | -                      | 0.0%           | -          | -                          |
| Fed Through State Pass-Through                   | -                      | -                   | -                    | 0.0%                    | -                        | -                        | -                     | -                        | -                      | 0.0%           | -          | -                          |
| Fed Through Other Pass-Through                   | -                      | -                   | -                    | 0.0%                    | -                        | -                        | -                     | -                        | -                      | 0.0%           | -          | -                          |
| State Direct                                     | -                      | -                   | -                    | 0.0%<br>0.0%            | -                        | -                        | -                     | -                        | -                      | 0.0%<br>0.0%   | -          | -                          |
| Other Government & Agencies                      | <del>-</del>           | <del>-</del>        | -                    | 0.0%                    | <del>-</del>             | <del>-</del>             | <del>-</del>          | <u>-</u>                 | <del>-</del>           | 0.0%           | -          | <u>-</u>                   |
| Total Other Governments & Agencies               |                        | -                   | -                    | 0.0%                    | -                        | -                        | -                     | -                        | -                      | 0.0%           | -          |                            |
| Other Revenue:                                   |                        |                     |                      |                         |                          |                          |                       |                          |                        |                |            |                            |
| Property Taxes                                   | -                      | -                   | -                    | 0.0%                    | -                        | -                        | -                     | -                        | -                      | 0.0%           | -          | -                          |
| Local Option Sales Tax                           | -                      | -                   | -                    | 0.0%                    | -                        | -                        | -                     | -                        | -                      | 0.0%           | -          | -                          |
| Other Tax, Licences & Permits                    | -                      | -                   | -                    | 0.0%                    | -                        | -                        | -                     | -                        | -                      | 0.0%           | -          | -                          |
| Fines, Forfeits & Penalties                      | -                      | -                   | -                    | 0.0%                    | -                        | -                        | -                     | -                        | -                      | 0.0%           | -          | -                          |
| Compensation from Property Miscellaneous Revenue | <del>-</del>           | <del>-</del>        | - 6                  | 0.0%<br>100.0%          | (6)                      | -<br>-                   | <del>-</del><br>-     | - 2                      | - 2                    | 0.0%<br>100.0% | (2)        | (4)                        |
| Wiscellaneous Nevenue                            |                        |                     | 0                    |                         |                          |                          |                       |                          |                        |                | ` '        | , ,                        |
| Total Other Revenue                              | -                      | -                   | 6                    | 100.0%                  | (6)                      |                          | -                     | 2                        | 2                      | 100.0%         | (2)        | (4)                        |
| Transfers From Other Funds & Units               |                        | -                   | -                    | 0.0%                    | -                        | -                        | -                     | -                        | -                      | 0.0%           | -          |                            |
| TOTAL REVENUE & TRANSFERS                        | 16,000                 | 1,333               | 308                  | 23.1%                   | 1,025                    | 9,600                    | 800                   | 446                      | 446                    | 55.8%          | 354        | 138                        |

#### Mayor's Office Barnes Fund for Affordable Hsg

| Groups  | Prior Annual<br>Budget | Prior YTD<br>Budget | Prior YTD<br>Actuals | Prior YTD<br>Variance % | Prior YTD<br>Variance \$ | Current Annual<br>Budget | Current YTD<br>Budget | Current Month<br>Actuals | Current YTD<br>Actuals |                |            | FY22-FY21<br>Act. Variance |
|---|------------------------|---------------------|----------------------|-------------------------|--------------------------|--------------------------|-----------------------|--------------------------|------------------------|----------------|------------|----------------------------|
| EXPENSES & TRANSFERS:                         |                        |                     |                      |                         |                          |                          |                       |                          |                        |                |            |                            |
| Salaries:                                     |                        |                     |                      |                         |                          |                          |                       |                          |                        |                |            |                            |
| Regular Pay                                   | 74,200                 | 6,183               | 5,756                | 93.1%                   | 427                      | 165,000                  | 13,750                | 9,243                    | 9,243                  | 67.2%          | 4,507      | 3,487                      |
| Overtime All Other Salary Codes               | -                      | -                   | -<br>(742)           | 0.0%<br>100.0%          | -<br>742                 | -                        | -                     | -<br>469                 | -<br>469               | 0.0%<br>100.0% | -<br>(469) | -<br>1 211                 |
| All Other Salary Codes                        | <del>-</del>           | -                   | (142)                | 100.076                 | 142                      | -                        | -                     | 409                      | 409                    | 100.0 /6       | (409)      | 1,211                      |
| Total Salaries                                | 74,200                 | 6,183               | 5,014                | 81.1%                   | 1,169                    | 165,000                  | 13,750                | 9,712                    | 9,712                  | 70.6%          | 4,038      | 4,698                      |
| Fringes                                       | 27,900                 | 2,325               | 1,725                | 74.2%                   | 600                      | 55,000                   | 4,583                 | 4,009                    | 4,009                  | 87.5%          | 574        | 2,284                      |
| Other Expenses:                               |                        |                     |                      |                         |                          |                          |                       |                          |                        |                |            |                            |
| Utilities                                     | -                      | -                   | -                    | 0.0%                    | -                        | -                        | -                     | -                        | -                      | 0.0%           | -          | -                          |
| Professional & Purchased Services             | 46,000                 | 3,833               | -                    | 0.0%                    | 3,833                    | 11,500                   | 958                   | 263                      | 263                    | 27.4%          | 695        | 263                        |
| Travel, Tuition & Dues                        | 5,500                  | 458                 | -                    | 0.0%                    | 458                      | 11,500                   | 958                   | -                        | -                      | 0.0%           | 958        | -                          |
| Communications Repairs & Maintenance Services | 11,500                 | 958                 | -                    | 0.0%<br>0.0%            | 958                      | 11,500                   | 958                   | -                        | -                      | 0.0%<br>0.0%   | 958        | -                          |
| Internal Service Fees                         | -                      | -                   | -                    | 0.0%                    | -                        | -                        | -                     | -                        | -                      | 0.0%           | -          | -                          |
| All Other Expenses                            | 24,750,400             | 2,062,533           | 1,163,402            | 56.4%                   | -<br>899,131             | 27,245,500               | 2,270,458             | 450,000                  | 450,000                | 19.8%          | 1,820,458  | (713,402)                  |
| Total Other Expenses                          | 24,813,400             | 2,067,783           | 1,163,402            | 56.3%                   | 904,381                  | 27,280,000               | 2,273,333             | 450,263                  | 450,263                | 19.8%          | 1,823,070  | (713,139)                  |
| Transfers to Other Funds & Units              |                        |                     | _                    | 0.0%                    |                          |                          |                       |                          |                        | 0.0%           |            |                            |
|   |                        | <u> </u>            |                      |                         |                          | -                        |                       |                          | <u> </u>               |                |            | <u>-</u> _                 |
| TOTAL EXPENSES & TRANSFERS                    | 24,915,500             | 2,076,292           | 1,170,141            | 56.4%                   | 906,151                  | 27,500,000               | 2,291,667             | 463,984                  | 463,984                | 20.2%          | 1,827,683  | (706,157)                  |
| REVENUES & TRANSFERS:                         |                        |                     |                      |                         |                          |                          |                       |                          |                        |                |            |                            |
| Charges, Commissions & Fees                   |                        | -                   | -                    | 0.0%                    | -                        | -                        | -                     | -                        | -                      | 0.0%           | -          | -                          |
| Other Governments & Agencies:                 |                        |                     |                      |                         |                          |                          |                       |                          |                        |                |            |                            |
| Federal Direct                                | _                      | _                   | _                    | 0.0%                    | _                        | -                        | _                     | _                        | _                      | 0.0%           | _          | -                          |
| Fed Through State Pass-Through                | _                      | _                   | -                    | 0.0%                    | -                        | -                        | -                     | _                        | -                      | 0.0%           | -          | -                          |
| Fed Through Other Pass-Through                | -                      | -                   | -                    | 0.0%                    | -                        | -                        | -                     | -                        | -                      | 0.0%           | -          | -                          |
| State Direct                                  | -                      | -                   | -                    | 0.0%                    | -                        | -                        | -                     | -                        | -                      | 0.0%           | -          | -                          |
| Other Government & Agencies                   |                        | -                   | -                    | 0.0%                    | -                        | -                        | -                     | -                        | -                      | 0.0%           | -          |                            |
| Total Other Governments & Agencies            |                        | -                   | -                    | 0.0%                    | -                        | -                        | -                     | -                        | -                      | 0.0%           | -          |                            |
| Other Revenue:                                |                        |                     |                      |                         |                          |                          |                       |                          |                        |                |            |                            |
| Property Taxes                                | _                      | _                   | -                    | 0.0%                    | _                        | -                        | -                     | _                        | _                      | 0.0%           | -          | -                          |
| Local Option Sales Tax                        | _                      | _                   | -                    | 0.0%                    | -                        | -                        | -                     | _                        | -                      | 0.0%           | -          | -                          |
| Other Tax, Licences & Permits                 | -                      | -                   | -                    | 0.0%                    | -                        | -                        | -                     | -                        | -                      | 0.0%           | -          | -                          |
| Fines, Forfeits & Penalties                   | -                      | -                   | -                    | 0.0%                    | -                        | -                        | -                     | -                        | -                      | 0.0%           | -          | -                          |
| Compensation from Property                    | -                      | -                   | -                    | 0.0%                    |                          | -                        | -                     | <u>-</u>                 | -                      | 0.0%           | -          | -                          |
| Miscellaneous Revenue                         | 250,000                | 20,833              | 3,381                | 16.2%                   | 17,452                   | -                        | -                     | 1,646                    | 1,646                  | 100.0%         | (1,646)    | (1,735)                    |
| Total Other Revenue                           | 250,000                | 20,833              | 3,381                | 16.2%                   | 17,452                   | -                        | -                     | 1,646                    | 1,646                  | 100.0%         | (1,646)    | (1,735)                    |
| Transfers From Other Funds & Units            | 10,000,000             | 833,333             | -                    | 0.0%                    | 833,333                  | 12,500,000               | 1,041,667             | -                        | -                      | 0.0%           | 1,041,667  |                            |
| TOTAL REVENUE & TRANSFERS                     | 10,250,000             | 854,167             | 3,381                | 0.4%                    | 850,786                  | 12,500,000               | 1,041,667             | 1,646                    | 1,646                  | 0.2%           | 1,040,021  | (1.735)                    |

#### Mayor's Office Mayor's Office Donations

| Groups                             | Prior Annual<br>Budget | Prior YTD<br>Budget | Prior YTD<br>Actuals | Prior YTD<br>Variance % | Prior YTD<br>Variance \$              | Current Annual<br>Budget | Current YTD<br>Budget | Current Month<br>Actuals | Current YTD<br>Actuals |      |                                       | FY22-FY21<br>Act. Variance |
|------------------------------------|------------------------|---------------------|----------------------|-------------------------|---------------------------------------|--------------------------|-----------------------|--------------------------|------------------------|------|---------------------------------------|----------------------------|
| EXPENSES & TRANSFERS:              |                        |                     |                      |                         | , , , , , , , , , , , , , , , , , , , | = 3.3.3.3                |                       |                          |                        |      | , , , , , , , , , , , , , , , , , , , |                            |
| Salaries:                          |                        |                     |                      |                         |                                       |                          |                       |                          |                        |      |                                       |                            |
| Regular Pay                        | -                      | -                   | -                    | 0.0%                    | -                                     | -                        | -                     | -                        | -                      | 0.0% | -                                     | -                          |
| Overtime                           | -                      | -                   | -                    | 0.0%                    | -                                     | -                        | -                     | -                        | -                      | 0.0% | -                                     | -                          |
| All Other Salary Codes             |                        | _                   | -                    | 0.0%                    | -                                     | -                        | -                     | -                        |                        | 0.0% | -                                     | <u>-</u>                   |
| Total Salaries                     |                        | -                   | -                    | 0.0%                    | -                                     | -                        | -                     | -                        | -                      | 0.0% | -                                     |                            |
| Fringes                            |                        | -                   | -                    | 0.0%                    | -                                     | -                        | -                     | -                        | -                      | 0.0% | -                                     |                            |
| Other Expenses:                    |                        |                     |                      |                         |                                       |                          |                       |                          |                        |      |                                       |                            |
| Utilities                          | -                      | -                   | -                    | 0.0%                    | -                                     | -                        | -                     | -                        | -                      | 0.0% | -                                     | -                          |
| Professional & Purchased Services  | -                      | -                   | _                    | 0.0%                    | _                                     | -                        | -                     | _                        | -                      | 0.0% | -                                     | -                          |
| Travel, Tuition & Dues             | -                      | -                   | 500                  | 100.0%                  | (500)                                 | -                        | -                     | -                        | -                      | 0.0% | -                                     | (500)                      |
| Communications                     | -                      | -                   | -                    | 0.0%                    | -                                     | -                        | -                     | -                        | -                      | 0.0% | -                                     | -                          |
| Repairs & Maintenance Services     | -                      | -                   | -                    | 0.0%                    | -                                     | -                        | -                     | -                        | -                      | 0.0% | -                                     | -                          |
| Internal Service Fees              | -                      | -                   | -                    | 0.0%                    | _                                     | -                        | -                     | _                        | -                      | 0.0% | -                                     | -                          |
| All Other Expenses                 | 800                    | 67                  | -                    | 0.0%                    | 67                                    | 300                      | 25                    | -                        | -                      | 0.0% | 25                                    |                            |
| Total Other Expenses               | 800                    | 67                  | 500                  | 750.0%                  | (433)                                 | 300                      | 25                    | -                        | -                      | 0.0% | 25                                    | (500)                      |
| Transfers to Other Funds & Units   |                        | -                   |                      | 0.0%                    |                                       | -                        | -                     | -                        | -                      | 0.0% |                                       |                            |
| TOTAL EXPENSES & TRANSFERS         | 800                    | 67                  | 500                  | 750.0%                  | (433)                                 | 300                      | 25                    |                          |                        | 0.0% | 25                                    | (500)                      |
| REVENUES & TRANSFERS:              |                        |                     |                      |                         |                                       |                          |                       |                          |                        |      |                                       |                            |
| Charges, Commissions & Fees        |                        | -                   | -                    | 0.0%                    | -                                     | -                        | -                     | -                        | -                      | 0.0% | -                                     |                            |
| Other Governments & Agencies:      |                        |                     |                      |                         |                                       |                          |                       |                          |                        |      |                                       |                            |
| Federal Direct                     | -                      | -                   | -                    | 0.0%                    | -                                     | -                        | -                     | -                        | -                      | 0.0% | -                                     | =                          |
| Fed Through State Pass-Through     | -                      | -                   | -                    | 0.0%                    | -                                     | -                        | -                     | -                        | -                      | 0.0% | -                                     | -                          |
| Fed Through Other Pass-Through     | -                      | -                   | -                    | 0.0%                    | -                                     | -                        | -                     | -                        | -                      | 0.0% | -                                     | -                          |
| State Direct                       | -                      | -                   | -                    | 0.0%                    | -                                     | -                        | -                     | -                        | -                      | 0.0% | -                                     | =                          |
| Other Government & Agencies        |                        | -                   |                      | 0.0%                    |                                       | -                        |                       | _                        |                        | 0.0% |                                       |                            |
| Total Other Governments & Agencies |                        | -                   | -                    | 0.0%                    | -                                     | -                        | -                     | -                        | -                      | 0.0% | -                                     |                            |
| Other Revenue:                     |                        |                     |                      |                         |                                       |                          |                       |                          |                        |      |                                       |                            |
| Property Taxes                     | -                      | -                   | -                    | 0.0%                    | -                                     | -                        | -                     | -                        | -                      | 0.0% | -                                     | -                          |
| Local Option Sales Tax             | _                      | _                   | _                    | 0.0%                    | _                                     | _                        | _                     | _                        | _                      | 0.0% | _                                     | _                          |
| Other Tax, Licences & Permits      | _                      | _                   | _                    | 0.0%                    | _                                     | -                        | <u>-</u>              | _                        | _                      | 0.0% | _                                     | <u>-</u>                   |
| Fines, Forfeits & Penalties        | _                      | _                   | _                    | 0.0%                    | _                                     | -                        | <u>-</u>              | _                        | _                      | 0.0% | _                                     | <u>-</u>                   |
| Compensation from Property         | _                      | _                   | _                    | 0.0%                    | _                                     | _                        | _                     | _                        | _                      | 0.0% | _                                     | _                          |
| Miscellaneous Revenue              |                        | -                   |                      | 0.0%                    | -                                     | <u>-</u>                 |                       | <u> </u>                 | -                      | 0.0% | -                                     | <u> </u>                   |
| Total Other Revenue                | -                      | -                   | -                    | 0.0%                    | -                                     | -                        | -                     | -                        | -                      | 0.0% | -                                     | -                          |
| Transfers From Other Funds & Units |                        | -                   | -                    | 0.0%                    | -                                     | -                        | -                     | -                        | -                      | 0.0% | -                                     | -                          |
| TOTAL REVENUE & TRANSFERS          |                        | _                   | _                    | 0.0%                    | -                                     | -                        |                       |                          | _                      | 0.0% | _                                     |                            |

#### Mayor's Office Grant Funds

| Groups                             | Prior Annual<br>Budget | Prior YTD<br>Budget | Prior YTD<br>Actuals | Prior YTD<br>Variance % | Prior YTD<br>Variance \$ | Current Annual<br>Budget | Current YTD<br>Budget | Current Month<br>Actuals | Current YTD<br>Actuals |         |     | FY22-FY21<br>Act. Variance |
|------------------------------------|------------------------|---------------------|----------------------|-------------------------|--------------------------|--------------------------|-----------------------|--------------------------|------------------------|---------|-----|----------------------------|
| EXPENSES & TRANSFERS:              |                        | •                   |                      |                         |                          |                          | <u> </u>              |                          |                        |         |     |                            |
| Salaries:                          |                        |                     |                      |                         |                          |                          |                       |                          |                        |         |     |                            |
| Regular Pay                        | 36,500                 | 3,042               | -                    | 0.0%                    | 3,042                    | -                        | -                     | -                        | -                      | 0.0%    |     | -                          |
| Overtime                           | -                      | -                   | -                    | 0.0%                    | -                        | -                        | -                     | -                        | -                      | 0.0%    |     | -                          |
| All Other Salary Codes             |                        | -                   | -                    | 0.0%                    | -                        | -                        | -                     | -                        | -                      | 0.0%    | -   | -                          |
| Total Salaries                     | 36,500                 | 3,042               |                      | 0.0%                    | 3,042                    |                          |                       | -                        | _                      | 0.0%    |     | <u>-</u>                   |
| Fringes                            | 7,600                  | 633                 | -                    | 0.0%                    | 633                      | -                        | -                     | -                        | -                      | 0.0%    | -   |                            |
| Other Expenses:                    |                        |                     |                      |                         |                          |                          |                       |                          |                        |         |     |                            |
| Utilities                          | _                      | _                   | _                    | 0.0%                    | _                        | _                        | _                     | _                        | _                      | 0.0%    | _   | _                          |
| Professional & Purchased Services  | _                      | _                   | _                    | 0.0%                    | _                        | _                        | _                     | _                        | _                      | 0.0%    |     | _                          |
| Travel, Tuition & Dues             | 4,400                  | 367                 | _                    | 0.0%                    | 367                      | -                        | -                     | -                        | _                      | 0.0%    |     | -                          |
| Communications                     | ,                      | -                   | _                    | 0.0%                    | <del>-</del>             | -                        | _                     | -                        | -                      | 0.0%    |     | -                          |
| Repairs & Maintenance Services     | _                      | -                   | _                    | 0.0%                    | _                        | -                        | _                     | -                        | -                      | 0.0%    |     | -                          |
| Internal Service Fees              | -                      | -                   | -                    | 0.0%                    | -                        | -                        | -                     | -                        | -                      | 0.0%    | -   | -                          |
| All Other Expenses                 |                        | -                   | -                    | 0.0%                    | -                        | -                        | -                     | -                        | -                      | 0.0%    | -   | -                          |
| Total Other Expenses               | 4,400                  | 367                 | -                    | 0.0%                    | 367                      | -                        | -                     | -                        | -                      | 0.0%    | -   |                            |
| Transfers to Other Funds & Units   | _                      | _                   | _                    | 0.0%                    | _                        | _                        | _                     | _                        | _                      | 0.0%    | _   | _                          |
| TOTAL EXPENSES & TRANSFERS         | 48,500                 | 4,042               | _                    | 0.0%                    | 4,042                    | _                        | _                     | _                        | _                      | 0.0%    |     |                            |
| TOTAL EXILENCES & TRANSPERS        | +0,000                 | 7,072               |                      | 0.070                   | 7,072                    |                          |                       |                          |                        | 0.070   |     |                            |
| REVENUES & TRANSFERS:              |                        |                     |                      |                         |                          |                          |                       |                          |                        |         |     |                            |
| Charges, Commissions & Fees        |                        | -                   |                      | 0.0%                    | -                        | -                        | -                     | -                        | _                      | 0.0%    |     |                            |
| Other Governments & Agencies:      |                        |                     |                      |                         |                          |                          |                       |                          |                        |         |     |                            |
| Federal Direct                     | -                      | -                   | -                    | 0.0%                    | -                        | -                        | -                     | =                        | -                      | 0.0%    |     | =                          |
| Fed Through State Pass-Through     | -                      | -                   | -                    | 0.0%                    | _                        | -                        | -                     | -                        | -                      | 0.0%    |     | -                          |
| Fed Through Other Pass-Through     | -                      | -                   | -                    | 0.0%                    | -                        | -                        | -                     | -                        | -                      | 0.0%    |     | -                          |
| State Direct                       | -                      | -                   | -                    | 0.0%                    | -                        | -                        | -                     | -                        | -                      | 0.0%    |     | -                          |
| Other Government & Agencies        |                        | -                   | -                    | 0.0%                    | -                        | -                        | -                     | -                        | -                      | 0.0%    | -   | <u>-</u>                   |
| Total Other Governments & Agencies |                        | -                   | -                    | 0.0%                    | -                        | -                        | -                     | -                        | -                      | 0.0%    | -   |                            |
| Other Revenue:                     |                        |                     |                      |                         |                          |                          |                       |                          |                        |         |     |                            |
| Property Taxes                     | _                      | _                   | _                    | 0.0%                    | _                        | _                        | _                     | _                        | _                      | 0.0%    | _   | -                          |
| Local Option Sales Tax             | _                      | _                   | _                    | 0.0%                    |                          | _                        | _                     | _                        | _                      | 0.0%    |     | _                          |
| Other Tax, Licences & Permits      | _                      | -                   | _                    | 0.0%                    | _                        | _                        | _                     | -                        | _                      | 0.0%    |     | -                          |
| Fines, Forfeits & Penalties        | _                      | -                   | _                    | 0.0%                    | -                        | -                        | -                     | -                        | _                      | 0.0%    |     | -                          |
| Compensation from Property         | _                      | -                   | _                    | 0.0%                    | _                        | -                        | _                     | -                        | -                      | 0.0%    |     | -                          |
| Miscellaneous Revenue              |                        | -                   | 18                   | 100.0%                  | (18)                     | -                        | -                     | 6                        | 6                      | 100.0%  |     | (12)                       |
| Total Other Revenue                |                        | -                   | 18                   | 100.0%                  | (18)                     | -                        | -                     | 6                        | 6                      | 100.0%  | (6) | (12)                       |
| Transfers From Other Funds & Units | -                      | _                   | -                    | 0.0%                    | _                        | _                        | _                     | -                        | _                      | 0.0%    | _   |                            |
| TOTAL REVENUE & TRANSFERS          |                        | _                   | 18                   |                         | (18)                     | _                        | _                     | 6                        | e e                    | 100.0%  |     | (12)                       |
| . STAL REFERENCE & TRANSPERS       |                        | =                   | 10                   | 100.0/0                 | (10)                     | -                        |                       |                          |                        | 100.0/0 | 10  | (14)                       |

# Metro Action Commission MAC Admin & Leasehold

| Groups                             | Prior Annual<br>Budget | Prior YTD<br>Budget | Prior YTD<br>Actuals | Prior YTD<br>Variance % | Prior YTD<br>Variance \$ | Current Annual<br>Budget | Current YTD<br>Budget | Current Month<br>Actuals | Current YTD<br>Actuals | Current YTD Variance % |             | FY22-FY21<br>Act. Variance |
|------------------------------------|------------------------|---------------------|----------------------|-------------------------|--------------------------|--------------------------|-----------------------|--------------------------|------------------------|------------------------|-------------|----------------------------|
| EXPENSES & TRANSFERS:              |                        |                     |                      |                         |                          |                          |                       |                          |                        |                        |             |                            |
| Salaries:                          |                        |                     |                      |                         |                          |                          |                       |                          |                        |                        |             |                            |
| Regular Pay                        | 1,231,700              | 102,642             | 65,489               | 63.8%                   | 37,153                   | 1,598,900                | 133,242               | 78,712                   | 78,712                 | 59.1%                  | 54,530      | 13,223                     |
| Overtime                           | -                      | -                   | 103                  | 100.0%                  | (103)                    | -                        | -                     | 143                      | 143                    | 100.0%                 | (143)       | 40                         |
| All Other Salary Codes             |                        | -                   | 7,809                | 100.0%                  | (7,809)                  | -                        | -                     | (2,800)                  | (2,800)                | 100.0%                 | 2,800       | (10,609)                   |
| Total Salaries                     | 1,231,700              | 102,642             | 73,401               | 71.5%                   | 29,241                   | 1,598,900                | 133,242               | 76,055                   | 76,055                 | 57.1%                  | 57,187      | 2,654                      |
| Fringes                            | 347,300                | 28,942              | 26,948               | 93.1%                   | 1,994                    | 603,600                  | 50,300                | 31,135                   | 31,135                 | 61.9%                  | 19,165      | 4,187                      |
| Other Expenses:                    |                        |                     |                      |                         |                          |                          |                       |                          |                        |                        |             |                            |
| Utilities                          | 600                    | 50                  | 50                   | 100.0%                  | -                        | 600                      | 50                    | 50                       | 50                     | 100.0%                 | -           | -                          |
| Professional & Purchased Services  | 67,200                 | 5,600               | 3,623                | 64.7%                   | 1,977                    | 187,200                  | 15,600                | 155                      | 155                    | 1.0%                   | 15,445      | (3,468)                    |
| Travel, Tuition & Dues             | 38,100                 | 3,175               | 65                   | 2.0%                    | 3,110                    | 38,100                   | 3,175                 | (260)                    | (260)                  |                        | 3,435       | (325)                      |
| Communications                     | 82,800                 | 6,900               | 11,229               | 162.7%                  | (4,329)                  | 132,800                  | 11,067                | 10,514                   | 10,514                 | 95.0%                  | 553         | (715)                      |
| Repairs & Maintenance Services     | 137,900                | 11,492              | 7,100                | 61.8%                   | 4,392                    | 137,900                  | 11,492                | 16,392                   | 16,392                 | 142.6%                 | (4,900)     | 9,292                      |
| Internal Service Fees              | 677,400                | 56,450              | 53,183               | 94.2%                   | 3,267                    | 917,300                  | 76,442                | 78,632                   | 78,632                 | 102.9%                 | (2,190)     | 25,449                     |
| All Other Expenses                 | 77,300                 | 6,442               | 2,021                | 31.4%                   | 4,421                    | 106,000                  | 8,833                 | 3,936                    | 3,936                  | 44.6%                  | 4,897       | 1,915                      |
| Total Other Expenses               | 1,081,300              | 90,108              | 77,271               | 85.8%                   | 12,837                   | 1,519,900                | 126,658               | 109,419                  | 109,419                | 86.4%                  | 17,239      | 32,148                     |
| Transfers to Other Funds & Units   | 4,550,900              | 379,242             | 1,002,603            | 264.4%                  | (623,361)                | 4,588,500                | 382,375               | 1,000,000                | 1,000,000              | 261.5%                 | (617,625)   | (2,603)                    |
| TOTAL EXPENSES & TRANSFERS         | 7,211,200              | 600,933             | 1,180,223            | 196.4%                  | (579,290)                | 8,310,900                | 692,575               | 1,216,609                | 1,216,609              | 175.7%                 | (524,034)   | 36,386                     |
| REVENUES & TRANSFERS:              |                        |                     |                      |                         |                          |                          |                       |                          |                        |                        |             |                            |
| Charges, Commissions & Fees        |                        | -                   | -                    | 0.0%                    | -                        | -                        | -                     | -                        | -                      | 0.0%                   | -           |                            |
| Other Governments & Agencies:      |                        |                     |                      |                         |                          |                          |                       |                          |                        |                        |             |                            |
| Federal Direct                     | -                      | -                   | -                    | 0.0%                    | -                        | -                        | -                     | -                        | _                      | 0.0%                   | -           | -                          |
| Fed Through State Pass-Through     | -                      | -                   | -                    | 0.0%                    | -                        | -                        | -                     | -                        | -                      | 0.0%                   | -           | -                          |
| Fed Through Other Pass-Through     | -                      | -                   | -                    | 0.0%                    | -                        | -                        | -                     | =                        | -                      | 0.0%                   | -           | -                          |
| State Direct                       | -                      | -                   | -                    | 0.0%                    | -                        | -                        | -                     | -                        | -                      | 0.0%                   | -           | -                          |
| Other Government & Agencies        |                        | -                   | -                    | 0.0%                    |                          | -                        | -                     | -                        | -                      | 0.0%                   | -           |                            |
| Total Other Governments & Agencies |                        | -                   | -                    | 0.0%                    | -                        | -                        | -                     | -                        | -                      | 0.0%                   | -           |                            |
| Other Revenue:                     |                        |                     |                      |                         |                          |                          |                       |                          |                        |                        |             |                            |
| Property Taxes                     | _                      | _                   | -                    | 0.0%                    | -                        | -                        | -                     | -                        | _                      | 0.0%                   | -           | -                          |
| Local Option Sales Tax             | _                      | -                   | -                    | 0.0%                    | -                        | -                        | _                     | -                        | _                      | 0.0%                   | -           | -                          |
| Other Tax, Licences & Permits      | _                      | -                   | -                    | 0.0%                    | -                        | -                        | _                     | -                        | _                      | 0.0%                   | -           | -                          |
| Fines, Forfeits & Penalties        | -                      | -                   | -                    | 0.0%                    | -                        | -                        | -                     | -                        | _                      | 0.0%                   | -           | -                          |
| Compensation from Property         | -                      | -                   | -                    | 0.0%                    | -                        | -                        | -                     | -                        | -                      | 0.0%                   | -           | -                          |
| Miscellaneous Revenue              |                        | -                   | (80)                 | 100.0%                  | 80                       | -                        | -                     | 169                      | 169                    | 100.0%                 | (169)       | 249                        |
| Total Other Revenue                |                        | -                   | (80)                 | 100.0%                  | 80                       | -                        | -                     | 169                      | 169                    | 100.0%                 | (169)       | 249                        |
| Transfers From Other Funds & Units | 7,211,200              | 600,933             | 1,742,691            | 290.0%                  | (1,141,758)              | 8,310,900                | 692,575               | 1,998,451                | 1,998,451              | 288.6%                 | (1,305,876) | 255,760                    |
| TOTAL REVENUE & TRANSFERS          | 7,211,200              | 600,933             | 1,742,611            | 290.0%                  | (1,141,678)              | 8,310,900                | 692,575               | 1,998,620                | 1,998,620              | 288.6%                 | (1,306,045) | 256,009                    |

## Metro Action Commission MAC Headstart Grant

| Groups                             | Prior Annual<br>Budget | Prior YTD<br>Budget | Prior YTD<br>Actuals | Prior YTD<br>Variance % | Prior YTD<br>Variance \$ | Current Annual<br>Budget | Current YTD<br>Budget | Current Month<br>Actuals | Current YTD<br>Actuals |                  |                    | FY22-FY21<br>Act. Variance                   |
|------------------------------------|------------------------|---------------------|----------------------|-------------------------|--------------------------|--------------------------|-----------------------|--------------------------|------------------------|------------------|--------------------|--|
| EXPENSES & TRANSFERS:              |                        | <u> </u>            |                      |                         | •                        | <u> </u>                 | <u> </u>              |                          |                        |                  | ·                  |  |
| Salaries:                          |                        |                     |                      |                         |                          |                          |                       |                          |                        |                  |                    |  |
| Regular Pay                        | 11,442,500             | 953,542             | 531,006              | 55.7%                   | 422,536                  | 12,706,300               | 1,058,858             | 440,045                  | 440,045                | 41.6%            | 618,813            | (90,961)                                     |
| Overtime All Other Salary Codes    | -                      | -                   | 60<br>71,116         | 100.0%<br>100.0%        | (60)<br>(71,116)         | -                        | -                     | 219<br>222,365           | 219<br>222,365         | 100.0%<br>100.0% | (219)<br>(222,365) | 159<br>151,249                               |
| All Other Salary Codes             |                        |                     | 71,110               | 100.0 /6                | (71,110)                 | -                        | -                     | 222,303                  | 222,303                | 100.0 /6         | (222,303)          | 131,249                                      |
| Total Salaries                     | 11,442,500             | 953,542             | 602,182              | 63.2%                   | 351,360                  | 12,706,300               | 1,058,858             | 662,629                  | 662,629                | 62.6%            | 396,229            | 60,447                                       |
| Fringes                            | 4,290,600              | 357,550             | 270,759              | 75.7%                   | 86,791                   | 4,531,400                | 377,617               | 323,339                  | 323,339                | 85.6%            | 54,278             | 52,580                                       |
| Other Expenses:                    |                        |                     |                      |                         |                          |                          |                       |                          |                        |                  |                    |  |
| Utilities                          | 356,400                | 29,700              | 17,739               | 59.7%                   | 11,961                   | 361,100                  | 30,092                | 18,938                   | 18,938                 | 62.9%            | 11,154             | 1,199  |
| Professional & Purchased Services  | 358,100                | 29,842              | 155                  | 0.5%                    | 29,687                   | 369,700                  | 30,808                | (12,621)                 | (12,621)               | -41.0%           | 43,429             | (12,776)                                     |
| Travel, Tuition & Dues             | 134,000                | 11,167              | -                    | 0.0%                    | 11,167                   | 115,500                  | 9,625                 | 714                      | 714                    | 7.4%             | 8,911              | 714  |
| Communications                     | 135,400                | 11,283              | 8,402                | 74.5%                   | 2,881                    | 110,400                  | 9,200                 | 8,063                    | 8,063                  | 87.6%            | 1,137              | (339)  |
| Repairs & Maintenance Services     | 631,200                | 52,600              | 42,628               | 81.0%                   | 9,972                    | 464,200                  | 38,683                | 32,182                   | 32,182                 | 83.2%            | 6,501              | (10,446)                                     |
| Internal Service Fees              | 262,300                | 21,858              | 21,858               | 100.0%                  | 0                        | 159,800                  | 13,317                | 13,317                   | 13,317                 | 100.0%           | (0)                | (8,541)                                      |
| All Other Expenses                 | 1,711,600              | 142,633             | 76,421               | 53.6%                   | 66,212                   | 1,033,800                | 86,150                | 74,951                   | 74,951                 | 87.0%            | 11,199             | (1,470)                                      |
| Total Other Expenses               | 3,589,000              | 299,083             | 167,203              | 55.9%                   | 131,880                  | 2,614,500                | 217,875               | 135,544                  | 135,544                | 62.2%            | 82,331             | (31,659)                                     |
| Transfers to Other Funds & Units   | 707,800                | 58,983              | 151,445              | 256.8%                  | (92,462)                 | 633,300                  | 52,775                | 150,870                  | 150,870                | 285.9%           | (98,095)           | (575)  |
| TOTAL EXPENSES & TRANSFERS         | 20,029,900             | 1,669,158           | 1,191,589            | 71.4%                   | 477,569                  | 20,485,500               | 1,707,125             | 1,272,382                | 1,272,382              | 74.5%            | 434,743            | 80,793                                       |
| REVENUES & TRANSFERS:              |                        |                     |                      |                         |                          |                          |                       |                          |                        |                  |                    |  |
|                                    |                        |                     |                      |                         |                          |                          |                       |                          |                        |                  |                    |  |
| Charges, Commissions & Fees        |                        | -                   | -                    | 0.0%                    | -                        | -                        | -                     | -                        | -                      | 0.0%             | -                  | <u>-</u>                                     |
| Other Governments & Agencies:      |                        |                     |                      |                         |                          |                          |                       |                          |                        |                  |                    |  |
| Federal Direct                     | 14,060,300             | 1,171,692           | 191,590              | 16.4%                   | 980,102                  | 15,069,500               | 1,255,792             | 244,138                  | 244,138                | 19.4%            | 1,011,654          | 52,548                                       |
| Fed Through State Pass-Through     | 1,305,000              | 108,750             | -                    | 0.0%                    | 108,750                  | -                        | -                     | -                        | -                      | 0.0%             | -                  | -  |
| Fed Through Other Pass-Through     | _                      | -                   | -                    | 0.0%                    | -                        | -                        | -                     | -                        | -                      | 0.0%             | -                  | -  |
| State Direct                       | -                      | -                   | -                    | 0.0%                    | -                        | -                        | -                     | -                        | -                      | 0.0%             | -                  | -  |
| Other Government & Agencies        |                        | -                   | -                    | 0.0%                    | -                        | -                        | -                     | -                        | -                      | 0.0%             | -                  |  |
| Total Other Governments & Agencies | 15,365,300             | 1,280,442           | 191,590              | 15.0%                   | 1,088,852                | 15,069,500               | 1,255,792             | 244,138                  | 244,138                | 19.4%            | 1,011,654          | 52,548                                       |
| Other Revenue:                     |                        |                     |                      |                         |                          |                          |                       |                          |                        |                  |                    |  |
| Property Taxes                     | _                      | _                   | _                    | 0.0%                    | -                        | _                        | _                     | -                        | _                      | 0.0%             | _                  | -  |
| Local Option Sales Tax             | _                      | _                   | _                    | 0.0%                    | -                        | _                        | _                     | -                        | _                      | 0.0%             | _                  | -  |
| Other Tax, Licences & Permits      | -                      | -                   | _                    | 0.0%                    | -                        | _                        | _                     | -                        | _                      | 0.0%             | _                  | -  |
| Fines, Forfeits & Penalties        | _                      | -                   | -                    | 0.0%                    | -                        | -                        | -                     | -                        | -                      | 0.0%             | _                  | -  |
| Compensation from Property         | -                      | -                   | -                    | 0.0%                    | -                        | -                        | -                     | 17                       | 17                     | 100.0%           | (17)               | 17   |
| Miscellaneous Revenue              |                        | -                   | -                    | 0.0%                    | -                        | -                        | -                     | -                        | -                      | 0.0%             |                    | <u>-                                    </u> |
| Total Other Revenue                |                        | -                   | -                    | 0.0%                    | -                        | -                        | -                     | 17                       | 17                     | 100.0%           | (17)               | 17   |
| Transfers From Other Funds & Units | 4,664,600              | 388,717             | 1,000,000            | 257.3%                  | (611,283)                | 5,416,000                | 451,333               | 1,000,000                | 1,000,000              | 221.6%           | (548,667)          |  |
| TOTAL REVENUE & TRANSFERS          | 20,029,900             | 1,669,158           | 1,191,590            | 71.4%                   | 477,568                  | 20,485,500               | 1,707,125             | 1,244,155                | 1,244,155              | 72.9%            | 462,970            | 52,565                                       |

## Metro Action Commission MAC CSBG Grant

| Groups   | Prior Annual<br>Budget | Prior YTD<br>Budget | Prior YTD<br>Actuals | Prior YTD<br>Variance % | Prior YTD<br>Variance \$ | Current Annual<br>Budget | Current YTD<br>Budget | Current Month<br>Actuals | Current YTD<br>Actuals | Current YTD Variance % |         | FY22-FY21<br>Act. Variance |
|--|------------------------|---------------------|----------------------|-------------------------|--------------------------|--------------------------|-----------------------|--------------------------|------------------------|------------------------|---------|----------------------------|
| EXPENSES & TRANSFERS:                                  |                        |                     |                      |                         |                          |                          |                       |                          |                        |                        |         | _                          |
| Salaries:  |                        |                     |                      |                         |                          |                          |                       |                          |                        |                        |         |                            |
| Regular Pay<br>Overtime                                | 849,000                | 70,750              | 44,812<br>241        | 63.3%<br>100.0%         | 25,938<br>(241)          | 987,100                  | 82,258                | 38,530                   | 38,530                 | 46.8%<br>0.0%          |         | (6,282)                    |
| All Other Salary Codes                                 | 93,500                 | -<br>7,792          | (2,010)              | -25.8%                  | 9,802                    | -                        | -                     | (886)                    | (886)                  | 100.0%                 |         | (241)<br>1,124             |
| Total Salaries   | 942,500                | 78,542              | 43,043               | 54.8%                   | 35,499                   | 987,100                  | 82,258                | 37,644                   | 37,644                 | 45.8%                  | 44,614  | (5,399)                    |
| i otai Saidries  | 942,500                | 70,342              | 43,043               | 34.0 /0                 | 35,433                   | 967,100                  | 02,230                | 37,044                   | 37,044                 | 45.0 //                | 44,614  | (5,599)                    |
| Fringes  | 370,800                | 30,900              | 19,803               | 64.1%                   | 11,097                   | 374,000                  | 31,167                | 20,436                   | 20,436                 | 65.6%                  | 10,731  | 633                        |
| Other Expenses: Utilities                              | <u>-</u>               | _                   | -                    | 0.0%                    | -                        | -                        | -                     | _                        | _                      | 0.0%                   | _       | _                          |
| Professional & Purchased Services                      | 1,698,553              | 141,546             | 51,188               | 36.2%                   | 90,358                   | 1,121,400                | 93,450                | 35,990                   | 35,990                 | 38.5%                  | 57,460  | (15,198)                   |
| Travel, Tuition & Dues                                 | 17,800                 | 1,483               | (4)                  | -0.3%                   | 1,487                    | 17,500                   | 1,458                 | -                        | -                      | 0.0%                   |         | 4                          |
| Communications Repairs & Maintenance Services          | 12,500                 | 1,042               | 15<br>-              | 1.4%<br>0.0%            | 1,027                    | 7,500                    | 625                   | 15                       | 15                     | 2.4%<br>0.0%           |         | -                          |
| Internal Service Fees                                  | -<br>-                 | -                   | -                    | 0.0%                    | -<br>-                   | -<br>-                   | -<br>-                | -                        | -                      | 0.0%                   | -       | -                          |
| All Other Expenses                                     | 45,100                 | 3,758               | 373                  | 9.9%                    | 3,385                    | 42,300                   | 3,525                 | 3,144                    | 3,144                  | 89.2%                  | 381     | 2,771                      |
| Total Other Expenses                                   | 1,773,953              | 147,829             | 51,572               | 34.9%                   | 96,257                   | 1,188,700                | 99,058                | 39,149                   | 39,149                 | 39.5%                  | 59,909  | (12,423)                   |
| Transfers to Other Funds & Units                       | 483,041                | 40,253              | 14,899               | 37.0%                   | 25,354                   | 457,100                  | 38,092                | 14,679                   | 14,679                 | 38.5%                  | 23,413  | (220)                      |
| <b>TOTAL EXPENSES &amp; TRANSFERS</b>                  | 3,570,294              | 297,525             | 129,317              | 43.5%                   | 168,208                  | 3,006,900                | 250,575               | 111,908                  | 111,908                | 44.7%                  | 138,667 | (17,409)                   |
| REVENUES & TRANSFERS:                                  |                        |                     |                      |                         |                          |                          |                       |                          |                        |                        |         |                            |
| Charges, Commissions & Fees                            |                        | -                   | -                    | 0.0%                    | -                        | -                        | -                     | -                        | -                      | 0.0%                   | -       |                            |
| Other Governments & Agencies:                          |                        |                     |                      |                         |                          |                          |                       |                          |                        |                        |         |                            |
| Federal Direct   | <u>-</u>               | <del>-</del>        | <del>.</del>         | 0.0%                    | -                        | <u>-</u>                 | <del>-</del>          | <u>-</u>                 | <del>-</del>           | 0.0%                   |         | -                          |
| Fed Through State Pass-Through                         | 3,557,294              | 296,441             | 127,275              | 42.9%                   | 169,166                  | 2,959,300                | 246,608               | 110,734                  | 110,734                | 44.9%                  |         | (16,541)                   |
| Fed Through Other Pass-Through<br>State Direct         | -                      | -                   | -                    | 0.0%<br>0.0%            | -                        | -                        | -                     | -                        | -                      | 0.0%<br>0.0%           |         | -                          |
| Other Government & Agencies                            |                        | -                   | -                    | 0.0%                    | -                        |                          | -                     | _                        | -                      | 0.0%                   |         |                            |
| Total Other Governments & Agencies                     | 3,557,294              | 296,441             | 127,275              | 42.9%                   | 169,166                  | 2,959,300                | 246,608               | 110,734                  | 110,734                | 44.9%                  | 135,874 | (16,541)                   |
| Other Revenue:   |                        |                     |                      |                         |                          |                          |                       |                          |                        |                        |         |                            |
| Property Taxes   | -                      | -                   | -                    | 0.0%                    | -                        | -                        | -                     | -                        | -                      | 0.0%                   | -       | -                          |
| Local Option Sales Tax                                 | -                      | -                   | -                    | 0.0%                    | -                        | -                        | -                     | -                        | -                      | 0.0%                   |         | -                          |
| Other Tax, Licences & Permits                          | -                      | -                   | -                    | 0.0%                    | -                        | -                        | -                     | -                        | -                      | 0.0%                   |         | -                          |
| Fines, Forfeits & Penalties Compensation from Property | -                      | -                   | -                    | 0.0%                    | -                        | -                        | -                     | -                        | -                      | 0.0%                   |         | -                          |
| Miscellaneous Revenue                                  |                        | <u> </u>            | <u> </u>             | 0.0%<br>0.0%            | <u> </u>                 |                          |                       |                          | <u> </u>               | 0.0%<br>0.0%           |         | <u> </u>                   |
| Total Other Revenue                                    | _                      | -                   | -                    | 0.0%                    | -                        | -                        | -                     | -                        | -                      | 0.0%                   | -       | -                          |
| Transfers From Other Funds & Units                     | 13,000                 | 1,083               | 2,042                | 188.5%                  | (959)                    | 47,600                   | 3,967                 | _                        | _                      | 0.0%                   | 3,967   | (2,042)                    |
| TOTAL REVENUE & TRANSFERS                              | 3,570,294              | 297,525             | 129,317              | 43.5%                   | 168,208                  | 3,006,900                | 250,575               | 110,734                  | 110,734                | 44.2%                  | 139,841 | (18,583)                   |

# Metro Action Commission MAC Summer Food Program

| Groups   | Prior Annual<br>Budget | Prior YTD<br>Budget | Prior YTD<br>Actuals | Prior YTD<br>Variance % | Prior YTD<br>Variance \$ | Current Annual<br>Budget | Current YTD<br>Budget | Current Month<br>Actuals | Current YTD<br>Actuals | Current YTD Variance % |          | FY22-FY21<br>Act. Variance |
|--|------------------------|---------------------|----------------------|-------------------------|--------------------------|--------------------------|-----------------------|--------------------------|------------------------|------------------------|----------|----------------------------|
| EXPENSES & TRANSFERS:                                |                        |                     |                      |                         |                          |                          |                       |                          |                        |                        |          |                            |
| Salaries:  |                        |                     |                      |                         |                          |                          |                       |                          |                        |                        |          |                            |
| Regular Pay  | 156,800                | 13,067              | 45,354               | 347.1%                  | (32,287)                 | 165,000                  | 13,750                | 47,304                   | 47,304                 | 344.0%                 | (33,554) | 1,950                      |
| Overtime   | <del>-</del>           | <del>-</del>        | 228                  | 100.0%                  | (228)                    | -                        | -                     | 985                      | 985                    | 100.0%                 |          |                            |
| All Other Salary Codes                               | 8,200                  | 683                 | 5,065                | 741.2%                  | (4,382)                  |                          |                       | (1,520)                  | (1,520)                | 100.0%                 | 1,520    | (6,585)                    |
| Total Salaries                                       | 165,000                | 13,750              | 50,647               | 368.3%                  | (36,897)                 | 165,000                  | 13,750                | 46,769                   | 46,769                 | 340.1%                 | (33,019) | (3,878)                    |
| Fringes  | 43,700                 | 3,642               | 17,211               | 472.6%                  | (13,569)                 | 43,000                   | 3,583                 | 9,337                    | 9,337                  | 260.6%                 | (5,754)  | (7,874)                    |
| Other Expenses:                                      |                        |                     |                      |                         |                          |                          |                       |                          |                        |                        |          |                            |
| Utilities  | -                      | -                   | -                    | 0.0%                    | -                        | -                        | -                     | -                        | -                      | 0.0%                   |          | -                          |
| Professional & Purchased Services                    | 2,600                  | 217                 | (283)                |                         | 500                      | 2,600                    | 217                   | (112)                    | (112)                  | -51.7%                 |          | 171                        |
| Travel, Tuition & Dues                               | 3,600                  | 300                 | -                    | 0.0%                    | 300                      | 3,600                    | 300                   | 148                      | 148                    | 49.3%                  |          | 148                        |
| Communications                                       | 3,100                  | 258                 | 170                  | 65.8%                   | 88                       | 3,100                    | 258                   | 480                      | 480                    | 185.8%                 |          | 310                        |
| Repairs & Maintenance Services Internal Service Fees | 5,000                  | 417                 | =                    | 0.0%<br>0.0%            | 417                      | 5,000                    | 417                   | -                        | -                      | 0.0%<br>0.0%           |          | -                          |
| All Other Expenses                                   | 512,700                | -<br>42,725         | 66,595               | 155.9%                  | (23,870)                 | 1,502,000                | -<br>125,167          | 104,086                  | 104,086                | 83.2%                  |          | 37,491                     |
| ·  | ,                      | ·                   |                      |                         |                          |                          |                       |                          | •                      |                        | •        |                            |
| Total Other Expenses                                 | 527,000                | 43,917              | 66,482               | 151.4%                  | (22,565)                 | 1,516,300                | 126,358               | 104,602                  | 104,602                | 82.8%                  | 21,756   | 38,120                     |
| Transfers to Other Funds & Units                     | 15,000                 | 1,250               | 7,500                | 600.0%                  | (6,250)                  | 15,000                   | 1,250                 | 7,500                    | 7,500                  | 600.0%                 | (6,250)  |                            |
| TOTAL EXPENSES & TRANSFERS                           | 750,700                | 62,558              | 141,840              | 226.7%                  | (79,282)                 | 1,739,300                | 144,942               | 168,208                  | 168,208                | 116.1%                 | (23,266) | 26,368                     |
| REVENUES & TRANSFERS:                                |                        |                     |                      |                         |                          |                          |                       |                          |                        |                        |          |                            |
| Charges, Commissions & Fees                          |                        |                     |                      | 0.0%                    |                          |                          |                       |                          |                        | 0.0%                   |          | <u> </u>                   |
| Other Governments & Agencies:                        |                        |                     |                      |                         |                          |                          |                       |                          |                        |                        |          |                            |
| Federal Direct                                       | _                      | _                   | _                    | 0.0%                    | _                        | _                        | _                     | _                        | _                      | 0.0%                   | _        | _                          |
| Fed Through State Pass-Through                       | 750,000                | 62,500              | 198,773              | 318.0%                  | (136,273)                | 1,000,000                | 83,333                | 180,559                  | 180,559                | 216.7%                 |          | (18,214)                   |
| Fed Through Other Pass-Through                       | ,<br>-                 | ,<br>-              | , <u>-</u>           | 0.0%                    | -                        | , , , <u>-</u>           | , <u>-</u>            | ,<br>-                   | , <u> </u>             | 0.0%                   |          | -                          |
| State Direct   | -                      | -                   | -                    | 0.0%                    | -                        | -                        | -                     | -                        | -                      | 0.0%                   | -        | -                          |
| Other Government & Agencies                          |                        | -                   | -                    | 0.0%                    | -                        | -                        | -                     | -                        | -                      | 0.0%                   | -        |                            |
| Total Other Governments & Agencies                   | 750,000                | 62,500              | 198,773              | 318.0%                  | (136,273)                | 1,000,000                | 83,333                | 180,559                  | 180,559                | 216.7%                 | (97,226) | (18,214)                   |
| Other Revenue:                                       |                        |                     |                      |                         |                          |                          |                       |                          |                        |                        |          |                            |
| Property Taxes                                       | -                      | -                   | -                    | 0.0%                    | -                        | -                        | -                     | -                        | -                      | 0.0%                   | -        | -                          |
| Local Option Sales Tax                               | -                      | -                   | -                    | 0.0%                    | -                        | -                        | -                     | -                        | -                      | 0.0%                   | -        | -                          |
| Other Tax, Licences & Permits                        | -                      | -                   | -                    | 0.0%                    | -                        | -                        | -                     | -                        | -                      | 0.0%                   |          | -                          |
| Fines, Forfeits & Penalties                          | -                      | -                   | -                    | 0.0%                    | -                        | -                        | -                     | -                        | -                      | 0.0%                   |          | -                          |
| Compensation from Property                           | -                      | -                   | <del>-</del>         | 0.0%                    | <del>-</del>             | -                        | -                     | -                        |                        | 0.0%                   |          | <del>-</del>               |
| Miscellaneous Revenue                                |                        |                     | 141                  | 100.0%                  | (141)                    |                          |                       | 38                       | 38                     | 100.0%                 | (38)     | (103)                      |
| Total Other Revenue                                  |                        | -                   | 141                  | 100.0%                  | (141)                    | -                        | -                     | 38                       | 38                     | 100.0%                 | (38)     | (103)                      |
| Transfers From Other Funds & Units                   | 700                    | 58                  |                      | 0.0%                    | 58                       | -                        |                       | -                        |                        | 0.0%                   | -        |                            |
| TOTAL REVENUE & TRANSFERS                            | 750,700                | 62,558              | 198,914              | 318.0%                  | (136,356)                | 1,000,000                | 83,333                | 180,597                  | 180,597                | 216.7%                 | (97,264) | (18,317)                   |

## Metro Action Commission MAC CACFP

| Groups   | Prior Annual<br>Budget | Prior YTD<br>Budget | Prior YTD<br>Actuals | Prior YTD<br>Variance % | Prior YTD<br>Variance \$ | Current Annual<br>Budget | Current YTD<br>Budget | Current Month<br>Actuals | Current YTD<br>Actuals | Current YTD Variance % |         | FY22-FY21<br>Act. Variance |
|--|------------------------|---------------------|----------------------|-------------------------|--------------------------|--------------------------|-----------------------|--------------------------|------------------------|------------------------|---------|----------------------------|
| EXPENSES & TRANSFERS:                            |                        | <u> </u>            |                      |                         |                          |                          |                       |                          |                        |                        |         |                            |
| Salaries:  |                        |                     |                      |                         |                          |                          |                       |                          |                        |                        |         |                            |
| Regular Pay                                      | 225,300                | 18,775              | 3,561                | 19.0%                   | 15,214                   | 286,300                  | 23,858                | 3,834                    | 3,834                  | 16.1%                  |         | 273                        |
| Overtime<br>All Other Salary Codes               | -<br>36,200            | -<br>3,017          | (9)<br>(2,218)       | 100.0%<br>-73.5%        | 9<br>5,235               | -                        | -                     | (3,603)                  | (3,603)                | 0.0%                   |         | 9 (4.385)                  |
| All Other Salary Codes                           | 30,200                 | 3,017               | (2,210)              | -73.570                 | 3,233                    | -                        | -                     | (3,003)                  | (3,003)                | 100.0%                 | 3,003   | (1,385)                    |
| Total Salaries                                   | 261,500                | 21,792              | 1,334                | 6.1%                    | 20,458                   | 286,300                  | 23,858                | 231                      | 231                    | 1.0%                   | 23,627  | (1,103)                    |
| Fringes  | 79,500                 | 6,625               | 1,006                | 15.2%                   | 5,619                    | 80,900                   | 6,742                 | 897                      | 897                    | 13.3%                  | 5,845   | (109)                      |
| Other Expenses:                                  |                        |                     |                      |                         |                          |                          |                       |                          |                        |                        |         |                            |
| Utilities  | <del>-</del>           | <del>-</del>        | <del>-</del>         | 0.0%                    | -                        | -                        | <del>-</del>          | -                        | -                      | 0.0%                   |         | _                          |
| Professional & Purchased Services                | 2,900                  | 242                 | 177                  | 73.2%<br>0.0%           | 65                       | 2,900                    | 242                   | (44)                     | (44)                   | -18.2%                 |         | (221)                      |
| Travel, Tuition & Dues Communications            | -                      | -<br>-              | -                    | 0.0%                    | -                        | -                        | -                     | -                        | -                      | 0.0%<br>0.0%           |         | -                          |
| Repairs & Maintenance Services                   | 1,500                  | 125                 | -                    | 0.0%                    | 125                      | 1,300                    | 108                   | -                        | -                      | 0.0%                   |         | -                          |
| Internal Service Fees                            | -                      | -                   | -                    | 0.0%                    | -                        | -                        | -                     | -                        | -                      | 0.0%                   |         | -                          |
| All Other Expenses                               | 775,000                | 64,583              | (66,477)             | -102.9%                 | 131,060                  | 1,208,700                | 100,725               | (16,515)                 | (16,515)               | -16.4%                 | 117,240 | 49,962                     |
| Total Other Expenses                             | 779,400                | 64,950              | (66,300)             | -102.1%                 | 131,250                  | 1,212,900                | 101,075               | (16,559)                 | (16,559)               | -16.4%                 | 117,634 | 49,741                     |
| Transfers to Other Funds & Units                 | 100,000                | 8,333               | -                    | 0.0%                    | 8,333                    | 100,000                  | 8,333                 | (2,213)                  | (2,213)                | -26.6%                 | 10,546  | (2,213)                    |
| TOTAL EXPENSES & TRANSFERS                       | 1,220,400              | 101,700             | (63,960)             | -62.9%                  | 165,660                  | 1,680,100                | 140,008               | (17,644)                 | (17,644)               | -12.6%                 | 157,652 | 46,316                     |
|  |                        |                     |                      |                         |                          |                          |                       |                          |                        |                        |         | _                          |
| REVENUES & TRANSFERS:                            |                        |                     |                      |                         |                          |                          |                       |                          |                        |                        |         |                            |
| Charges, Commissions & Fees                      |                        |                     |                      | 0.0%                    |                          | -                        | -                     | -                        | -                      | 0.0%                   |         |                            |
| Other Governments & Agencies:                    |                        |                     |                      |                         |                          |                          |                       |                          |                        |                        |         |                            |
| Federal Direct                                   | -                      | -                   | -                    | 0.0%                    | -                        | -                        | -                     | -                        | -                      | 0.0%                   |         | -                          |
| Fed Through Other Page Through                   | 1,191,600              | 99,300              | -                    | 0.0%<br>0.0%            | 99,300                   | 1,191,600                | 99,300                | 3,832                    | 3,832                  | 3.9%<br>0.0%           |         | 3,832                      |
| Fed Through Other Pass-Through<br>State Direct   | -<br>-                 | -                   | -                    | 0.0%                    | -<br>-                   | -<br>-                   | -                     | -<br>-                   | -                      | 0.0%                   |         | -                          |
| Other Government & Agencies                      |                        | -                   | -                    | 0.0%                    | -                        | -                        | -                     | -                        | -                      | 0.0%                   |         |                            |
| Total Other Governments & Agencies               | 1,191,600              | 99,300              | -                    | 0.0%                    | 99,300                   | 1,191,600                | 99,300                | 3,832                    | 3,832                  | 3.9%                   | 95,468  | 3,832                      |
| Other Revenue:                                   |                        |                     |                      |                         |                          |                          |                       |                          |                        |                        |         |                            |
| Property Taxes                                   | -                      | _                   | -                    | 0.0%                    | -                        | -                        | -                     | -                        | -                      | 0.0%                   | _       | _                          |
| Local Option Sales Tax                           | -                      | -                   | -                    | 0.0%                    | -                        | -                        | -                     | -                        | -                      | 0.0%                   | -       | -                          |
| Other Tax, Licences & Permits                    | -                      | -                   | -                    | 0.0%                    | -                        | -                        | -                     | -                        | -                      | 0.0%                   |         | -                          |
| Fines, Forfeits & Penalties                      | -                      | -                   | -                    | 0.0%                    | -                        | -                        | -                     | -                        | -                      | 0.0%                   |         | -                          |
| Compensation from Property Miscellaneous Revenue | -<br>-                 | -<br>-              | -<br>97              | 0.0%<br>100.0%          | (97)                     | -<br>-                   | -<br>-                | 30                       | 30                     | 0.0%<br>100.0%         |         | (67)                       |
|  |                        |                     |                      |                         |                          |                          |                       |                          |                        |                        |         | <u> </u>                   |
| Total Other Revenue                              |                        | -                   | 97                   | 100.0%                  | (97)                     | _                        | -                     | 30                       | 30                     | 100.0%                 | (30)    | (67)                       |
| Transfers From Other Funds & Units               | 28,800                 | 2,400               | -                    | 0.0%                    | 2,400                    | 52,700                   | 4,392                 | -                        | -                      | 0.0%                   | 4,392   |                            |
| TOTAL REVENUE & TRANSFERS                        | 1,220,400              | 101,700             | 97                   | 0.1%                    | 101,603                  | 1,244,300                | 103,692               | 3,862                    | 3,862                  | 3.7%                   | 99,830  | 3,765                      |

# Metro Action Commission MAC BF/AF Care Program

| Groups   | Prior Annual<br>Budget | Prior YTD<br>Budget | Prior YTD<br>Actuals | Prior YTD<br>Variance % | Prior YTD<br>Variance \$ | Current Annual<br>Budget | Current YTD<br>Budget | Current Month<br>Actuals | Current YTD<br>Actuals |                |        | FY22-FY21<br>Act. Variance |
|--|------------------------|---------------------|----------------------|-------------------------|--------------------------|--------------------------|-----------------------|--------------------------|------------------------|----------------|--------|----------------------------|
| EXPENSES & TRANSFERS:                            |                        |                     |                      |                         |                          |                          |                       |                          |                        |                |        |                            |
| Salaries:  |                        |                     |                      |                         |                          |                          |                       |                          |                        |                |        |                            |
| Regular Pay                                      | 169,500                | 14,125              | 5,181                | 36.7%                   | 8,944                    | 390,800                  | 32,567                | 6,551                    | 6,551                  | 20.1%          |        | 1,370                      |
| Overtime<br>All Other Salary Codes               | -<br>2,500             | 208                 | 890                  | 0.0%<br>427.2%          | (682)                    | -                        | -                     | (892)                    | (892)                  | 0.0%<br>100.0% |        | -<br>(1,782)               |
| -  |                        | 200                 | 000                  | 721.270                 | (002)                    |                          |                       | (032)                    | (002)                  | 100.070        | 002    | (1,702)                    |
| Total Salaries                                   | 172,000                | 14,333              | 6,071                | 42.4%                   | 8,262                    | 390,800                  | 32,567                | 5,659                    | 5,659                  | 17.4%          | 26,908 | (412)                      |
| Fringes  | 24,200                 | 2,017               | 869                  | 43.1%                   | 1,148                    | 47,000                   | 3,917                 | 2,299                    | 2,299                  | 58.7%          | 1,618  | 1,430                      |
| Other Expenses:                                  |                        |                     |                      |                         |                          |                          |                       |                          |                        |                |        |                            |
| Utilities  | -                      | -                   | -                    | 0.0%                    | -                        | -                        | -                     | -                        | -                      | 0.0%           |        | -                          |
| Professional & Purchased Services                | 169,500                | 14,125              | 15,000               | 106.2%                  | (875)                    | 708,800                  | 59,067                | (13,380)                 | (13,380)               |                |        | (28,380)                   |
| Travel, Tuition & Dues Communications            | -                      | -                   | -                    | 0.0%<br>0.0%            | -                        |                          | -                     | -                        | -                      | 0.0%<br>0.0%   |        | -                          |
| Repairs & Maintenance Services                   | 100,000                | 8,333               | -                    | 0.0%                    | 8,333                    | -                        | -                     | -                        | -                      | 0.0%           |        | -                          |
| Internal Service Fees                            | -                      | -                   | -                    | 0.0%                    | -                        | -                        | -                     | -                        | -                      | 0.0%           |        | -                          |
| All Other Expenses                               | 135,800                | 11,317              | 35,350               | 312.4%                  | (24,033)                 | 18,700                   | 1,558                 | 2,700                    | 2,700                  | 173.3%         | (1,142 | ) (32,650)                 |
| Total Other Expenses                             | 405,300                | 33,775              | 50,350               | 149.1%                  | (16,575)                 | 727,500                  | 60,625                | (10,680)                 | (10,680)               | -17.6%         | 71,305 | (61,030)                   |
| Transfers to Other Funds & Units                 | 309,500                | 25,792              | 3,448                | 13.4%                   | 22,344                   | -                        | -                     | -                        | -                      | 0.0%           | -      | (3,448)                    |
| TOTAL EXPENSES & TRANSFERS                       | 911,000                | 75,917              | 60,738               | 80.0%                   | 15,179                   | 1,165,300                | 97,108                | (2,722)                  | (2,722)                | -2.8%          | 99,830 | (63,460)                   |
|  |                        |                     |                      |                         |                          |                          |                       |                          |                        |                |        |                            |
| REVENUES & TRANSFERS:                            |                        |                     |                      |                         |                          |                          |                       |                          |                        |                |        |                            |
| Charges, Commissions & Fees                      | 201,800                | 16,817              | _                    | 0.0%                    | 16,817                   | 350,000                  | 29,167                | -                        | -                      | 0.0%           | 29,167 |                            |
| Other Governments & Agencies:                    |                        |                     |                      |                         |                          |                          |                       |                          |                        |                |        |                            |
| Federal Direct                                   | -                      | -                   | -                    | 0.0%                    | -                        | -                        | -                     | -                        | -                      | 0.0%           |        | -                          |
| Fed Through State Pass-Through                   | 135,000                | 11,250              | -                    | 0.0%                    | 11,250                   | 350,000                  | 29,167                | -                        | -                      | 0.0%           | ,      | -                          |
| Fed Through Other Pass-Through<br>State Direct   | -                      | -                   | -                    | 0.0%<br>0.0%            | -                        | -                        | -                     | -                        | -                      | 0.0%<br>0.0%   |        | -                          |
| Other Government & Agencies                      | -                      | -                   | -                    | 0.0%                    | -                        | -                        | -                     | -                        | -                      | 0.0%           |        | -                          |
| Total Other Governments & Agencies               | 135,000                | 11,250              | _                    | 0.0%                    | 11,250                   | 350,000                  | 29,167                | _                        | _                      | 0.0%           | 29,167 | <u>-</u>                   |
|  |                        | ,                   |                      |                         | •                        | ,                        | ,                     |                          |                        |                | •      |                            |
| Other Revenue: Property Taxes                    | _                      | _                   | _                    | 0.0%                    | _                        | _                        | _                     | _                        | _                      | 0.0%           | _      | _                          |
| Local Option Sales Tax                           | _                      | -                   | _                    | 0.0%                    | -<br>-                   | _                        | -<br>-                | _                        | _                      | 0.0%           |        | -<br>-                     |
| Other Tax, Licences & Permits                    | -                      | -                   | _                    | 0.0%                    | -                        | -                        | -                     | -                        | -                      | 0.0%           | -      | -                          |
| Fines, Forfeits & Penalties                      | -                      | -                   | -                    | 0.0%                    | -                        | -                        | -                     | -                        | -                      | 0.0%           |        | -                          |
| Compensation from Property Miscellaneous Revenue | -                      | -                   | -<br>159             | 0.0%<br>100.0%          | -<br>(159)               | -                        | -                     | 32                       | -<br>32                | 0.0%<br>100.0% |        | -<br>) (127)               |
| Miscellaneous Revenue                            |                        |                     | 159                  | 100.0%                  | (159)                    | <u>-</u>                 | <del>-</del>          | 32                       | 32                     | 100.0%         | (32    | ) (127)                    |
| Total Other Revenue                              |                        | -                   | 159                  | 100.0%                  | (159)                    | -                        | -                     | 32                       | 32                     | 100.0%         | (32)   | (127)                      |
| Transfers From Other Funds & Units               | 2,000                  | 167                 | -                    | 0.0%                    | 167                      | 88,500                   | 7,375                 | -                        | -                      | 0.0%           | 7,375  |                            |
| TOTAL REVENUE & TRANSFERS                        | 338,800                | 28,233              | 159                  | 0.6%                    | 28,074                   | 788,500                  | 65,708                | 32                       | 32                     | 0.0%           | 65,676 | (127)                      |

# Metro Action Commission MAC ComSrv Poverty Summit

| Groups   | Prior Annual<br>Budget | Prior YTD<br>Budget | Prior YTD<br>Actuals | Prior YTD<br>Variance % | Prior YTD<br>Variance \$ | Current Annual<br>Budget | Current YTD<br>Budget | Current Month<br>Actuals | Current YTD<br>Actuals |                | Current YTD Variance \$ |             |
|--|------------------------|---------------------|----------------------|-------------------------|--------------------------|--------------------------|-----------------------|--------------------------|------------------------|----------------|-------------------------|-------------|
| EXPENSES & TRANSFERS:                                    |                        |                     |                      |                         |                          |                          |                       |                          |                        |                | ,                       |             |
| Salaries:  |                        |                     |                      |                         |                          |                          |                       |                          |                        |                |                         |             |
| Regular Pay  | -                      | -                   | -                    | 0.0%                    | -                        | -                        | -                     | -                        | -                      | 0.0%           |                         | -           |
| Overtime   | -                      | -                   | -                    | 0.0%<br>0.0%            | -                        | -                        | -                     | -                        | -                      | 0.0%           |                         | -           |
| All Other Salary Codes                                   |                        | -                   | -                    | 0.0%                    | -                        |                          | <del>-</del>          | <u> </u>                 | -                      | 0.0%           | <del>-</del>            | <del></del> |
| Total Salaries   |                        | -                   | -                    | 0.0%                    | -                        | -                        | -                     | -                        | -                      | 0.0%           | -                       | -           |
| Fringes  |                        | -                   | -                    | 0.0%                    | -                        | -                        | -                     | -                        | -                      | 0.0%           | -                       |             |
| Other Expenses:  |                        |                     |                      |                         |                          |                          |                       |                          |                        |                |                         |             |
| Utilities  | -                      | -                   | -                    | 0.0%                    | - (0.750)                | -                        | -                     | -                        | -                      | 0.0%           |                         | - (5.000)   |
| Professional & Purchased Services Travel, Tuition & Dues | 22,600                 | 1,883               | 5,633                | 299.1%<br>0.0%          | (3,750)                  |                          | 1,883                 | -                        | -                      | 0.0%<br>0.0%   |                         | (5,633)     |
| Communications   | <u>-</u>               | <del>-</del><br>-   | -                    | 0.0%                    | -                        | -                        | -                     | -                        | -                      | 0.0%           | -<br>-                  | -           |
| Repairs & Maintenance Services                           | <u>-</u>               | <u>-</u>            | <u>-</u>             | 0.0%                    | <u>-</u>                 | -<br>-                   | -<br>-                | -<br>-                   | <u>-</u>               | 0.0%           | <u>-</u>                | -<br>-      |
| Internal Service Fees                                    | _                      | -                   | -                    | 0.0%                    | -                        | -                        | -                     | -                        | -                      | 0.0%           | -                       | -           |
| All Other Expenses                                       |                        | -                   | -                    | 0.0%                    | -                        | -                        | -                     | -                        | -                      | 0.0%           | -                       |             |
| Total Other Expenses                                     | 22,600                 | 1,883               | 5,633                | 299.1%                  | (3,750)                  | 22,600                   | 1,883                 | -                        | -                      | 0.0%           | 1,883                   | (5,633)     |
| Transfers to Other Funds & Units                         | 2,500                  | 208                 | 885                  | 424.8%                  | (677)                    | 2,500                    | 208                   | -                        | -                      | 0.0%           | 208                     | (885)       |
| TOTAL EXPENSES & TRANSFERS                               | 25,100                 | 2,092               | 6,518                | 311.6%                  | (4,426)                  | 25,100                   | 2,092                 | -                        |                        | 0.0%           | 2,092                   | (6,518)     |
| REVENUES & TRANSFERS:                                    |                        |                     |                      |                         |                          |                          |                       |                          |                        |                |                         |             |
| Charges, Commissions & Fees                              |                        | -                   | -                    | 0.0%                    | -                        | -                        | -                     | -                        | -                      | 0.0%           | -                       |             |
| Other Governments & Agencies:                            |                        |                     |                      |                         |                          |                          |                       |                          |                        |                |                         |             |
| Federal Direct   | -                      | -                   | -                    | 0.0%                    | -                        | -                        | -                     | -                        | -                      | 0.0%           |                         | -           |
| Fed Through State Pass-Through                           | 25,100                 | 2,092               | -                    | 0.0%                    | 2,092                    | 25,100                   | 2,092                 | -                        | -                      | 0.0%           | 2,092                   | -           |
| Fed Through Other Pass-Through                           | -                      | -                   | -                    | 0.0%                    | -                        | -                        | -                     | -                        | -                      | 0.0%           | -                       | -           |
| State Direct   | -                      | -                   | -                    | 0.0%<br>0.0%            | -                        | -                        | -                     | -                        | -                      | 0.0%<br>0.0%   | -                       | -           |
| Other Government & Agencies                              |                        | <del>-</del>        | <u> </u>             | 0.0%                    | <u> </u>                 | -                        | <u>-</u>              | <u> </u>                 | <u> </u>               | 0.0%           | <u> </u>                | <del></del> |
| Total Other Governments & Agencies                       | 25,100                 | 2,092               | -                    | 0.0%                    | 2,092                    | 25,100                   | 2,092                 | -                        | -                      | 0.0%           | 2,092                   |             |
| Other Revenue:   |                        |                     |                      |                         |                          |                          |                       |                          |                        |                |                         |             |
| Property Taxes   | -                      | -                   | -                    | 0.0%                    | -                        | -                        | -                     | -                        | -                      | 0.0%           |                         | -           |
| Local Option Sales Tax                                   | -                      | -                   | -                    | 0.0%                    | -                        | -                        | -                     | -                        | -                      | 0.0%           |                         | -           |
| Other Tax, Licences & Permits                            | -                      | -                   | -                    | 0.0%                    | -                        | -                        | -                     | -                        | -                      | 0.0%           | -                       | -           |
| Fines, Forfeits & Penalties                              | -                      | -                   | -                    | 0.0%                    | -                        | -                        | -                     | -                        | -                      | 0.0%           | -                       | -           |
| Compensation from Property Miscellaneous Revenue         | -                      | -                   | - 6                  | 0.0%<br>100.0%          | - (6)                    | -                        | -                     | - 2                      | - 2                    | 0.0%<br>100.0% |                         | - (4)       |
| Miscellaneous Revenue                                    |                        |                     | 0                    | 100.0%                  | (6)                      | <u> </u>                 |                       |                          |                        | 100.0%         | (2)                     | (4)         |
| Total Other Revenue                                      |                        | -                   | 6                    | 100.0%                  | (6)                      | -                        | -                     | 2                        | 2                      | 100.0%         | (2)                     | (4)         |
| Transfers From Other Funds & Units                       |                        | -                   | -                    | 0.0%                    | -                        | -                        | -                     | -                        | -                      | 0.0%           | -                       |             |
| TOTAL REVENUE & TRANSFERS                                | 25,100                 | 2,092               | 6                    | 0.3%                    | 2,086                    | 25,100                   | 2,092                 | 2                        | 2                      | 0.1%           | 2,090                   | (4)         |

## Metro Action Commission MAC LIHEAP Grant

| Salaries:   | Groups                             | Prior Annual<br>Budget | Prior YTD<br>Budget | Prior YTD<br>Actuals | Prior YTD<br>Variance % | Prior YTD Variance \$ | Current Annual Budget | Current YTD<br>Budget | Current Month Actuals | Current YTD<br>Actuals |       |         | FY22-FY21 Act. Variance |
|---|------------------------------------|------------------------|---------------------|----------------------|-------------------------|-----------------------|-----------------------|-----------------------|-----------------------|------------------------|-------|---------|-------------------------|
| Regular Pay   | EXPENSES & TRANSFERS:              |                        |                     |                      |                         |                       |                       |                       |                       |                        |       |         |                         |
| Name  | Salaries:                          |                        |                     |                      |                         |                       |                       |                       |                       |                        |       |         |                         |
| Milother Salary Codes   33,500   2,792   1,424   51,0%   13,68   -   -   (587)   (587)   100,0%   587   (2,011)   |                                    | 280,000                | 23,333              | 14,828               |                         | 8,505                 | 321,800               | 26,817                | 15,530                | 15,530                 |       |         | 702                     |
| Total Salaries   313,500   26,125   16,252   62.2%   9,873   321,800   26,817   14,943   14,943   15,76   11,874   11,874   17,309   17,109   129,700   129,700   10,808   7,779   72.0%   3,029   130,000   10,833   7,402   7,402   68.3%   3,431   (377)   17,775    |                                    | -<br>33 500            | -<br>2 792          | -<br>1 <i>424</i>    |                         | -<br>1 368            | -                     | -                     | -<br>(587)            |                        |       |         | -<br>(2 011)            |
| Pringes   129,700   10,808   7,779   72.0%   3,029   130,000   10,833   7,402   7,402   68.3%   3,431   (377)   | 7 iii Other Salary Socies          |                        | 2,102               | 1,727                | 01.070                  | 1,000                 |                       |                       | (001)                 | (001)                  |       |         | (2,011)                 |
| Other Expenses:           Utilities         -         -         0.0%         -         -         0.0%         -         -         0.0%         -         -         0.0%         -         -         0.0%         -         -         0.0%         -         -         0.0%         -         -         0.0%         42         -         0.0%         42         -         0.0%         42         -         0.0%         42         -         0.0%         42         -         0.0%         42         -         0.0%         42         -         0.0%         42         -         0.0%         42         -         0.0%         42         -         0.0%         42         -         0.0%         42         -         0.0%         42         -         0.0%         42         -         0.0%         42         -         0.0%         42         -         0.0%         42         -         0.0%         42         -         0.0%         -         -         -         0.0%         -         -         -         0.0%         -         -         -         0.0%         -         -         0.0%         -         -         0.0%         <  | Total Salaries                     | 313,500                | 26,125              | 16,252               | 62.2%                   | 9,873                 | 321,800               | 26,817                | 14,943                | 14,943                 | 55.7% | 11,874  | (1,309)                 |
| Utilities   | Fringes                            | 129,700                | 10,808              | 7,779                | 72.0%                   | 3,029                 | 130,000               | 10,833                | 7,402                 | 7,402                  | 68.3% | 3,431   | (377)                   |
| Utilities   | Other Expenses:                    |                        |                     |                      |                         |                       |                       |                       |                       |                        |       |         |                         |
| Travel, Tuition & Dues 500 42 - 0.0% 42 500 42 - 0.0% 42 500 42 - 0.0% 42 500   | Utilities                          | -                      | -                   | -                    |                         | -                     | -                     |                       |                       | -                      |       |         | -                       |
| Communications 7,000 583 (85) -14.6% 668 7,000 583 2,763 2,763 473.7% (2,180) 2,848 Repairs & Maintenance Services Fees 1 - 1 - 0.0% - 1 - 1 - 0.0% - 1 - |                                    |                        | •                   | 23,165               |                         |                       |                       |                       | 207,618               | 207,618                |       |         |                         |
| Repairs & Maintenance Services   -   -   0.0%   -   -   -   0.0%   -   -     -   0.0%   -     -   |                                    |                        |                     | -<br>(85)            |                         |                       |                       |                       | -<br>2 763            | -<br>2 763             |       |         |                         |
| All Other Expenses 7,500 625 (368) -58.9% 993 7,600 633 632 632 99.8% 1 1,000  Total Other Expenses 8,648,000 720,667 22,712 3.2% 697,955 6,300,000 525,000 211,013 211,013 40.2% 313,987 188,301  Transfers to Other Funds & Units 509,600 42,467 3,739 8.8% 38,728 322,000 26,833 18,647 18,647 69.5% 8,186 14,908  TOTAL EXPENSES & TRANSFERS 9,600,800 800,067 50,482 6.3% 749,585 7,073,800 589,483 252,005 252,005 42.8% 337,478 201,523  REVENUES & TRANSFERS:  Charges, Commissions & Fees 0.0% 0.0% 0.0% 0.0% 0.0% 0.0%  |                                    | -                      | -                   |                      |                         | -                     | -                     | -                     | -                     | -                      |       |         | -                       |
| Total Other Expenses 8,648,000 720,667 22,712 3.2% 697,955 6,300,000 525,000 211,013 211,013 40.2% 313,987 188,301  Transfers to Other Funds & Units 509,600 42,467 3,739 8.8% 38,728 322,000 26,833 18,647 18,647 69.5% 8,186 14,908  TOTAL EXPENSES & TRANSFERS 9,600,800 800,067 50,482 6.3% 749,585 7,073,800 589,483 252,005 252,005 42.8% 337,478 201,523  REVENUES & TRANSFERS:  Charges, Commissions & Fees 0.0% 0.0%  Other Governments & Agencies: Federal Direct 0.0% 0.0%  Fed Through State Pass-Through 9,599,600 799,967 49,921 6.2% 750,046 7,065,000 588,750 251,729 251,729 42.8% 337,021 201,808  Fed Through Other Pass-Through 0.0% 0.0% 0.0%  |                                    | -                      | <del>-</del>        |                      |                         | -                     | <del>-</del>          | -                     | -                     | -                      |       |         |                         |
| Transfers to Other Funds & Units 509,600 42,467 3,739 8.8% 38,728 322,000 26,833 18,647 18,647 69.5% 8,186 14,908  TOTAL EXPENSES & TRANSFERS 9,600,800 800,067 50,482 6.3% 749,585 7,073,800 589,483 252,005 252,005 42.8% 337,478 201,523  REVENUES & TRANSFERS:  Charges, Commissions & Fees 0.0% 0.0%  Other Governments & Agencies: Federal Direct 0.0% 0.0% 0.0%  Fed Through State Pass-Through 9,599,600 799,967 49,921 6.2% 750,046 7,065,000 588,750 251,729 251,729 42.8% 337,021 201,808  Fed Through Other Pass-Through 0.0% 0.0% 0.0%   | All Other Expenses                 | 7,500                  | 625                 | (368)                | -58.9%                  | 993                   | 7,600                 | 633                   | 632                   | 632                    | 99.8% | 1       | 1,000                   |
| TOTAL EXPENSES & TRANSFERS  9,600,800 800,067 50,482 6.3% 749,585 7,073,800 589,483 252,005 252,005 42.8% 337,478 201,523  REVENUES & TRANSFERS:  Charges, Commissions & Fees 0.0% 0.0% Federal Direct Federal Direct Fed Through State Pass-Through Fed Through Other Pass-Through Fed Through Ot                    | Total Other Expenses               | 8,648,000              | 720,667             | 22,712               | 3.2%                    | 697,955               | 6,300,000             | 525,000               | 211,013               | 211,013                | 40.2% | 313,987 | 188,301                 |
| REVENUES & TRANSFERS:  Charges, Commissions & Fees  0.0% 0.0%  Federal Direct Fed Through State Pass-Through 9,599,600 799,967 49,921 6.2% 750,046 7,065,000 588,750 251,729 251,729 42.8% 337,021 201,808 Fed Through Other Pass-Through 0.0% 0.0%  State Direct 0.0% 0.0%  State Direct 0.0%    | Transfers to Other Funds & Units   | 509,600                | 42,467              | 3,739                | 8.8%                    | 38,728                | 322,000               | 26,833                | 18,647                | 18,647                 | 69.5% | 8,186   | 14,908                  |
| Charges, Commissions & Fees         -         -         -         0.0%         -         -         -         -         -         -         0.0%         -   | TOTAL EXPENSES & TRANSFERS         | 9,600,800              | 800,067             | 50,482               | 6.3%                    | 749,585               | 7,073,800             | 589,483               | 252,005               | 252,005                | 42.8% | 337,478 | 201,523                 |
| Charges, Commissions & Fees         -         -         -         0.0%         -         -         -         -         -         -         0.0%         -   |                                    |                        |                     |                      |                         |                       |                       |                       |                       |                        |       |         |                         |
| Other Governments & Agencies:         Federal Direct       -       -       -       0.0%       -       -       -       0.0%       -       -       -       0.0%       -       -       -       0.0%       -       -       -       0.0%       -       -       -       0.0%       -       -       -       0.0%       -       -       -       0.0%       -       -       -       0.0%       -       -       -       0.0%       -       -       -       -       0.0%       -       -       -       -       0.0%       -       -       -       -       0.0%       -   | REVENUES & TRANSFERS:              |                        |                     |                      |                         |                       |                       |                       |                       |                        |       |         |                         |
| Federal Direct       -  | Charges, Commissions & Fees        |                        | -                   | -                    | 0.0%                    | -                     | -                     | -                     | -                     | -                      | 0.0%  | -       |                         |
| Federal Direct       -  | Other Governments & Agencies:      |                        |                     |                      |                         |                       |                       |                       |                       |                        |       |         |                         |
| Fed Through Other Pass-Through       -       -       -       0.0%       -       -       -       -       -       0.0%       -       -       -       -       0.0%       -       -       -       0.0%       -       -       -       0.0%       -       -       -       -       -       0.0%       -       -       -       -       -       0.0%       -   | Federal Direct                     | -                      | -                   | -                    |                         | -                     | -                     | -                     | -                     | -                      |       |         | -                       |
| State Direct 0.0% 0.0% 0.0%   |                                    | 9,599,600              | 799,967             | 49,921               |                         | 750,046               | 7,065,000             | 588,750               | 251,729               | 251,729                |       | ,       | 201,808                 |
|   |                                    | -                      | -                   | -                    |                         | -                     | <del>-</del><br>-     | -                     | -                     | -                      |       |         | -                       |
|   | Other Government & Agencies        |                        | -                   | -                    | 0.0%                    | -                     | -                     | -                     | _                     | -                      | 0.0%  |         |                         |
| Total Other Governments & Agencies 9,599,600 799,967 49,921 6.2% 750,046 7,065,000 588,750 251,729 251,729 42.8% 337,021 201,808  | Total Other Governments & Agencies | 9,599,600              | 799,967             | 49,921               | 6.2%                    | 750,046               | 7,065,000             | 588,750               | 251,729               | 251,729                | 42.8% | 337,021 | 201,808                 |
| Other Revenue:  | Other Payanue                      |                        |                     |                      |                         |                       |                       |                       |                       |                        |       |         |                         |
| Property Taxes 0.0% 0.0% 0.0%   |                                    | _                      | _                   | _                    | 0.0%                    | _                     | _                     | <del>-</del>          | _                     | _                      | 0.0%  | _       | _                       |
| Local Option Sales Tax 0.0% 0.0% 0.0%   | Local Option Sales Tax             | -                      | -                   | -                    |                         | -                     | -                     | -                     | -                     | -                      |       |         | -                       |
| Other Tax, Licences & Permits 0.0% 0.0%   |                                    | -                      | -                   | -                    |                         | -                     | -                     | -                     | -                     | -                      |       |         | -                       |
| Fines, Forfeits & Penalties 0.0% 0.0% 0.0% 0.0% 0.0% 0.0% 0.0% 0.0%   | ,                                  | -                      | -                   | -                    |                         | -                     | -                     | -                     | -                     | -                      |       |         | -                       |
| Miscellaneous Revenue 0.0% 0.0% 0.0% 0.0%   |                                    | -                      | -                   | -                    |                         | -<br>-                | -                     | -                     | -                     | -                      |       |         | -                       |
| Total Other Revenue 0.0% 0.0%   | Total Other Revenue                |                        |                     |                      |                         |                       |                       |                       |                       |                        |       |         |                         |
| Transfers From Other Funds & Units 1,200 100 560 560.0% (460) 8,800 733 0.0% 733 (560)  | Transfers From Other Funds & Units | 1.200                  | 100                 | 560                  |                         | (460)                 | 8.800                 | 733                   |                       |                        |       |         | (560)                   |
| TOTAL REVENUE & TRANSFERS 9.600,800 800,067 50,481 6.3% 749,586 7,073,800 589,483 251,729 251,729 42.7% 337,754 201,248   |                                    |                        |                     |                      |                         |                       |                       |                       | 254 720               | 254 720                |       |         |                         |

# Metro Action Commission MAC The Kresge Foundation Grant

| Groups   | Prior Annual<br>Budget | Prior YTD<br>Budget | Prior YTD<br>Actuals | Prior YTD<br>Variance % | Prior YTD<br>Variance \$ | Current Annual<br>Budget | Current YTD<br>Budget | Current Month<br>Actuals | Current YTD<br>Actuals |              |         | FY22-FY21<br>Act. Variance |
|--|------------------------|---------------------|----------------------|-------------------------|--------------------------|--------------------------|-----------------------|--------------------------|------------------------|--------------|---------|----------------------------|
| EXPENSES & TRANSFERS:                                  |                        |                     |                      |                         |                          |                          |                       |                          |                        |              |         |                            |
| Salaries:  |                        |                     |                      |                         |                          |                          |                       |                          |                        |              |         |                            |
| Regular Pay  | 140,000                | 11,667              | 5,340                | 45.8%                   | 6,327                    | 344,200                  | 28,683                | 17,094                   | 17,094                 | 59.6%        |         | 11,754                     |
| Overtime   | -                      | -                   | -                    | 0.0%<br>0.0%            | -                        | -                        | -                     | -<br>(1 E00)             | -<br>(4 E00)           | 0.0%         |         | -<br>(4 E00)               |
| All Other Salary Codes                                 |                        | -                   | -                    | 0.0%                    | -                        | <u>-</u>                 | <del>-</del>          | (1,598)                  | (1,598)                | 100.0%       | 1,598   | (1,598)                    |
| Total Salaries   | 140,000                | 11,667              | 5,340                | 45.8%                   | 6,327                    | 344,200                  | 28,683                | 15,496                   | 15,496                 | 54.0%        | 13,187  | 10,156                     |
| Fringes  | 60,000                 | 5,000               | 1,382                | 27.6%                   | 3,618                    | 62,600                   | 5,217                 | 6,750                    | 6,750                  | 129.4%       | (1,533) | 5,368                      |
| Other Expenses:  |                        |                     |                      |                         |                          |                          |                       |                          |                        |              |         |                            |
| Utilities  | -                      | -                   | -                    | 0.0%                    | -                        | -                        | -                     | -                        | -                      | 0.0%         |         | -                          |
| Professional & Purchased Services                      | 25,000                 | 2,083               | 2,200                | 105.6%                  | (117)                    | 25,000                   | 2,083                 | -                        | -                      | 0.0%         |         | (2,200)                    |
| Travel, Tuition & Dues                                 | -                      | -                   | -                    | 0.0%                    | -                        | -                        | -                     | -                        | -                      | 0.0%         |         | -                          |
| Communications Repairs & Maintenance Services          | -                      | -                   | -<br>-               | 0.0%<br>0.0%            | -                        | -                        | -                     | _                        | _                      | 0.0%<br>0.0% |         | -                          |
| Internal Service Fees                                  | -<br>-                 | -<br>-              | -<br>-               | 0.0%                    | -<br>-                   | -<br>-                   | -<br>-                | -<br>-                   | -<br>-                 | 0.0%         |         | -<br>-                     |
| All Other Expenses                                     |                        |                     | -                    | 0.0%                    | -                        | -                        |                       | 58                       | 58                     | 100.0%       |         | ) 58                       |
| Total Other Expenses                                   | 25,000                 | 2,083               | 2,200                | 105.6%                  | (117)                    | 25,000                   | 2,083                 | 58                       | 58                     | 2.8%         | 2,025   | (2,142)                    |
| Transfers to Other Funds & Units                       | 25,000                 | 2,083               | 1,402                | 67.3%                   | 681                      | 25,000                   | 2,083                 | 3,079                    | 3,079                  | 147.8%       | (996)   | ) 1,677                    |
| TOTAL EXPENSES & TRANSFERS                             | 250,000                | 20,833              | 10,324               | 49.6%                   | 10,509                   | 456,800                  | 38,067                | 25,383                   | 25,383                 | 66.7%        | 12,684  | 15,059                     |
|  |                        |                     |                      |                         |                          |                          |                       |                          |                        |              |         |                            |
| REVENUES & TRANSFERS:                                  |                        |                     |                      |                         |                          |                          |                       |                          |                        |              |         |                            |
| Charges, Commissions & Fees                            |                        | -                   | -                    | 0.0%                    | -                        | -                        | -                     | -                        | -                      | 0.0%         | -       |                            |
| Other Governments & Agencies:                          |                        |                     |                      |                         |                          |                          |                       |                          |                        |              |         |                            |
| Federal Direct   | -                      | -                   | -                    | 0.0%                    | -                        | -                        | -                     | -                        | -                      | 0.0%         |         | -                          |
| Fed Through State Pass-Through                         | -                      | -                   | -                    | 0.0%                    | -                        | -                        | -                     | -                        | -                      | 0.0%         |         | -                          |
| Fed Through Other Pass-Through                         | -                      | -                   | -                    | 0.0%                    | -                        | -                        | -                     | -                        | -                      | 0.0%         |         | -                          |
| State Direct Other Government & Agencies               | -                      | -<br>-              | <del>-</del>         | 0.0%<br>0.0%            | -                        | -                        | -                     | -                        | <del>-</del>           | 0.0%<br>0.0% |         | -                          |
| Other Government & Agencies                            |                        | <del></del>         |                      |                         |                          |                          | <del></del>           |                          |                        |              |         | <del></del> -              |
| Total Other Governments & Agencies                     |                        | -                   | -                    | 0.0%                    | -                        | -                        | -                     | -                        | -                      | 0.0%         | -       | -                          |
| Other Revenue:   |                        |                     |                      |                         |                          |                          |                       |                          |                        |              |         |                            |
| Property Taxes   | -                      | -                   | -                    | 0.0%                    | -                        | -                        | -                     | -                        | -                      | 0.0%         |         | -                          |
| Local Option Sales Tax                                 | -                      | -                   | -                    | 0.0%                    | -                        | -                        | -                     | -                        | -                      | 0.0%         |         | -                          |
| Other Tax, Licences & Permits                          | -                      | -                   | -                    | 0.0%                    | -                        | -                        | -                     | -                        | -                      | 0.0%         |         | -                          |
| Fines, Forfeits & Penalties Compensation from Property | -                      | -                   | -                    | 0.0%<br>0.0%            | -                        | -                        | -                     | -                        | -                      | 0.0%<br>0.0% |         | -                          |
| Miscellaneous Revenue                                  | 250,000                | 20,833              | -<br>55              | 0.3%                    | 20,778                   | 250,000                  | 20,833                | -<br>15                  | -<br>15                | 0.1%         |         | (40)                       |
| Total Other Revenue                                    | 250,000                | 20,833              | 55                   |                         | 20,778                   | 250,000                  | 20,833                | 15                       | 15                     |              | •       |                            |
| Transfers From Other Funds & Units                     |                        |                     | _                    | 0.0%                    |                          | 15,100                   | 1,258                 | _                        | _                      | 0.0%         |         |                            |
|  |                        | <u> </u>            |                      |                         | <u> </u>                 |                          |                       | -                        |                        |              |         |                            |
| TOTAL REVENUE & TRANSFERS                              | 250,000                | 20,833              | <u>55</u>            | 0.3%                    | 20,778                   | 265,100                  | 22,092                | 15                       | 15                     | 0.1%         | 22,077  | (40)                       |

## Metro Action Commission MAC Youth Grant

| <u>G</u> roups                                       | Prior Annual<br>Budget | Prior YTD<br>Budget | Prior YTD<br>Actuals | Prior YTD<br>Variance % | Prior YTD<br>Variance \$ | Current Annual<br>Budget | Current YTD<br>Budget | Current Month<br>Actuals | Current YTD<br>Actuals |               | Current YTD  <br>Variance \$ A |              |
|--|------------------------|---------------------|----------------------|-------------------------|--------------------------|--------------------------|-----------------------|--------------------------|------------------------|---------------|--------------------------------|--------------|
| EXPENSES & TRANSFERS:                                |                        |                     |                      |                         |                          |                          |                       |                          |                        |               |                                |              |
| Salaries:  |                        |                     |                      |                         |                          |                          |                       |                          |                        |               |                                |              |
| Regular Pay  | 941,400                | 78,450              | 76,942               | 98.1%                   | 1,508                    | 913,800                  | 76,150                | 82,334                   | 82,334                 | 108.1%        | (6,184)                        | 5,392        |
| Overtime All Other Salary Codes                      | -<br>992,500           | -<br>82,708         | -<br>(12,782)        | 0.0%<br>-15.5%          | 95,490                   | -<br>992,500             | -<br>82,708           | (5,247)                  | (5,247)                | 0.0%<br>-6.3% | -<br>87,955                    | -<br>7,535   |
| •  |                        |                     |                      |                         | ·                        |                          | ·                     |                          |                        |               | ·                              |              |
| Total Salaries                                       | 1,933,900              | 161,158             | 64,160               | 39.8%                   | 96,998                   | 1,906,300                | 158,858               | 77,087                   | 77,087                 | 48.5%         | 81,771                         | 12,927       |
| Fringes  | 174,200                | 14,517              | 10,329               | 71.2%                   | 4,188                    | 160,000                  | 13,333                | 15,086                   | 15,086                 | 113.1%        | (1,753)                        | 4,757        |
| Other Expenses:                                      |                        |                     |                      |                         |                          |                          |                       |                          |                        |               |                                |              |
| Utilities  | -                      | -                   | -                    | 0.0%                    | -                        | -                        | -                     | -                        | -                      | 0.0%          | -                              | -            |
| Professional & Purchased Services                    | 610,200                | 50,850              | 1,724                | 3.4%                    | 49,126                   | 586,100                  | 48,842                | 255,053                  | 255,053                | 522.2%        | (206,211)                      | 253,329      |
| Travel, Tuition & Dues                               | 9,200                  | 767                 | -                    | 0.0%                    | 767                      | 8,600                    | 717                   |                          |                        | 0.0%          | 717                            |              |
| Communications                                       | 33,400                 | 2,783               | -                    | 0.0%                    | 2,783                    | 33,400                   | 2,783                 | 50                       | 50                     | 1.8%          | 2,733                          | 50           |
| Repairs & Maintenance Services Internal Service Fees | -                      | -                   | -                    | 0.0%                    | -                        | -                        | -                     | -                        | -                      | 0.0%<br>0.0%  | -                              | -            |
| All Other Expenses                                   | 409,600                | -<br>34,133         | -<br>6,910           | 0.0%<br>20.2%           | -<br>27,223              | 127,300                  | -<br>10,608           | -<br>275                 | -<br>275               | 2.6%          | 10,333                         | (6,635)      |
| All Other Expenses                                   | 409,000                | 34,133              | 0,910                | 20.270                  | 21,225                   | 127,300                  | 10,000                | 213                      | 213                    | 2.070         | 10,555                         | (0,033)      |
| Total Other Expenses                                 | 1,062,400              | 88,533              | 8,634                | 9.8%                    | 79,899                   | 755,400                  | 62,950                | 255,378                  | 255,378                | 405.7%        | (192,428)                      | 246,744      |
| Transfers to Other Funds & Units                     | 108,600                | 9,050               | 13,062               | 144.3%                  | (4,012)                  | 380,300                  | 31,692                | 48,197                   | 48,197                 | 152.1%        | (16,505)                       | 35,135       |
| TOTAL EXPENSES & TRANSFERS                           | 3,279,100              | 273,258             | 96,185               | 35.2%                   | 177,073                  | 3,202,000                | 266,833               | 395,748                  | 395,748                | 148.3%        | (128,915)                      | 299,563      |
| REVENUES & TRANSFERS:                                |                        |                     |                      |                         |                          |                          |                       |                          |                        |               |                                |              |
| Charges, Commissions & Fees                          |                        | -                   | -                    | 0.0%                    |                          | -                        | -                     | -                        | -                      | 0.0%          | -                              |              |
| Other Governments & Agencies:                        |                        |                     |                      |                         |                          |                          |                       |                          |                        |               |                                |              |
| Federal Direct                                       |                        |                     | -                    | 0.0%                    |                          | <del>.</del>             | . <del>.</del>        | <u>-</u>                 | <del>-</del>           | 0.0%          | <del>-</del>                   | <del>-</del> |
| Fed Through State Pass-Through                       | 800,000                | 66,667              | -                    | 0.0%                    | 66,667                   | 700,000                  | 58,333                | 23,013                   | 23,013                 | 39.5%         | 35,320                         | 23,013       |
| Fed Through Other Pass-Through                       | -                      | -                   | -                    | 0.0%                    | -                        | -                        | -                     | -                        | -                      | 0.0%          | -                              | -            |
| State Direct Other Government & Agencies             | -                      | -                   | -                    | 0.0%<br>0.0%            | -                        | -                        | -                     | -                        | -                      | 0.0%<br>0.0%  | -                              | -            |
| Other Government & Agencies                          |                        |                     |                      | 0.070                   |                          |                          |                       |                          |                        | 0.070         |                                |              |
| Total Other Governments & Agencies                   | 800,000                | 66,667              | -                    | 0.0%                    | 66,667                   | 700,000                  | 58,333                | 23,013                   | 23,013                 | 39.5%         | 35,320                         | 23,013       |
| Other Revenue:                                       |                        |                     |                      |                         |                          |                          |                       |                          |                        |               |                                |              |
| Property Taxes                                       | -                      | -                   | -                    | 0.0%                    | -                        | -                        | -                     | -                        | _                      | 0.0%          | -                              | -            |
| Local Option Sales Tax                               | -                      | -                   | -                    | 0.0%                    | -                        | -                        | -                     | -                        | -                      | 0.0%          | -                              | -            |
| Other Tax, Licences & Permits                        | -                      | -                   | -                    | 0.0%                    | -                        | -                        | -                     | -                        | -                      | 0.0%          | -                              | -            |
| Fines, Forfeits & Penalties                          | -                      | -                   | -                    | 0.0%                    | -                        | -                        | -                     | -                        | -                      | 0.0%          | -                              | -            |
| Compensation from Property                           | -                      | -                   | - (4)                | 0.0%                    | -                        | -                        | -                     | -                        | -                      | 0.0%          | -                              | -            |
| Miscellaneous Revenue                                | 400,000                | 33,333              | (1)                  | 0.0%                    | 33,334                   | 400,000                  | 33,333                | 104                      | 104                    | 0.3%          | 33,229                         | 105          |
| Total Other Revenue                                  | 400,000                | 33,333              | (1)                  | 0.0%                    | 33,334                   | 400,000                  | 33,333                | 104                      | 104                    | 0.3%          | 33,229                         | 105          |
| Transfers From Other Funds & Units                   | 2,079,100              | 173,258             | 1,079,100            | 622.8%                  | (905,842)                | 2,102,000                | 175,167               | 1,039,550                | 1,039,550              | 593.5%        | (864,383)                      | (39,550)     |
| TOTAL REVENUE & TRANSFERS                            | 3,279,100              | 273,258             | 1,079,099            | 394.9%                  | (805,841)                | 3,202,000                | 266,833               | 1,062,667                | 1,062,667              | 398.3%        | (795,834)                      | (16,432)     |

# Metro Action Commission MAC Workforce

| Groups  | Prior Annual<br>Budget | Prior YTD<br>Budget | Prior YTD<br>Actuals | Prior YTD<br>Variance % | Prior YTD<br>Variance \$ | Current Annual<br>Budget | Current YTD<br>Budget | Current Month<br>Actuals | Current YTD<br>Actuals | Current YTD Variance % |           | FY22-FY21<br>Act. Variance |
|---|------------------------|---------------------|----------------------|-------------------------|--------------------------|--------------------------|-----------------------|--------------------------|------------------------|------------------------|-----------|----------------------------|
| EXPENSES & TRANSFERS:                           |                        |                     |                      |                         |                          |                          |                       |                          |                        |                        |           | _                          |
| Salaries:                                       |                        |                     |                      |                         |                          |                          |                       |                          |                        |                        |           |                            |
| Regular Pay                                     | 52,000                 | 4,333               | 10,905               | 251.7%                  | (6,572)                  | 164,900                  | 13,742                | 11,253                   | 11,253                 | 81.9%                  |           | 348                        |
| Overtime All Other Salary Codes                 | -<br>5,200             | -<br>433            | - 83                 | 0.0%<br>19.2%           | -<br>350                 | -                        | -                     | -<br>(1,581)             | -<br>(1,581)           | 0.0%<br>100.0%         |           | -<br>(1,664)               |
| All Other Salary Codes                          | 3,200                  | 433                 | 00                   | 19.2 /0                 | 330                      |                          |                       | (1,561)                  | (1,301)                | 100.0 /0               | 1,561     | (1,004)                    |
| Total Salaries                                  | 57,200                 | 4,767               | 10,988               | 230.5%                  | (6,221)                  | 164,900                  | 13,742                | 9,672                    | 9,672                  | 70.4%                  | 4,070     | (1,316)                    |
| Fringes   | 119,200                | 9,933               | 5,081                | 51.2%                   | 4,852                    | 100,100                  | 8,342                 | 5,625                    | 5,625                  | 67.4%                  | 2,717     | 544                        |
| Other Expenses:                                 |                        |                     |                      |                         |                          |                          |                       |                          |                        |                        |           |                            |
| Utilities                                       | <del>-</del>           | -                   | <del>-</del>         | 0.0%                    | -                        |                          | <del>-</del>          | -                        | -                      | 0.0%                   |           | -                          |
| Professional & Purchased Services               | 220,000                | 18,333              | 30,000               | 163.6%                  | (11,667)                 | 157,100                  | 13,092                | -                        | -                      | 0.0%                   |           | (30,000)                   |
| Travel, Tuition & Dues                          | 1,200                  | 100                 | -                    | 0.0%                    | 100                      | 1,200                    | 100                   | - (50)                   | - (50)                 | 0.0%                   |           | - (50)                     |
| Communications Repairs & Maintenance Services   | 5,600                  | 467                 | -                    | 0.0%<br>0.0%            | 467                      | 5,300                    | 442                   | (58)                     | (58)                   | -13.1%<br>0.0%         |           | (58)                       |
| Internal Service Fees                           | -                      | -                   | -                    | 0.0%                    | -                        | -                        | -                     | -                        | -                      | 0.0%                   |           | -                          |
| All Other Expenses                              | 2,100                  | -<br>175            | -                    | 0.0%                    | -<br>175                 | 3,000                    | -<br>250              | -<br>279                 | -<br>279               | 111.6%                 |           | -<br>279                   |
|   |                        | 40.077              | 00.000               | 4.55.00/                | (40.005)                 | 100.000                  | 10.000                |                          | 004                    | 4.00/                  | 40.000    |                            |
| Total Other Expenses                            | 228,900                | 19,075              | 30,000               | 157.3%                  | (10,925)                 | 166,600                  | 13,883                | 221                      | 221                    | 1.6%                   | 13,662    | (29,779)                   |
| Transfers to Other Funds & Units                |                        | -                   | 7,239                | 100.0%                  | (7,239)                  | 25,000                   | 2,083                 | 2,104                    | 2,104                  | 101.0%                 | (21)      | (5,135)                    |
| TOTAL EXPENSES & TRANSFERS                      | 405,300                | 33,775              | 53,308               | 157.8%                  | (19,533)                 | 456,600                  | 38,050                | 17,622                   | 17,622                 | 46.3%                  | 20,428    | (35,686)                   |
| REVENUES & TRANSFERS:                           |                        |                     |                      |                         |                          |                          |                       |                          |                        |                        |           |                            |
| Charges, Commissions & Fees                     | <u>-</u>               | -                   | -                    | 0.0%                    | -                        | -                        | -                     | -                        | -                      | 0.0%                   | -         |                            |
| Other Covernments & Agencies                    |                        |                     |                      |                         |                          |                          |                       |                          |                        |                        |           |                            |
| Other Governments & Agencies:<br>Federal Direct |                        |                     |                      | 0.0%                    |                          |                          |                       |                          |                        | 0.0%                   |           |                            |
| Fed Through State Pass-Through                  | _                      | _                   | _                    | 0.0%                    | _                        | 135,500                  | 11,292                | <u>-</u>                 | _                      | 0.0%                   |           | <u>-</u>                   |
| Fed Through Other Pass-Through                  | _                      | _                   | _                    | 0.0%                    | _                        | 100,000                  | -                     | _                        | _                      | 0.0%                   |           | _                          |
| State Direct                                    | _                      | _                   | _                    | 0.0%                    | _                        | _                        | _                     | _                        | _                      | 0.0%                   |           | _                          |
| Other Government & Agencies                     |                        | -                   | -                    | 0.0%                    | -                        | -                        | -                     | -                        | -                      | 0.0%                   |           | -                          |
| Total Other Governments & Agencies              |                        | -                   | -                    | 0.0%                    | -                        | 135,500                  | 11,292                | -                        | -                      | 0.0%                   | 11,292    |                            |
| Other Revenue:                                  |                        |                     |                      |                         |                          |                          |                       |                          |                        |                        |           |                            |
| Property Taxes                                  | _                      | _                   | -                    | 0.0%                    | -                        | -                        | _                     | _                        | -                      | 0.0%                   | _         | -                          |
| Local Option Sales Tax                          | _                      | _                   | _                    | 0.0%                    | -                        | -                        | -                     | -                        | -                      | 0.0%                   |           | -                          |
| Other Tax, Licences & Permits                   | -                      | -                   | -                    | 0.0%                    | -                        | -                        | -                     | -                        | -                      | 0.0%                   |           | -                          |
| Fines, Forfeits & Penalties                     | -                      | -                   | -                    | 0.0%                    | -                        | -                        | -                     | -                        | -                      | 0.0%                   |           | -                          |
| Compensation from Property                      | -                      | -                   | -                    | 0.0%                    | -                        | -                        | -                     | -                        | -                      | 0.0%                   |           | -                          |
| Miscellaneous Revenue                           | 90,000                 | 7,500               | -                    | 0.0%                    | 7,500                    | -                        | -                     | -                        | -                      | 0.0%                   | -         | -                          |
| Total Other Revenue                             | 90,000                 | 7,500               | _                    | 0.0%                    | 7,500                    | _                        | -                     | -                        | _                      | 0.0%                   | -         |                            |
| Transfers From Other Funds & Units              | 315,300                | 26,275              | 315,300              | 1200.0%                 | (289,025)                | 321,100                  | 26,758                | 315,300                  | 315,300                | 1178.3%                | (288,542) |                            |
| TOTAL REVENUE & TRANSFERS                       | 405,300                | 33,775              | 315,300              | 933.5%                  | (281,525)                | 456,600                  | 38,050                | 315,300                  | 315,300                | 828.6%                 | (277,250) |                            |

# Metro Action Commission MAC VOCA

| Groups   | Prior Annual<br>Budget | Prior YTD<br>Budget | Prior YTD<br>Actuals | Prior YTD<br>Variance % | Prior YTD<br>Variance \$ | Current Annual<br>Budget | Current YTD<br>Budget | Current Month<br>Actuals | Current YTD<br>Actuals |              | Current YTD Variance \$ |              |
|--|------------------------|---------------------|----------------------|-------------------------|--------------------------|--------------------------|-----------------------|--------------------------|------------------------|--------------|-------------------------|--------------|
| EXPENSES & TRANSFERS:                                |                        |                     |                      |                         | •                        |                          |                       |                          |                        |              |                         |              |
| Salaries:  |                        |                     |                      |                         |                          |                          |                       |                          |                        |              |                         |              |
| Regular Pay  | 81,600                 | 6,800               | -                    | 0.0%                    | 6,800                    | 85,400                   | 7,117                 | -                        | -                      | 0.0%         |                         | -            |
| Overtime   | -                      | -                   | -                    | 0.0%                    | -                        | -                        | -                     | -                        | -                      | 0.0%         |                         | -            |
| All Other Salary Codes                               | -                      | -                   | -                    | 0.0%                    | -                        | -                        | _                     | -                        | -                      | 0.0%         |                         | <del>-</del> |
| Total Salaries                                       | 81,600                 | 6,800               | -                    | 0.0%                    | 6,800                    | 85,400                   | 7,117                 | -                        | -                      | 0.0%         | 7,117                   |              |
| Fringes  | 74,200                 | 6,183               | -                    | 0.0%                    | 6,183                    | 37,900                   | 3,158                 |                          |                        | 0.0%         | 3,158                   |              |
| Other Expenses:                                      |                        |                     |                      |                         |                          |                          |                       |                          |                        |              |                         |              |
| Utilities  | -                      | -                   | -                    | 0.0%                    | -                        | -                        | -                     | -                        | -                      | 0.0%         |                         | -            |
| Professional & Purchased Services                    | 503,900                | 41,992              | -                    | 0.0%                    | 41,992                   | 435,900                  | 36,325                | -                        | -                      | 0.0%         |                         | -            |
| Travel, Tuition & Dues                               | 1,000                  | 83                  | -                    | 0.0%                    | 83                       | 1,000                    | 83                    | -                        | -                      | 0.0%         | 83                      | -            |
| Communications                                       | 1,000                  | 83                  | -                    | 0.0%                    | 83                       | 1,000                    | 83                    | -                        | -                      | 0.0%         | 83                      | -            |
| Repairs & Maintenance Services Internal Service Fees | -                      | -                   | -                    | 0.0%                    | -                        | -                        | -                     | -                        | -                      | 0.0%         | -                       | -            |
| All Other Expenses                                   | 68,300                 | 5,692               | -                    | 0.0%<br>0.0%            | 5,692                    | -                        | -                     | -                        | -                      | 0.0%<br>0.0% | -                       | -            |
| All Other Expenses                                   | 00,300                 | 3,092               | <u> </u>             | 0.076                   | 3,092                    | <u> </u>                 | <u> </u>              | -                        | -                      | 0.0 /0       | <u> </u>                | <del>-</del> |
| Total Other Expenses                                 | 574,200                | 47,850              | -                    | 0.0%                    | 47,850                   | 437,900                  | 36,492                |                          | -                      | 0.0%         | 36,492                  | -            |
| Transfers to Other Funds & Units                     |                        | -                   | -                    | 0.0%                    |                          | 67,900                   | 5,658                 | -                        | -                      | 0.0%         | 5,658                   | <u>-</u>     |
| TOTAL EXPENSES & TRANSFERS                           | 730,000                | 60,833              |                      | 0.0%                    | 60,833                   | 629,100                  | 52,425                |                          |                        | 0.0%         | 52,425                  |              |
| REVENUES & TRANSFERS:                                |                        |                     |                      |                         |                          |                          |                       |                          |                        |              |                         |              |
| Charges, Commissions & Fees                          |                        | -                   | -                    | 0.0%                    | -                        | -                        | -                     | -                        | -                      | 0.0%         | -                       |              |
| Other Governments & Agencies:                        |                        |                     |                      |                         |                          |                          |                       |                          |                        |              |                         |              |
| Federal Direct                                       | -                      | -                   | -                    | 0.0%                    | -                        | -                        | -                     | -                        | -                      | 0.0%         |                         | -            |
| Fed Through State Pass-Through                       | 730,000                | 60,833              | -                    | 0.0%                    | 60,833                   | 500,000                  | 41,667                | -                        | -                      | 0.0%         | 41,667                  | -            |
| Fed Through Other Pass-Through                       | -                      | -                   | -                    | 0.0%                    | -                        | -                        | -                     | -                        | -                      | 0.0%         | -                       | -            |
| State Direct   | -                      | -                   | -                    | 0.0%                    | -                        | -                        | -                     | -                        | -                      | 0.0%         | -                       | -            |
| Other Government & Agencies                          |                        | -                   | -                    | 0.0%                    | -                        | -                        | -                     | -                        | -                      | 0.0%         | -                       | <del>-</del> |
| Total Other Governments & Agencies                   | 730,000                | 60,833              | -                    | 0.0%                    | 60,833                   | 500,000                  | 41,667                | -                        | -                      | 0.0%         | 41,667                  |              |
| Other Revenue:                                       |                        |                     |                      |                         |                          |                          |                       |                          |                        |              |                         |              |
| Property Taxes                                       | -                      | _                   | -                    | 0.0%                    | -                        | -                        | -                     | -                        | -                      | 0.0%         | -                       | -            |
| Local Option Sales Tax                               | -                      | _                   | -                    | 0.0%                    | -                        | -                        | -                     | -                        | -                      | 0.0%         | -                       | -            |
| Other Tax, Licences & Permits                        | -                      | -                   | -                    | 0.0%                    | -                        | -                        | -                     | -                        | -                      | 0.0%         | -                       | -            |
| Fines, Forfeits & Penalties                          | -                      | -                   | -                    | 0.0%                    | -                        | -                        | -                     | -                        | -                      | 0.0%         | -                       | -            |
| Compensation from Property                           | -                      | -                   | -                    | 0.0%                    | -                        | -                        | -                     | -                        | -                      | 0.0%         |                         | -            |
| Miscellaneous Revenue                                | -                      | -                   | -                    | 0.0%                    | -                        | -                        | -                     | -                        | -                      | 0.0%         | -                       |              |
| Total Other Revenue                                  |                        |                     |                      | 0.0%                    |                          |                          |                       |                          |                        | 0.0%         |                         |              |
| Transfers From Other Funds & Units                   | 125,000                | 10,417              | 125,000              | 1200.0%                 | (114,583)                | 129,100                  | 10,758                |                          | <u>-</u>               | 0.0%         | 10,758                  | (125,000)    |
| TOTAL REVENUE & TRANSFERS                            | 855,000                | 71,250              | 125,000              | 175.4%                  | (53,750)                 | 629,100                  | 52,425                | -                        | -                      | 0.0%         | 52,425                  | (125,000)    |

## Metro Action Commission MAC CDBG-CV - MDHA

| Groups   | Prior Annual<br>Budget | Prior YTD<br>Budget | Prior YTD<br>Actuals | Prior YTD<br>Variance % | Prior YTD<br>Variance \$ | Current Annual<br>Budget | Current YTD<br>Budget | Current Month<br>Actuals | Current YTD<br>Actuals |              |          | FY22-FY21<br>Act. Variance |
|--|------------------------|---------------------|----------------------|-------------------------|--------------------------|--------------------------|-----------------------|--------------------------|------------------------|--------------|----------|----------------------------|
| EXPENSES & TRANSFERS:                          |                        |                     |                      |                         |                          |                          |                       |                          |                        |              |          |                            |
| Salaries:                                      |                        |                     |                      |                         |                          |                          |                       |                          |                        |              |          |                            |
| Regular Pay                                    | 59,000                 | 4,917               | -                    | 0.0%                    | 4,917                    | -                        | -                     | -                        | -                      | 0.0%         |          | -                          |
| Overtime                                       | -                      | -                   | -                    | 0.0%                    | -                        | -                        | -                     | -                        | -                      | 0.0%         |          | -                          |
| All Other Salary Codes                         |                        | -                   | -                    | 0.0%                    | -                        | -                        | -                     | -                        | -                      | 0.0%         | -        |                            |
| Total Salaries                                 | 59,000                 | 4,917               | -                    | 0.0%                    | 4,917                    | -                        |                       | _                        | -                      | 0.0%         | -        | <u>-</u>                   |
| Fringes  | 26,100                 | 2,175               | -                    | 0.0%                    | 2,175                    | -                        | -                     | -                        | -                      | 0.0%         | -        |                            |
| Other Expenses:                                |                        |                     |                      |                         |                          |                          |                       |                          |                        |              |          |                            |
| Utilities                                      | -                      | -                   | -                    | 0.0%                    | -                        | -                        | -                     | -                        | -                      | 0.0%         |          | -                          |
| Professional & Purchased Services              | 1,176,600              | 98,050              | -                    | 0.0%                    | 98,050                   | -                        | -                     | -                        | -                      | 0.0%         |          | -                          |
| Travel, Tuition & Dues Communications          | -                      | -                   | -                    | 0.0%<br>0.0%            | -                        | -                        | -                     | -                        | -                      | 0.0%<br>0.0% |          | -                          |
| Repairs & Maintenance Services                 | -                      | -                   | -                    | 0.0%                    | -                        | -                        | -                     | -                        | -                      | 0.0%         |          | -                          |
| Internal Service Fees                          | -                      | -                   | -                    | 0.0%                    | -                        | -                        | -                     | -                        | -                      | 0.0%         |          | -                          |
| All Other Expenses                             | 3,300                  | -<br>275            | <u>-</u>             | 0.0%                    | -<br>275                 | -                        | -                     | -<br>-                   | -                      | 0.0%         |          | -                          |
| All Other Expenses                             | 3,000                  | 210                 |                      | 0.070                   | 210                      |                          |                       |                          |                        | 0.070        |          |                            |
| Total Other Expenses                           | 1,179,900              | 98,325              | _                    | 0.0%                    | 98,325                   | -                        |                       | _                        | -                      | 0.0%         | -        | <u>-</u>                   |
| Transfers to Other Funds & Units               | 143,300                | 11,942              | -                    | 0.0%                    | 11,942                   |                          | -                     | -                        | -                      | 0.0%         | -        |                            |
| TOTAL EXPENSES & TRANSFERS                     | 1,408,300              | 117,358             |                      | 0.0%                    | 117,358                  | -                        |                       | -                        |                        | 0.0%         |          |                            |
| REVENUES & TRANSFERS:                          |                        |                     |                      |                         |                          |                          |                       |                          |                        |              |          |                            |
| Charges, Commissions & Fees                    | -                      | -                   | _                    | 0.0%                    | _                        | _                        | -                     | _                        | -                      | 0.0%         | _        | -                          |
|  |                        |                     |                      |                         |                          |                          |                       |                          |                        |              |          |                            |
| Other Governments & Agencies:                  |                        |                     |                      | 0.00/                   |                          |                          |                       |                          |                        | 0.00/        |          |                            |
| Federal Direct                                 | -                      | -                   | -                    | 0.0%                    | -                        | -                        | -                     | -                        | -                      | 0.0%         |          | -                          |
| Fed Through State Pass-Through                 | 1,408,300              | 117,358             | -                    | 0.0%                    | 117,358                  | -                        | -                     | -                        | -                      | 0.0%         |          | -                          |
| Fed Through Other Pass-Through<br>State Direct | -                      | -                   | -                    | 0.0%<br>0.0%            | -                        | -                        | -                     | -                        | -                      | 0.0%<br>0.0% |          | -                          |
| Other Government & Agencies                    | -                      | -                   | -                    | 0.0%                    | -                        | -                        | -                     | -                        | -<br>-                 | 0.0%         |          | -                          |
| Other Covernment & Agencies                    |                        |                     |                      | 0.070                   |                          |                          |                       |                          |                        | 0.070        |          |                            |
| Total Other Governments & Agencies             | 1,408,300              | 117,358             | -                    | 0.0%                    | 117,358                  | -                        | -                     | -                        | -                      | 0.0%         | -        | <u>-</u>                   |
| Other Revenue:                                 |                        |                     |                      |                         |                          |                          |                       |                          |                        |              |          |                            |
| Property Taxes                                 | -                      | -                   | _                    | 0.0%                    | -                        | _                        | -                     | -                        | -                      | 0.0%         | -        | -                          |
| Local Option Sales Tax                         | -                      | -                   | -                    | 0.0%                    | -                        | -                        | -                     | -                        | -                      | 0.0%         |          | -                          |
| Other Tax, Licences & Permits                  | -                      | -                   | -                    | 0.0%                    | -                        | -                        | -                     | -                        | -                      | 0.0%         | -        | -                          |
| Fines, Forfeits & Penalties                    | -                      | -                   | -                    | 0.0%                    | -                        | -                        | -                     | -                        | -                      | 0.0%         |          | -                          |
| Compensation from Property                     | -                      | -                   | -                    | 0.0%                    | -                        | -                        | -                     | -                        | -                      | 0.0%         |          | -                          |
| Miscellaneous Revenue                          |                        | -                   | -                    | 0.0%                    | -                        | -                        | -                     | (10)                     | (10)                   | 100.0%       | 10       | (10)                       |
| Total Other Revenue                            |                        | -                   | -                    | 0.0%                    | -                        | -                        | -                     | (10)                     | (10)                   | 100.0%       | 10       | (10)                       |
| Transfers From Other Funds & Units             |                        |                     | -                    | 0.0%                    |                          |                          |                       | -                        | <u>-</u>               | 0.0%         | <u> </u> | <u>-</u>                   |
| TOTAL REVENUE & TRANSFERS                      | 1,408,300              | 117,358             |                      | 0.0%                    | 117,358                  | _                        |                       | (10)                     | (10)                   | 100.0%       | 10       | (10)                       |
|  |                        | ,                   |                      | <del></del>             | 10 0 0                   |                          |                       | 1.97                     | 1.41                   | 70           | - · ·    | 1.57                       |

# Metro Action Commission MAC Federal COVID Rent-Utility Asst

| Groups                                   | Prior Annual<br>Budget | Prior YTD<br>Budget | Prior YTD<br>Actuals | Prior YTD<br>Variance % | Prior YTD<br>Variance \$ | Current Annual<br>Budget | Current YTD<br>Budget | Current Month<br>Actuals | Current YTD<br>Actuals |                  |                    | FY22-FY21<br>Act. Variance |
|--|------------------------|---------------------|----------------------|-------------------------|--------------------------|--------------------------|-----------------------|--------------------------|------------------------|------------------|--------------------|----------------------------|
| EXPENSES & TRANSFERS:                    |                        |                     |                      |                         |                          |                          |                       |                          |                        |                  |                    | _                          |
| Salaries:                                |                        |                     |                      |                         |                          |                          |                       |                          |                        |                  |                    |                            |
| Regular Pay                              | 510,000                | 42,500              | -                    | 0.0%                    | 42,500                   | 519,200                  | 43,267                | 33,578                   | 33,578                 | 77.6%            | 9,689              | 33,578                     |
| Overtime All Other Salary Codes          | -                      | -                   | -                    | 0.0%<br>0.0%            | -                        | -                        | -                     | 7,998<br>3,486           | 7,998<br>3,486         | 100.0%<br>100.0% | (7,998)<br>(3,486) | 7,998<br>3,486             |
| All Other Salary Codes                   |                        | <u> </u>            |                      | 0.070                   |                          |                          |                       | 3,400                    | 3,400                  | 100.0 /0         | (3,400)            | 3,400                      |
| Total Salaries                           | 510,000                | 42,500              | -                    | 0.0%                    | 42,500                   | 519,200                  | 43,267                | 45,062                   | 45,062                 | 104.1%           | (1,795)            | 45,062                     |
| Fringes                                  | 235,500                | 19,625              | -                    | 0.0%                    | 19,625                   | 233,900                  | 19,492                | 11,315                   | 11,315                 | 58.1%            | 8,177              | 11,315                     |
| Other Expenses:<br>Utilities             | _                      | _                   | _                    | 0.0%                    | _                        | _                        | _                     | _                        | _                      | 0.0%             | _                  | _                          |
| Professional & Purchased Services        | 20,086,500             | 1,673,875           | -                    | 0.0%                    | 1,673,875                | 19,312,000               | 1,609,333             | 6,433,156                | 6,433,156              | 399.7%           | (4,823,823)        | 6,433,156                  |
| Travel, Tuition & Dues                   | 2,000                  | 167                 | -                    | 0.0%                    | 167                      | 2,000                    | 167                   | -                        | -                      | 0.0%             | 167                | · · · · -                  |
| Communications                           | 32,000                 | 2,667               | -                    | 0.0%                    | 2,667                    | 50,000                   | 4,167                 | 1,175                    | 1,175                  | 28.2%            | 2,992              | 1,175                      |
| Repairs & Maintenance Services           | -                      | -                   | -                    | 0.0%                    | -                        | -                        | -                     | -                        | -                      | 0.0%             | -                  | -                          |
| Internal Service Fees All Other Expenses | -<br>22,600            | -<br>1,883          | -                    | 0.0%<br>0.0%            | 1,883                    | 22,600                   | -<br>1,883            | -<br>31,850              | 31,850                 | 0.0%<br>1691.2%  | (29,967)           | -<br>31,850                |
| All Other Expenses                       | 22,600                 | 1,003               | -                    | 0.0%                    | 1,003                    | 22,600                   | 1,003                 | 31,000                   | 31,030                 | 1091.270         | (29,967)           | 31,030                     |
| Total Other Expenses                     | 20,143,100             | 1,678,592           | -                    | 0.0%                    | 1,678,592                | 19,386,600               | 1,615,550             | 6,466,181                | 6,466,181              | 400.2%           | (4,850,631)        | 6,466,181                  |
| Transfers to Other Funds & Units         |                        | -                   | -                    | 0.0%                    | -                        | -                        | -                     | -                        | -                      | 0.0%             | -                  | <u>-</u>                   |
| TOTAL EXPENSES & TRANSFERS               | 20,888,600             | 1,740,717           |                      | 0.0%                    | 1,740,717                | 20,139,700               | 1,678,308             | 6,522,558                | 6,522,558              | 388.6%           | (4,844,250)        | 6,522,558                  |
| REVENUES & TRANSFERS:                    |                        |                     |                      |                         |                          |                          |                       |                          |                        |                  |                    |                            |
|  |                        |                     |                      |                         |                          |                          |                       |                          |                        |                  |                    |                            |
| Charges, Commissions & Fees              |                        | -                   | -                    | 0.0%                    | -                        | -                        | -                     | -                        | -                      | 0.0%             |                    |                            |
| Other Governments & Agencies:            |                        |                     |                      |                         |                          |                          |                       |                          |                        |                  |                    |                            |
| Federal Direct                           | -                      | -                   | -                    | 0.0%                    | -                        | -                        | -                     | 15,954,246               | 15,954,246             | 100.0%           | ##########         | 15,954,246                 |
| Fed Through State Pass-Through           | -                      | -                   | -                    | 0.0%                    | -                        | -                        | -                     | -                        | -                      | 0.0%             | -                  | · · · · -                  |
| Fed Through Other Pass-Through           | -                      | -                   | -                    | 0.0%                    | -                        | -                        | -                     | -                        | -                      | 0.0%             | -                  | -                          |
| State Direct                             | -                      | -                   | -                    | 0.0%                    | -                        | -                        | -                     | -                        | -                      | 0.0%             | -                  | -                          |
| Other Government & Agencies              |                        | -                   | -                    | 0.0%                    |                          | <del>-</del>             | <del>-</del>          | -                        | -                      | 0.0%             | -                  |                            |
| Total Other Governments & Agencies       |                        | -                   | -                    | 0.0%                    | -                        | -                        | -                     | 15,954,246               | 15,954,246             | 100.0%           | #########          | 15,954,246                 |
| Other Revenue:                           |                        |                     |                      |                         |                          |                          |                       |                          |                        |                  |                    |                            |
| Property Taxes                           | -                      | -                   | -                    | 0.0%                    | -                        | -                        | -                     | -                        | -                      | 0.0%             | -                  | -                          |
| Local Option Sales Tax                   | -                      | -                   | -                    | 0.0%                    | -                        | -                        | -                     | -                        | -                      | 0.0%             | -                  | -                          |
| Other Tax, Licences & Permits            | -                      | -                   | -                    | 0.0%                    | -                        | -                        | -                     | -                        | -                      | 0.0%             | -                  | -                          |
| Fines, Forfeits & Penalties              | -                      | -                   | -                    | 0.0%                    | -                        | -                        | -                     | -                        | -                      | 0.0%             | -                  | -                          |
| Compensation from Property               | -                      | -                   | -                    | 0.0%                    | -                        | -                        | -                     | - 4 470                  | -                      | 0.0%             | - (4.470)          | -                          |
| Miscellaneous Revenue                    |                        | -                   | -                    | 0.0%                    | -                        | -                        | -                     | 1,178                    | 1,178                  | 100.0%           | (1,178)            | 1,178                      |
| Total Other Revenue                      |                        | -                   | -                    | 0.0%                    | -                        | -                        | -                     | 1,178                    | 1,178                  | 100.0%           | (1,178)            | 1,178                      |
| Transfers From Other Funds & Units       |                        |                     |                      | 0.0%                    |                          | 23,100                   | 1,925                 |                          |                        | 0.0%             | 1,925              |                            |
| TOTAL REVENUE & TRANSFERS                |                        |                     |                      | 0.0%                    | -                        | 23,100                   | 1,925                 | 15,955,424               | 15,955,424             | 828853.2%        | ########           | 15,955,424                 |

# Metro Action Commission MAC ERA II Emergency Rent Assistance

| Groups                             | Prior Annual<br>Budget | Prior YTD<br>Budget | Prior YTD<br>Actuals | Prior YTD<br>Variance % | Prior YTD<br>Variance \$ | Current Annual<br>Budget | Current YTD<br>Budget | Current Month<br>Actuals | Current YTD<br>Actuals |        | Current YTD Variance \$ A |           |
|------------------------------------|------------------------|---------------------|----------------------|-------------------------|--------------------------|--------------------------|-----------------------|--------------------------|------------------------|--------|---------------------------|-----------|
| EXPENSES & TRANSFERS:              |                        |                     |                      |                         | γ                        |                          |                       |                          |                        |        |                           |           |
| Salaries:                          |                        |                     |                      |                         |                          |                          |                       |                          |                        |        |                           |           |
| Regular Pay                        | -                      | -                   | -                    | 0.0%                    | -                        | -                        | -                     | -                        | -                      | 0.0%   | -                         | -         |
| Overtime                           | -                      | -                   | -                    | 0.0%                    | -                        | -                        | -                     | -                        | -                      | 0.0%   | -                         | -         |
| All Other Salary Codes             |                        | -                   | -                    | 0.0%                    | -                        | -                        | _                     | -                        | -                      | 0.0%   |                           |           |
| Total Salaries                     |                        | -                   | -                    | 0.0%                    | -                        | -                        | -                     | -                        | -                      | 0.0%   | -                         | -         |
| Fringes                            |                        | -                   | -                    | 0.0%                    |                          | -                        |                       | -                        | -                      | 0.0%   |                           |           |
| Other Expenses:                    |                        |                     |                      |                         |                          |                          |                       |                          |                        |        |                           |           |
| Utilities                          | -                      | -                   | -                    | 0.0%                    | -                        | -                        | -                     | -                        | -                      | 0.0%   | -                         | -         |
| Professional & Purchased Services  | -                      | -                   | -                    | 0.0%                    | -                        | -                        | -                     | -                        | -                      | 0.0%   | -                         | =         |
| Travel, Tuition & Dues             | -                      | -                   | -                    | 0.0%                    | -                        | -                        | -                     | -                        | -                      | 0.0%   | -                         | -         |
| Communications                     | -                      | -                   | -                    | 0.0%                    | -                        | -                        | -                     | -                        | -                      | 0.0%   | -                         | -         |
| Repairs & Maintenance Services     | -                      | -                   | -                    | 0.0%                    | -                        | -                        | -                     | -                        | -                      | 0.0%   | -                         | -         |
| Internal Service Fees              | -                      | -                   | -                    | 0.0%                    | -                        | =                        | -                     | -                        | -                      | 0.0%   | -                         | -         |
| All Other Expenses                 |                        | -                   | -                    | 0.0%                    | -                        | -                        | -                     | -                        | -                      | 0.0%   | -                         |           |
| Total Other Expenses               |                        | -                   | -                    | 0.0%                    | -                        | -                        | -                     | -                        | -                      | 0.0%   | -                         |           |
| Transfers to Other Funds & Units   |                        | _                   |                      | 0.0%                    | -                        | -                        |                       | -                        |                        | 0.0%   | -                         |           |
| TOTAL EXPENSES & TRANSFERS         |                        | -                   | -                    | 0.0%                    | -                        | -                        | -                     | -                        | -                      | 0.0%   | -                         |           |
| REVENUES & TRANSFERS:              |                        |                     |                      |                         |                          |                          |                       |                          |                        |        |                           |           |
| Charges, Commissions & Fees        |                        | _                   |                      | 0.0%                    | -                        | -                        |                       | -                        |                        | 0.0%   | -                         |           |
| Other Governments & Agencies:      |                        |                     |                      |                         |                          |                          |                       |                          |                        |        |                           |           |
| Federal Direct                     | -                      | -                   | -                    | 0.0%                    | -                        | -                        | -                     | 9,218,158                | 9,218,158              | 100.0% | (9,218,158)               | 9,218,158 |
| Fed Through State Pass-Through     | -                      | -                   | -                    | 0.0%                    | -                        | -                        | -                     | -                        | -                      | 0.0%   | -                         | -         |
| Fed Through Other Pass-Through     | -                      | -                   | -                    | 0.0%                    | -                        | -                        | -                     | -                        | -                      | 0.0%   | -                         | -         |
| State Direct                       | -                      | -                   | -                    | 0.0%                    | -                        | -                        | -                     | -                        | -                      | 0.0%   | -                         | -         |
| Other Government & Agencies        |                        | -                   | -                    | 0.0%                    | -                        | -                        | -                     | -                        | -                      | 0.0%   | -                         |           |
| Total Other Governments & Agencies |                        | -                   | -                    | 0.0%                    | -                        | -                        | -                     | 9,218,158                | 9,218,158              | 100.0% | (9,218,158)               | 9,218,158 |
| Other Revenue:                     |                        |                     |                      |                         |                          |                          |                       |                          |                        |        |                           |           |
| Property Taxes                     | -                      | -                   | -                    | 0.0%                    | -                        | -                        | -                     | -                        | -                      | 0.0%   | -                         | -         |
| Local Option Sales Tax             | -                      | -                   | -                    | 0.0%                    | -                        | -                        | -                     | -                        | -                      | 0.0%   | -                         | -         |
| Other Tax, Licences & Permits      | -                      | -                   | -                    | 0.0%                    | -                        | -                        | -                     | -                        | -                      | 0.0%   | -                         | -         |
| Fines, Forfeits & Penalties        | -                      | -                   | -                    | 0.0%                    | -                        | -                        | -                     | -                        | -                      | 0.0%   | -                         | -         |
| Compensation from Property         | -                      | -                   | -                    | 0.0%                    | -                        | -                        | -                     | -                        | -                      | 0.0%   | -                         | -         |
| Miscellaneous Revenue              |                        | -                   | -                    | 0.0%                    | -                        | -                        | -                     | 546                      | 546                    | 100.0% | (546)                     | 546_      |
| Total Other Revenue                |                        | -                   | -                    | 0.0%                    |                          | -                        |                       | 546                      | 546                    | 100.0% | (546)                     | 546       |
| Transfers From Other Funds & Units |                        |                     | -                    | 0.0%                    | -                        | -                        |                       | -                        | _                      | 0.0%   |                           |           |
| TOTAL REVENUE & TRANSFERS          |                        | -                   | -                    | 0.0%                    | -                        | -                        | -                     | 9,218,704                | 9,218,704              | 100.0% | (9,218,704)               | 9,218,704 |

#### Metro Action Commission Donation Funds

| Groups  | Prior Annual<br>Budget | Prior YTD<br>Budget | Prior YTD<br>Actuals | Prior YTD<br>Variance % | Prior YTD<br>Variance \$ | Current Annual<br>Budget | Current YTD<br>Budget | Current Month<br>Actuals | Current YTD<br>Actuals |              | Current YTD Variance \$ 1 |             |
|---|------------------------|---------------------|----------------------|-------------------------|--------------------------|--------------------------|-----------------------|--------------------------|------------------------|--------------|---------------------------|-------------|
| EXPENSES & TRANSFERS:                                   |                        | _                   |                      |                         |                          | <del>-</del>             |                       |                          |                        |              |                           |             |
| Salaries:   |                        |                     |                      |                         |                          |                          |                       |                          |                        |              |                           |             |
| Regular Pay   | -                      | _                   | -                    | 0.0%                    | -                        | -                        | -                     | -                        | -                      | 0.0%         | -                         | -           |
| Overtime  | -                      | -                   | -                    | 0.0%                    | -                        | -                        | -                     | -                        | -                      | 0.0%         | -                         | -           |
| All Other Salary Codes                                  |                        | -                   | -                    | 0.0%                    | -                        | -                        | -                     | -                        |                        | 0.0%         | -                         |             |
| Total Salaries  |                        | -                   | -                    | 0.0%                    | -                        | -                        | -                     | -                        | -                      | 0.0%         | -                         |             |
| Fringes   |                        | -                   |                      | 0.0%                    |                          | -                        | -                     | -                        | -                      | 0.0%         | -                         |             |
| Other Expenses:   |                        |                     |                      |                         |                          |                          |                       |                          |                        |              |                           |             |
| Utilities   | -                      | -                   | -                    | 0.0%                    | -                        | -                        | -                     | -                        | -                      | 0.0%         | -                         | -           |
| Professional & Purchased Services                       | 231,000                | 19,250              | 72,797               | 378.2%                  | (53,547)                 | 329,900                  | 27,492                | 43,907                   | 43,907                 | 159.7%       | (16,415)                  | (28,890)    |
| Travel, Tuition & Dues                                  | -                      | -                   | -                    | 0.0%                    | -                        | -                        | -                     | -                        | -                      | 0.0%         | -                         | -           |
| Communications  | -                      | -                   | -                    | 0.0%                    | -                        | -                        | -                     | -                        | -                      | 0.0%         | -                         | -           |
| Repairs & Maintenance Services<br>Internal Service Fees | -                      | -                   | -                    | 0.0%                    | -                        | -                        | -                     | -                        | -                      | 0.0%         | -                         | -           |
| All Other Expenses                                      | -                      | -                   | -                    | 0.0%<br>0.0%            | -                        | -                        | -                     | -                        | -                      | 0.0%<br>0.0% | -                         | -           |
|   |                        |                     |                      |                         |                          |                          |                       |                          |                        |              |                           | _           |
| Total Other Expenses                                    | 231,000                | 19,250              | 72,797               | 378.2%                  | (53,547)                 | 329,900                  | 27,492                | 43,907                   | 43,907                 | 159.7%       | (16,415)                  | (28,890)    |
| Transfers to Other Funds & Units                        | 25,000                 | 2,083               | 11,320               | 543.4%                  | (9,237)                  | 25,000                   | 2,083                 | 5,813                    | 5,813                  | 279.0%       | (3,730)                   | (5,507)     |
| TOTAL EXPENSES & TRANSFERS                              | 256,000                | 21,333              | 84,117               | 394.3%                  | (62,784)                 | 354,900                  | 29,575                | 49,720                   | 49,720                 | 168.1%       | (20,145)                  | (34,397)    |
| REVENUES & TRANSFERS:                                   |                        |                     |                      |                         |                          |                          |                       |                          |                        |              |                           |             |
| Charges, Commissions & Fees                             |                        | -                   | -                    | 0.0%                    | -                        | -                        | -                     | -                        | -                      | 0.0%         | -                         | -           |
| Other Governments & Agencies:                           |                        |                     |                      |                         |                          |                          |                       |                          |                        |              |                           |             |
| Federal Direct  | -                      | -                   | -                    | 0.0%                    | -                        | -                        | -                     | -                        | -                      | 0.0%         | -                         | -           |
| Fed Through State Pass-Through                          | -                      | -                   | -                    | 0.0%                    | -                        | -                        | -                     | -                        | -                      | 0.0%         | -                         | -           |
| Fed Through Other Pass-Through                          | -                      | -                   | -                    | 0.0%                    | -                        | -                        | -                     | -                        | -                      | 0.0%         | -                         | -           |
| State Direct  | -                      | -                   | -                    | 0.0%<br>0.0%            | -                        | -                        | -                     | -                        | -                      | 0.0%         | -                         | -           |
| Other Government & Agencies                             | <del>-</del>           | <u> </u>            | <u> </u>             | 0.0%                    |                          |                          | <u> </u>              | <u> </u>                 |                        | 0.0%         | <u> </u>                  | <del></del> |
| Total Other Governments & Agencies                      |                        | _                   | -                    | 0.0%                    | -                        | -                        | -                     | -                        |                        | 0.0%         | -                         |             |
| Other Revenue:  |                        |                     |                      |                         |                          |                          |                       |                          |                        |              |                           |             |
| Property Taxes  | -                      | _                   | -                    | 0.0%                    | -                        | -                        | -                     | _                        | -                      | 0.0%         | -                         | -           |
| Local Option Sales Tax                                  | -                      | -                   | -                    | 0.0%                    | -                        | -                        | -                     | -                        | -                      | 0.0%         | -                         | -           |
| Other Tax, Licences & Permits                           | -                      | -                   | -                    | 0.0%                    | -                        | -                        | -                     | -                        | -                      | 0.0%         | -                         | -           |
| Fines, Forfeits & Penalties                             | -                      | -                   | -                    | 0.0%                    | -                        | -                        | -                     | -                        | -                      | 0.0%         | -                         | -           |
| Compensation from Property                              | -                      | -                   | -<br>(4.74)          | 0.0%                    | -                        | -                        | -                     | -                        | -                      | 0.0%         | - 0.047                   | -           |
| Miscellaneous Revenue                                   | 51,500                 | 4,292               | (171)                | -4.0%                   | 4,463                    | 51,500                   | 4,292                 | 345                      | 345                    | 8.0%         | 3,947                     | 516_        |
| Total Other Revenue                                     | 51,500                 | 4,292               | (171)                | -4.0%                   | 4,463                    | 51,500                   | 4,292                 | 345                      | 345                    | 8.0%         | 3,947                     | 516         |
| Transfers From Other Funds & Units                      | 204,500                | 17,042              | 200,000              | 1173.6%                 | (182,958)                | 204,500                  | 17,042                | 369,300                  | 369,300                | 2167.0%      | (352,258)                 | 169,300     |
| TOTAL REVENUE & TRANSFERS                               | 256,000                | 21,333              | 199,829              | 936.7%                  | (178,496)                | 256,000                  | 21,333                | 369,645                  | 369,645                | 1732.7%      | (348,312)                 | 169,816     |

#### mnps MNPS Charter School

| Groups   | Prior Annual<br>Budget | Prior YTD<br>Budget | Prior YTD<br>Actuals | Prior YTD<br>Variance % | Prior YTD<br>Variance \$ | Current Annual<br>Budget | Current YTD<br>Budget | Current Month<br>Actuals | Current YTD<br>Actuals | Current YTD<br>Variance % | Current YTD Variance \$ | FY22-FY21<br>Act. Variance |
|--|------------------------|---------------------|----------------------|-------------------------|--------------------------|--------------------------|-----------------------|--------------------------|------------------------|---------------------------|-------------------------|----------------------------|
| EXPENSES & TRANSFERS:                                  |                        |                     |                      |                         | -                        |                          |                       |                          |                        |                           | <u> </u>                |                            |
| Salaries:  |                        |                     |                      |                         |                          |                          |                       |                          |                        |                           |                         |                            |
| Regular Pay  | -                      | -                   | -                    | 0.0%                    | -                        | -                        | -                     | -                        | -                      | 0.0%                      | -                       | -                          |
| Overtime   | -                      | -                   | -                    | 0.0%                    | -                        | -                        | -                     | -                        | -                      | 0.0%                      | -                       | -                          |
| All Other Salary Codes                                 | -                      | -                   | -                    | 0.0%                    | -                        | -                        | -                     | -                        | -                      | 0.0%                      | -                       |                            |
| Total Salaries   |                        | -                   | -                    | 0.0%                    | -                        | -                        | -                     | -                        | -                      | 0.0%                      | -                       | <u> </u>                   |
| Fringes  |                        | -                   | -                    | 0.0%                    | -                        | -                        | -                     | -                        | -                      | 0.0%                      | -                       |                            |
| Other Expenses:  |                        |                     |                      |                         |                          |                          |                       |                          |                        |                           |                         |                            |
| Utilities  | -                      | -                   | -                    | 0.0%                    | -                        | -                        | -                     | -                        | -                      | 0.0%                      | -                       | -                          |
| Professional & Purchased Services                      | 163,525,100            | 13,627,092          | (472,526)            | -3.5%                   | 14,099,618               | 164,934,300              | 13,744,525            | (3,099,789)              | (3,099,789)            |                           | 16,844,314              | (2,627,263)                |
| Travel, Tuition & Dues                                 | -                      | -                   | -                    | 0.0%<br>0.0%            | -                        | -                        | -                     | -                        | -                      | 0.0%                      | -                       | -                          |
| Communications Repairs & Maintenance Services          | _                      | _                   | -                    | 0.0%                    | -                        | -                        | -                     | -                        | _                      | 0.0%<br>0.0%              | -                       | -                          |
| Internal Service Fees                                  | <u>-</u>               | -                   | _                    | 0.0%                    | _                        | <u>-</u>                 | -                     | -                        | -                      | 0.0%                      | _                       | -                          |
| All Other Expenses                                     |                        |                     | _                    | 0.0%                    |                          | -                        |                       | -                        |                        | 0.0%                      | -                       |                            |
| Total Other Expenses                                   | 163,525,100            | 13,627,092          | (472,526)            | -3.5%                   | 14,099,618               | 164,934,300              | 13,744,525            | (3,099,789)              | (3,099,789)            | -22.6%                    | 16,844,314              | (2,627,263)                |
| Transfers to Other Funds & Units                       |                        | -                   |                      | 0.0%                    |                          | -                        |                       | <u>-</u>                 |                        | 0.0%                      | -                       |                            |
| TOTAL EXPENSES & TRANSFERS                             | 163,525,100            | 13,627,092          | (472,526)            | -3.5%                   | 14,099,618               | 164,934,300              | 13,744,525            | (3,099,789)              | (3,099,789)            | -22.6%                    | 16,844,314              | (2,627,263)                |
| REVENUES & TRANSFERS:                                  |                        |                     |                      |                         |                          |                          |                       |                          |                        |                           |                         |                            |
| Charges, Commissions & Fees                            |                        | _                   |                      | 0.0%                    | <u>-</u>                 | -                        | <u>-</u>              | -                        | -                      | 0.0%                      | _                       | <u>-</u>                   |
| Other Governments & Agencies:                          |                        |                     |                      |                         |                          |                          |                       |                          |                        |                           |                         |                            |
| Federal Direct   | -                      | -                   | -                    | 0.0%                    | -                        | -                        | -                     | -                        | -                      | 0.0%                      | -                       | -                          |
| Fed Through State Pass-Through                         | -                      | -                   | -                    | 0.0%                    | -                        | -                        | -                     | -                        | -                      | 0.0%                      | -                       | -                          |
| Fed Through Other Pass-Through                         | -                      | -                   | -                    | 0.0%                    | -                        | -                        | -                     | -                        | -                      | 0.0%                      | -                       | -                          |
| State Direct Other Government & Agencies               | -                      | -                   | -                    | 0.0%<br>0.0%            | -                        | -                        | -                     | -                        | -                      | 0.0%<br>0.0%              | -                       | -                          |
| _  |                        |                     |                      |                         |                          |                          |                       |                          |                        |                           |                         |                            |
| Total Other Governments & Agencies                     | -                      | -                   | -                    | 0.0%                    | -                        | -                        | -                     | -                        | -                      | 0.0%                      | -                       | <u>-</u>                   |
| Other Revenue:   |                        |                     |                      |                         |                          |                          |                       |                          |                        |                           |                         |                            |
| Property Taxes   | -                      | -                   | -                    | 0.0%                    | _                        | -                        | -                     | -                        | -                      | 0.0%                      | -                       | -                          |
| Local Option Sales Tax                                 | -                      | -                   | -                    | 0.0%                    | -                        | -                        | -                     | -                        | -                      | 0.0%                      | -                       | -                          |
| Other Tax, Licences & Permits                          | -                      | -                   | -                    | 0.0%                    | -                        | -                        | -                     | -                        | -                      | 0.0%                      | -                       | -                          |
| Fines, Forfeits & Penalties Compensation from Property | -                      | -                   | -                    | 0.0%<br>0.0%            | -                        | -                        | -                     | -                        | -                      | 0.0%<br>0.0%              | -                       | -                          |
| Miscellaneous Revenue                                  | -<br>-                 | -                   | -                    | 0.0%                    | -<br>-                   | -                        | -                     | -                        | -                      | 0.0%                      | -                       | -                          |
| Total Other Revenue                                    | -                      |                     |                      | 0.0%                    |                          | <u>-</u>                 | -                     |                          | -                      | 0.0%                      | -                       |                            |
| Transfers From Other Funds & Units                     | 163,525,100            | 13,627,092          | -                    | 0.0%                    | 13,627,092               | 164,934,300              | 13,744,525            | -                        | -                      | 0.0%                      | 13,744,525              | _                          |
| TOTAL REVENUE & TRANSFERS                              | 163,525,100            | 13,627,092          | -                    | 0.0%                    | 13,627,092               | 164,934,300              | 13,744,525            | -                        | -                      | 0.0%                      | 13,744,525              | _                          |

#### mnps MNPS Print Shop

| Groups                             | Prior Annual<br>Budget | Prior YTD<br>Budget | Prior YTD<br>Actuals | Prior YTD<br>Variance % | Prior YTD<br>Variance \$ | Current Annual<br>Budget | Current YTD<br>Budget | Current Month<br>Actuals | Current YTD<br>Actuals |        |        | FY22-FY21<br>Act. Variance |
|------------------------------------|------------------------|---------------------|----------------------|-------------------------|--------------------------|--------------------------|-----------------------|--------------------------|------------------------|--------|--------|----------------------------|
| EXPENSES & TRANSFERS:              |                        |                     |                      |                         | •                        |                          |                       |                          |                        |        | •      |                            |
| Salaries:                          |                        |                     |                      |                         |                          |                          |                       |                          |                        |        |        |                            |
| Regular Pay                        | 120,000                | 10,000              | 7,385                | 73.9%                   | 2,615                    | 121,620                  | 10,135                | 7,388                    | 7,388                  | 72.9%  | 2,747  | 3                          |
| Overtime                           | 5,000                  | 417                 | 84                   | 20.2%                   | 333                      | 4,800                    | 400                   | 874                      | 874                    | 218.5% | (474)  | 790                        |
| All Other Salary Codes             | 1,000                  | 83                  | 85                   | 102.0%                  | (2)                      | 1,200                    | 100                   | 85                       | 85                     | 85.0%  | 15     |                            |
| Total Salaries                     | 126,000                | 10,500              | 7,554                | 71.9%                   | 2,946                    | 127,620                  | 10,635                | 8,347                    | 8,347                  | 78.5%  | 2,288  | 793                        |
| Fringes                            | 56,000                 | 4,667               | 2,975                | 63.8%                   | 1,692                    | 55,380                   | 4,615                 | 4,227                    | 4,227                  | 91.6%  | 388    | 1,252                      |
| Other Expenses:                    |                        |                     |                      |                         |                          |                          |                       |                          |                        |        |        |                            |
| Utilities                          | -                      | _                   | -                    | 0.0%                    | -                        | -                        | -                     | -                        | _                      | 0.0%   | -      | -                          |
| Professional & Purchased Services  | -                      | _                   | -                    | 0.0%                    | -                        | -                        | -                     | -                        | _                      | 0.0%   | -      | -                          |
| Travel, Tuition & Dues             | -                      | _                   | -                    | 0.0%                    | -                        | -                        | -                     | -                        | _                      | 0.0%   | -      | -                          |
| Communications                     | 225,000                | 18,750              | 37,617               | 200.6%                  | (18,867)                 | 225,000                  | 18,750                | (2,826)                  | (2,826)                | -15.1% | 21,576 | (40,443)                   |
| Repairs & Maintenance Services     | 2,000                  | 167                 | -                    | 0.0%                    | 167                      | 1,800                    | 150                   | -                        | -                      | 0.0%   | 150    | -                          |
| Internal Service Fees              | -                      | -                   | _                    | 0.0%                    | -                        | -                        | -                     | =                        | _                      | 0.0%   | -      | -                          |
| All Other Expenses                 | 191,000                | 15,917              | (2)                  |                         | 15,919                   | 190,200                  | 15,850                | (2)                      | (2)                    | 0.0%   | 15,852 |                            |
| Total Other Expenses               | 418,000                | 34,833              | 37,615               | 108.0%                  | (2,782)                  | 417,000                  | 34,750                | (2,828)                  | (2,828)                | -8.1%  | 37,578 | (40,443)                   |
| Transfers to Other Funds & Units   |                        | -                   | -                    | 0.0%                    | -                        | -                        | -                     | -                        | -                      | 0.0%   | -      |                            |
| TOTAL EXPENSES & TRANSFERS         | 600,000                | 50,000              | 48,144               | 96.3%                   | 1,856                    | 600,000                  | 50,000                | 9,746                    | 9,746                  | 19.5%  | 40,254 | (38,398)                   |
|                                    |                        |                     |                      |                         |                          |                          |                       |                          |                        |        |        |                            |
| REVENUES & TRANSFERS:              |                        |                     |                      |                         |                          |                          |                       |                          |                        |        |        |                            |
| Charges, Commissions & Fees        | 600,000                | 50,000              | 842                  | 1.7%                    | 49,158                   | 600,000                  | 50,000                | 1,768                    | 1,768                  | 3.5%   | 48,232 | 926                        |
| Other Governments & Agencies:      |                        |                     |                      |                         |                          |                          |                       |                          |                        |        |        |                            |
| Federal Direct                     | -                      | -                   | -                    | 0.0%                    | -                        | -                        | -                     | -                        | -                      | 0.0%   | -      | -                          |
| Fed Through State Pass-Through     | -                      | -                   | -                    | 0.0%                    | -                        | -                        | -                     | -                        | -                      | 0.0%   | -      | -                          |
| Fed Through Other Pass-Through     | -                      | -                   | -                    | 0.0%                    | -                        | -                        | -                     | -                        | -                      | 0.0%   | -      | -                          |
| State Direct                       | -                      | -                   | -                    | 0.0%                    | -                        | -                        | -                     | -                        | -                      | 0.0%   | -      | -                          |
| Other Government & Agencies        |                        | -                   | -                    | 0.0%                    | -                        | -                        | -                     | -                        | -                      | 0.0%   | -      |                            |
| Total Other Governments & Agencies |                        | -                   | -                    | 0.0%                    | -                        | -                        | -                     | -                        | -                      | 0.0%   | -      |                            |
| Other Revenue:                     |                        |                     |                      |                         |                          |                          |                       |                          |                        |        |        |                            |
| Property Taxes                     | _                      | -                   | -                    | 0.0%                    | _                        | _                        | -                     | -                        | _                      | 0.0%   | -      | -                          |
| Local Option Sales Tax             | _                      | -                   | -                    | 0.0%                    | _                        | _                        | -                     | -                        | _                      | 0.0%   | -      | _                          |
| Other Tax, Licences & Permits      | -                      | -                   | -                    | 0.0%                    | -                        | -                        | -                     | -                        | _                      | 0.0%   | -      | -                          |
| Fines, Forfeits & Penalties        | -                      | -                   | -                    | 0.0%                    | _                        | -                        | -                     | -                        | _                      | 0.0%   | _      | -                          |
| Compensation from Property         | -                      | -                   | -                    | 0.0%                    | _                        | -                        | -                     | -                        | _                      | 0.0%   | _      | -                          |
| Miscellaneous Revenue              |                        | -                   | -                    | 0.0%                    | -                        | -                        | -                     | -                        | -                      | 0.0%   | -      |                            |
| Total Other Revenue                |                        | -                   | -                    | 0.0%                    | -                        | -                        | -                     | -                        | -                      | 0.0%   | -      |                            |
| Transfers From Other Funds & Units |                        | -                   | -                    | 0.0%                    | -                        | -                        | -                     | -                        | -                      | 0.0%   | -      |                            |
| TOTAL REVENUE & TRANSFERS          | 600,000                | 50,000              | 842                  | 1.7%                    | 49,158                   | 600,000                  | 50,000                | 1,768                    | 1.768                  | 3.5%   | 48,232 | 926                        |

#### mnps MNPS School Lunchroom

| Groups                             | Prior Annual<br>Budget | Prior YTD<br>Budget | Prior YTD<br>Actuals | Prior YTD<br>Variance % | Prior YTD<br>Variance \$                | Current Annual<br>Budget | Current YTD<br>Budget | Current Month<br>Actuals | Current YTD<br>Actuals | Current YTD Variance % |                                       | FY22-FY21<br>Act. Variance |
|------------------------------------|------------------------|---------------------|----------------------|-------------------------|---|--------------------------|-----------------------|--------------------------|------------------------|------------------------|---------------------------------------|----------------------------|
| EXPENSES & TRANSFERS:              |                        |                     |                      |                         | , , , , , , , , , , , , , , , , , , ,   |                          |                       |                          |                        |                        | , , , , , , , , , , , , , , , , , , , |                            |
| Salaries:                          |                        |                     |                      |                         |   |                          |                       |                          |                        |                        |                                       |                            |
| Regular Pay                        | 17,047,000             | 1,420,583           | (5,656,646)          | -398.2%                 | 7,077,229                               | 15,396,000               | 1,283,000             | 168,189                  | 168,189                | 13.1%                  | 1,114,811                             | 5,824,835                  |
| Overtime                           | 91,200                 | 7,600               | 363                  | 4.8%                    | 7,237                                   | 94,200                   | 7,850                 | 9                        | 9                      | 0.1%                   | 7,841                                 | (354)                      |
| All Other Salary Codes             | 122,000                | 10,167              | 90,145               | 886.7%                  | (79,978)                                | 120,000                  | 10,000                | 46,804                   | 46,804                 | 468.0%                 | (36,804)                              | (43,341)                   |
| Total Salaries                     | 17,260,200             | 1,438,350           | (5,566,138)          | -387.0%                 | 7,004,488                               | 15,610,200               | 1,300,850             | 215,002                  | 215,002                | 16.5%                  | 1,085,848                             | 5,781,140                  |
| Fringes                            | 7,108,800              | 592,400             | (501,243)            | -84.6%                  | 1,093,643                               | 6,968,100                | 580,675               | 69,120                   | 69,120                 | 11.9%                  | 511,555                               | 570,363                    |
| Other Expenses:                    |                        |                     |                      |                         |   |                          |                       |                          |                        |                        |                                       |                            |
| Utilities                          | 1,508,800              | 125,733             | -                    | 0.0%                    | 125,733                                 | 1,481,400                | 123,450               | -                        | -                      | 0.0%                   | 123,450                               | -                          |
| Professional & Purchased Services  | 257,600                | 21,467              | (38,503)             | -179.4%                 | 59,970                                  | 257,400                  | 21,450                | 1,635                    | 1,635                  | 7.6%                   | 19,815                                | 40,138                     |
| Travel, Tuition & Dues             | 62,400                 | 5,200               | 4,009                | 77.1%                   | 1,191                                   | 67,200                   | 5,600                 | 1,061                    | 1,061                  | 18.9%                  | 4,539                                 | (2,948)                    |
| Communications                     | 409,200                | 34,100              | 4,860                | 14.3%                   | 29,240                                  | 406,200                  | 33,850                | 931                      | 931                    | 2.8%                   | 32,919                                | (3,929)                    |
| Repairs & Maintenance Services     | 717,200                | 59,767              | (11,293)             | -18.9%                  | 71,060                                  | 708,600                  | 59,050                | 9,316                    | 9,316                  | 15.8%                  | 49,734                                | 20,609                     |
| Internal Service Fees              | -                      | -                   | -                    | 0.0%                    | -                                       | -                        | -                     | -                        | -                      | 0.0%                   | -                                     | -                          |
| All Other Expenses                 | 20,264,800             | 1,688,733           | 207,403              | 12.3%                   | 1,481,330                               | 21,936,900               | 1,828,075             | 292,553                  | 292,553                | 16.0%                  | 1,535,522                             | 85,150                     |
| Total Other Expenses               | 23,220,000             | 1,935,000           | 166,476              | 8.6%                    | 1,768,524                               | 24,857,700               | 2,071,475             | 305,496                  | 305,496                | 14.7%                  | 1,765,979                             | 139,020                    |
| Transfers to Other Funds & Units   |                        | -                   | 4,820,862            | 100.0%                  | (4,820,862)                             | <u>-</u>                 | <u>-</u>              | -                        |                        | 0.0%                   | -                                     | (4,820,862)                |
| TOTAL EXPENSES & TRANSFERS         | 47,589,000             | 3,965,750           | (1,080,043)          | -27.2%                  | 5,045,793                               | 47,436,000               | 3,953,000             | 589,618                  | 589,618                | 14.9%                  | 3,363,382                             | 1,669,661                  |
| REVENUES & TRANSFERS:              |                        |                     |                      |                         |   |                          |                       |                          |                        |                        |                                       |                            |
| Charges, Commissions & Fees        | 2,226,000              | 185,500             | 114                  | 0.1%                    | 185,386                                 | 3,064,800                | 255,400               | (95)                     | (95)                   | 0.0%                   | 255,495                               | (209)                      |
| Other Governments & Agencies:      |                        |                     |                      |                         |   |                          |                       |                          |                        |                        |                                       |                            |
| Federal Direct                     | 3,558,800              | 296,567             | _                    | 0.0%                    | 296,567                                 | 4,729,800                | 394,150               | _                        | _                      | 0.0%                   | 394,150                               | _                          |
| Fed Through State Pass-Through     | 40,396,800             | 3,366,400           | 432,402              | 12.8%                   | 2,933,998                               | 30,940,800               | 2,578,400             | _                        | _                      | 0.0%                   | 2,578,400                             | (432,402)                  |
| Fed Through Other Pass-Through     | -                      | -                   | -                    | 0.0%                    | _,,,,,,,,,,,,,,,,,,,,,,,,,,,,,,,,,,,,,, | -                        | _,010,100             | _                        | -                      | 0.0%                   | _,,                                   | -                          |
| State Direct                       | 399,600                | 33,300              | -                    | 0.0%                    | 33,300                                  | 976,200                  | 81,350                | -                        | -                      | 0.0%                   | 81,350                                | -                          |
| Other Government & Agencies        | 884,000                | 73,667              | -                    | 0.0%                    | 73,667                                  | 1,109,400                | 92,450                | 88,536                   | 88,536                 | 95.8%                  | 3,914                                 | 88,536                     |
| Total Other Governments & Agencies | 45,239,200             | 3,769,933           | 432,402              | 11.5%                   | 3,337,531                               | 37,756,200               | 3,146,350             | 88,536                   | 88,536                 | 2.8%                   | 3,057,814                             | (343,866)                  |
| Other Revenue:                     |                        |                     |                      |                         |   |                          |                       |                          |                        |                        |                                       |                            |
| Property Taxes                     | _                      | _                   | _                    | 0.0%                    | _                                       | _                        | _                     | _                        | _                      | 0.0%                   | _                                     | _                          |
| Local Option Sales Tax             | _                      | _                   | _                    | 0.0%                    | _                                       | _                        | _                     | _                        | _                      | 0.0%                   | _                                     | _                          |
| Other Tax, Licences & Permits      | -                      | -                   | -                    | 0.0%                    | _                                       | -                        | _                     | _                        | -                      | 0.0%                   | -                                     | -                          |
| Fines, Forfeits & Penalties        | -                      | -                   | -                    | 0.0%                    | -                                       | -                        | -                     | -                        | -                      | 0.0%                   | -                                     | -                          |
| Compensation from Property         | 33,600                 | 2,800               | -                    | 0.0%                    | 2,800                                   | 37,800                   | 3,150                 | 793                      | 793                    | 25.2%                  | 2,357                                 | 793                        |
| Miscellaneous Revenue              | 90,200                 | 7,517               | (1,087)              | -14.5%                  | 8,604                                   | 100,200                  | 8,350                 | 450                      | 450                    | 5.4%                   | 7,900                                 | 1,537                      |
| Total Other Revenue                | 123,800                | 10,317              | (1,087)              | -10.5%                  | 11,404                                  | 138,000                  | 11,500                | 1,243                    | 1,243                  | 10.8%                  | 10,257                                | 2,330                      |
| Transfers From Other Funds & Units |                        | -                   | -                    | 0.0%                    | -                                       | -                        | -                     | -                        | -                      | 0.0%                   | -                                     |                            |
| TOTAL REVENUE & TRANSFERS          | 47,589,000             | 3,965,750           | 431,429              | 10.9%                   | 3,534,321                               | 40,959,000               | 3,413,250             | 89,684                   | 89,684                 | 2.6%                   | 3,323,566                             | (341,745)                  |

#### Municipal Auditorium Municipal Auditorium

| <u>Groups</u>                      | Prior Annual<br>Budget | Prior YTD<br>Budget | Prior YTD<br>Actuals | Prior YTD<br>Variance % | Prior YTD<br>Variance \$ | Current Annual<br>Budget | Current YTD<br>Budget | Current Month<br>Actuals | Current YTD<br>Actuals | Current YTD Variance % |         | FY22-FY21<br>Act. Variance |
|------------------------------------|------------------------|---------------------|----------------------|-------------------------|--------------------------|--------------------------|-----------------------|--------------------------|------------------------|------------------------|---------|----------------------------|
| EXPENSES & TRANSFERS:              |                        |                     |                      |                         |                          |                          |                       |                          |                        |                        |         |                            |
| Salaries:                          |                        |                     |                      |                         |                          |                          |                       |                          |                        |                        |         |                            |
| Regular Pay                        | 564,100                | 47,008              | 23,281               | 49.5%                   | 23,727                   | 585,600                  | 48,800                | 25,001                   | 25,001                 | 51.2%                  |         | 1,720                      |
| Overtime                           | 10,000                 | 833                 | - (4.0.45)           | 0.0%                    | 833                      | 10,000                   | 833                   | - (20)                   | - (22)                 | 0.0%                   |         | -                          |
| All Other Salary Codes             | 5,500                  | 458                 | (1,845)              | -402.5%                 | 2,303                    | 9,900                    | 825                   | (20)                     | (20)                   | -2.4%                  | 845     | 1,825                      |
| Total Salaries                     | 579,600                | 48,300              | 21,436               | 44.4%                   | 26,864                   | 605,500                  | 50,458                | 24,981                   | 24,981                 | 49.5%                  | 25,477  | 3,545                      |
| Fringes                            | 219,700                | 18,308              | 9,342                | 51.0%                   | 8,966                    | 225,100                  | 18,758                | 12,046                   | 12,046                 | 64.2%                  | 6,712   | 2,704                      |
| Other Expenses:                    |                        |                     |                      |                         |                          |                          |                       |                          |                        |                        |         |                            |
| Utilities                          | 455,400                | 37,950              | 22,799               | 60.1%                   | 15,151                   | 455,400                  | 37,950                | 34,203                   | 34,203                 | 90.1%                  | 3,747   | 11,404                     |
| Professional & Purchased Services  | 333,000                | 27,750              | 30                   | 0.1%                    | 27,720                   | 326,200                  | 27,183                | 121                      | 121                    | 0.4%                   | 27,062  | 91                         |
| Travel, Tuition & Dues             | 2,000                  | 167                 | -                    | 0.0%                    | 167                      | 2,000                    | 167                   | =                        | -                      | 0.0%                   | 167     | -                          |
| Communications                     | 7,400                  | 617                 | 476                  | 77.2%                   | 141                      | 8,400                    | 700                   | 1,287                    | 1,287                  | 183.9%                 |         |                            |
| Repairs & Maintenance Services     | 89,600                 | 7,467               | 2,053                | 27.5%                   | 5,414                    | 102,600                  | 8,550                 | -                        | -                      | 0.0%                   | ,       | (2,053)                    |
| Internal Service Fees              | 41,000                 | 3,417               | 3,311                | 96.9%                   | 106                      | 41,300                   | 3,442                 | 3,322                    | 3,322                  | 96.5%                  |         | 11                         |
| All Other Expenses                 | 132,300                | 11,025              | 22,775               | 206.6%                  | (11,750)                 | 125,000                  | 10,417                | 725                      | 725                    | 7.0%                   | 9,692   | (22,050)                   |
| Total Other Expenses               | 1,060,700              | 88,392              | 51,444               | 58.2%                   | 36,948                   | 1,060,900                | 88,408                | 39,658                   | 39,658                 | 44.9%                  | 48,750  | (11,786)                   |
| Transfers to Other Funds & Units   | 140,000                | 11,667              | 11,667               | 100.0%                  | (0)                      | 236,500                  | 19,708                | -                        | -                      | 0.0%                   | 19,708  | (11,667)                   |
| TOTAL EXPENSES & TRANSFERS         | 2,000,000              | 166,667             | 93,889               | 56.3%                   | 72,778                   | 2,128,000                | 177,333               | 76,685                   | 76,685                 | 43.2%                  | 100,648 | (17,204)                   |
| DEVENUES A TRANSFERS               |                        |                     |                      |                         |                          |                          |                       |                          |                        |                        |         |                            |
| REVENUES & TRANSFERS:              |                        |                     |                      |                         |                          |                          |                       |                          |                        |                        |         |                            |
| Charges, Commissions & Fees        | 1,600,000              | 133,333             | 8,839                | 6.6%                    | 124,494                  | 778,700                  | 64,892                | 1,883                    | 1,883                  | 2.9%                   | 63,009  | (6,956)                    |
| Other Governments & Agencies:      |                        |                     |                      |                         |                          |                          |                       |                          |                        |                        |         |                            |
| Federal Direct                     | -                      | -                   | -                    | 0.0%                    | -                        | -                        | -                     | -                        | -                      | 0.0%                   |         | -                          |
| Fed Through State Pass-Through     | -                      | -                   | -                    | 0.0%                    | -                        | -                        | -                     | -                        | -                      | 0.0%                   |         | =                          |
| Fed Through Other Pass-Through     | -                      | -                   | -                    | 0.0%                    | -                        | -                        | -                     | (254,627)                | (254,627)              | 100.0%                 |         | (254,627)                  |
| State Direct                       | -                      | -                   | -                    | 0.0%                    | -                        | -                        | -                     | -                        | -                      | 0.0%                   |         | -                          |
| Other Government & Agencies        |                        | -                   | -                    | 0.0%                    | -                        | -                        | -                     | -                        |                        | 0.0%                   | -       |                            |
| Total Other Governments & Agencies |                        | -                   | -                    | 0.0%                    | -                        | -                        | -                     | (254,627)                | (254,627)              | 100.0%                 | 254,627 | (254,627)                  |
| Other Revenue:                     |                        |                     |                      |                         |                          |                          |                       |                          |                        |                        |         |                            |
| Property Taxes                     | _                      | _                   | _                    | 0.0%                    | _                        | _                        | _                     | _                        | _                      | 0.0%                   | _       | -                          |
| Local Option Sales Tax             | _                      | _                   | _                    | 0.0%                    | _                        | _                        | _                     | _                        | _                      | 0.0%                   |         | _                          |
| Other Tax, Licences & Permits      | _                      | _                   | _                    | 0.0%                    | -                        | -                        | _                     | -                        | _                      | 0.0%                   |         | -                          |
| Fines, Forfeits & Penalties        | _                      | -                   | _                    | 0.0%                    | _                        | -                        | -                     | -                        | -                      | 0.0%                   |         | -                          |
| Compensation from Property         | -                      | -                   | -                    | 0.0%                    | -                        | -                        | -                     | -                        | -                      | 0.0%                   |         | -                          |
| Miscellaneous Revenue              |                        | -                   | -                    | 0.0%                    | -                        | -                        | -                     | -                        | -                      | 0.0%                   |         |                            |
| Total Other Revenue                |                        | -                   | -                    | 0.0%                    | -                        | -                        | -                     | -                        | -                      | 0.0%                   | -       |                            |
| Transfers From Other Funds & Units |                        | -                   | 123,968              | 100.0%                  | (123,968)                | 1,349,300                | 112,442               | -                        | -                      | 0.0%                   | 112,442 | (123,968)                  |
| TOTAL REVENUE & TRANSFERS          | 1,600,000              | 133,333             | 132,807              | 99.6%                   | 526                      | 2,128,000                | 177,333               | (252,744)                | (252,744)              | <u>-142.5%</u>         | 430,077 | (385,551)                  |

### Office of Emergency Management OEM Grant Fund

| Groups   | Prior Annual<br>Budget | Prior YTD<br>Budget | Prior YTD<br>Actuals | Prior YTD<br>Variance % | Prior YTD<br>Variance \$ | Current Annual<br>Budget | Current YTD<br>Budget | Current Month<br>Actuals | Current YTD<br>Actuals |                |              | FY22-FY21<br>Act. Variance |
|--|------------------------|---------------------|----------------------|-------------------------|--------------------------|--------------------------|-----------------------|--------------------------|------------------------|----------------|--------------|----------------------------|
| EXPENSES & TRANSFERS:                                |                        |                     |                      |                         |                          |                          |                       |                          |                        |                |              |                            |
| Salaries:  |                        |                     |                      |                         |                          |                          |                       |                          |                        |                |              |                            |
| Regular Pay  | 255,800                | 21,317              | -                    | 0.0%                    | 21,317                   | -                        | -                     | -                        | -                      | 0.0%           | -            | -                          |
| Overtime   | 12,600<br>105,600      | 1,050               | -                    | 0.0%<br>0.0%            | 1,050<br>8,800           | -                        | -                     | -                        | -                      | 0.0%<br>0.0%   | -            | -                          |
| All Other Salary Codes                               | 105,600                | 8,800               | -                    | 0.076                   | 0,000                    | -                        | <u>-</u>              | -                        | -                      | 0.076          | <del>-</del> | <u>-</u>                   |
| Total Salaries                                       | 374,000                | 31,167              | -                    | 0.0%                    | 31,167                   | -                        | -                     | -                        | -                      | 0.0%           | -            |                            |
| Fringes  | 13,700                 | 1,142               | -                    | 0.0%                    | 1,142                    | -                        | -                     | -                        | -                      | 0.0%           | -            |                            |
| Other Expenses:                                      |                        |                     |                      |                         |                          |                          |                       |                          |                        |                |              |                            |
| Utilities  | -                      | -                   | -                    | 0.0%                    | -                        | -                        | -                     | -                        | -                      | 0.0%           | -            | -                          |
| Professional & Purchased Services                    | 41,100                 | 3,425               | -                    | 0.0%                    | 3,425                    | -                        | -                     | -                        | -                      | 0.0%           | - (5.000)    | -                          |
| Travel, Tuition & Dues Communications                | 177,500                | 14,792              | -                    | 0.0%<br>0.0%            | 14,792                   | 75,000                   | 6,250                 | 12,188                   | 12,188                 | 195.0%<br>0.0% | (5,938)      | 12,188                     |
| Repairs & Maintenance Services                       | -                      | -                   | -                    | 0.0%                    | -                        | -                        | -<br>-                | -                        | -                      | 0.0%           | -            | -                          |
| Internal Service Fees                                | -                      | _                   | -                    | 0.0%                    | -                        | -                        | -                     | -                        | -                      | 0.0%           | -            | -                          |
| All Other Expenses                                   | 1,034,600              | 86,217              | (5,709)              | -6.6%                   | 91,926                   | 323,800                  | 26,983                | (294,573)                | (294,573)              | -1091.7%       | 321,556      | (288,864)                  |
| Total Other Expenses                                 | 1,253,200              | 104,433             | (5,709)              | -5.5%                   | 110,142                  | 398,800                  | 33,233                | (282,385)                | (282,385)              | -849.7%        | 315,618      | (276,676)                  |
| Transfers to Other Funds & Units                     |                        | -                   | -                    | 0.0%                    | -                        | -                        | -                     | -                        | -                      | 0.0%           | -            | <u>-</u>                   |
| TOTAL EXPENSES & TRANSFERS                           | 1,640,900              | 136,742             | (5,709)              | -4.2%                   | 142,451                  | 398,800                  | 33,233                | (282,385)                | (282,385)              | -849.7%        | 315,618      | (276,676)                  |
|  |                        |                     |                      |                         |                          |                          |                       |                          |                        |                |              |                            |
| REVENUES & TRANSFERS:                                |                        |                     |                      |                         |                          |                          |                       |                          |                        |                |              |                            |
| Charges, Commissions & Fees                          |                        | -                   | -                    | 0.0%                    | -                        | -                        | -                     | -                        | -                      | 0.0%           | -            |                            |
| Other Governments & Agencies:                        |                        |                     |                      |                         |                          |                          |                       |                          |                        |                |              |                            |
| Federal Direct                                       | 336,900                | 28,075              | (161,687)            |                         | 189,762                  | -                        | -                     | -                        | -                      | 0.0%           | -            | 161,687                    |
| Fed Through State Pass-Through                       | 1,115,600              | 92,967              | (358,378)            |                         | 451,345                  | 398,800                  | 33,233                | (49,972)                 | (49,972)               | -150.4%        | 83,205       | 308,406                    |
| Fed Through Other Pass-Through<br>State Direct       | -                      | -                   | -                    | 0.0%                    | -                        | -                        | -                     | -                        | -                      | 0.0%           | -            | -                          |
| Other Government & Agencies                          | -                      | -                   | -                    | 0.0%<br>0.0%            | -<br>-                   | -<br>-                   | -<br>-                | -                        | -<br>-                 | 0.0%<br>0.0%   | -            | <del>-</del>               |
| Total Other Governments & Agencies                   | 1,452,500              | 121,042             | (520,065)            |                         | 641,107                  | 398,800                  | 33,233                | (49,972)                 | (49,972)               | -150.4%        | 83,205       | 470,093                    |
| Total Other Governments & Agencies                   | 1,432,300              | 121,042             | (320,003)            | -429.1 /6               | 041,107                  | 390,000                  | 33,233                | (49,912)                 | (49,912)               | -130.4 /0      | 03,203       | 470,093                    |
| Other Revenue:                                       |                        |                     |                      |                         |                          |                          |                       |                          |                        |                |              |                            |
| Property Taxes                                       | -                      | -                   | -                    | 0.0%                    | -                        | -                        | -                     | -                        | -                      | 0.0%           | -            | -                          |
| Local Option Sales Tax Other Tax, Licences & Permits | -                      | -                   | -                    | 0.0%<br>0.0%            | -                        | -                        | -                     | -                        | -                      | 0.0%<br>0.0%   | -            | -                          |
| Fines, Forfeits & Penalties                          | -<br>-                 | -<br>-              | -<br>-               | 0.0%                    | -<br>-                   | -<br>-                   | -<br>-                | -<br>-                   | -<br>-                 | 0.0%           | -<br>-       | -<br>-                     |
| Compensation from Property                           | -                      | -                   | -                    | 0.0%                    | -                        | -                        | -                     | -                        | _                      | 0.0%           | -            | -                          |
| Miscellaneous Revenue                                |                        | -                   | -                    | 0.0%                    | -                        | -                        | -                     | -                        | -                      | 0.0%           | -            |                            |
| Total Other Revenue                                  |                        | -                   | -                    | 0.0%                    | -                        | -                        | -                     | -                        | -                      | 0.0%           | -            | <u>-</u>                   |
| Transfers From Other Funds & Units                   | 188,400                | 15,700              |                      | 0.0%                    | 15,700                   |                          | -                     | <u>-</u>                 |                        | 0.0%           |              | <u>-</u>                   |
| TOTAL REVENUE & TRANSFERS                            | 1,640,900              | 136,742             | (520,065)            | -380.3%                 | 656,807                  | 398,800                  | 33,233                | (49,972)                 | (49,972)               | -150.4%        | 83,205       | 470,093                    |

### Office of Family Safety Grant Funds

| Groups  | Prior Annual<br>Budget | Prior YTD<br>Budget | Prior YTD<br>Actuals | Prior YTD<br>Variance % | Prior YTD<br>Variance \$ | Current Annual<br>Budget | Current YTD<br>Budget | Current Month<br>Actuals | Current YTD<br>Actuals |                |              | FY22-FY21<br>Act. Variance |
|---|------------------------|---------------------|----------------------|-------------------------|--------------------------|--------------------------|-----------------------|--------------------------|------------------------|----------------|--------------|----------------------------|
| EXPENSES & TRANSFERS:                                     |                        |                     |                      |                         |                          |                          |                       |                          |                        |                |              |                            |
| Salaries:   |                        |                     |                      |                         |                          |                          |                       |                          |                        |                |              |                            |
| Regular Pay   | 672,000                | 56,000              | 48,856               | 87.2%                   | 7,144                    | 655,700                  | 54,642                | 51,012                   | 51,012                 | 93.4%          | 3,630        | 2,156                      |
| Overtime All Other Salary Codes                           | -                      | -                   | (6,237)              | 0.0%<br>100.0%          | 6,237                    | -                        | -<br>-                | -<br>(10,158)            | -<br>(10,158)          | 0.0%<br>100.0% | -<br>10,158  | (3,921)                    |
| •   |                        |                     |                      |                         |                          |                          |                       |                          |                        |                |              |                            |
| Total Salaries  | 672,000                | 56,000              | 42,619               | 76.1%                   | 13,381                   | 655,700                  | 54,642                | 40,854                   | 40,854                 | 74.8%          | 13,788       | (1,765)                    |
| Fringes   | 323,300                | 26,942              | 16,335               | 60.6%                   | 10,607                   | 302,200                  | 25,183                | 17,777                   | 17,777                 | 70.6%          | 7,406        | 1,442                      |
| Other Expenses:   |                        |                     |                      |                         |                          |                          |                       |                          |                        |                |              |                            |
| Utilities   | <u>-</u>               |                     |                      | 0.0%                    | -                        | -                        |                       | <del>-</del>             |                        | 0.0%           | -            | <u>-</u>                   |
| Professional & Purchased Services Travel, Tuition & Dues  | 54,000<br>41,600       | 4,500<br>3,467      | 2,160                | 48.0%<br>0.0%           | 2,340<br>3,467           | 21,800<br>34,300         | 1,817<br>2,858        | 1,067                    | 1,067                  | 58.7%<br>0.0%  | 750<br>2,858 | (1,093)                    |
| Communications  | 41,000                 | 3,40 <i>1</i><br>-  | (2,056)              |                         | 2,056                    | 40,100                   | 3,342                 | (264)                    | (264)                  | -7.9%          | 3,606        | 1,792                      |
| Repairs & Maintenance Services                            | -                      | -                   | -                    | 0.0%                    | -                        | -                        | -                     | -                        | -                      | 0.0%           | -            | -                          |
| Internal Service Fees                                     | -                      | - 7 400             | - (0.404)            | 0.0%                    | -                        | -                        | -                     | (040)                    | - (040)                | 0.0%           | -            | -                          |
| All Other Expenses  | 88,800                 | 7,400               | (2,104)              | -28.4%                  | 9,504                    | 9,900                    | 825                   | (312)                    | (312)                  | -37.8%         | 1,137        | 1,792                      |
| Total Other Expenses                                      | 184,400                | 15,367              | (2,000)              | -13.0%                  | 17,367                   | 106,100                  | 8,842                 | 491                      | 491                    | 5.6%           | 8,351        | 2,491                      |
| Transfers to Other Funds & Units                          |                        | -                   | -                    | 0.0%                    | -                        | -                        | -                     | -                        | -                      | 0.0%           | -            |                            |
| TOTAL EXPENSES & TRANSFERS                                | 1,179,700              | 98,308              | 56,954               | 57.9%                   | 41,354                   | 1,064,000                | 88,667                | 59,122                   | 59,122                 | 66.7%          | 29,545       | 2,168                      |
|   |                        |                     |                      |                         |                          |                          |                       |                          |                        |                |              |                            |
| REVENUES & TRANSFERS:                                     |                        |                     |                      |                         |                          |                          |                       |                          |                        |                |              |                            |
| Charges, Commissions & Fees                               |                        | -                   | -                    | 0.0%                    | -                        | -                        | -                     | -                        | -                      | 0.0%           | -            |                            |
| Other Governments & Agencies:                             |                        |                     |                      |                         |                          |                          |                       |                          |                        |                |              |                            |
| Federal Direct  | 252,500                | 21,042              | -                    | 0.0%                    | 21,042                   | 252,500                  | 21,042                | -                        | -                      | 0.0%           | 21,042       | -                          |
| Fed Through State Pass-Through                            | 922,200                | 76,850              | (106,260)            |                         | 183,110                  | 811,500                  | 67,625                | 87,670                   | 87,670                 | 129.6%         | (20,045)     | 193,930                    |
| Fed Through Other Pass-Through<br>State Direct            | -                      | -                   | -                    | 0.0%<br>0.0%            | -                        | -<br>-                   | -                     | -                        | -                      | 0.0%<br>0.0%   | -            | -                          |
| Other Government & Agencies                               |                        | -                   | -                    | 0.0%                    | -                        | -                        | -                     | -                        | -                      | 0.0%           | -            |                            |
| Total Other Governments & Agencies                        | 1,174,700              | 97,892              | (106,260)            | -108.5%                 | 204,152                  | 1,064,000                | 88,667                | 87,670                   | 87,670                 | 98.9%          | 997          | 193,930                    |
| Other Revenue:  |                        |                     |                      |                         |                          |                          |                       |                          |                        |                |              |                            |
| Property Taxes  | -                      | -                   | -                    | 0.0%                    | -                        | -                        | -                     | -                        | -                      | 0.0%           | -            | -                          |
| Local Option Sales Tax                                    | -                      | -                   | -                    | 0.0%                    | -                        | -                        | -                     | -                        | -                      | 0.0%           | -            | -                          |
| Other Tax, Licences & Permits Fines, Forfeits & Penalties | -                      | -                   | -                    | 0.0%<br>0.0%            | -                        | -                        | -                     | -                        | -                      | 0.0%<br>0.0%   | -            | -                          |
| Compensation from Property                                | -                      | -                   | -                    | 0.0%                    | -                        | -                        | -                     | -                        | -<br>-                 | 0.0%           | -            | -<br>-                     |
| Miscellaneous Revenue                                     | 5,000                  | 417                 | -                    | 0.0%                    | 417                      | -                        | -                     | 5,000                    | 5,000                  | 100.0%         | (5,000)      | 5,000                      |
| Total Other Revenue                                       | 5,000                  | 417                 | -                    | 0.0%                    | 417                      | -                        | -                     | 5,000                    | 5,000                  | 100.0%         | (5,000)      | 5,000                      |
| Transfers From Other Funds & Units                        |                        | -                   | -                    | 0.0%                    | -                        | -                        | -                     | -                        | -                      | 0.0%           | -            |                            |
| TOTAL REVENUE & TRANSFERS                                 | 1,179,700              | 98,308              | (106,260)            | -108.1%                 | 204,568                  | 1,064,000                | 88,667                | 92,670                   | 92,670                 | 104.5%         | (4,003)      | 198,930                    |

#### Office of Family Safety Donations Funds

| Groups                             | Prior Annual<br>Budget | Prior YTD<br>Budget | Prior YTD<br>Actuals | Prior YTD<br>Variance % | Prior YTD<br>Variance \$              | Current Annual<br>Budget | Current YTD<br>Budget | Current Month<br>Actuals | Current YTD<br>Actuals |        |                                       | FY22-FY21<br>Act. Variance |
|------------------------------------|------------------------|---------------------|----------------------|-------------------------|---------------------------------------|--------------------------|-----------------------|--------------------------|------------------------|--------|---------------------------------------|----------------------------|
| EXPENSES & TRANSFERS:              |                        |                     |                      |                         | , , , , , , , , , , , , , , , , , , , |                          | <b>g</b>              |                          |                        |        | , , , , , , , , , , , , , , , , , , , |                            |
| Salaries:                          |                        |                     |                      |                         |                                       |                          |                       |                          |                        |        |                                       |                            |
| Regular Pay                        | -                      | -                   | -                    | 0.0%                    | -                                     | -                        | -                     | -                        | -                      | 0.0%   | -                                     | -                          |
| Overtime                           | -                      | -                   | -                    | 0.0%                    | -                                     | -                        | -                     | -                        | -                      | 0.0%   | -                                     | -                          |
| All Other Salary Codes             |                        | -                   | -                    | 0.0%                    | -                                     | -                        | -                     | -                        |                        | 0.0%   | -                                     |                            |
| Total Salaries                     |                        | -                   | -                    | 0.0%                    | -                                     | -                        | -                     | -                        | -                      | 0.0%   | -                                     |                            |
| Fringes                            |                        |                     | -                    | 0.0%                    | -                                     | -                        |                       | -                        | -                      | 0.0%   | -                                     |                            |
| Other Expenses:                    |                        |                     |                      |                         |                                       |                          |                       |                          |                        |        |                                       |                            |
| Utilities                          | -                      | -                   | -                    | 0.0%                    | -                                     | _                        | _                     | -                        | _                      | 0.0%   | -                                     | -                          |
| Professional & Purchased Services  | -                      | -                   | -                    | 0.0%                    | -                                     | -                        | -                     | -                        | -                      | 0.0%   | -                                     | -                          |
| Travel, Tuition & Dues             | -                      | -                   | -                    | 0.0%                    | -                                     | -                        | -                     | =                        | -                      | 0.0%   | -                                     | -                          |
| Communications                     | -                      | -                   | -                    | 0.0%                    | -                                     | -                        | -                     | -                        | -                      | 0.0%   | -                                     | -                          |
| Repairs & Maintenance Services     | -                      | -                   | -                    | 0.0%                    | -                                     | -                        | -                     | -                        | -                      | 0.0%   | -                                     | -                          |
| Internal Service Fees              | -                      | -                   | -                    | 0.0%                    | -                                     | -                        | -                     | -                        | -                      | 0.0%   | -                                     | -                          |
| All Other Expenses                 |                        | -                   | -                    | 0.0%                    | -                                     | -                        | -                     | -                        | -                      | 0.0%   | -                                     |                            |
| Total Other Expenses               |                        | -                   | -                    | 0.0%                    | -                                     | -                        | -                     | -                        | -                      | 0.0%   | -                                     | -                          |
| Transfers to Other Funds & Units   |                        | -                   | -                    | 0.0%                    | -                                     | -                        | -                     | -                        | -                      | 0.0%   | -                                     |                            |
| TOTAL EXPENSES & TRANSFERS         |                        |                     | -                    | 0.0%                    | -                                     | -                        | -                     | -                        |                        | 0.0%   |                                       | -                          |
| REVENUES & TRANSFERS:              |                        |                     |                      |                         |                                       |                          |                       |                          |                        |        |                                       |                            |
| Charges, Commissions & Fees        |                        | -                   | -                    | 0.0%                    | -                                     | -                        | -                     | -                        | -                      | 0.0%   | -                                     |                            |
| Other Governments & Agencies:      |                        |                     |                      |                         |                                       |                          |                       |                          |                        |        |                                       |                            |
| Federal Direct                     | -                      | -                   | -                    | 0.0%                    | -                                     | -                        | -                     | =                        | -                      | 0.0%   | -                                     | -                          |
| Fed Through State Pass-Through     | -                      | -                   | -                    | 0.0%                    | -                                     | -                        | -                     | -                        | -                      | 0.0%   | -                                     | -                          |
| Fed Through Other Pass-Through     | -                      | -                   | -                    | 0.0%                    | -                                     | -                        | -                     | -                        | -                      | 0.0%   | -                                     | -                          |
| State Direct                       | -                      | -                   | -                    | 0.0%                    | -                                     | -                        | -                     | -                        | -                      | 0.0%   | -                                     | -                          |
| Other Government & Agencies        |                        | -                   | -                    | 0.0%                    | -                                     | -                        | -                     | -                        | -                      | 0.0%   | -                                     |                            |
| Total Other Governments & Agencies |                        |                     |                      | 0.0%                    |                                       | <u>-</u>                 |                       | -                        |                        | 0.0%   | -                                     |                            |
| Other Revenue:                     |                        |                     |                      |                         |                                       |                          |                       |                          |                        |        |                                       |                            |
| Property Taxes                     | -                      | -                   | -                    | 0.0%                    | -                                     | -                        | -                     | -                        | _                      | 0.0%   | -                                     | -                          |
| Local Option Sales Tax             | -                      | -                   | -                    | 0.0%                    | -                                     | _                        | -                     | -                        | -                      | 0.0%   | -                                     | -                          |
| Other Tax, Licences & Permits      | -                      | -                   | -                    | 0.0%                    | -                                     | _                        | _                     | -                        | _                      | 0.0%   | -                                     | -                          |
| Fines, Forfeits & Penalties        | -                      | -                   | -                    | 0.0%                    | -                                     | -                        | -                     | -                        | -                      | 0.0%   | -                                     | -                          |
| Compensation from Property         | -                      | -                   | -                    | 0.0%                    | -                                     | -                        | -                     | -                        | -                      | 0.0%   | -                                     | -                          |
| Miscellaneous Revenue              |                        | -                   | 2                    | 100.0%                  | (2)                                   | -                        | -                     | 1                        | 1                      | 100.0% | (1)                                   | (1)                        |
| Total Other Revenue                |                        | -                   | 2                    | 100.0%                  | (2)                                   | -                        | -                     | 1                        | 1                      | 100.0% | (1)                                   | (1)                        |
| Transfers From Other Funds & Units |                        | -                   | -                    | 0.0%                    | -                                     | -                        | -                     | -                        | -                      | 0.0%   | -                                     |                            |
| TOTAL REVENUE & TRANSFERS          |                        | -                   | 2                    | 100.0%                  | (2)                                   | <u> </u>                 |                       | 1                        | 1                      | 100.0% | (1)                                   | (1)                        |

#### Parks Parks Donations Fund

| Groups                             | Prior Annual<br>Budget | Prior YTD<br>Budget | Prior YTD<br>Actuals | Prior YTD<br>Variance % | Prior YTD<br>Variance \$ | Current Annual<br>Budget | Current YTD<br>Budget | Current Month<br>Actuals | Current YTD<br>Actuals |        | Current YTD F Variance \$ Ac |        |
|------------------------------------|------------------------|---------------------|----------------------|-------------------------|--------------------------|--------------------------|-----------------------|--------------------------|------------------------|--------|------------------------------|--------|
| EXPENSES & TRANSFERS:              |                        | •                   |                      |                         | ·                        |                          | <u> </u>              |                          |                        |        |                              |        |
| Salaries:                          |                        |                     |                      |                         |                          |                          |                       |                          |                        |        |                              |        |
| Regular Pay                        | -                      | -                   | -                    | 0.0%                    | -                        | -                        | -                     | -                        | -                      | 0.0%   | -                            | -      |
| Overtime                           | -                      | -                   | -                    | 0.0%                    | -                        | -                        | -                     | -                        | -                      | 0.0%   | -                            | -      |
| All Other Salary Codes             |                        | -                   | -                    | 0.0%                    | -                        | -                        | -                     | -                        | -                      | 0.0%   | -                            |        |
| Total Salaries                     |                        |                     |                      | 0.0%                    | -                        |                          | _                     | -                        | -                      | 0.0%   | -                            |        |
| Fringes                            |                        | -                   | -                    | 0.0%                    | -                        | -                        | -                     | -                        | -                      | 0.0%   | -                            |        |
| Other Expenses:                    |                        |                     |                      |                         |                          |                          |                       |                          |                        |        |                              |        |
| Utilities                          | -                      | _                   | _                    | 0.0%                    | -                        | -                        | -                     | -                        | -                      | 0.0%   | _                            | -      |
| Professional & Purchased Services  | -                      | _                   | _                    | 0.0%                    | -                        | -                        | -                     | 4,825                    | 4,825                  | 100.0% | (4,825)                      | 4,825  |
| Travel, Tuition & Dues             | -                      | _                   | _                    | 0.0%                    | -                        | -                        | -                     | ·<br>-                   | · <del>-</del>         | 0.0%   | -                            | ,<br>- |
| Communications                     | -                      | _                   | _                    | 0.0%                    | -                        | -                        | -                     | -                        | -                      | 0.0%   | _                            | -      |
| Repairs & Maintenance Services     | -                      | _                   | _                    | 0.0%                    | -                        | -                        | _                     | -                        | -                      | 0.0%   | _                            | -      |
| Internal Service Fees              | -                      | _                   | _                    | 0.0%                    | -                        | -                        | _                     | -                        | -                      | 0.0%   | _                            | -      |
| All Other Expenses                 | 9,100                  | 758                 | 115                  | 15.2%                   | 643                      | -                        | -                     | 8,003                    | 8,003                  | 100.0% | (8,003)                      | 7,888  |
| Total Other Expenses               | 9,100                  | 758                 | 115                  | 15.2%                   | 643                      | -                        | -                     | 12,828                   | 12,828                 | 100.0% | (12,828)                     | 12,713 |
| Transfers to Other Funds & Units   |                        |                     |                      | 0.0%                    | -                        |                          | -                     | -                        |                        | 0.0%   | -                            |        |
| TOTAL EXPENSES & TRANSFERS         | 9,100                  | 758                 | 115                  | 15.2%                   | 643                      | -                        | -                     | 12,828                   | 12,828                 | 100.0% | (12,828)                     | 12,713 |
| REVENUES & TRANSFERS:              |                        |                     |                      |                         |                          |                          |                       |                          |                        |        |                              |        |
| Charges, Commissions & Fees        |                        | -                   | -                    | 0.0%                    | -                        | -                        | -                     | -                        | -                      | 0.0%   | -                            |        |
| Other Governments & Agencies:      |                        |                     |                      |                         |                          |                          |                       |                          |                        |        |                              |        |
| Federal Direct                     | -                      | -                   | -                    | 0.0%                    | -                        | -                        | -                     | -                        | -                      | 0.0%   | -                            | -      |
| Fed Through State Pass-Through     | -                      | -                   | -                    | 0.0%                    | -                        | -                        | -                     | -                        | -                      | 0.0%   | -                            | -      |
| Fed Through Other Pass-Through     | -                      | -                   | -                    | 0.0%                    | -                        | -                        | -                     | -                        | -                      | 0.0%   | -                            | -      |
| State Direct                       | -                      | -                   | -                    | 0.0%                    | -                        | -                        | -                     | -                        | -                      | 0.0%   | -                            | -      |
| Other Government & Agencies        |                        | -                   | -                    | 0.0%                    | -                        | -                        | -                     | -                        | -                      | 0.0%   | -                            |        |
| Total Other Governments & Agencies |                        | -                   | -                    | 0.0%                    | -                        | -                        | -                     | -                        | -                      | 0.0%   | -                            |        |
| Other Revenue:                     |                        |                     |                      |                         |                          |                          |                       |                          |                        |        |                              |        |
| Property Taxes                     | -                      | -                   | -                    | 0.0%                    | -                        | -                        | -                     | -                        | -                      | 0.0%   | -                            | -      |
| Local Option Sales Tax             | -                      | _                   | -                    | 0.0%                    | -                        | -                        | _                     | -                        | _                      | 0.0%   | -                            | -      |
| Other Tax, Licences & Permits      | -                      | -                   | -                    | 0.0%                    | -                        | -                        | _                     | -                        | _                      | 0.0%   | -                            | -      |
| Fines, Forfeits & Penalties        | -                      | _                   | _                    | 0.0%                    | -                        | -                        | _                     | =                        | _                      | 0.0%   | _                            | -      |
| Compensation from Property         | -                      | -                   | -                    | 0.0%                    | -                        | -                        | _                     | -                        | _                      | 0.0%   | -                            | -      |
| Miscellaneous Revenue              |                        | -                   | 105                  | 100.0%                  | (105)                    | -                        | -                     | 11,244                   | 11,244                 | 100.0% | (11,244)                     | 11,139 |
| Total Other Revenue                |                        | -                   | 105                  | 100.0%                  | (105)                    | -                        | -                     | 11,244                   | 11,244                 | 100.0% | (11,244)                     | 11,139 |
| Transfers From Other Funds & Units |                        |                     |                      | 0.0%                    | -                        | -                        | -                     | -                        | -                      | 0.0%   | -                            |        |
| TOTAL REVENUE & TRANSFERS          |                        |                     | 105                  | 100.0%                  | (105)                    | <u>-</u>                 |                       | 11,244                   | 11,244                 | 100.0% | (11,244)                     | 11,139 |

#### Parks PAR Parks Dept Grant Fund

| Groups   | Prior Annual<br>Budget | Prior YTD<br>Budget | Prior YTD<br>Actuals | Prior YTD<br>Variance % | Prior YTD<br>Variance \$ | Current Annual<br>Budget | Current YTD<br>Budget | Current Month<br>Actuals | Current YTD<br>Actuals |                | Current YTD Variance \$ A |              |
|--|------------------------|---------------------|----------------------|-------------------------|--------------------------|--------------------------|-----------------------|--------------------------|------------------------|----------------|---------------------------|--------------|
| EXPENSES & TRANSFERS:                                    |                        |                     |                      |                         |                          |                          |                       |                          |                        |                |                           |              |
| Salaries:  |                        |                     |                      |                         |                          |                          |                       |                          |                        |                |                           |              |
| Regular Pay<br>Overtime                                  | 198,700                | 16,558              | 5,655                | 34.2%<br>0.0%           | 10,903                   | 59,300                   | 4,942                 | 14,947                   | 14,947                 | 302.5%         | (10,005)                  | 9,292        |
| All Other Salary Codes                                   | -                      | -<br>-              | (633)                | 100.0%                  | 633                      | 32,500                   | 2,708                 | (2,114)                  | -<br>(2,114)           | 0.0%<br>-78.1% | 4,822                     | -<br>(1,481) |
| Total Salaries   | 198,700                | 16,558              | 5,022                | 30.3%                   | 11,536                   | 91,800                   | 7,650                 | 12,833                   | 12,833                 | 167.8%         |                           |              |
| Total Salaries   | ·                      | •                   |                      |                         |                          | _                        |                       |                          |                        |                |                           | 7,811        |
| Fringes  | 6,500                  | 542                 | 433                  | 79.9%                   | 109                      | 4,600                    | 383                   | 1,143                    | 1,143                  | 298.2%         | (760)                     | 710          |
| Other Expenses:  |                        |                     |                      |                         |                          |                          |                       |                          |                        |                |                           |              |
| Utilities  | -                      | -                   | -                    | 0.0%                    | -                        | -                        | -                     | -                        | -                      | 0.0%           | -                         | -            |
| Professional & Purchased Services Travel, Tuition & Dues | 800                    | 67                  | -                    | 0.0%<br>0.0%            | 67                       | -                        | -                     | -                        | -                      | 0.0%<br>0.0%   | -                         | -            |
| Communications   | -                      | _                   | _                    | 0.0%                    | _                        | -<br>-                   | -                     | -<br>-                   | _                      | 0.0%           | _                         | -            |
| Repairs & Maintenance Services                           | 35,800                 | 2,983               | _                    | 0.0%                    | 2,983                    | _                        | _                     | _                        | _                      | 0.0%           | _                         | -            |
| Internal Service Fees                                    | -                      | -                   | -                    | 0.0%                    | -                        | -                        | _                     | -                        | _                      | 0.0%           | -                         | -            |
| All Other Expenses                                       | 459,100                | 38,258              | (1,764)              | -4.6%                   | 40,022                   | 102,100                  | 8,508                 | (30,179)                 | (30,179)               | -354.7%        | 38,687                    | (28,415)     |
| Total Other Expenses                                     | 495,700                | 41,308              | (1,764)              | -4.3%                   | 43,072                   | 102,100                  | 8,508                 | (30,179)                 | (30,179)               | -354.7%        | 38,687                    | (28,415)     |
| Transfers to Other Funds & Units                         |                        | -                   | -                    | 0.0%                    | -                        | -                        | -                     | -                        | -                      | 0.0%           | -                         |              |
| TOTAL EXPENSES & TRANSFERS                               | 700,900                | 58,408              | 3,691                | 6.3%                    | 54,717                   | 198,500                  | 16,542                | (16,203)                 | (16,203)               | -98.0%         | 32,745                    | (19,894)     |
| REVENUES & TRANSFERS:                                    |                        |                     |                      |                         |                          |                          |                       |                          |                        |                |                           |              |
| Charges, Commissions & Fees                              |                        | -                   |                      | 0.0%                    | -                        | -                        | -                     | -                        | -                      | 0.0%           | -                         |              |
| Other Governments & Agencies:                            |                        |                     |                      |                         |                          |                          |                       |                          |                        |                |                           |              |
| Federal Direct   | -                      | -                   | -                    | 0.0%                    | -                        | -                        | -                     | -                        | -                      | 0.0%           |                           | -            |
| Fed Through State Pass-Through                           | -                      | -                   | -                    | 0.0%                    | -                        | -                        | -                     | -                        | -                      | 0.0%           | -                         | -            |
| Fed Through Other Pass-Through                           | -                      | -                   | -                    | 0.0%                    | -                        | -                        | -                     | =                        | -                      | 0.0%           | -                         | -            |
| State Direct Other Government & Agencies                 | -                      | -                   | -                    | 0.0%<br>0.0%            | -                        | -                        | -                     | -                        | -                      | 0.0%<br>0.0%   | -                         | -            |
| _  |                        |                     |                      |                         |                          | <del>_</del>             |                       |                          |                        |                | <del>_</del>              |              |
| Total Other Governments & Agencies                       | -                      | -                   | -                    | 0.0%                    | -                        | -                        | -                     | -                        | -                      | 0.0%           | -                         | -            |
| Other Revenue:   |                        |                     |                      |                         |                          |                          |                       |                          |                        |                |                           |              |
| Property Taxes   | -                      | -                   | -                    | 0.0%                    |                          | -                        | -                     | -                        | -                      | 0.0%           |                           | -            |
| Local Option Sales Tax                                   | -                      | -                   | -                    | 0.0%                    |                          | -                        | -                     | -                        | -                      | 0.0%           |                           | -            |
| Other Tax, Licences & Permits                            | -                      | -                   | -                    | 0.0%                    | -                        | -                        | -                     | -                        | -                      | 0.0%           | -                         | -            |
| Fines, Forfeits & Penalties                              | -                      | -                   | -                    | 0.0%                    | -                        | -                        | -                     | -                        | -                      | 0.0%           | -                         | -            |
| Compensation from Property Miscellaneous Revenue         | -<br>696,700           | -<br>58,058         | -<br>5,680           | 0.0%<br>9.8%            | 52,378                   | -<br>198,500             | -<br>16,542           | -<br>17,775              | -<br>17,775            | 0.0%<br>107.5% | (1,233)                   | -<br>12,095  |
| Miscellatieous Revenue                                   | 090,700                | 36,036              | 5,060                | 9.6%                    | 52,376                   | 196,500                  | 10,542                | 17,775                   | 17,775                 | 107.376        | (1,233)                   | 12,095       |
| Total Other Revenue                                      | 696,700                | 58,058              | 5,680                | 9.8%                    | 52,378                   | 198,500                  | 16,542                | 17,775                   | 17,775                 | 107.5%         | (1,233)                   | 12,095       |
| Transfers From Other Funds & Units                       |                        | -                   | -                    | 0.0%                    | -                        | -                        | -                     | -                        | -                      | 0.0%           | -                         |              |
| TOTAL REVENUE & TRANSFERS                                | 696,700                | 58,058              | 5,680                | 9.8%                    | 52,378                   | 198,500                  | 16,542                | 17,775                   | 17,775                 | 107.5%         | (1,233)                   | 12,095       |

#### Parks PAR Parks Master Plan

| Groups   | Prior Annual<br>Budget | Prior YTD<br>Budget | Prior YTD<br>Actuals | Prior YTD<br>Variance % | Prior YTD<br>Variance \$ | Current Annual<br>Budget | Current YTD<br>Budget | Current Month<br>Actuals | Current YTD<br>Actuals |               | Current YTD Variance \$ |          |
|--|------------------------|---------------------|----------------------|-------------------------|--------------------------|--------------------------|-----------------------|--------------------------|------------------------|---------------|-------------------------|----------|
| EXPENSES & TRANSFERS:                                |                        |                     |                      |                         |                          |                          |                       |                          |                        |               |                         |          |
| Salaries:  |                        |                     |                      |                         |                          |                          |                       |                          |                        |               |                         |          |
| Regular Pay<br>Overtime                              | 163,200                | 13,600              | 6,827                | 50.2%<br>0.0%           | 6,773                    | 122,200                  | 10,183                | 4,258                    | 4,258                  | 41.8%<br>0.0% |                         | (2,569)  |
| All Other Salary Codes                               | 31,500                 | 2,625               | (477)                | -18.2%                  | 3,102                    | 32,600                   | 2,717                 | (593)                    | (593)                  | -21.8%        |                         | (116)    |
| Total Salaries                                       | 194,700                | 16,225              | 6,350                | 39.1%                   | 9,875                    | 154,800                  | 12,900                | 3,665                    | 3,665                  | 28.4%         | 9,235                   | (2,685)  |
| Fringes  | 74,000                 | 6,167               | 2,426                | 39.3%                   | 3,741                    | 74,200                   | 6,183                 | 964                      | 964                    | 15.6%         | 5,219                   | (1,462)  |
|  |                        |                     |                      |                         |                          | •                        |                       |                          |                        |               |                         |          |
| Other Expenses: Utilities                            | _                      | _                   | _                    | 0.0%                    | -                        | <u>-</u>                 | -                     | -                        | _                      | 0.0%          | _                       | _        |
| Professional & Purchased Services                    | -                      | -                   | -                    | 0.0%                    | -                        | -                        | -                     | -                        | -                      | 0.0%          |                         | -        |
| Travel, Tuition & Dues                               | -                      | -                   | -                    | 0.0%                    | -                        | -                        | -                     | -                        | -                      | 0.0%          | -                       | -        |
| Communications                                       | -                      | -                   | -                    | 0.0%                    | -                        | -                        | -                     | -                        | -                      | 0.0%          | -                       | -        |
| Repairs & Maintenance Services Internal Service Fees | -                      | -                   | -                    | 0.0%<br>0.0%            | -                        | -                        | -                     | -                        | -                      | 0.0%<br>0.0%  | -                       | =        |
| All Other Expenses                                   | -                      | -                   | -                    | 0.0%                    | -                        | -                        |                       | -                        | -                      | 0.0%          | -                       | -        |
| All Other Expenses                                   |                        |                     |                      | 0.070                   |                          |                          |                       |                          |                        | 0.070         |                         |          |
| Total Other Expenses                                 |                        | -                   | -                    | 0.0%                    | -                        | -                        | -                     | -                        | -                      | 0.0%          |                         | -        |
| Transfers to Other Funds & Units                     |                        | -                   | -                    | 0.0%                    | -                        | -                        | -                     | -                        | -                      | 0.0%          | -                       |          |
| TOTAL EXPENSES & TRANSFERS                           | 268,700                | 22,392              | 8,776                | 39.2%                   | 13,616                   | 229,000                  | 19,083                | 4,629                    | 4,629                  | 24.3%         | 14,454                  | (4,147)  |
| REVENUES & TRANSFERS:                                |                        |                     |                      |                         |                          |                          |                       |                          |                        |               |                         |          |
| Charges, Commissions & Fees                          |                        | -                   | -                    | 0.0%                    | -                        | -                        | -                     | -                        | -                      | 0.0%          | -                       |          |
| Other Governments & Agencies:                        |                        |                     |                      |                         |                          |                          |                       |                          |                        |               |                         |          |
| Federal Direct                                       | -                      | _                   | -                    | 0.0%                    | -                        | _                        | -                     | -                        | -                      | 0.0%          | -                       | -        |
| Fed Through State Pass-Through                       | -                      | -                   | -                    | 0.0%                    | -                        | -                        | -                     | -                        | -                      | 0.0%          | -                       | -        |
| Fed Through Other Pass-Through                       | -                      | -                   | -                    | 0.0%                    | -                        | -                        | -                     | -                        | -                      | 0.0%          | -                       | -        |
| State Direct   | -                      | -                   | -                    | 0.0%                    | -                        | -                        | -                     | -                        | -                      | 0.0%          | -                       | -        |
| Other Government & Agencies                          |                        | -                   | -                    | 0.0%                    | -                        | -                        | -                     | -                        | -                      | 0.0%          | -                       |          |
| Total Other Governments & Agencies                   |                        | -                   | -                    | 0.0%                    | -                        | -                        | -                     | -                        | -                      | 0.0%          | -                       | -        |
| Other Revenue:                                       |                        |                     |                      |                         |                          |                          |                       |                          |                        |               |                         |          |
| Property Taxes                                       | -                      | -                   | -                    | 0.0%                    | -                        | -                        | -                     | -                        | -                      | 0.0%          | -                       | -        |
| Local Option Sales Tax                               | -                      | -                   | -                    | 0.0%                    | -                        | -                        | -                     | -                        | -                      | 0.0%          |                         | -        |
| Other Tax, Licences & Permits                        | -                      | -                   | -                    | 0.0%                    | -                        | -                        | -                     | -                        | -                      | 0.0%          |                         | -        |
| Fines, Forfeits & Penalties                          | -                      | -                   | -                    | 0.0%                    | -                        | -                        | -                     | -                        | -                      | 0.0%          |                         | -        |
| Compensation from Property Miscellaneous Revenue     | -                      | -                   | -                    | 0.0%<br>0.0%            | -                        | -                        | -                     | -                        | -                      | 0.0%<br>0.0%  |                         | -        |
| Miscellaneous Revenue                                | -                      | -                   | -                    | 0.0%                    | -                        | -                        | -                     | -                        | -                      | 0.0%          | -                       | <u>-</u> |
| Total Other Revenue                                  |                        | -                   | -                    | 0.0%                    | -                        | -                        | -                     | -                        | -                      | 0.0%          | -                       |          |
| Transfers From Other Funds & Units                   | 268,700                | 22,392              | 14,580               | 65.1%                   | 7,812                    | 229,000                  | 19,083                | 5,430                    | 5,430                  | 28.5%         | 13,653                  | (9,150)  |
| TOTAL REVENUE & TRANSFERS                            | 268,700                | 22,392              | 14,580               | 65.1%                   | 7,812                    | 229,000                  | 19,083                | 5,430                    | 5,430                  | 28.5%         | 13,653                  | (9,150)  |

### Parks Parks Resale Inventory

| Groups                             | Prior Annual<br>Budget | Prior YTD<br>Budget | Prior YTD<br>Actuals | Prior YTD<br>Variance % | Prior YTD<br>Variance \$ | Current Annual<br>Budget | Current YTD<br>Budget | Current Month<br>Actuals | Current YTD<br>Actuals |        | Current YTD<br>Variance \$ A |         |
|------------------------------------|------------------------|---------------------|----------------------|-------------------------|--------------------------|--------------------------|-----------------------|--------------------------|------------------------|--------|------------------------------|---------|
| EXPENSES & TRANSFERS:              |                        |                     |                      |                         |                          | <u> </u>                 |                       |                          |                        |        |                              |         |
| Salaries:                          |                        |                     |                      |                         |                          |                          |                       |                          |                        |        |                              |         |
| Regular Pay                        | -                      | -                   | -                    | 0.0%                    | -                        | -                        | -                     | -                        | -                      | 0.0%   | -                            | -       |
| Overtime                           | -                      | -                   | -                    | 0.0%                    | -                        | -                        | -                     | -                        | -                      | 0.0%   | -                            | -       |
| All Other Salary Codes             |                        |                     | -                    | 0.0%                    | _                        |                          |                       |                          | -                      | 0.0%   |                              |         |
| Total Salaries                     |                        | -                   | -                    | 0.0%                    | -                        | -                        | -                     | -                        | -                      | 0.0%   | -                            |         |
| Fringes                            |                        | -                   | -                    | 0.0%                    | -                        | -                        | -                     | -                        | -                      | 0.0%   | -                            |         |
| Other Expenses:                    |                        |                     |                      |                         |                          |                          |                       |                          |                        |        |                              |         |
| Utilities                          | _                      | _                   | _                    | 0.0%                    | _                        | _                        | _                     | _                        | _                      | 0.0%   | _                            | _       |
| Professional & Purchased Services  | _                      | _                   | _                    | 0.0%                    | -                        | _                        | _                     | -                        | _                      | 0.0%   | -                            | -       |
| Travel, Tuition & Dues             | -                      | -                   | _                    | 0.0%                    | -                        | -                        | -                     | -                        | -                      | 0.0%   | -                            | -       |
| Communications                     | -                      | -                   | -                    | 0.0%                    | -                        | -                        | -                     | -                        | -                      | 0.0%   | -                            | -       |
| Repairs & Maintenance Services     | -                      | -                   | -                    | 0.0%                    | -                        | -                        | -                     | -                        | -                      | 0.0%   | -                            | -       |
| Internal Service Fees              | -                      | -                   | -                    | 0.0%                    | -                        | -                        | -                     | -                        | -                      | 0.0%   | -                            | -       |
| All Other Expenses                 | 1,425,000              | 118,750             | 34,929               | 29.4%                   | 83,821                   | 1,425,000                | 118,750               | 61,141                   | 61,141                 | 51.5%  | 57,609                       | 26,212  |
| Total Other Expenses               | 1,425,000              | 118,750             | 34,929               | 29.4%                   | 83,821                   | 1,425,000                | 118,750               | 61,141                   | 61,141                 | 51.5%  | 57,609                       | 26,212  |
| Transfers to Other Funds & Units   | 725,000                | 60,417              | -                    | 0.0%                    | 60,417                   | 725,000                  | 60,417                | 437,386                  | 437,386                | 723.9% | (376,969)                    | 437,386 |
| TOTAL EXPENSES & TRANSFERS         | 2,150,000              | 179,167             | 34,929               | 19.5%                   | 144,238                  | 2,150,000                | 179,167               | 498,527                  | 498,527                | 278.2% | (319,360)                    | 463,598 |
| REVENUES & TRANSFERS:              |                        |                     |                      |                         |                          |                          |                       |                          |                        |        |                              |         |
| Charges, Commissions & Fees        | 2,150,000              | 179,167             | 119,431              | 66.7%                   | 59,736                   | 550,000                  | 45,833                | 271,541                  | 271,541                | 592.5% | (225,708)                    | 152,110 |
| Other Governments & Agencies:      |                        |                     |                      |                         |                          |                          |                       |                          |                        |        |                              |         |
| Federal Direct                     | -                      | -                   | -                    | 0.0%                    | -                        | -                        | -                     | -                        | -                      | 0.0%   | -                            | -       |
| Fed Through State Pass-Through     | -                      | -                   | -                    | 0.0%                    | -                        | -                        | -                     | -                        | -                      | 0.0%   | -                            | -       |
| Fed Through Other Pass-Through     | -                      | -                   | -                    | 0.0%                    | -                        | -                        | -                     | =                        | -                      | 0.0%   | -                            | -       |
| State Direct                       | -                      | -                   | -                    | 0.0%                    | -                        | -                        | -                     | -                        | -                      | 0.0%   | -                            | -       |
| Other Government & Agencies        |                        | -                   | -                    | 0.0%                    | _                        | -                        | -                     | -                        | -                      | 0.0%   | -                            |         |
| Total Other Governments & Agencies |                        | -                   | -                    | 0.0%                    | -                        | -                        | -                     | -                        | -                      | 0.0%   | -                            |         |
| Other Revenue:                     |                        |                     |                      |                         |                          |                          |                       |                          |                        |        |                              |         |
| Property Taxes                     | _                      | -                   | _                    | 0.0%                    | _                        | -                        | <u>-</u>              | <u>-</u>                 | <u>-</u>               | 0.0%   | -                            | _       |
| Local Option Sales Tax             | -                      | _                   | _                    | 0.0%                    | _                        | _                        | _                     | _                        | _                      | 0.0%   | _                            | _       |
| Other Tax, Licences & Permits      | _                      | _                   | _                    | 0.0%                    | _                        | _                        | _                     | _                        | _                      | 0.0%   | _                            | _       |
| Fines, Forfeits & Penalties        | -                      | -                   | _                    | 0.0%                    | -                        | _                        | -                     | -                        | -                      | 0.0%   | -                            | -       |
| Compensation from Property         | -                      | -                   | -                    | 0.0%                    | -                        | -                        | -                     | -                        | -                      | 0.0%   | -                            | -       |
| Miscellaneous Revenue              |                        | -                   | 70                   | 100.0%                  | (70)                     | 1,600,000                | 133,333               | 64                       | 64                     | 0.0%   | 133,269                      | (6)     |
| Total Other Revenue                |                        | -                   | 70                   | 100.0%                  | (70)                     | 1,600,000                | 133,333               | 64                       | 64                     | 0.0%   | 133,269                      | (6)     |
| Transfers From Other Funds & Units |                        | -                   | -                    | 0.0%                    | -                        | -                        | -                     | -                        | -                      | 0.0%   | -                            |         |
| TOTAL REVENUE & TRANSFERS          | 2,150,000              | 179,167             | 119,501              | 66.7%                   | 59,666                   | 2,150,000                | 179,167               | 271,605                  | 271,605                | 151.6% | (92,438)                     | 152,104 |

#### Parks Parks Special Projects

| Groups   | Prior Annual<br>Budget | Prior YTD<br>Budget | Prior YTD<br>Actuals | Prior YTD<br>Variance % | Prior YTD<br>Variance \$              | Current Annual<br>Budget | Current YTD<br>Budget | Current Month<br>Actuals | Current YTD<br>Actuals |                |                                       | FY22-FY21<br>Act. Variance |
|--|------------------------|---------------------|----------------------|-------------------------|---------------------------------------|--------------------------|-----------------------|--------------------------|------------------------|----------------|---------------------------------------|----------------------------|
| EXPENSES & TRANSFERS:                                  |                        |                     |                      |                         | , , , , , , , , , , , , , , , , , , , |                          |                       |                          |                        |                | , , , , , , , , , , , , , , , , , , , |                            |
| Salaries:  |                        |                     |                      |                         |                                       |                          |                       |                          |                        |                |                                       |                            |
| Regular Pay  | 80,300                 | 6,692               | 2,696                | 40.3%                   |                                       | 42,900                   | 3,575                 | 8,275                    | 8,275                  | 231.5%         | (4,700)                               | 5,579                      |
| Overtime   | -                      | -                   | -                    | 0.0%                    |                                       | -                        | -                     | - (4.00=)                | -                      | 0.0%           | -                                     | -                          |
| All Other Salary Codes                                 | -                      | -                   | (288)                | 100.0%                  | 288                                   | -                        | -                     | (1,225)                  | (1,225)                | 100.0%         | 1,225                                 | (937)                      |
| Total Salaries   | 80,300                 | 6,692               | 2,408                | 36.0%                   | 4,284                                 | 42,900                   | 3,575                 | 7,050                    | 7,050                  | 197.2%         | (3,475)                               | 4,642                      |
| Fringes  | 4,700                  | 392                 | 369                  | 94.2%                   | 23                                    | 3,400                    | 283                   | 845                      | 845                    | 298.2%         | (562)                                 | 476                        |
| Other Expenses:  |                        |                     |                      |                         |                                       |                          |                       |                          |                        |                |                                       |                            |
| Utilities  | -                      | -                   | -                    | 0.0%                    |                                       | -                        | -                     | -                        | -                      | 0.0%           |                                       | -                          |
| Professional & Purchased Services                      | 89,500                 | 7,458               | -                    | 0.0%                    |                                       | -                        | -                     | 5,079                    | 5,079                  | 100.0%         | (5,079)                               | 5,079                      |
| Travel, Tuition & Dues                                 | 800                    | 67                  | -                    | 0.0%                    |                                       | -                        | -                     | -                        | -                      | 0.0%           | -                                     | -                          |
| Communications   | -                      | -                   | -                    | 0.0%                    |                                       | -                        | -                     | -                        | -                      | 0.0%           | -                                     | -                          |
| Repairs & Maintenance Services                         | 400                    | 33                  | -                    | 0.0%                    |                                       | -                        | -                     | -                        | -                      | 0.0%           | -                                     | -                          |
| Internal Service Fees All Other Expenses               | 538,600                | -<br>44,883         | (896)                | 0.0%<br>-2.0%           |                                       | 96,800                   | -<br>8,067            | 9,705                    | -<br>9,705             | 0.0%<br>120.3% | (1,638)                               | -<br>10,601                |
| Total Other Expenses                                   | 629,300                | 52,442              | (896)                |                         | ,                                     | 96,800                   | 8,067                 | 14,784                   | 14,784                 | 183.3%         |                                       | 15,680                     |
| -  | 020,000                | 02,442              | (000)                |                         | •                                     | 00,000                   | 0,007                 | 14,104                   | 14,704                 |                |                                       | 10,000                     |
| Transfers to Other Funds & Units                       |                        | -                   | -                    | 0.0%                    | -                                     | <u> </u>                 | -                     | -                        | -                      | 0.0%           | -                                     |                            |
| TOTAL EXPENSES & TRANSFERS                             | 714,300                | 59,525              | 1,881                | 3.2%                    | 57,644                                | 143,100                  | 11,925                | 22,679                   | 22,679                 | 190.2%         | (10,754)                              | 20,798                     |
| REVENUES & TRANSFERS:                                  |                        |                     |                      |                         |                                       |                          |                       |                          |                        |                |                                       |                            |
|  |                        |                     |                      |                         |                                       |                          |                       |                          |                        |                |                                       |                            |
| Charges, Commissions & Fees                            | 147,800                | 12,317              | -                    | 0.0%                    | 12,317                                | 87,800                   | 7,317                 | 28,060                   | 28,060                 | 383.5%         | (20,743)                              | 28,060                     |
| Other Governments & Agencies:                          |                        |                     |                      |                         |                                       |                          |                       |                          |                        |                |                                       |                            |
| Federal Direct   | -                      | -                   | -                    | 0.0%                    |                                       | -                        | -                     | -                        | -                      | 0.0%           | -                                     | -                          |
| Fed Through State Pass-Through                         | -                      | -                   | -                    | 0.0%                    |                                       | -                        | -                     | -                        | -                      | 0.0%           | -                                     | -                          |
| Fed Through Other Pass-Through                         | -                      | -                   | -                    | 0.0%                    |                                       | -                        | -                     | -                        | -                      | 0.0%           | -                                     | -                          |
| State Direct Other Government & Agencies               | -                      | -                   | -                    | 0.0%<br>0.0%            |                                       | -                        | -                     | -                        | -                      | 0.0%<br>0.0%   | -                                     | -                          |
|  |                        |                     |                      |                         |                                       |                          |                       |                          |                        |                |                                       |                            |
| Total Other Governments & Agencies                     |                        | -                   | -                    | 0.0%                    | -                                     | -                        | -                     | -                        | -                      | 0.0%           | -                                     |                            |
| Other Revenue:   |                        |                     |                      |                         |                                       |                          |                       |                          |                        |                |                                       |                            |
| Property Taxes   | -                      | -                   | -                    | 0.0%                    |                                       | -                        | -                     | -                        | -                      | 0.0%           |                                       | -                          |
| Local Option Sales Tax                                 | -                      | -                   | -                    | 0.0%                    |                                       | -                        | -                     | -                        | -                      | 0.0%           | -                                     | -                          |
| Other Tax, Licences & Permits                          | -                      | -                   | -                    | 0.0%                    |                                       | -                        | -                     | -                        | -                      | 0.0%           | -                                     | -                          |
| Fines, Forfeits & Penalties Compensation from Property | -                      | -                   | -                    | 0.0%<br>0.0%            |                                       | -<br>55,300              | 4,608                 | -                        | -                      | 0.0%<br>0.0%   |                                       | -                          |
| Miscellaneous Revenue                                  | 54,400                 | 4,533               | 146                  | 3.2%                    |                                       | -                        | 4,000                 | 4,014                    | 4,014                  | 100.0%         |                                       | 3,868                      |
| Total Other Revenue                                    | 54,400                 | 4,533               | 146                  | 3.2%                    |                                       | 55,300                   | 4,608                 | 4,014                    | 4,014                  | 87.1%          |                                       | 3,868                      |
|  |                        | 7,000               | 170                  |                         |                                       | 33,300                   | 7,000                 | 7,014                    | 7,014                  |                |                                       | J,000                      |
| Transfers From Other Funds & Units                     |                        | -                   | -                    | 0.0%                    | -                                     | -                        | -                     | -                        | -                      | 0.0%           | -                                     |                            |
| TOTAL REVENUE & TRANSFERS                              | 202,200                | 16,850              | 146                  | 0.9%                    | 16,704                                | 143,100                  | 11,925                | 32,074                   | 32,074                 | 269.0%         | (20,149)                              | 31,928                     |

#### Planning Commission Advance Planning & Research

| Groups   | Prior Annual<br>Budget | Prior YTD<br>Budget | Prior YTD<br>Actuals | Prior YTD<br>Variance % | Prior YTD<br>Variance \$ | Current Annual<br>Budget | Current YTD<br>Budget | Current Month<br>Actuals | Current YTD<br>Actuals |                |          | FY22-FY21<br>Act. Variance |
|--|------------------------|---------------------|----------------------|-------------------------|--------------------------|--------------------------|-----------------------|--------------------------|------------------------|----------------|----------|----------------------------|
| EXPENSES & TRANSFERS:  |                        |                     |                      |                         |                          |                          |                       |                          |                        |                |          | _                          |
| Salaries:  |                        |                     |                      |                         |                          |                          |                       |                          |                        |                |          |                            |
| Regular Pay  | -                      | -                   | -                    | 0.0%                    | -                        | -                        | -                     | -                        | -                      | 0.0%           | -        | -                          |
| Overtime   | -                      | -                   | -                    | 0.0%                    | -                        | -                        | -                     | -                        | -                      | 0.0%           | -        | -                          |
| All Other Salary Codes   | -                      | -                   | -                    | 0.0%                    | -                        | -                        | -                     | -                        | -                      | 0.0%           | -        |                            |
| Total Salaries   |                        | -                   | -                    | 0.0%                    | -                        | -                        | -                     | -                        | -                      | 0.0%           | -        |                            |
| Fringes  |                        | -                   | -                    | 0.0%                    | -                        | -                        | -                     | -                        | -                      | 0.0%           | -        |                            |
| Other Expenses:  |                        |                     |                      | 0.00/                   |                          |                          |                       |                          |                        | 0.00/          |          |                            |
| Utilities<br>Professional & Purchased Services   | -<br>190,000           | -<br>15,833         | -                    | 0.0%<br>0.0%            | -<br>15,833              | 240,000                  | 20,000                | -                        | -                      | 0.0%<br>0.0%   | 20,000   | -                          |
| Travel, Tuition & Dues   | -                      | -                   | _                    | 0.0%                    | -                        | 240,000                  | -                     | <u>-</u>                 | -                      | 0.0%           | 20,000   | <u>-</u>                   |
| Communications   | -                      | _                   | -                    | 0.0%                    | -                        | -                        | -                     | -                        | -                      | 0.0%           | -        | -                          |
| Repairs & Maintenance Services   | -                      | -                   | -                    | 0.0%                    | -                        | -                        | -                     | -                        | -                      | 0.0%           | -        | -                          |
| Internal Service Fees  | -                      | -                   | -                    | 0.0%                    | -                        | -                        | -                     | -                        | -                      | 0.0%           | -        | -                          |
| All Other Expenses   |                        | -                   | -                    | 0.0%                    |                          | -                        | -                     | -                        | -                      | 0.0%           | -        | <u> </u>                   |
| Total Other Expenses   | 190,000                | 15,833              | -                    | 0.0%                    | 15,833                   | 240,000                  | 20,000                | -                        | -                      | 0.0%           | 20,000   |                            |
| Transfers to Other Funds & Units   |                        | -                   | -                    | 0.0%                    | -                        | -                        | -                     | -                        | -                      | 0.0%           | -        |                            |
| TOTAL EXPENSES & TRANSFERS   | 190,000                | 15,833              |                      | 0.0%                    | 15,833                   | 240,000                  | 20,000                | -                        |                        | 0.0%           | 20,000   |                            |
| REVENUES & TRANSFERS:  |                        |                     |                      |                         |                          |                          |                       |                          |                        |                |          |                            |
|  |                        |                     |                      |                         |                          |                          |                       |                          |                        |                |          |                            |
| Charges, Commissions & Fees  |                        | -                   | -                    | 0.0%                    | -                        | -                        | -                     | -                        | -                      | 0.0%           | -        | -                          |
| Other Governments & Agencies:  |                        |                     |                      |                         |                          |                          |                       |                          |                        |                |          |                            |
| Federal Direct   | -                      | -                   | -                    | 0.0%                    | -                        | -                        | -                     | -                        | -                      | 0.0%           | -        | -                          |
| Fed Through State Pass-Through   | -                      | -                   | -                    | 0.0%                    | -                        | -                        | -                     | -                        | -                      | 0.0%           | -        | -                          |
| Fed Through Other Pass-Through   | -                      | -                   | -                    | 0.0%                    | -                        | -                        | -                     | -                        | -                      | 0.0%           | -        | -                          |
| State Direct Other Government & Agencies   | -                      | -<br>-              | -                    | 0.0%<br>0.0%            | -                        | -                        | -                     | -                        | -                      | 0.0%<br>0.0%   | -<br>-   | -                          |
| Other Government & Agencies  |                        |                     |                      | 0.070                   |                          | <u>-</u>                 |                       |                          |                        | 0.070          |          |                            |
| Total Other Governments & Agencies   |                        | -                   | -                    | 0.0%                    | -                        | -                        | -                     | -                        | -                      | 0.0%           | -        |                            |
| Other Revenue:   |                        |                     |                      |                         |                          |                          |                       |                          |                        |                |          |                            |
| Property Taxes   | -                      | -                   | -                    | 0.0%                    | -                        | -                        | -                     | -                        | -                      | 0.0%           | -        | -                          |
| Local Option Sales Tax   | -                      | -                   | -                    | 0.0%                    | -                        | -                        | -                     | -                        | -                      | 0.0%           | -        | -                          |
| Other Tax, Licences & Permits  | -                      | -                   | -                    | 0.0%                    | -                        | -                        | -                     | -                        | -                      | 0.0%           | -        | -                          |
| Fines, Forfeits & Penalties  | -                      | -                   | -                    | 0.0%                    | -                        | -                        | -                     | -                        | -                      | 0.0%           | -        | -                          |
| Compensation from Property Miscellaneous Revenue   | -                      | -                   | 34                   | 0.0%<br>100.0%          | (34)                     | -                        | -                     | -<br>16                  | -<br>16                | 0.0%<br>100.0% | (16)     | -<br>(18)                  |
| Wilder in the second of the se |                        |                     |                      | 100.070                 | (0.7                     |                          |                       |                          |                        | 100.070        | (10)     | (107                       |
| Total Other Revenue  |                        | -                   | 34                   | 100.0%                  | (34)                     | -                        | -                     | 16                       | 16                     | 100.0%         | (16)     | (18)                       |
| Transfers From Other Funds & Units   | 50,000                 | 4,167               | -                    | 0.0%                    | 4,167                    | 50,000                   | 4,167                 | 50,000                   | 50,000                 | 1200.0%        | (45,833) | 50,000                     |
| TOTAL REVENUE & TRANSFERS  | 50,000                 | 4,167               | 34                   | 0.8%                    | 4,133                    | 50,000                   | 4,167                 | 50,016                   | 50,016                 | 1200.4%        | (45,849) | 49,982                     |

#### Planning Commission Metro Area Computer Mapping

| Groups   | Prior Annual<br>Budget | Prior YTD<br>Budget | Prior YTD<br>Actuals | Prior YTD<br>Variance % | Prior YTD<br>Variance \$ | Current Annual<br>Budget | Current YTD<br>Budget | Current Month<br>Actuals | Current YTD<br>Actuals |              |           | FY22-FY21<br>Act. Variance |
|--|------------------------|---------------------|----------------------|-------------------------|--------------------------|--------------------------|-----------------------|--------------------------|------------------------|--------------|-----------|----------------------------|
| EXPENSES & TRANSFERS:                                |                        |                     |                      |                         |                          |                          |                       |                          |                        |              |           |                            |
| Salaries:  |                        |                     |                      |                         |                          |                          |                       |                          |                        |              |           |                            |
| Regular Pay  | -                      | -                   | -                    | 0.0%                    | -                        | -                        | -                     | -                        | -                      | 0.0%         | -         | -                          |
| Overtime   | -                      | -                   | -                    | 0.0%                    | -                        | -                        | -                     | -                        | -                      | 0.0%         | -         | -                          |
| All Other Salary Codes                               |                        | -                   | -                    | 0.0%                    | -                        | -                        | -                     | -                        | -                      | 0.0%         | -         | <del>-</del>               |
| Total Salaries                                       |                        | -                   |                      | 0.0%                    |                          | -                        |                       |                          | -                      | 0.0%         | -         |                            |
| Fringes  |                        | -                   | -                    | 0.0%                    | -                        | -                        | -                     | -                        | -                      | 0.0%         | -         |                            |
| Other Expenses:                                      |                        |                     |                      |                         |                          |                          |                       |                          |                        |              |           |                            |
| Utilities  | -                      | -                   | -                    | 0.0%                    | -                        | -                        | -                     | -                        | -                      | 0.0%         | -         | -                          |
| Professional & Purchased Services                    | 71,600                 | 5,967               | -                    | 0.0%                    | 5,967                    | 71,600                   | 5,967                 | -                        | -                      | 0.0%         | 5,967     | -                          |
| Travel, Tuition & Dues                               | -                      | -                   | -                    | 0.0%                    | -                        | -                        | -                     | -                        | -                      | 0.0%         | -         | -                          |
| Communications                                       | -                      | -                   | -                    | 0.0%                    | -                        | -                        | -                     | -                        | -                      | 0.0%         | -         | -                          |
| Repairs & Maintenance Services Internal Service Fees | -                      | -                   | -                    | 0.0%<br>0.0%            | -                        | -                        | -                     | -                        | -                      | 0.0%<br>0.0% | -         | -                          |
| All Other Expenses                                   | 10,000                 | 833                 | -<br>61              | 7.3%                    | -<br>772                 | 10,000                   | 833                   | 66,518                   | 66,518                 | 7982.2%      | (65,685)  | -<br>66,457                |
| Total Other Expenses                                 | 81,600                 | 6,800               | 61                   | 0.9%                    | 6,739                    | 81,600                   | 6,800                 | 66,518                   | 66,518                 | 978.2%       | (59,718)  | 66,457                     |
| •  |                        | - <b>,</b>          |                      |                         | -,                       | . ,                      | .,                    | 7                        |                        |              | (,        |                            |
| Transfers to Other Funds & Units                     |                        | -                   | -                    | 0.0%                    | -                        | -                        | -                     | -                        | -                      | 0.0%         | -         |                            |
| TOTAL EXPENSES & TRANSFERS                           | 81,600                 | 6,800               | 61                   | 0.9%                    | 6,739                    | 81,600                   | 6,800                 | 66,518                   | 66,518                 | 978.2%       | (59,718)  | 66,457                     |
| REVENUES & TRANSFERS:                                |                        |                     |                      |                         |                          |                          |                       |                          |                        |              |           |                            |
| Charges, Commissions & Fees                          | 81,600                 | 6,800               | 675                  | 9.9%                    | 6,125                    | 43,800                   | 3,650                 | 2,185                    | 2,185                  | 59.9%        | 1,465     | 1,510                      |
| Other Governments & Agencies:                        |                        |                     |                      |                         |                          |                          |                       |                          |                        |              |           |                            |
| Federal Direct                                       | _                      | _                   | _                    | 0.0%                    | _                        | _                        | _                     | _                        | _                      | 0.0%         | _         | _                          |
| Fed Through State Pass-Through                       | _                      | _                   | _                    | 0.0%                    | _                        | _                        | _                     | -                        | _                      | 0.0%         | _         | _                          |
| Fed Through Other Pass-Through                       | _                      | -                   | _                    | 0.0%                    | -                        | -                        | -                     | -                        | -                      | 0.0%         | -         | -                          |
| State Direct   | -                      | -                   | -                    | 0.0%                    | -                        | -                        | -                     | -                        | -                      | 0.0%         | -         | -                          |
| Other Government & Agencies                          |                        | -                   | -                    | 0.0%                    | -                        | -                        | -                     | -                        | -                      | 0.0%         | -         | -                          |
| Total Other Governments & Agencies                   |                        |                     |                      | 0.0%                    |                          | -                        |                       | -                        |                        | 0.0%         | _         |                            |
| Other Revenue:                                       |                        |                     |                      |                         |                          |                          |                       |                          |                        |              |           |                            |
| Property Taxes                                       | -                      | -                   | -                    | 0.0%                    | -                        | -                        | -                     | -                        | -                      | 0.0%         | -         | -                          |
| Local Option Sales Tax                               | -                      | -                   | -                    | 0.0%                    | -                        | -                        | -                     | -                        | -                      | 0.0%         | -         | -                          |
| Other Tax, Licences & Permits                        | -                      | -                   | -                    | 0.0%                    | -                        | -                        | -                     | -                        | -                      | 0.0%         | -         | -                          |
| Fines, Forfeits & Penalties                          | -                      | -                   | -                    | 0.0%                    | -                        | -                        | -                     | -                        | -                      | 0.0%         | -         | -                          |
| Compensation from Property Miscellaneous Revenue     | -                      | -                   | -<br>94              | 0.0%                    | - (0.4)                  | -                        | -                     | -                        | 32                     | 0.0%         | -<br>(22) | - (60)                     |
| Miscellaneous Revenue                                |                        |                     | 94                   | 100.0%                  | (94)                     | <u> </u>                 | <u> </u>              | 32                       | 32                     | 100.0%       | (32)      | (62)                       |
| Total Other Revenue                                  |                        | -                   | 94                   | 100.0%                  | (94)                     | -                        | -                     | 32                       | 32                     | 100.0%       | (32)      | (62)                       |
| Transfers From Other Funds & Units                   |                        | -                   | -                    | 0.0%                    | -                        | -                        | -                     | -                        | -                      | 0.0%         | -         |                            |
| TOTAL REVENUE & TRANSFERS                            | 81,600                 | 6,800               | 769                  | 11.3%                   | 6,031                    | 43,800                   | 3,650                 | 2,217                    | 2,217                  | 60.7%        | 1,433     | 1,448                      |

**Police**Police Donations Fund

| Groups                             | Prior Annual<br>Budget | Prior YTD<br>Budget | Prior YTD<br>Actuals | Prior YTD<br>Variance % | Prior YTD<br>Variance \$ | Current Annual<br>Budget | Current YTD<br>Budget | Current Month<br>Actuals | Current YTD<br>Actuals | Current YTD Variance % |     | FY22-FY21<br>Act. Variance |
|------------------------------------|------------------------|---------------------|----------------------|-------------------------|--------------------------|--------------------------|-----------------------|--------------------------|------------------------|------------------------|-----|----------------------------|
| EXPENSES & TRANSFERS:              |                        |                     |                      |                         |                          |                          |                       |                          |                        |                        |     |                            |
| Salaries:                          |                        |                     |                      |                         |                          |                          |                       |                          |                        |                        |     |                            |
| Regular Pay                        | -                      | -                   | -                    | 0.0%                    | -                        | -                        | -                     | -                        | -                      | 0.0%                   | -   | -                          |
| Overtime                           | -                      | -                   | -                    | 0.0%                    | -                        | -                        | -                     | -                        | -                      | 0.0%                   | -   | -                          |
| All Other Salary Codes             |                        | -                   | -                    | 0.0%                    | -                        | -                        | -                     | -                        | -                      | 0.0%                   | -   |                            |
| Total Salaries                     |                        | -                   | -                    | 0.0%                    | -                        | -                        | -                     | -                        | -                      | 0.0%                   | -   | <u> </u>                   |
| Fringes                            |                        | -                   | -                    | 0.0%                    | -                        | -                        | -                     | -                        | -                      | 0.0%                   | -   | -                          |
| Other Expenses:                    |                        |                     |                      |                         |                          |                          |                       |                          |                        |                        |     |                            |
| Utilities                          | -                      | -                   | -                    | 0.0%                    | _                        | -                        | -                     | _                        | _                      | 0.0%                   | -   | _                          |
| Professional & Purchased Services  | -                      | -                   | -                    | 0.0%                    | -                        | -                        | -                     | _                        | -                      | 0.0%                   | -   | _                          |
| Travel, Tuition & Dues             | _                      | -                   | -                    | 0.0%                    | -                        | -                        | -                     | -                        | -                      | 0.0%                   | -   | -                          |
| Communications                     | 2,000                  | 167                 | -                    | 0.0%                    | 167                      | 2,000                    | 167                   | -                        | -                      | 0.0%                   | 167 | -                          |
| Repairs & Maintenance Services     | , <u>-</u>             | -                   | -                    | 0.0%                    | -                        | , <u>-</u>               | -                     | -                        | -                      | 0.0%                   | -   | -                          |
| Internal Service Fees              | _                      | -                   | _                    | 0.0%                    | _                        | -                        | -                     | -                        | -                      | 0.0%                   | _   | _                          |
| All Other Expenses                 | 6,500                  | 542                 | -                    | 0.0%                    | 542                      | 6,500                    | 542                   | -                        | -                      | 0.0%                   | 542 |                            |
| Total Other Expenses               | 8,500                  | 708                 | -                    | 0.0%                    | 708                      | 8,500                    | 708                   | -                        | -                      | 0.0%                   | 708 | -                          |
| Transfers to Other Funds & Units   |                        | -                   | -                    | 0.0%                    | -                        | -                        | -                     | -                        | -                      | 0.0%                   | -   |                            |
| TOTAL EXPENSES & TRANSFERS         | 8,500                  | 708                 |                      | 0.0%                    | 708                      | 8,500                    | 708                   | -                        |                        | 0.0%                   | 708 |                            |
| REVENUES & TRANSFERS:              |                        |                     |                      |                         |                          |                          |                       |                          |                        |                        |     |                            |
| Charges, Commissions & Fees        |                        | -                   | -                    | 0.0%                    | -                        | -                        | -                     | -                        | -                      | 0.0%                   | -   | -                          |
| Other Governments & Agencies:      |                        |                     |                      |                         |                          |                          |                       |                          |                        |                        |     |                            |
| Federal Direct                     | -                      | -                   | -                    | 0.0%                    | -                        | -                        | -                     | -                        | -                      | 0.0%                   | -   | -                          |
| Fed Through State Pass-Through     | -                      | -                   | -                    | 0.0%                    | -                        | -                        | -                     | -                        | -                      | 0.0%                   | -   | -                          |
| Fed Through Other Pass-Through     | -                      | -                   | -                    | 0.0%                    | -                        | -                        | -                     | -                        | -                      | 0.0%                   | -   | -                          |
| State Direct                       | -                      | -                   | -                    | 0.0%                    | -                        | -                        | -                     | -                        | -                      | 0.0%                   | -   | -                          |
| Other Government & Agencies        |                        | -                   | -                    | 0.0%                    | -                        | -                        | -                     | -                        | -                      | 0.0%                   | -   | <u>-</u>                   |
| Total Other Governments & Agencies |                        | -                   | -                    | 0.0%                    | -                        | -                        | -                     | -                        | -                      | 0.0%                   | -   |                            |
| Other Revenue:                     |                        |                     |                      |                         |                          |                          |                       |                          |                        |                        |     |                            |
| Property Taxes                     | -                      | -                   | -                    | 0.0%                    | -                        | -                        | _                     | _                        | _                      | 0.0%                   | -   | -                          |
| Local Option Sales Tax             | _                      | _                   | _                    | 0.0%                    | _                        | _                        | -                     | _                        | _                      | 0.0%                   | _   | _                          |
| Other Tax, Licences & Permits      | _                      | _                   | _                    | 0.0%                    | _                        | _                        | -                     | _                        | _                      | 0.0%                   | _   | _                          |
| Fines, Forfeits & Penalties        | _                      | _                   | _                    | 0.0%                    | _                        | _                        | -                     | _                        | _                      | 0.0%                   | _   | _                          |
| Compensation from Property         | -                      | -                   | _                    | 0.0%                    | _                        | -                        | -                     | _                        | _                      | 0.0%                   | _   | -                          |
| Miscellaneous Revenue              |                        | -                   | 3                    | 100.0%                  | (3)                      | -                        | -                     | 2                        | 2                      | 100.0%                 | (2  | ) (1)                      |
| Total Other Revenue                |                        | -                   | 3                    | 100.0%                  | (3)                      | -                        | -                     | 2                        | 2                      | 100.0%                 | (2) | ) (1)                      |
| Transfers From Other Funds & Units |                        | -                   | -                    | 0.0%                    | -                        | -                        | -                     | -                        | -                      | 0.0%                   | -   |                            |
| TOTAL REVENUE & TRANSFERS          |                        |                     | 3                    | 100.0%                  | (3)                      | -                        | -                     | 2                        | 2                      | 100.0%                 | (2  | <u>(1)</u>                 |

#### Police Grant Funds

| Groups   | Prior Annual<br>Budget | Prior YTD<br>Budget | Prior YTD<br>Actuals | Prior YTD<br>Variance % | Prior YTD<br>Variance \$ | Current Annual<br>Budget | Current YTD<br>Budget | Current Month<br>Actuals | Current YTD<br>Actuals |                 |                   | FY22-FY21<br>Act. Variance |
|--|------------------------|---------------------|----------------------|-------------------------|--------------------------|--------------------------|-----------------------|--------------------------|------------------------|-----------------|-------------------|----------------------------|
| EXPENSES & TRANSFERS:                          |                        |                     |                      |                         |                          |                          |                       |                          |                        |                 |                   |                            |
| Salaries:                                      |                        |                     |                      |                         |                          |                          |                       |                          |                        |                 |                   |                            |
| Regular Pay                                    | 670,500                | 55,875              | 32,539               | 58.2%                   | 23,336                   | 546,900                  | 45,575                | 32,503                   | 32,503                 | 71.3%           | 13,072            | (36)                       |
| Overtime All Other Salary Codes                | 459,400<br>-           | 38,283              | 32,628<br>4,993      | 85.2%<br>100.0%         | 5,655<br>(4,993)         | 1,017,000                | 84,750<br>-           | 45,456<br>5,792          | 45,456<br>5,792        | 53.6%<br>100.0% | 39,294<br>(5,792) | 12,828<br>799              |
| 7 iii Other Salary Socies                      |                        |                     | 4,000                | 100.070                 | (4,000)                  |                          |                       | 0,102                    | 0,702                  | 100.070         | (0,102)           | 700                        |
| Total Salaries                                 | 1,129,900              | 94,158              | 70,160               | 74.5%                   | 23,998                   | 1,563,900                | 130,325               | 83,751                   | 83,751                 | 64.3%           | 46,574            | 13,591                     |
| Fringes  | 479,900                | 39,992              | 25,484               | 63.7%                   | 14,508                   | 529,000                  | 44,083                | 30,622                   | 30,622                 | 69.5%           | 13,461            | 5,138                      |
| Other Expenses:                                |                        |                     |                      |                         |                          |                          |                       |                          |                        |                 |                   |                            |
| Utilities                                      | <del>-</del>           | -                   | -                    | 0.0%                    | -                        | <del>-</del>             | <del>-</del>          | <u>-</u>                 | <u>-</u>               | 0.0%            | -                 | <u>-</u>                   |
| Professional & Purchased Services              | 28,900                 | 2,408               | -                    | 0.0%                    | 2,408                    | 25,400                   | 2,117                 | 4,500                    | 4,500                  | 212.6%          | (2,383)           |                            |
| Travel, Tuition & Dues Communications          | 642,600<br>22,500      | 53,550<br>1,875     | 1,204<br>(1,000)     | 2.2%<br>-53.3%          | 52,346<br>2,875          | 274,000<br>22,500        | 22,833<br>1,875       | 13,582                   | 13,582                 | 59.5%<br>0.0%   | 9,251<br>1,875    | 12,378<br>1,000            |
| Repairs & Maintenance Services                 | -                      | -                   | (1,000)              | 0.0%                    | 2,073                    | -                        | -                     | -<br>-                   | _                      | 0.0%            | -                 | -                          |
| Internal Service Fees                          | -                      | -                   | -                    | 0.0%                    | -                        | <del>-</del>             | -                     | -                        | _                      | 0.0%            | -                 | -                          |
| All Other Expenses                             | 1,371,100              | 114,258             | -                    | 0.0%                    | 114,258                  | 1,332,500                | 111,042               | 1,347                    | 1,347                  | 1.2%            | 109,695           | 1,347                      |
| Total Other Expenses                           | 2,065,100              | 172,092             | 204                  | 0.1%                    | 171,888                  | 1,654,400                | 137,867               | 19,429                   | 19,429                 | 14.1%           | 118,438           | 19,225                     |
| Transfers to Other Funds & Units               | 483,000                | 40,250              | -                    | 0.0%                    | 40,250                   | 262,500                  | 21,875                | -                        | -                      | 0.0%            | 21,875            |                            |
| TOTAL EXPENSES & TRANSFERS                     | 4,157,900              | 346,492             | 95,848               | 27.7%                   | 250,644                  | 4,009,800                | 334,150               | 133,802                  | 133,802                | 40.0%           | 200,348           | 37,954                     |
|  |                        |                     |                      |                         |                          |                          |                       |                          |                        |                 |                   |                            |
| REVENUES & TRANSFERS:                          |                        |                     |                      |                         |                          |                          |                       |                          |                        |                 |                   |                            |
| Charges, Commissions & Fees                    |                        |                     | -                    | 0.0%                    |                          | -                        | -                     | -                        | -                      | 0.0%            |                   |                            |
| Other Governments & Agencies:                  |                        |                     |                      |                         |                          |                          |                       |                          |                        |                 |                   |                            |
| Federal Direct                                 | 1,933,800              | 161,150             | (108,238)            |                         | 269,388                  | 2,217,000                | 184,750               | (490,444)                | (490,444)              | -265.5%         | 675,194           | (382,206)                  |
| Fed Through State Pass-Through                 | 970,200                | 80,850              | (154,120)            |                         | 234,970                  | 784,200                  | 65,350                | 48,397                   | 48,397                 | 74.1%           | 16,953            | 202,517                    |
| Fed Through Other Pass-Through<br>State Direct | -<br>783,700           | -<br>65,308         | -<br>(178,004)       | 0.0%<br>-272.6%         | 243,312                  | -<br>783,700             | -<br>65,308           | -<br>23,335              | 23,335                 | 0.0%<br>35.7%   | -<br>41,973       | 201,339                    |
| Other Government & Agencies                    | 763,700                | -                   | (170,004)            | 0.0%                    | -                        | 703,700                  | -                     | 23,333                   | 23,333                 | 0.0%            | 41,913            | 201,339                    |
| Total Other Governments & Agencies             | 3,687,700              | 307,308             | (440,362)            | -143.3%                 | 747,670                  | 3,784,900                | 315,408               | (418,712)                | (418,712)              | -132.8%         | 734,120           | 21,650                     |
| Other Revenue:                                 |                        |                     |                      |                         |                          |                          |                       |                          |                        |                 |                   |                            |
| Property Taxes                                 | _                      | _                   | _                    | 0.0%                    | _                        | _                        | _                     | _                        | _                      | 0.0%            | _                 | _                          |
| Local Option Sales Tax                         | _                      | <u>-</u>            | -                    | 0.0%                    | -                        | <u>-</u>                 | <u>-</u>              | -                        | _<br>_                 | 0.0%            | _                 | -                          |
| Other Tax, Licences & Permits                  | -                      | -                   | -                    | 0.0%                    | -                        | -                        | -                     | -                        | -                      | 0.0%            | -                 | -                          |
| Fines, Forfeits & Penalties                    | -                      | -                   | -                    | 0.0%                    | -                        | -                        | -                     | -                        | -                      | 0.0%            | -                 | -                          |
| Compensation from Property                     | -                      | -                   | -                    | 0.0%                    | - (00)                   | -                        | -                     | -                        | -                      | 0.0%            | - (50)            | -                          |
| Miscellaneous Revenue                          |                        | -                   | 32                   | 100.0%                  | (32)                     | -                        | -                     | 53                       | 53                     | 100.0%          | (53)              | 21                         |
| Total Other Revenue                            |                        |                     | 32                   | 100.0%                  | (32)                     | -                        | -                     | 53                       | 53                     | 100.0%          | (53)              | 21                         |
| Transfers From Other Funds & Units             | 181,500                | 15,125              | -                    | 0.0%                    | 15,125                   | 181,500                  | 15,125                | -                        | -                      | 0.0%            | 15,125            |                            |
| TOTAL REVENUE & TRANSFERS                      | 3,869,200              | 322,433             | (440,330)            | -136.6%                 | 762,763                  | 3,966,400                | 330,533               | (418,659)                | (418,659)              | -126.7%         | 749,192           | 21,671                     |

### Police Impound

| Groups                                      | Prior Annual<br>Budget | Prior YTD<br>Budget | Prior YTD<br>Actuals | Prior YTD<br>Variance % | Prior YTD<br>Variance \$ | Current Annual<br>Budget | Current YTD<br>Budget | Current Month<br>Actuals | Current YTD<br>Actuals |              |        | FY22-FY21<br>Act. Variance |
|---|------------------------|---------------------|----------------------|-------------------------|--------------------------|--------------------------|-----------------------|--------------------------|------------------------|--------------|--------|----------------------------|
| EXPENSES & TRANSFERS:                       |                        |                     |                      |                         |                          |                          |                       |                          |                        |              |        |                            |
| Salaries:                                   |                        |                     |                      |                         |                          |                          |                       |                          |                        |              |        |                            |
| Regular Pay                                 | -                      | -                   | -                    | 0.0%                    | -                        | -                        | -                     | -                        | -                      | 0.0%         | -      | -                          |
| Overtime                                    | -                      | -                   | -                    | 0.0%                    | -                        | -                        | -                     | -                        | -                      | 0.0%         | -      | -                          |
| All Other Salary Codes                      | -                      | -                   | -                    | 0.0%                    | -                        | -                        | -                     | -                        | -                      | 0.0%         | -      | <del>-</del>               |
| Total Salaries                              |                        | -                   | -                    | 0.0%                    | -                        | -                        | -                     | -                        | -                      | 0.0%         | -      |                            |
| Fringes                                     |                        | -                   | -                    | 0.0%                    | -                        | -                        | -                     | -                        | -                      | 0.0%         |        |                            |
| Other Expenses:                             |                        |                     |                      |                         |                          |                          |                       |                          |                        |              |        |                            |
| Utilities                                   | _                      | -                   | -                    | 0.0%                    | _                        | -                        | _                     | -                        | -                      | 0.0%         | -      | -                          |
| Professional & Purchased Services           | 375,000                | 31,250              | -                    | 0.0%                    | 31,250                   | 500,000                  | 41,667                | -                        | -                      | 0.0%         | 41,667 | -                          |
| Travel, Tuition & Dues                      | -                      | -                   | -                    | 0.0%                    | -                        | -                        | -                     | -                        | -                      | 0.0%         | -      | -                          |
| Communications                              | -                      | -                   | -                    | 0.0%                    | -                        | -                        | -                     | -                        | -                      | 0.0%         | -      | -                          |
| Repairs & Maintenance Services              | -                      | -                   | -                    | 0.0%                    | -                        | -                        | -                     | -                        | -                      | 0.0%         | -      | -                          |
| Internal Service Fees<br>All Other Expenses | -                      | -                   | -                    | 0.0%<br>0.0%            | -                        | -                        | -                     | -                        | -                      | 0.0%<br>0.0% | -      | -                          |
| All Other Expenses                          |                        | <u>-</u>            | -                    | 0.076                   | -                        | <u>-</u>                 | -                     | <del>-</del>             | -                      | 0.076        | -      | <u>-</u>                   |
| Total Other Expenses                        | 375,000                | 31,250              | -                    | 0.0%                    | 31,250                   | 500,000                  | 41,667                | -                        | -                      | 0.0%         | 41,667 |                            |
| Transfers to Other Funds & Units            |                        | -                   | -                    | 0.0%                    | -                        |                          | -                     | -                        | -                      | 0.0%         | -      |                            |
| TOTAL EXPENSES & TRANSFERS                  | 375,000                | 31,250              | -                    | 0.0%                    | 31,250                   | 500,000                  | 41,667                | -                        | -                      | 0.0%         | 41,667 |                            |
|   |                        |                     |                      |                         |                          |                          |                       |                          |                        |              |        |                            |
| REVENUES & TRANSFERS:                       |                        |                     |                      |                         |                          |                          |                       |                          |                        |              |        |                            |
| Charges, Commissions & Fees                 | 475,000                | 39,583              | 10,479               | 26.5%                   | 29,104                   | 475,000                  | 39,583                | 10,446                   | 10,446                 | 26.4%        | 29,137 | (33)                       |
| Other Governments & Agencies:               |                        |                     |                      |                         |                          |                          |                       |                          |                        |              |        |                            |
| Federal Direct                              | -                      | -                   | -                    | 0.0%                    | -                        | -                        | -                     | -                        | _                      | 0.0%         | -      | -                          |
| Fed Through State Pass-Through              | -                      | -                   | -                    | 0.0%                    | -                        | -                        | -                     | -                        | -                      | 0.0%         | -      | -                          |
| Fed Through Other Pass-Through              | -                      | -                   | -                    | 0.0%                    | -                        | -                        | -                     | -                        | -                      | 0.0%         | -      | -                          |
| State Direct                                | -                      | -                   | -                    | 0.0%                    | -                        | -                        | -                     | -                        | -                      | 0.0%         | -      | -                          |
| Other Government & Agencies                 |                        |                     | -                    | 0.0%                    |                          | -                        | -                     |                          |                        | 0.0%         |        |                            |
| Total Other Governments & Agencies          |                        | -                   | _                    | 0.0%                    | -                        | -                        | -                     | -                        | -                      | 0.0%         |        |                            |
| Other Revenue:                              |                        |                     |                      |                         |                          |                          |                       |                          |                        |              |        |                            |
| Property Taxes                              | -                      | -                   | -                    | 0.0%                    | _                        | -                        | _                     | -                        | -                      | 0.0%         | -      | -                          |
| Local Option Sales Tax                      | -                      | -                   | -                    | 0.0%                    | -                        | -                        | -                     | -                        | -                      | 0.0%         | -      | -                          |
| Other Tax, Licences & Permits               | -                      | -                   | -                    | 0.0%                    | -                        | -                        | -                     | -                        | -                      | 0.0%         | -      | -                          |
| Fines, Forfeits & Penalties                 | -                      | -                   | -                    | 0.0%                    | -                        | -                        | -                     | -                        | -                      | 0.0%         | -      | -                          |
| Compensation from Property                  | -                      | -                   | -                    | 0.0%                    | -                        | -                        | -                     | 254                      | 254                    | 100.0%       | (254)  |                            |
| Miscellaneous Revenue                       |                        | -                   | -                    | 0.0%                    | -                        | -                        | -                     | -                        | -                      | 0.0%         | -      | <del>-</del>               |
| Total Other Revenue                         |                        | -                   | -                    | 0.0%                    | -                        | -                        | -                     | 254                      | 254                    | 100.0%       | (254)  | 254                        |
| Transfers From Other Funds & Units          |                        | -                   | -                    | 0.0%                    | -                        | -                        | -                     | -                        | -                      | 0.0%         | -      |                            |
| TOTAL REVENUE & TRANSFERS                   | 475,000                | 39,583              | 10,479               | 26.5%                   | 29,104                   | 475,000                  | 39,583                | 10,700                   | 10,700                 | 27.0%        | 28,883 | 221                        |

#### Police Special Funds

| Groups  | Prior Annual<br>Budget | Prior YTD<br>Budget | Prior YTD<br>Actuals | Prior YTD<br>Variance % | Prior YTD<br>Variance \$ | Current Annual<br>Budget | Current YTD<br>Budget | Current Month<br>Actuals | Current YTD<br>Actuals |              | Current YTD I Variance \$ A |           |
|---|------------------------|---------------------|----------------------|-------------------------|--------------------------|--------------------------|-----------------------|--------------------------|------------------------|--------------|-----------------------------|-----------|
| EXPENSES & TRANSFERS:                                   |                        |                     |                      |                         |                          |                          |                       |                          |                        |              |                             |           |
| Salaries:   |                        |                     |                      |                         |                          |                          |                       |                          |                        |              |                             |           |
| Regular Pay   | 270,600                | 22,550              | 10,541               | 46.7%                   | 12,009                   | 270,600                  | 22,550                | 15,007                   | 15,007                 | 66.5%        | 7,543                       | 4,466     |
| Overtime  | 71,000                 | 5,917               | -                    | 0.0%                    | 5,917                    | 71,000                   | 5,917                 | -<br>- 255               | -<br>- 0               | 0.0%         | 5,917                       | - (2.000) |
| All Other Salary Codes                                  | <del>-</del>           | -                   | 8,263                | 100.0%                  | (8,263)                  | <del>-</del>             | -                     | 5,255                    | 5,255                  | 100.0%       | (5,255)                     | (3,008)   |
| Total Salaries  | 341,600                | 28,467              | 18,804               | 66.1%                   | 9,663                    | 341,600                  | 28,467                | 20,262                   | 20,262                 | 71.2%        | 8,205                       | 1,458     |
| Fringes   | 78,600                 | 6,550               | 6,525                | 99.6%                   | 25                       | 78,600                   | 6,550                 | 7,113                    | 7,113                  | 108.6%       | (563)                       | 588_      |
| Other Expenses:   |                        |                     |                      |                         |                          |                          |                       |                          |                        |              |                             |           |
| Utilities   | <del>-</del>           | <del>.</del> .      | <del>-</del>         | 0.0%                    | <del>.</del>             | <del>-</del>             |                       | <del>-</del>             | <del>-</del>           | 0.0%         | <del>-</del>                | -         |
| Professional & Purchased Services                       | 2,075,400              | 172,950             | 957                  | 0.6%                    | 171,993                  | 1,475,400                | 122,950               | 896                      | 896                    | 0.7%         | 122,054                     | (61)      |
| Travel, Tuition & Dues                                  | 108,100                | 9,008               | (154)                |                         | 9,162                    | 108,100                  | 9,008                 | 2,612                    | 2,612                  | 29.0%        | 6,396                       | 2,766     |
| Communications  | 80,700                 | 6,725               | 180                  | 2.7%                    | 6,545                    | 80,700                   | 6,725                 | 198                      | 198                    | 2.9%         | 6,527                       | 18        |
| Repairs & Maintenance Services<br>Internal Service Fees | 32,600                 | 2,717               | -                    | 0.0%                    | 2,717                    | 32,600                   | 2,717                 | -                        | -                      | 0.0%         | 2,717                       | -         |
| All Other Expenses                                      | 61,200<br>1,542,400    | 5,100<br>128,533    | -                    | 0.0%<br>0.0%            | 5,100<br>128,533         | 61,200<br>1,247,400      | 5,100<br>103,950      | (40)                     | (40)                   | 0.0%<br>0.0% | 5,100<br>103,990            | (40)      |
| All Other Expenses                                      | 1,342,400              | 120,000             | -                    | 0.076                   | 120,000                  | 1,247,400                | 103,930               | (40)                     | (40)                   | 0.076        | 103,990                     | (40)      |
| Total Other Expenses                                    | 3,900,400              | 325,033             | 983                  | 0.3%                    | 324,050                  | 3,005,400                | 250,450               | 3,666                    | 3,666                  | 1.5%         | 246,784                     | 2,683     |
| Transfers to Other Funds & Units                        |                        | -                   | -                    | 0.0%                    |                          | -                        | -                     | -                        | -                      | 0.0%         | -                           | <u>-</u>  |
| TOTAL EXPENSES & TRANSFERS                              | 4,320,600              | 360,050             | 26,312               | 7.3%                    | 333,738                  | 3,425,600                | 285,467               | 31,041                   | 31,041                 | 10.9%        | 254,426                     | 4,729     |
| REVENUES & TRANSFERS:                                   |                        |                     |                      |                         |                          |                          |                       |                          |                        |              |                             |           |
| Charges, Commissions & Fees                             |                        | -                   |                      | 0.0%                    | -                        | <u>-</u>                 | -                     | -                        |                        | 0.0%         | -                           |           |
| Other Governments & Agencies:                           |                        |                     |                      |                         |                          |                          |                       |                          |                        |              |                             |           |
| Federal Direct  | 520,000                | 43,333              | _                    | 0.0%                    | 43,333                   | 400,000                  | 33,333                | _                        | _                      | 0.0%         | 33,333                      | -         |
| Fed Through State Pass-Through                          | -                      | -                   | _                    | 0.0%                    | -                        | -                        | -                     | -                        | _                      | 0.0%         | -                           | -         |
| Fed Through Other Pass-Through                          | _                      | _                   | _                    | 0.0%                    | _                        | _                        | _                     | -                        | _                      | 0.0%         | -                           | -         |
| State Direct  | -                      | _                   | _                    | 0.0%                    | -                        | -                        | _                     | -                        | _                      | 0.0%         | -                           | -         |
| Other Government & Agencies                             |                        | -                   | -                    | 0.0%                    | -                        | -                        | -                     | -                        | -                      | 0.0%         | -                           |           |
| Total Other Governments & Agencies                      | 520,000                | 43,333              | -                    | 0.0%                    | 43,333                   | 400,000                  | 33,333                | -                        | -                      | 0.0%         | 33,333                      |           |
| Other Revenue:  |                        |                     |                      |                         |                          |                          |                       |                          |                        |              |                             |           |
| Property Taxes  | _                      | _                   | _                    | 0.0%                    | _                        | _                        | _                     | _                        | _                      | 0.0%         | _                           | _         |
| Local Option Sales Tax                                  | _                      | _                   | _                    | 0.0%                    | _                        | _                        | _                     | _                        | _                      | 0.0%         | <del>-</del>                | _         |
| Other Tax, Licences & Permits                           | _                      | _                   | _                    | 0.0%                    | _                        | _                        | _                     | -                        | _                      | 0.0%         | <del>-</del>                | -         |
| Fines, Forfeits & Penalties                             | 3,782,500              | 315,208             | 36,575               | 11.6%                   | 278,633                  | 3,007,500                | 250,625               | 8,950                    | 8,950                  | 3.6%         | 241,675                     | (27,625)  |
| Compensation from Property                              | -                      | -                   | -                    | 0.0%                    |                          | -                        | -                     | -                        | -                      | 0.0%         | -                           | -         |
| Miscellaneous Revenue                                   |                        | -                   | 474                  | 100.0%                  | (474)                    | -                        | -                     | 136                      | 136                    | 100.0%       | (136)                       | (338)     |
| Total Other Revenue                                     | 3,782,500              | 315,208             | 37,049               | 11.8%                   | 278,159                  | 3,007,500                | 250,625               | 9,086                    | 9,086                  | 3.6%         | 241,539                     | (27,963)  |
| Transfers From Other Funds & Units                      |                        | -                   | -                    | 0.0%                    | -                        | -                        | -                     | -                        | -                      | 0.0%         | -                           |           |
| TOTAL REVENUE & TRANSFERS                               | 4,302,500              | 358,542             | 37,049               | 10.3%                   | 321,493                  | 3,407,500                | 283,958               | 9,086                    | 9,086                  | 3.2%         | 274,872                     | (27,963)  |
|   |                        |                     |                      | <del></del> _           |                          |                          |                       |                          | <del></del> _          |              |                             |           |

### Police Police Task Force Fund

| Groups   | Prior Annual<br>Budget | Prior YTD<br>Budget | Prior YTD<br>Actuals | Prior YTD<br>Variance % | Prior YTD<br>Variance \$ | Current Annual<br>Budget | Current YTD<br>Budget | Current Month<br>Actuals | Current YTD<br>Actuals |                 |                  | FY22-FY21<br>Act. Variance |
|--|------------------------|---------------------|----------------------|-------------------------|--------------------------|--------------------------|-----------------------|--------------------------|------------------------|-----------------|------------------|----------------------------|
| EXPENSES & TRANSFERS:                            |                        |                     |                      |                         |                          |                          |                       |                          |                        |                 |                  |                            |
| Salaries:  |                        |                     |                      |                         |                          |                          |                       |                          |                        |                 |                  |                            |
| Regular Pay                                      | 393,500                | 32,792              | 23,528               | 71.7%                   | 9,264                    | 344,500                  | 28,708                | 33,392                   | 33,392                 | 116.3%          | (4,684)          |                            |
| Overtime All Other Salary Codes                  | 651,200<br>27,200      | 54,267<br>2,267     | 23,314<br>6,411      | 43.0%<br>282.8%         | 30,953<br>(4,144)        | 681,200<br>33,200        | 56,767<br>2,767       | 47,785<br>4,200          | 47,785<br>4,200        | 84.2%<br>151.8% | 8,982<br>(1,433) | 24,471<br>(2,211)          |
| All Other Galary Godes                           | 21,200                 | 2,201               | 0,411                | 202.070                 | (4,144)                  | 33,200                   | 2,707                 | 4,200                    | 4,200                  | 131.070         | (1,433)          | (2,211)                    |
| Total Salaries                                   | 1,071,900              | 89,325              | 53,253               | 59.6%                   | 36,072                   | 1,058,900                | 88,242                | 85,377                   | 85,377                 | 96.8%           | 2,865            | 32,124                     |
| Fringes  | 315,500                | 26,292              | 17,539               | 66.7%                   | 8,753                    | 291,500                  | 24,292                | 30,281                   | 30,281                 | 124.7%          | (5,989)          | 12,742                     |
| Other Expenses:                                  |                        |                     |                      |                         |                          |                          |                       |                          |                        |                 |                  |                            |
| Utilities  | 1,800                  | 150                 | -                    | 0.0%                    | 150                      | 1,800                    | 150                   | -                        | -                      | 0.0%            | 150              | -                          |
| Professional & Purchased Services                | 3,500                  | 292                 | -                    | 0.0%                    | 292                      | 3,500                    | 292                   | -                        | -                      | 0.0%            | 292              | -                          |
| Travel, Tuition & Dues Communications            | -<br>500               | -<br>42             | -                    | 0.0%<br>0.0%            | -<br>42                  | -<br>500                 | -<br>42               | -                        | -                      | 0.0%<br>0.0%    | 42               | -                          |
| Repairs & Maintenance Services                   | 22,700                 | 1,892               | -<br>-               | 0.0%                    | 1,892                    | 34,500                   | 2,875                 | -<br>-                   | -<br>-                 | 0.0%            | 2,875            | -<br>-                     |
| Internal Service Fees                            | 28,800                 | 2,400               | 2,400                | 100.0%                  |                          | 18,900                   | 1,575                 | 1,575                    | 1,575                  | 100.0%          | _,0.0            | (825)                      |
| All Other Expenses                               | 105,100                | 8,758               | 1,500                | 17.1%                   | 7,258                    | 103,200                  | 8,600                 | -                        | -                      | 0.0%            | 8,600            | (1,500)                    |
| Total Other Expenses                             | 162,400                | 13,533              | 3,900                | 28.8%                   | 9,633                    | 162,400                  | 13,533                | 1,575                    | 1,575                  | 11.6%           | 11,958           | (2,325)                    |
| Transfers to Other Funds & Units                 | 112,000                | 9,333               | 6,192                | 66.3%                   | 3,141                    | 179,000                  | 14,917                | 13,910                   | 13,910                 | 93.3%           | 1,007            | 7,718                      |
| TOTAL EXPENSES & TRANSFERS                       | 1,661,800              | 138,483             | 80,884               | 58.4%                   | 57,599                   | 1,691,800                | 140,983               | 131,143                  | 131,143                | 93.0%           | 9,840            | 50,259                     |
|  |                        |                     |                      |                         |                          |                          |                       |                          |                        |                 |                  |                            |
| REVENUES & TRANSFERS:                            |                        |                     |                      |                         |                          |                          |                       |                          |                        |                 |                  |                            |
| Charges, Commissions & Fees                      |                        | -                   | -                    | 0.0%                    | -                        | -                        | -                     | -                        | -                      | 0.0%            | -                |                            |
| Other Governments & Agencies:                    |                        |                     |                      |                         |                          |                          |                       |                          |                        |                 |                  |                            |
| Federal Direct                                   | 583,300                | 48,608              | 25,118               | 51.7%                   | 23,490                   | 613,300                  | 51,108                | 57,725                   | 57,725                 | 112.9%          | (6,617)          | 32,607                     |
| Fed Through State Pass-Through                   | 68,800                 | 5,733               | -                    | 0.0%                    | 5,733                    | 68,800                   | 5,733                 | -                        | -                      | 0.0%            | 5,733            | -                          |
| Fed Through Other Pass-Through<br>State Direct   | -                      | -                   | -                    | 0.0%<br>0.0%            | -                        | -                        | -                     | -                        | -                      | 0.0%<br>0.0%    | -                | -                          |
| Other Government & Agencies                      | 862,000                | 71,833              | 47,011               | 65.4%                   | 24,822                   | 862,000                  | 71,833                | 66,064                   | 66,064                 | 92.0%           | 5,769            | 19,053                     |
| Total Other Governments & Agencies               | 1,514,100              | 126,175             | 72,129               | 57.2%                   | 54,046                   | 1,544,100                | 128,675               | 123,789                  | 123,789                | 96.2%           | 4,886            | 51,660                     |
| Other Revenue:                                   |                        |                     |                      |                         |                          |                          |                       |                          |                        |                 |                  |                            |
| Property Taxes                                   | -                      | <del>-</del>        | _                    | 0.0%                    | -                        | _                        | _                     | -                        | -                      | 0.0%            | _                | -                          |
| Local Option Sales Tax                           | -                      | -                   | -                    | 0.0%                    | -                        | -                        | -                     | -                        | -                      | 0.0%            | -                | -                          |
| Other Tax, Licences & Permits                    | -                      | -                   | -                    | 0.0%                    | -                        | -                        | -                     | -                        | -                      | 0.0%            | -                | -                          |
| Fines, Forfeits & Penalties                      | -                      | -                   | -                    | 0.0%                    | -                        | -                        | -                     | -                        | -                      | 0.0%            | -                | -                          |
| Compensation from Property Miscellaneous Revenue | -<br>-                 | -                   | (76)                 | 0.0%<br>100.0%          | -<br>76                  | -<br>-                   | -<br>-                | (6)                      | (6)                    | 0.0%<br>100.0%  | - 6              | -<br>70                    |
|  |                        |                     |                      |                         |                          |                          |                       | , ,                      | , ,                    |                 |                  |                            |
| Total Other Revenue                              |                        | -                   | (76)                 | 100.0%                  | 76                       | •                        | -                     | (6)                      | (6)                    | 100.0%          | 6                | 70                         |
| Transfers From Other Funds & Units               | 147,700                | 12,308              | 7,348                | 59.7%                   | 4,960                    | 147,700                  | 12,308                | 13,946                   | 13,946                 | 113.3%          | (1,638)          | 6,598                      |
| <b>TOTAL REVENUE &amp; TRANSFERS</b>             | 1,661,800              | 138,483             | 79,401               | 57.3%                   | 59,082                   | 1,691,800                | 140,983               | 137,729                  | 137,729                | 97.7%           | 3,254            | 58,328                     |

#### Public Library Library Services

| Groups  | Prior Annual<br>Budget | Prior YTD<br>Budget | Prior YTD<br>Actuals | Prior YTD<br>Variance % | Prior YTD<br>Variance \$ | Current Annual<br>Budget | Current YTD<br>Budget | Current Month<br>Actuals | Current YTD<br>Actuals |                 |          | FY22-FY21<br>Act. Variance |
|---|------------------------|---------------------|----------------------|-------------------------|--------------------------|--------------------------|-----------------------|--------------------------|------------------------|-----------------|----------|----------------------------|
| EXPENSES & TRANSFERS:                                     |                        |                     |                      |                         |                          |                          |                       |                          |                        |                 |          | _                          |
| Salaries:   |                        |                     |                      |                         |                          |                          |                       |                          |                        |                 |          |                            |
| Regular Pay   | 115,300                | 9,608               | 7,502                | 78.1%                   | 2,106                    | 65,800                   | 5,483                 | 7,700                    | 7,700                  | 140.4%          |          | 198                        |
| Overtime All Other Salary Codes                           | -<br>5,000             | -<br>417            | (504)                | 0.0%<br>-121.0%         | -<br>921                 | -<br>5,000               | -<br>417              | (1,087)                  | -<br>(1,087)           | 0.0%<br>-260.9% |          | -<br>(583)                 |
| 7 iii Culci Calary CodeS                                  | 0,000                  | 717                 | (004)                | 121.070                 | 021                      | 0,000                    | 711                   | (1,007)                  | (1,001)                | 200.070         |          | <u> </u>                   |
| Total Salaries  | 120,300                | 10,025              | 6,998                | 69.8%                   | 3,027                    | 70,800                   | 5,900                 | 6,613                    | 6,613                  | 112.1%          | (713)    | (385)                      |
| Fringes   | 33,200                 | 2,767               | 3,528                | 127.5%                  | (761)                    | 18,700                   | 1,558                 | 3,768                    | 3,768                  | 241.8%          | (2,210)  | 240                        |
| Other Expenses:   |                        |                     |                      |                         |                          |                          |                       |                          |                        |                 |          |                            |
| Utilities   | -                      | -                   | -                    | 0.0%                    | -                        | -                        | -                     | -                        | -                      | 0.0%            |          | -                          |
| Professional & Purchased Services                         | 18,000                 | 1,500               | -                    | 0.0%                    | 1,500                    | 72,600                   | 6,050                 | -                        | -                      | 0.0%            |          | -                          |
| Travel, Tuition & Dues                                    | 3,000                  | 250                 | -                    | 0.0%                    | 250                      | 5,000                    | 417                   | -                        | -<br>107               | 0.0%            |          | -<br>(27)                  |
| Communications Repairs & Maintenance Services             | 3,800                  | 317                 | 164<br>-             | 51.8%<br>0.0%           | 153                      | 3,600                    | 300                   | 127<br>-                 | 127                    | 42.3%<br>0.0%   |          | (37)                       |
| Internal Service Fees                                     | -<br>-                 | -<br>-              | -<br>-               | 0.0%                    | -<br>-                   | -<br>-                   | -<br>-                | -<br>-                   | <del>-</del>           | 0.0%            |          | -<br>-                     |
| All Other Expenses  | 73,800                 | 6,150               | 71                   | 1.2%                    | 6,079                    | 1,037,800                | 86,483                | 63                       | 63                     | 0.1%            |          | (8)                        |
| Total Other Expenses                                      | 98,600                 | 8,217               | 235                  | 2.9%                    | 7,982                    | 1,119,000                | 93,250                | 190                      | 190                    | 0.2%            | 93,060   | (45)                       |
| Transfers to Other Funds & Units                          | 2,400                  | 200                 | -                    | 0.0%                    | 200                      | 1,000                    | 83                    | -                        | -                      | 0.0%            | 83       |                            |
| TOTAL EXPENSES & TRANSFERS                                | 254,500                | 21,208              | 10,761               | 50.7%                   | 10,447                   | 1,209,500                | 100,792               | 10,571                   | 10,571                 | 10.5%           | 90,221   | (190)                      |
|   | -                      |                     |                      |                         |                          |                          |                       |                          |                        |                 |          |                            |
| REVENUES & TRANSFERS:                                     |                        |                     |                      |                         |                          |                          |                       |                          |                        |                 |          |                            |
| Charges, Commissions & Fees                               |                        |                     | -                    | 0.0%                    | -                        | -                        | -                     | -                        | -                      | 0.0%            | _        |                            |
| Other Governments & Agencies:                             |                        |                     |                      |                         |                          |                          |                       |                          |                        |                 |          |                            |
| Federal Direct  | -                      | -                   | -                    | 0.0%                    | -                        | -                        | -                     | -                        | -                      | 0.0%            | -        | -                          |
| Fed Through State Pass-Through                            | 24,700                 | 2,058               | -                    | 0.0%                    | 2,058                    | 10,000                   | 833                   | (16,665)                 | (16,665)               | -1999.8%        |          | (16,665)                   |
| Fed Through Other Pass-Through                            | -                      | -                   | -                    | 0.0%                    | -                        | -                        | -                     | -                        | -                      | 0.0%            |          | -                          |
| State Direct Other Government & Agencies                  | 133,500                | 11,125              | -                    | 0.0%<br>0.0%            | 11,125                   | 1,110,000                | 92,500                | -                        | =                      | 0.0%<br>0.0%    |          | -                          |
| Other Government & Agencies                               |                        | -                   | -                    | 0.0 %                   | -                        | -                        | <u>-</u>              | -                        | <u>-</u>               | 0.0 /6          | -        | <u>-</u>                   |
| Total Other Governments & Agencies                        | 158,200                | 13,183              | -                    | 0.0%                    | 13,183                   | 1,120,000                | 93,333                | (16,665)                 | (16,665)               | -17.9%          | 109,998  | (16,665)                   |
| Other Revenue:  |                        |                     |                      |                         |                          |                          |                       |                          |                        |                 |          |                            |
| Property Taxes  | -                      | -                   | -                    | 0.0%                    | -                        | -                        | -                     | -                        | -                      | 0.0%            |          | -                          |
| Local Option Sales Tax                                    | -                      | -                   | -                    | 0.0%                    | -                        | -                        | -                     | -                        | _                      | 0.0%            |          | -                          |
| Other Tax, Licences & Permits Fines, Forfeits & Penalties | -                      | -                   | -                    | 0.0%<br>0.0%            | -                        | -                        | -                     | -                        | =                      | 0.0%<br>0.0%    |          | -                          |
| Compensation from Property                                | -                      | -                   | _                    | 0.0%                    | -                        | _                        | -                     | -                        | _                      | 0.0%            |          | -                          |
| Miscellaneous Revenue                                     | 96,300                 | 8,025               | 19,435               | 242.2%                  | (11,410)                 | 89,500                   | 7,458                 | 25,886                   | 25,886                 | 347.1%          |          | 6,451                      |
| Total Other Revenue                                       | 96,300                 | 8,025               | 19,435               | 242.2%                  | (11,410)                 | 89,500                   | 7,458                 | 25,886                   | 25,886                 | 347.1%          | (18,428) | 6,451                      |
| Transfers From Other Funds & Units                        |                        | -                   | -                    | 0.0%                    |                          |                          | -                     | -                        |                        | 0.0%            | -        | -                          |
| TOTAL REVENUE & TRANSFERS                                 | 254,500                | 21,208              | 19,435               | 91.6%                   | 1,773                    | 1,209,500                | 100,792               | 9,221                    | 9,221                  | 9.1%            | 91,571   | (10,214)                   |

#### Public Library Library Special Projects

| Groups   | Prior Annual<br>Budget | Prior YTD<br>Budget | Prior YTD<br>Actuals | Prior YTD<br>Variance % | Prior YTD<br>Variance \$ | Current Annual<br>Budget | Current YTD ( | Current Month<br>Actuals | Current YTD<br>Actuals |              |              | FY22-FY21<br>Act. Variance |
|--|------------------------|---------------------|----------------------|-------------------------|--------------------------|--------------------------|---------------|--------------------------|------------------------|--------------|--------------|----------------------------|
| EXPENSES & TRANSFERS:                                  |                        |                     |                      |                         | γ                        |                          |               |                          |                        |              |              |                            |
| Salaries:  |                        |                     |                      |                         |                          |                          |               |                          |                        |              |              |                            |
| Regular Pay  | -                      | -                   | -                    | 0.0%                    | -                        | -                        | -             | -                        | -                      | 0.0%         | -            | -                          |
| Overtime   | -                      | -                   | -                    | 0.0%                    | -                        | -                        | -             | -                        | -                      | 0.0%         | -            | -                          |
| All Other Salary Codes                                 |                        | -                   | -                    | 0.0%                    |                          | -                        | -             | -                        | -                      | 0.0%         | -            | <u>-</u>                   |
| Total Salaries   |                        | -                   | -                    | 0.0%                    | -                        | -                        | -             | -                        | -                      | 0.0%         | -            | -                          |
| Fringes  |                        | -                   | -                    | 0.0%                    | -                        |                          | -             | -                        | -                      | 0.0%         | -            |                            |
| Other Expenses:  |                        |                     |                      |                         |                          |                          |               |                          |                        |              |              |                            |
| Utilities  | -                      | -                   | -                    | 0.0%                    | -                        | -                        | -             | -                        | -                      | 0.0%         | -            | -                          |
| Professional & Purchased Services                      | 88,700                 | 7,392               | 34                   | 0.5%                    | 7,358                    | 33,600                   | 2,800         | 105                      | 105                    | 3.8%         | 2,695        | 71                         |
| Travel, Tuition & Dues                                 | -                      | -                   | -                    | 0.0%                    | -                        | -                        | -             | -                        | -                      | 0.0%         | -            | -                          |
| Communications Repairs & Maintenance Services          | 20,000                 | -<br>1,667          | -                    | 0.0%<br>0.0%            | 1,667                    | 20,000                   | -<br>1,667    | -                        | -                      | 0.0%<br>0.0% | -<br>1,667   | -                          |
| Internal Service Fees                                  | 20,000                 | 1,007               | _                    | 0.0%                    | 1,007                    | 20,000                   | 1,007         | -                        | -                      | 0.0%         | 1,007        | -                          |
| All Other Expenses                                     | 441,000                | 36,750              | 18,479               | 50.3%                   | 18,271                   | 80,400                   | 6,700         | (482)                    | (482)                  | -7.2%        | 7,182        | (18,961)                   |
| Total Other Expenses                                   | 549,700                | 45,808              | 18,513               | 40.4%                   | 27,295                   | 134,000                  | 11,167        | (377)                    | (377)                  | -3.4%        | 11,544       | (18,890)                   |
| Transfers to Other Funds & Units                       |                        | -                   | -                    | 0.0%                    | -                        | -                        | -             | -                        | -                      | 0.0%         | -            |                            |
| TOTAL EXPENSES & TRANSFERS                             | 549,700                | 45,808              | 18,513               | 40.4%                   | 27,295                   | 134,000                  | 11,167        | (377)                    | (377)                  | -3.4%        | 11,544       | (18,890)                   |
|  |                        |                     |                      |                         |                          |                          |               |                          |                        |              |              |                            |
| REVENUES & TRANSFERS:                                  |                        |                     |                      |                         |                          |                          |               |                          |                        |              |              |                            |
| Charges, Commissions & Fees                            | 20,000                 | 1,667               | -                    | 0.0%                    | 1,667                    | 20,000                   | 1,667         | -                        | -                      | 0.0%         | 1,667        |                            |
| Other Governments & Agencies:                          |                        |                     |                      |                         |                          |                          |               |                          |                        |              |              |                            |
| Federal Direct   | _                      | -                   | _                    | 0.0%                    | -                        | _                        | _             | -                        | _                      | 0.0%         | _            | -                          |
| Fed Through State Pass-Through                         | -                      | -                   | -                    | 0.0%                    | -                        | -                        | -             | -                        | -                      | 0.0%         | -            | -                          |
| Fed Through Other Pass-Through                         | -                      | -                   | -                    | 0.0%                    | -                        | -                        | -             | -                        | -                      | 0.0%         | -            | -                          |
| State Direct   | -                      | -                   | -                    | 0.0%                    | -                        | -                        | -             | -                        | _                      | 0.0%         | -            | -                          |
| Other Government & Agencies                            |                        | -                   | -                    | 0.0%                    | -                        | -                        | -             | -                        | -                      | 0.0%         | -            | <del>-</del>               |
| Total Other Governments & Agencies                     |                        | -                   | -                    | 0.0%                    | -                        | -                        | -             | -                        | -                      | 0.0%         | -            |                            |
| Other Revenue:   |                        |                     |                      |                         |                          |                          |               |                          |                        |              |              |                            |
| Property Taxes   | -                      | -                   | -                    | 0.0%                    | -                        | -                        | -             | -                        | -                      | 0.0%         | -            | -                          |
| Local Option Sales Tax                                 | -                      | -                   | -                    | 0.0%                    | -                        | -                        | -             | -                        | -                      | 0.0%         | -            | -                          |
| Other Tax, Licences & Permits                          | -                      | -                   | -                    | 0.0%                    | -                        | -                        | -             | -                        | -                      | 0.0%         | -            | -                          |
| Fines, Forfeits & Penalties Compensation from Property | -                      | -                   | -                    | 0.0%<br>0.0%            | -                        | -                        | -             | -                        | _                      | 0.0%<br>0.0% | -            | -                          |
| Miscellaneous Revenue                                  | 480,600                | 40,050              | 347,276              | 867.1%                  | (307,226)                | -                        | -             | -<br>1,988               | -<br>1,988             | 100.0%       | -<br>(1,988) | (345,288)                  |
|  |                        | ·                   | •                    |                         |                          |                          |               |                          | •                      |              |              |                            |
| Total Other Revenue                                    | 480,600                | 40,050              | 347,276              | 867.1%                  | (307,226)                | -                        | -             | 1,988                    | 1,988                  | 100.0%       | (1,988)      | (345,288)                  |
| Transfers From Other Funds & Units                     |                        | -                   | -                    | 0.0%                    | -                        | -                        | -             | -                        | -                      | 0.0%         | -            |                            |
| TOTAL REVENUE & TRANSFERS                              | 500,600                | 41,717              | 347,276              | 832.5%                  | (305,559)                | 20,000                   | 1,667         | 1,988                    | 1,988                  | 119.3%       | (321)        | (345,288)                  |

#### Public Works/NDOT Sidewalk Fund

| Groups   | Prior Annual<br>Budget | Prior YTD<br>Budget | Prior YTD<br>Actuals | Prior YTD<br>Variance % | Prior YTD<br>Variance \$ | Current Annual<br>Budget | Current YTD<br>Budget | Current Month<br>Actuals | Current YTD<br>Actuals |              |              | FY22-FY21<br>Act. Variance |
|--|------------------------|---------------------|----------------------|-------------------------|--------------------------|--------------------------|-----------------------|--------------------------|------------------------|--------------|--------------|----------------------------|
| EXPENSES & TRANSFERS:                                |                        |                     |                      |                         |                          |                          |                       |                          |                        |              | •            |                            |
| Salaries:  |                        |                     |                      |                         |                          |                          |                       |                          |                        |              |              |                            |
| Regular Pay  | -                      | -                   | -                    | 0.0%                    | -                        | -                        | -                     | -                        | -                      | 0.0%         | -            | -                          |
| Overtime   | -                      | -                   | -                    | 0.0%                    | -                        | -                        | -                     | -                        | -                      | 0.0%         | -            | -                          |
| All Other Salary Codes                               | <del>-</del>           |                     | -                    | 0.0%                    | -                        |                          |                       | <del>-</del>             | -                      | 0.0%         | <del>-</del> | <u> </u>                   |
| Total Salaries                                       |                        | -                   | -                    | 0.0%                    | -                        | -                        | -                     | -                        | -                      | 0.0%         | -            |                            |
| Fringes  |                        |                     | -                    | 0.0%                    | -                        | -                        | -                     | -                        | -                      | 0.0%         | -            |                            |
| Other Expenses:                                      |                        |                     |                      |                         |                          |                          |                       |                          |                        |              |              |                            |
| Utilities  | -                      | -                   | -                    | 0.0%                    | -                        | -                        | -                     | -                        | _                      | 0.0%         | -            | -                          |
| Professional & Purchased Services                    | -                      | -                   | -                    | 0.0%                    | -                        | -                        | -                     | -                        | -                      | 0.0%         | -            | -                          |
| Travel, Tuition & Dues                               | -                      | -                   | -                    | 0.0%                    | -                        | -                        | -                     | -                        | -                      | 0.0%         | -            | -                          |
| Communications                                       | 2 040 000              | -                   | -                    | 0.0%                    | -                        | 2 500 000                | -                     | -                        | -                      | 0.0%         | -            | -                          |
| Repairs & Maintenance Services Internal Service Fees | 3,040,000              | 253,333             | -                    | 0.0%<br>0.0%            | 253,333                  | 3,500,000                | 291,667               | -                        | -                      | 0.0%<br>0.0% | 291,667      | -                          |
| All Other Expenses                                   | -                      | -<br>-              | -                    | 0.0%                    | -                        | -<br>-                   | -                     | -<br>-                   | _                      | 0.0%         | -            | -<br>-                     |
| All Other Expenses                                   |                        |                     |                      | 0.070                   |                          |                          |                       |                          |                        | 0.070        |              | <del></del>                |
| Total Other Expenses                                 | 3,040,000              | 253,333             |                      | 0.0%                    | 253,333                  | 3,500,000                | 291,667               | -                        |                        | 0.0%         | 291,667      | <u>-</u>                   |
| Transfers to Other Funds & Units                     |                        | -                   | -                    | 0.0%                    | -                        | -                        | -                     | -                        | -                      | 0.0%         | -            |                            |
| TOTAL EXPENSES & TRANSFERS                           | 3,040,000              | 253,333             | -                    | 0.0%                    | 253,333                  | 3,500,000                | 291,667               | -                        | -                      | 0.0%         | 291,667      |                            |
| REVENUES & TRANSFERS:                                |                        |                     |                      |                         |                          |                          |                       |                          |                        |              |              |                            |
| Charges, Commissions & Fees                          |                        | -                   | -                    | 0.0%                    | -                        | -                        | -                     | -                        | -                      | 0.0%         | -            |                            |
| Other Governments & Agencies:                        |                        |                     |                      |                         |                          |                          |                       |                          |                        |              |              |                            |
| Federal Direct                                       | -                      | -                   | -                    | 0.0%                    | -                        | -                        | -                     | -                        | -                      | 0.0%         | -            | -                          |
| Fed Through State Pass-Through                       | -                      | -                   | -                    | 0.0%                    | -                        | -                        | -                     | -                        | -                      | 0.0%         | -            | -                          |
| Fed Through Other Pass-Through                       | -                      | -                   | -                    | 0.0%                    | -                        | -                        | -                     | -                        | -                      | 0.0%         | -            | -                          |
| State Direct   | -                      | -                   | -                    | 0.0%                    | -                        | -                        | -                     | -                        | -                      | 0.0%         | -            | -                          |
| Other Government & Agencies                          |                        |                     | -                    | 0.0%                    | -                        |                          | -                     |                          |                        | 0.0%         |              | <u>-</u>                   |
| Total Other Governments & Agencies                   |                        | -                   | -                    | 0.0%                    | -                        | -                        | -                     | -                        | -                      | 0.0%         | -            |                            |
| Other Revenue:                                       |                        |                     |                      |                         |                          |                          |                       |                          |                        |              |              |                            |
| Property Taxes                                       | -                      | -                   | -                    | 0.0%                    | -                        | -                        | _                     | _                        | -                      | 0.0%         | _            | -                          |
| Local Option Sales Tax                               | -                      | -                   | -                    | 0.0%                    | -                        | -                        | -                     | -                        | -                      | 0.0%         | -            | -                          |
| Other Tax, Licences & Permits                        | -                      | -                   | -                    | 0.0%                    | -                        | -                        | -                     | -                        | -                      | 0.0%         | -            | -                          |
| Fines, Forfeits & Penalties                          | -                      | -                   | -                    | 0.0%                    | -                        | -                        | -                     | -                        | -                      | 0.0%         | -            | -                          |
| Compensation from Property                           | -                      | -                   | -                    | 0.0%                    | - (40.000)               | -                        | -                     | -                        | -                      | 0.0%         | -            | -                          |
| Miscellaneous Revenue                                | 3,040,000              | 253,333             | 265,541              | 104.8%                  | (12,208)                 | 3,500,000                | 291,667               | 268,057                  | 268,057                | 91.9%        | 23,610       | 2,516                      |
| Total Other Revenue                                  | 3,040,000              | 253,333             | 265,541              | 104.8%                  | (12,208)                 | 3,500,000                | 291,667               | 268,057                  | 268,057                | 91.9%        | 23,610       | 2,516                      |
| Transfers From Other Funds & Units                   |                        | -                   | -                    | 0.0%                    | -                        | -                        | -                     | -                        | -                      | 0.0%         | -            | <u>-</u>                   |
| TOTAL REVENUE & TRANSFERS                            | 3.040.000              | 253,333             | 265,541              | 104.8%                  | (12,208)                 | 3,500,000                | 291,667               | 268,057                  | 268,057                | 91.9%        | 23,610       | 2,516                      |

#### Public Works/NDOT Surplus Parking Fund

| Groups   | Prior Annual<br>Budget | Prior YTD<br>Budget | Prior YTD<br>Actuals | Prior YTD<br>Variance % | Prior YTD<br>Variance \$ | Current Annual<br>Budget | Current YTD ( | Current Month Actuals | Current YTD<br>Actuals |              | Current YTD Variance \$ A |              |
|--|------------------------|---------------------|----------------------|-------------------------|--------------------------|--------------------------|---------------|-----------------------|------------------------|--------------|---------------------------|--------------|
| EXPENSES & TRANSFERS:                          |                        | <u> </u>            |                      |                         |                          | <u>-</u>                 |               |                       |                        |              |                           |              |
| Salaries:                                      |                        |                     |                      |                         |                          |                          |               |                       |                        |              |                           |              |
| Regular Pay                                    | -                      | -                   | -                    | 0.0%                    | -                        | -                        | -             | -                     | -                      | 0.0%         | -                         | -            |
| Overtime                                       | -                      | -                   | -                    | 0.0%                    | -                        | -                        | -             | -                     | -                      | 0.0%         | -                         | -            |
| All Other Salary Codes                         |                        | -                   | -                    | 0.0%                    |                          | -                        | -             | -                     | -                      | 0.0%         | -                         | <u>-</u>     |
| Total Salaries                                 |                        | -                   | -                    | 0.0%                    | -                        | -                        | -             | -                     | -                      | 0.0%         | -                         |              |
| Fringes  |                        | -                   | -                    | 0.0%                    | -                        | -                        | -             | -                     | -                      | 0.0%         | -                         |              |
| Other Expenses: Utilities                      |                        |                     |                      | 0.0%                    |                          |                          |               |                       |                        | 0.0%         |                           |              |
| Professional & Purchased Services              | 4,327,300              | -<br>360,608        | -                    | 0.0%                    | 360,608                  | 2,238,500                | -<br>186,542  | -<br>-                | -                      | 0.0%         | -<br>186,542              | <del>-</del> |
| Travel, Tuition & Dues                         | -,527,500              | -                   | <u>-</u>             | 0.0%                    | -                        | 2,230,300                | 100,542       | -<br>-                | -<br>-                 | 0.0%         | 100,542                   | -<br>-       |
| Communications                                 | 900,000                | 75,000              | _                    | 0.0%                    | 75,000                   | -                        | _             | -                     | -                      | 0.0%         | -                         | _            |
| Repairs & Maintenance Services                 | 1,138,800              | 94,900              | -                    | 0.0%                    | 94,900                   | 872,100                  | 72,675        | -                     | -                      | 0.0%         | 72,675                    | -            |
| Internal Service Fees                          | -                      | -                   | -                    | 0.0%                    | -                        | -                        | -             | -                     | -                      | 0.0%         | -                         | -            |
| All Other Expenses                             | 3,241,000              | 270,083             | (202,500)            | -75.0%                  | 472,583                  | 444,000                  | 37,000        | (202,500)             | (202,500)              | -547.3%      | 239,500                   | <del>-</del> |
| Total Other Expenses                           | 9,607,100              | 800,592             | (202,500)            | -25.3%                  | 1,003,092                | 3,554,600                | 296,217       | (202,500)             | (202,500)              | -68.4%       | 498,717                   |              |
| Transfers to Other Funds & Units               | 3,276,000              | 273,000             | -                    | 0.0%                    | 273,000                  | 2,371,300                | 197,608       | -                     |                        | 0.0%         | 197,608                   |              |
| TOTAL EXPENSES & TRANSFERS                     | 12,883,100             | 1,073,592           | (202,500)            | -18.9%                  | 1,276,092                | 5,925,900                | 493,825       | (202,500)             | (202,500)              | -41.0%       | 696,325                   |              |
| REVENUES & TRANSFERS:                          |                        |                     |                      |                         |                          |                          |               |                       |                        |              |                           |              |
| Charges, Commissions & Fees                    | 9,636,500              | 803,042             | 157,177              | 19.6%                   | 645,865                  | 7,156,900                | 596,408       | 363,750               | 363,750                | 61.0%        | 232,658                   | 206,573      |
| Other Governments & Agencies:                  |                        |                     |                      |                         |                          |                          |               |                       |                        |              |                           |              |
| Federal Direct                                 | -                      | -                   | -                    | 0.0%                    | -                        | -                        | -             | -                     | -                      | 0.0%         | -                         | -            |
| Fed Through State Pass-Through                 | -                      | -                   | -                    | 0.0%                    | -                        | -                        | -             | -                     | -                      | 0.0%         | -                         | -            |
| Fed Through Other Pass-Through<br>State Direct | -                      | -                   | -                    | 0.0%<br>0.0%            | -                        | -                        | -             | -                     | -                      | 0.0%<br>0.0% | -                         | -            |
| Other Government & Agencies                    | -                      | -                   | -                    | 0.0%                    | -                        | -                        | -             | -<br>-                | -                      | 0.0%         | -                         | -            |
| <u> </u>                                       |                        |                     |                      |                         |                          |                          |               |                       |                        |              |                           |              |
| Total Other Governments & Agencies             |                        | -                   | -                    | 0.0%                    | -                        | -                        | -             | -                     | -                      | 0.0%         | -                         | <u> </u>     |
| Other Revenue:                                 |                        |                     |                      |                         |                          |                          |               |                       |                        |              |                           |              |
| Property Taxes                                 | -                      | -                   | _                    | 0.0%                    | -                        | -                        | _             | -                     | -                      | 0.0%         | -                         | -            |
| Local Option Sales Tax                         | -                      | -                   | -                    | 0.0%                    | -                        | -                        | -             | -                     | -                      | 0.0%         | -                         | -            |
| Other Tax, Licences & Permits                  | -                      | -                   | -                    | 0.0%                    | -                        | -                        | -             | -                     | -                      | 0.0%         | -                         | -            |
| Fines, Forfeits & Penalties                    | -                      | -                   | -                    | 0.0%                    | -                        | -                        | -             | -                     | -                      | 0.0%         | -                         | -            |
| Compensation from Property                     | -                      | -                   | -<br>- 44            | 0.0%                    | -<br>/F 44\              | -                        | -             | -                     | -                      | 0.0%         | -<br>(005)                | -            |
| Miscellaneous Revenue                          |                        | <u>-</u>            | 541                  | 100.0%                  | (541)                    | <u>-</u>                 | <u>-</u>      | 235                   | 235                    | 100.0%       | (235)                     | (306)        |
| Total Other Revenue                            | -                      | -                   | 541                  | 100.0%                  | (541)                    | -                        | -             | 235                   | 235                    | 100.0%       | (235)                     | (306)        |
| Transfers From Other Funds & Units             |                        | -                   | -                    | 0.0%                    | -                        | -                        | -             | -                     | -                      | 0.0%         | -                         |              |
| TOTAL REVENUE & TRANSFERS                      | 9,636,500              | 803,042             | 157,718              | 19.6%                   | 645,324                  | 7,156,900                | 596,408       | 363,985               | 363,985                | 61.0%        | 232,423                   | 206,267      |

## Public Works/NDOT Paving Fund

| Groups                                   | Prior Annual<br>Budget | Prior YTD<br>Budget | Prior YTD<br>Actuals | Prior YTD<br>Variance % | Prior YTD<br>Variance \$ | Current Annual<br>Budget | Current YTD<br>Budget | Current Month<br>Actuals | Current YTD<br>Actuals |              |          | FY22-FY21<br>Act. Variance |
|--|------------------------|---------------------|----------------------|-------------------------|--------------------------|--------------------------|-----------------------|--------------------------|------------------------|--------------|----------|----------------------------|
| EXPENSES & TRANSFERS:                    |                        | _                   |                      |                         |                          | <del>-</del>             |                       |                          |                        |              |          |                            |
| Salaries:                                |                        |                     |                      |                         |                          |                          |                       |                          |                        |              |          |                            |
| Regular Pay                              | -                      | -                   | -                    | 0.0%                    | -                        | -                        | -                     | -                        | -                      | 0.0%         | -        | -                          |
| Overtime                                 | -                      | -                   | -                    | 0.0%                    | -                        | -                        | -                     | -                        | -                      | 0.0%         | -        | -                          |
| All Other Salary Codes                   |                        | -                   | -                    | 0.0%                    |                          | -                        |                       |                          |                        | 0.0%         |          |                            |
| Total Salaries                           | _                      | -                   | -                    | 0.0%                    | -                        | -                        | -                     | -                        | -                      | 0.0%         | -        |                            |
| Fringes                                  |                        | -                   | -                    | 0.0%                    | -                        | -                        | -                     | -                        | -                      | 0.0%         | -        |                            |
| Other Expenses:                          |                        |                     |                      |                         |                          |                          |                       |                          |                        |              |          |                            |
| Utilities                                | _                      | _                   | _                    | 0.0%                    | _                        | _                        | _                     | _                        | _                      | 0.0%         | _        | -                          |
| Professional & Purchased Services        | _                      | -                   | _                    | 0.0%                    | -                        | -                        | -                     | -                        | -                      | 0.0%         | -        | -                          |
| Travel, Tuition & Dues                   | -                      | -                   | -                    | 0.0%                    | -                        | -                        | -                     | -                        | -                      | 0.0%         | -        | -                          |
| Communications                           | -                      | -                   | -                    | 0.0%                    | -                        | -                        | -                     | -                        | -                      | 0.0%         | -        | -                          |
| Repairs & Maintenance Services           | 4,000,000              | 333,333             | (165)                |                         | 333,498                  | 4,000,000                | 333,333               | (165)                    | (165)                  | 0.0%         | 333,498  | -                          |
| Internal Service Fees                    | -                      | -                   | -                    | 0.0%                    | -                        | -                        | -                     | -                        | -                      | 0.0%         | -        | -                          |
| All Other Expenses                       |                        | -                   | -                    | 0.0%                    | -                        | -                        | -                     | -                        | -                      | 0.0%         | -        |                            |
| Total Other Expenses                     | 4,000,000              | 333,333             | (165)                | 0.0%                    | 333,498                  | 4,000,000                | 333,333               | (165)                    | (165)                  | 0.0%         | 333,498  |                            |
| Transfers to Other Funds & Units         |                        | -                   | -                    | 0.0%                    | -                        | -                        | -                     | -                        | -                      | 0.0%         | -        |                            |
| TOTAL EXPENSES & TRANSFERS               | 4,000,000              | 333,333             | (165)                | 0.0%                    | 333,498                  | 4,000,000                | 333,333               | (165)                    | (165)                  | 0.0%         | 333,498  |                            |
| REVENUES & TRANSFERS:                    |                        |                     |                      |                         |                          |                          |                       |                          |                        |              |          |                            |
| REVEROES & TRANSFERS.                    |                        |                     |                      |                         |                          |                          |                       |                          |                        |              |          |                            |
| Charges, Commissions & Fees              |                        | -                   | -                    | 0.0%                    | -                        | -                        | -                     | -                        | -                      | 0.0%         | -        |                            |
| Other Governments & Agencies:            |                        |                     |                      |                         |                          |                          |                       |                          |                        |              |          |                            |
| Federal Direct                           | -                      | -                   | -                    | 0.0%                    | -                        | -                        | -                     | -                        | -                      | 0.0%         | -        | -                          |
| Fed Through State Pass-Through           | -                      | -                   | -                    | 0.0%                    | -                        | -                        | -                     | =                        | -                      | 0.0%         | -        | -                          |
| Fed Through Other Pass-Through           | -                      | -                   | -                    | 0.0%                    | -                        | -                        | -                     | -                        | -                      | 0.0%         | -        | -                          |
| State Direct Other Government & Agencies | -                      | -                   | -                    | 0.0%<br>0.0%            | -                        | -                        | -                     | -                        | -                      | 0.0%<br>0.0% | -        | -                          |
| Other Government & Agencies              |                        | <u> </u>            | <u> </u>             | 0.076                   | <u>-</u>                 | <u> </u>                 | <u> </u>              | <u> </u>                 | <u> </u>               | 0.0%         | <u> </u> | <del></del>                |
| Total Other Governments & Agencies       |                        | -                   |                      | 0.0%                    | -                        | -                        | -                     | -                        | -                      | 0.0%         | -        |                            |
| Other Revenue:                           |                        |                     |                      |                         |                          |                          |                       |                          |                        |              |          |                            |
| Property Taxes                           | _                      | -                   | _                    | 0.0%                    | -                        | -                        | -                     | -                        | _                      | 0.0%         | _        | -                          |
| Local Option Sales Tax                   | _                      | _                   | _                    | 0.0%                    | -                        | _                        | _                     | -                        | _                      | 0.0%         | _        | -                          |
| Other Tax, Licences & Permits            | _                      | -                   | _                    | 0.0%                    | -                        | -                        | -                     | -                        | -                      | 0.0%         | -        | -                          |
| Fines, Forfeits & Penalties              | _                      | -                   | -                    | 0.0%                    | -                        | -                        | -                     | -                        | -                      | 0.0%         | -        | -                          |
| Compensation from Property               | -                      | -                   | -                    | 0.0%                    | -                        | -                        | -                     | -                        | -                      | 0.0%         | -        | -                          |
| Miscellaneous Revenue                    |                        | -                   | 401                  | 100.0%                  | (401)                    | -                        | -                     | (12)                     | (12)                   | 100.0%       | 12       | (413)                      |
| Total Other Revenue                      | _                      | -                   | 401                  | 100.0%                  | (401)                    | -                        | -                     | (12)                     | (12)                   | 100.0%       | 12       | (413)                      |
| Transfers From Other Funds & Units       | 4,000,000              | 333,333             | -                    | 0.0%                    | 333,333                  | 4,000,000                | 333,333               | -                        | -                      | 0.0%         | 333,333  | _                          |
| TOTAL REVENUE & TRANSFERS                | 4,000,000              | 333,333             | 401                  | 0.1%                    | 332,932                  | 4,000,000                | 333,333               | (12)                     | (12)                   | 0.0%         | 333,345  | (413)                      |

#### Register of Deeds Register's Computer

| Groups                             | Prior Annual<br>Budget | Prior YTD<br>Budget | Prior YTD<br>Actuals | Prior YTD<br>Variance % | Prior YTD<br>Variance \$ | Current Annual<br>Budget | Current YTD ( | Current Month<br>Actuals | Current YTD<br>Actuals |       |     | FY22-FY21<br>Act. Variance |
|------------------------------------|------------------------|---------------------|----------------------|-------------------------|--------------------------|--------------------------|---------------|--------------------------|------------------------|-------|-----|----------------------------|
| EXPENSES & TRANSFERS:              |                        |                     |                      |                         |                          |                          | <u> </u>      |                          |                        |       | ·   |                            |
| Salaries:                          |                        |                     |                      |                         |                          |                          |               |                          |                        |       |     |                            |
| Regular Pay                        | -                      | -                   | -                    | 0.0%                    | -                        | -                        | -             | -                        | -                      | 0.0%  | -   | -                          |
| Overtime                           | -                      | -                   | -                    | 0.0%                    | -                        | -                        | -             | -                        | -                      | 0.0%  | -   | -                          |
| All Other Salary Codes             |                        | -                   | -                    | 0.0%                    | -                        | -                        | -             | -                        | -                      | 0.0%  | -   |                            |
| Total Salaries                     |                        | -                   | -                    | 0.0%                    | -                        | -                        | -             | -                        | -                      | 0.0%  | -   |                            |
| Fringes                            |                        | _                   | _                    | 0.0%                    | _                        | -                        | _             |                          | _                      | 0.0%  | -   |                            |
| Other Expenses:                    |                        |                     |                      |                         |                          |                          |               |                          |                        |       |     |                            |
| Utilities                          | _                      | _                   | _                    | 0.0%                    | _                        | _                        | _             | _                        | _                      | 0.0%  | _   | _                          |
| Professional & Purchased Services  | _                      | _                   | _                    | 0.0%                    | _                        | _                        | _             | _                        | _                      | 0.0%  | _   | _                          |
| Travel, Tuition & Dues             | _                      | _                   | _                    | 0.0%                    | _                        | _                        | _             | _                        | _                      | 0.0%  | _   | _                          |
| Communications                     | _                      | _                   | _                    | 0.0%                    | _                        | _                        | _             | _                        | _                      | 0.0%  | _   | _                          |
| Repairs & Maintenance Services     | _                      | _                   | _                    | 0.0%                    | _                        | _                        | _             | _                        | _                      | 0.0%  | _   | _                          |
| Internal Service Fees              | _                      | _                   | _                    | 0.0%                    | _                        | _                        | _             | _                        | _                      | 0.0%  | _   | _                          |
| All Other Expenses                 | 2,300                  | -<br>192            | _                    | 0.0%                    | -<br>192                 | 2,300                    | -<br>192      | -                        | _                      | 0.0%  | 192 | -                          |
| All Other Expenses                 | 2,300                  | 192                 | <u>-</u>             | 0.070                   | 192                      | 2,300                    | 192           | <u> </u>                 | <u>-</u>               | 0.070 | 132 | <u> </u>                   |
| Total Other Expenses               | 2,300                  | 192                 | -                    | 0.0%                    | 192                      | 2,300                    | 192           | -                        | -                      | 0.0%  | 192 |                            |
| Transfers to Other Funds & Units   |                        | -                   | -                    | 0.0%                    |                          | -                        | -             | -                        | -                      | 0.0%  | -   |                            |
| TOTAL EXPENSES & TRANSFERS         | 2,300                  | 192                 | -                    | 0.0%                    | 192                      | 2,300                    | 192           | -                        | -                      | 0.0%  | 192 |                            |
| REVENUES & TRANSFERS:              |                        |                     |                      |                         |                          |                          |               |                          |                        |       |     |                            |
| Charges, Commissions & Fees        |                        | -                   | -                    | 0.0%                    | -                        | -                        | -             | -                        | -                      | 0.0%  | -   |                            |
| Other Governments & Agencies:      |                        |                     |                      |                         |                          |                          |               |                          |                        |       |     |                            |
| Federal Direct                     | -                      | -                   | -                    | 0.0%                    | -                        | -                        | -             | =                        | -                      | 0.0%  | -   | =                          |
| Fed Through State Pass-Through     | -                      | -                   | -                    | 0.0%                    | -                        | -                        | -             | =                        | -                      | 0.0%  | -   | =                          |
| Fed Through Other Pass-Through     | -                      | -                   | -                    | 0.0%                    | -                        | -                        | -             | -                        | -                      | 0.0%  | -   | -                          |
| State Direct                       | -                      | -                   | -                    | 0.0%                    | -                        | -                        | -             | -                        | -                      | 0.0%  | -   | -                          |
| Other Government & Agencies        |                        | -                   | -                    | 0.0%                    | -                        | -                        | -             | -                        | -                      | 0.0%  | -   | -                          |
| Total Other Governments & Agencies |                        | -                   | -                    | 0.0%                    | -                        | -                        | -             | -                        | -                      | 0.0%  | -   |                            |
| Other Revenue:                     |                        |                     |                      |                         |                          |                          |               |                          |                        |       |     |                            |
| Property Taxes                     | _                      | _                   | _                    | 0.0%                    | _                        | <del>-</del>             | _             | _                        | _                      | 0.0%  | _   | -                          |
| Local Option Sales Tax             | _                      | _                   | _                    | 0.0%                    | _                        | _                        | _             | _                        | _                      | 0.0%  | _   | _                          |
| Other Tax, Licences & Permits      | _                      | _                   | _                    | 0.0%                    | _                        | _                        | _             | _                        | _                      | 0.0%  | _   | _                          |
| Fines, Forfeits & Penalties        | _                      | _                   | _                    | 0.0%                    | _                        | _                        | _             | _                        | _                      | 0.0%  | _   | _                          |
| Compensation from Property         | -                      | -                   | -                    | 0.0%                    | _                        | <u>-</u>                 | -             | -                        | _                      | 0.0%  | _   | -                          |
| Miscellaneous Revenue              | -                      | -                   | - 1                  | 100.0%                  | (1)                      | -                        | -             | -                        | -                      | 0.0%  | -   | -<br>(1)                   |
| Miscellarieous Reveriue            |                        | <del>-</del>        | ı                    | 100.0%                  | (1)                      | -                        | -             | -                        | -                      | 0.076 | -   | (1)                        |
| Total Other Revenue                |                        | -                   | 1                    | 100.0%                  | (1)                      | -                        | -             | -                        | -                      | 0.0%  | -   | (1)                        |
| Transfers From Other Funds & Units |                        | -                   | -                    | 0.0%                    | -                        | -                        | _             | -                        | -                      | 0.0%  | -   |                            |
| TOTAL REVENUE & TRANSFERS          |                        |                     | 1                    | 100.0%                  | (1)                      | -                        | <u>-</u>      |                          | <u>-</u>               | 0.0%  |     | (1)                        |

#### Sheriff SHE Sheriff Grant Fund

| Groups                             | Prior Annual<br>Budget | Prior YTD<br>Budget | Prior YTD<br>Actuals | Prior YTD<br>Variance % | Prior YTD<br>Variance \$ | Current Annual<br>Budget | Current YTD<br>Budget | Current Month<br>Actuals | Current YTD<br>Actuals |              | Current YTD Variance \$ A |              |
|------------------------------------|------------------------|---------------------|----------------------|-------------------------|--------------------------|--------------------------|-----------------------|--------------------------|------------------------|--------------|---------------------------|--------------|
| EXPENSES & TRANSFERS:              |                        |                     |                      |                         |                          |                          |                       |                          |                        |              | ,                         |              |
| Salaries:                          |                        |                     |                      |                         |                          |                          |                       |                          |                        |              |                           |              |
| Regular Pay                        | -                      | -                   | -                    | 0.0%                    | -                        | -                        | -                     | -                        | -                      | 0.0%         | -                         | -            |
| Overtime                           | -                      | -                   | -                    | 0.0%                    | -                        | -                        | -                     | -                        | -                      | 0.0%         | -                         | -            |
| All Other Salary Codes             |                        | -                   | -                    | 0.0%                    | -                        | <u>-</u>                 |                       | <u>-</u>                 | -                      | 0.0%         | <del>-</del>              | <u>-</u>     |
| Total Salaries                     |                        | -                   | -                    | 0.0%                    | -                        |                          | -                     |                          | -                      | 0.0%         | -                         |              |
| Fringes                            |                        | -                   | -                    | 0.0%                    | -                        | -                        | -                     | -                        | -                      | 0.0%         | -                         |              |
| Other Expenses:                    |                        |                     |                      |                         |                          |                          |                       |                          |                        |              |                           |              |
| Utilities                          | -                      | -                   | -                    | 0.0%                    | -                        | -                        | -                     | -                        | -                      | 0.0%         | -                         | -            |
| Professional & Purchased Services  | -                      | -                   | -                    | 0.0%                    |                          | -                        | -                     | <u>-</u>                 | <del>-</del>           | 0.0%         |                           | -            |
| Travel, Tuition & Dues             | -                      | -                   | (1,777)              | 100.0%                  | 1,777                    | -                        | -                     | (1,777)                  | (1,777)                | 100.0%       | 1,777                     | -            |
| Communications                     | -                      | -                   | -                    | 0.0%                    | -                        | -                        | -                     | -                        | -                      | 0.0%         | -                         | -            |
| Repairs & Maintenance Services     | -                      | -                   | -                    | 0.0%                    | -                        | -                        | -                     | -                        | -                      | 0.0%         | -                         | -            |
| Internal Service Fees              | -                      | -                   | -                    | 0.0%<br>0.0%            | -                        | -                        | -                     | -                        | -                      | 0.0%<br>0.0% | -                         | -            |
| All Other Expenses                 | <del>-</del>           |                     | -                    | 0.0%                    | -                        | <del>-</del>             | -                     | -                        | _                      | 0.0%         | -                         | <del>-</del> |
| Total Other Expenses               |                        | -                   | (1,777)              | 100.0%                  | 1,777                    | -                        | -                     | (1,777)                  | (1,777)                | 100.0%       | 1,777                     |              |
| Transfers to Other Funds & Units   |                        | -                   | -                    | 0.0%                    | -                        | -                        | -                     | -                        | -                      | 0.0%         | -                         |              |
| TOTAL EXPENSES & TRANSFERS         |                        |                     | (1,777)              | 100.0%                  | 1,777                    |                          |                       | (1,777)                  | (1,777)                | 100.0%       | 1,777                     |              |
| REVENUES & TRANSFERS:              |                        |                     |                      |                         |                          |                          |                       |                          |                        |              |                           |              |
| Charges, Commissions & Fees        |                        |                     |                      | 0.0%                    |                          | -                        |                       | <u>-</u>                 |                        | 0.0%         |                           |              |
| Other Governments & Agencies:      |                        |                     |                      |                         |                          |                          |                       |                          |                        |              |                           |              |
| Federal Direct                     | -                      | -                   | -                    | 0.0%                    | -                        | -                        | -                     | -                        | -                      | 0.0%         | -                         | -            |
| Fed Through State Pass-Through     | -                      | -                   | -                    | 0.0%                    | -                        | -                        | -                     | (73,319)                 | (73,319)               |              | 73,319                    | (73,319)     |
| Fed Through Other Pass-Through     | -                      | -                   | -                    | 0.0%                    | -                        | -                        | -                     | -                        | -                      | 0.0%         | -                         | -            |
| State Direct                       | -                      | -                   | -                    | 0.0%                    | -                        | -                        | -                     | -                        | -                      | 0.0%         | -                         | -            |
| Other Government & Agencies        |                        | -                   | -                    | 0.0%                    | -                        | -                        | -                     | -                        | _                      | 0.0%         | -                         | <del>-</del> |
| Total Other Governments & Agencies |                        | -                   | -                    | 0.0%                    | -                        | -                        | -                     | (73,319)                 | (73,319)               | 100.0%       | 73,319                    | (73,319)     |
| Other Revenue:                     |                        |                     |                      |                         |                          |                          |                       |                          |                        |              |                           |              |
| Property Taxes                     | -                      | -                   | -                    | 0.0%                    | -                        | _                        | -                     | -                        | _                      | 0.0%         | -                         | -            |
| Local Option Sales Tax             | -                      | -                   | -                    | 0.0%                    | -                        | -                        | _                     | -                        | _                      | 0.0%         | -                         | -            |
| Other Tax, Licences & Permits      | -                      | -                   | -                    | 0.0%                    | -                        | -                        | _                     | -                        | -                      | 0.0%         | -                         | -            |
| Fines, Forfeits & Penalties        | -                      | -                   | -                    | 0.0%                    | -                        | -                        | -                     | -                        | -                      | 0.0%         | -                         | -            |
| Compensation from Property         | -                      | -                   | -                    | 0.0%                    | -                        | -                        | -                     | -                        | -                      | 0.0%         | -                         | -            |
| Miscellaneous Revenue              |                        | -                   | 7                    | 100.0%                  | (7)                      | -                        | -                     | 4                        | 4                      | 100.0%       | (4)                       | (3)          |
| Total Other Revenue                |                        | -                   | 7                    | 100.0%                  | (7)                      | -                        | -                     | 4                        | 4                      | 100.0%       | (4)                       | (3)          |
| Transfers From Other Funds & Units |                        | -                   | -                    | 0.0%                    | -                        | -                        | -                     | -                        | -                      | 0.0%         | -                         | -            |
| TOTAL REVENUE & TRANSFERS          |                        |                     | 7                    | 100.0%                  | (7)                      | -                        | -                     | (73,315)                 | (73,315)               | 100.0%       | 73,315                    | (73,322)     |

### Social Services Donations

| Groups  | Prior Annual<br>Budget | Prior YTD<br>Budget | Prior YTD<br>Actuals | Prior YTD<br>Variance %                 | Prior YTD<br>Variance \$ | Current Annual<br>Budget | Current YTD<br>Budget | Current Month<br>Actuals | Current YTD<br>Actuals |              |       | FY22-FY21<br>Act. Variance |
|---|------------------------|---------------------|----------------------|---|--------------------------|--------------------------|-----------------------|--------------------------|------------------------|--------------|-------|----------------------------|
| EXPENSES & TRANSFERS:                           |                        |                     |                      |   |                          |                          |                       |                          |                        |              |       |                            |
| Salaries:                                       |                        |                     |                      |   |                          |                          |                       |                          |                        |              |       |                            |
| Regular Pay                                     | -                      | -                   | -                    | 0.0%                                    | -                        | -                        | -                     | -                        | -                      | 0.0%         |       | -                          |
| Overtime  | -                      | -                   | -                    | 0.0%                                    | -                        | -                        | -                     | -                        | -                      | 0.0%         |       | -                          |
| All Other Salary Codes                          |                        | -                   | -                    | 0.0%                                    | -                        | -                        | -                     | -                        | -                      | 0.0%         | -     |                            |
| Total Salaries                                  |                        | -                   | -                    | 0.0%                                    | -                        | -                        | -                     | -                        | -                      | 0.0%         | -     |                            |
| Fringes   |                        | -                   | _                    | 0.0%                                    |                          |                          | -                     | <u>-</u>                 | -                      | 0.0%         | -     |                            |
| Other Expenses:                                 |                        |                     |                      |   |                          |                          |                       |                          |                        |              |       |                            |
| Utilities<br>Professional & Purchased Services  | -                      | -<br>833            | -                    | 0.0%                                    | -<br>833                 | -                        | -                     | -                        | -                      | 0.0%         |       | -                          |
| Travel, Tuition & Dues                          | 10,000                 | 633                 | -                    | 0.0%<br>0.0%                            | 833                      | -                        | -                     | -                        | -                      | 0.0%<br>0.0% |       | -                          |
| Communications                                  | -                      | -                   | _                    | 0.0%                                    | <u>-</u>                 | -<br>-                   | _                     | <u>-</u>                 | _                      | 0.0%         |       | _                          |
| Repairs & Maintenance Services                  | _                      | _                   | _                    | 0.0%                                    | _                        | _                        | _                     | _                        | _                      | 0.0%         |       | -                          |
| Internal Service Fees                           | _                      | _                   | _                    | 0.0%                                    | _                        | _                        | _                     | _                        | _                      | 0.0%         |       | -                          |
| All Other Expenses                              |                        | -                   | -                    | 0.0%                                    | -                        | -                        | -                     | -                        | -                      | 0.0%         |       |                            |
|   | 40.000                 |                     |                      | • |                          |                          |                       |                          |                        |              |       |                            |
| Total Other Expenses                            | 10,000                 | 833                 | -                    | 0.0%                                    | 833                      | <u>-</u>                 | -                     | <u> </u>                 | -                      | 0.0%         |       | -                          |
| Transfers to Other Funds & Units                |                        | -                   | -                    | 0.0%                                    | -                        |                          | -                     | -                        | -                      | 0.0%         | -     |                            |
| TOTAL EXPENSES & TRANSFERS                      | 10,000                 | 833                 |                      | 0.0%                                    | 833                      | -                        |                       | <u>-</u>                 | -                      | 0.0%         |       | <u>-</u>                   |
| REVENUES & TRANSFERS:                           |                        |                     |                      |   |                          |                          |                       |                          |                        |              |       |                            |
| Charges, Commissions & Fees                     |                        | -                   | -                    | 0.0%                                    | _                        | -                        | -                     | -                        | -                      | 0.0%         | -     | _                          |
| Other Covernments & Agencies                    |                        |                     |                      |   |                          |                          |                       |                          |                        |              |       |                            |
| Other Governments & Agencies:<br>Federal Direct |                        |                     |                      | 0.0%                                    |                          |                          |                       |                          |                        | 0.0%         |       |                            |
| Fed Through State Pass-Through                  | -                      | -                   | _                    | 0.0%                                    | _                        | -<br>-                   | -                     | -<br>-                   | _                      | 0.0%         |       | -                          |
| Fed Through Other Pass-Through                  | _                      | _                   | _                    | 0.0%                                    | _                        | _                        | _                     | _                        | _                      | 0.0%         |       | -                          |
| State Direct                                    | _                      | -                   | -                    | 0.0%                                    | -                        | -                        | -                     | -                        | _                      | 0.0%         |       | -                          |
| Other Government & Agencies                     |                        | -                   | -                    | 0.0%                                    | -                        | -                        | -                     | -                        | -                      | 0.0%         |       | -                          |
| Total Other Governments & Agencies              |                        | -                   | -                    | 0.0%                                    | -                        | -                        | -                     | -                        | -                      | 0.0%         | -     |                            |
| Other Barrage                                   |                        |                     |                      |   |                          |                          |                       |                          |                        |              |       | _                          |
| Other Revenue: Property Taxes                   |                        |                     |                      | 0.0%                                    |                          |                          |                       |                          |                        | 0.0%         |       |                            |
| Local Option Sales Tax                          | -                      | -                   | -                    | 0.0%                                    | -                        | -                        | -                     | -                        | -                      | 0.0%         |       | -                          |
| Other Tax, Licences & Permits                   | -                      | -                   | -                    | 0.0%                                    | -                        | -                        | -                     | -                        | _                      | 0.0%         |       | -                          |
| Fines, Forfeits & Penalties                     | _                      | _                   | _                    | 0.0%                                    | _                        | _                        | _                     | _                        | _                      | 0.0%         |       | -                          |
| Compensation from Property                      | _                      | -                   | _                    | 0.0%                                    | -                        | _                        | _                     | -                        | _                      | 0.0%         |       | _                          |
| Miscellaneous Revenue                           | 10,000                 | 833                 | 1,585                | 190.2%                                  | (752)                    | -                        | -                     | 463                      | 463                    | 100.0%       |       | (1,122)                    |
| Total Other Revenue                             | 10,000                 | 833                 | 1,585                | 190.2%                                  | (752)                    | -                        | -                     | 463                      | 463                    | 100.0%       | (463) | (1,122)                    |
| Transfers From Other Funds & Units              |                        | _                   | _                    | 0.0%                                    |                          |                          |                       | _                        | _                      | 0.0%         |       |                            |
| TOTAL REVENUE & TRANSFERS                       | 10,000                 | 833                 | 1,585                |   |                          | _                        | _                     | 463                      | 463                    | 100.0%       |       | (1,122)                    |
| . JINE KETEROL & HAROLERO                       | 10,000                 |                     | 1,000                | 100.2/0                                 | (102)                    |                          |                       | <del></del>              | 700                    | 100.0/0      | 1700  | (1,144)                    |

#### Social Services Grant Funds

| September   Sept  | Groups                             | Prior Annual<br>Budget | Prior YTD<br>Budget | Prior YTD<br>Actuals | Prior YTD<br>Variance % | Prior YTD<br>Variance \$ | Current Annual<br>Budget | Current YTD<br>Budget | Current Month<br>Actuals | Current YTD Actuals |         |            | FY22-FY21<br>Act. Variance |
|---|------------------------------------|------------------------|---------------------|----------------------|-------------------------|--------------------------|--------------------------|-----------------------|--------------------------|---------------------|---------|------------|----------------------------|
| Regular Pay   | EXPENSES & TRANSFERS:              |                        |                     |                      |                         |                          |                          |                       |                          |                     |         |            | _                          |
| Control   Cont  | Salaries:                          |                        |                     |                      |                         |                          |                          |                       |                          |                     |         |            |                            |
| Total Starker   Content   |                                    | 681,500                | 56,792              | 32,869               |                         | 23,923                   | 172,600                  | 14,383                | 54,680                   | 54,680              |         |            | 21,811                     |
| Pringe  |                                    |                        | -                   | 237                  |                         | (237)                    | -                        | -                     | (8,256)                  | (8,256)             |         |            | (8,493)                    |
| Communication   Communicatio  | Total Salaries                     | 681,500                | 56,792              | 33,106               | 58.3%                   | 23,686                   | 172,600                  | 14,383                | 46,424                   | 46,424              | 322.8%  | (32,041)   | 13,318                     |
| Unificial Purchased Services   1,645,200   137,100   (7,966)   5.8%   145,066   438,500   36,542   10,984   30,984   30,985   388   100,0%   (388)   296    | Fringes                            | 285,900                | 23,825              | 10,476               | 44.0%                   | 13,349                   | 62,700                   | 5,225                 | 18,706                   | 18,706              | 358.0%  | (13,481)   | 8,230                      |
| Professional & Purchased Services   1,645,200   137,1100   (7,966)   -5.8%   145,066   438,500   36,42   10,984   10,984   30.1%   25,558   19,950   17010   1000  | Other Expenses:                    |                        |                     |                      |                         |                          |                          |                       |                          |                     |         |            |                            |
| Transfer   |                                    | -                      | -                   | - (7.000)            |                         | -                        | -                        |                       | -                        | -                   |         |            | -                          |
| Communications   10,700   892   788   88.4%   104   |                                    |                        |                     | • • •                |                         |                          | 438,500                  | 36,542                |                          |                     |         |            |                            |
| Repairs & Maintenance Services   800   67   - 0.0%   67   - 1.71,762   71  |                                    |                        |                     |                      |                         |                          | -                        | -                     |                          |                     |         |            |                            |
| Internal Service Fees   229,400   19,117   1,358   7,11%   20,475   35,800   2,983   (2,569)   2,661   5,569   2,661   5,569   2,661   5,569   1,661   1,661  |                                    |                        |                     | 700                  |                         |                          | -                        | -                     |                          |                     |         | , ,        |                            |
| All Other Expenses   19.20  |                                    | 600                    | 07                  | -                    |                         | 07                       | -                        | -                     | 11,102                   | 11,102              |         | (71,702)   | 11,102                     |
| Transfers to Other Funds & Units   431,200   35,933   -   0.0%   35,933   -   0.0%   35,933   -   0.0%   35,933   -   0.0%   35,933   -   0.0%   35,933   -   0.0%   0.0  |                                    | 229 400                | -<br>10 117         | (1 358)              |                         | 20 <i>4</i> 75           | 35 800                   | 2 983                 | (2 569)                  | (2 569)             |         | -<br>5 552 | (1 211)                    |
| Transfers to Other Funds & Units  | All Other Expenses                 | 223,400                | 10,117              | (1,000)              | -7.170                  | 20,470                   | 33,000                   | 2,000                 | (2,505)                  | (2,000)             | -00.170 | 0,002      | (1,211)                    |
| TOTAL EXPENSES & TRANSFERS 3,319,100 276,592 35,138 12.7% 241.454 709,600 59,133 146,446 146,446 247.7% (87,313) 111,308  REVENUES & TRANSFERS:  Charges, Commissions & Fees - 1,530 100.0% (1,530) 0.0% - (1,530)  Other Governments & Agencies: Federal Direct 6,638,100 53,175 - 0.0% 5,175 - 0.0%  | Total Other Expenses               | 1,920,500              | 160,042             | (8,444)              | -5.3%                   | 168,486                  | 474,300                  | 39,525                | 81,316                   | 81,316              | 205.7%  | (41,791)   | 89,760                     |
| REVENUES & TRANSFERS:  Charges, Commissions & Fees   1,530 100.0% (1,530) 0.0% - (1,530)  Other Governments & Agencies: Federal Direct  | Transfers to Other Funds & Units   | 431,200                | 35,933              | -                    | 0.0%                    | 35,933                   | -                        | -                     | -                        |                     | 0.0%    |            |                            |
| Charges Commissions & Fees   -   1,530   100.0%   (1,530)   -   -   -   -   0.0%   -   1,530   1,530   -   1,530   1,530   -  | TOTAL EXPENSES & TRANSFERS         | 3,319,100              | 276,592             | 35,138               | 12.7%                   | 241,454                  | 709,600                  | 59,133                | 146,446                  | 146,446             | 247.7%  | (87,313)   | 111,308                    |
| Other Governments & Agencies:           Federal Direct         638,100         53,175         -         0.0%         53,175         -         49,645         49,645         100.0%         (49,645)         49,645         Fed Through State Plass-Through         -         -         0.0%         -         -         -         0.0%         -         -         -         0.0%         -         -         -         0.0%         -         -         -         0.0%         -         -         -         0.0%         -         -         -         0.0%         -         -         -         0.0%         -         -         -         0.0%         -         -         -         0.0%         -         -         -         0.0%         -         -         -         0.0%         -         -         -         0.0%         -         -         -         0.0%         -         -         -         0.0%         -         -         -         0.0%         -         -         -         -         0.0%         -         -         -         -         0.0%         -         -         -         -         0.0%         -         -         -         -   | REVENUES & TRANSFERS:              |                        |                     |                      |                         |                          |                          |                       |                          |                     |         |            |                            |
| Federal Direct 638,100 53,175 - 0.0% 53,175 49,645 49,645 100.0% (49,645) 49,645 Fed Through State Pass-Through 1,835,800 152,983 - 0.0% 152,983 - 184,516 184,516 100.0% (184,516) 184,516 State Direct 1,835,800 152,983 - 0.0% 152,983 - 184,516 184,516 100.0% (184,516) 184,516 State Direct 1,835,800 10,950 5,031 45,9% 5,919 - 1 184,516 184,516 100.0% (184,516) 184,516 State Direct 1,950,000 10,950 5,031 45,9% 5,919 - 1 184,516 184,516 100.0% (184,516) 184,516 State Direct 1,950,000 10,950 5,031 45,9% 5,919 - 1 184,516 184,516 184,516 100.0% (184,516) 184,516 State Direct 1,950,000 10,950 5,031 45,9% 5,919 - 1 184,516 184,516 184,516 100.0% (184,516) 184,516 State Direct 1,950,000 10,950 5,031 45,9% 5,919 - 1 184,516 184,516 184,516 100.0% (184,516) 184,516 State Direct 1,950,000 10,950 5,031 45,9% 5,919 - 1 184,516 184,516 184,516 100.0% (184,516) 184,516 State Direct 1,950,000 10,950 5,031 45,9% 5,919 - 1 184,516 184,516 184,516 100.0% (184,516) 184,516 State Direct 1,950,000 10,950 5,031 45,9% 5,919 - 1 184,516 184,516 100.0% (184,516) 184,516 State Direct 1,950,000 10,950 5,031 45,9% 5,919 - 1 184,516 184,516 100.0% (184,516) 184,516 State Direct 1,950,000 10,950 5,031 45,9% 5,919 - 1 184,516 184,516 100.0% (184,516) 184,516 State Direct 1,950,000 10,950 5,031 45,9% 5,919 - 1 184,516 184,516 100.0% (184,516) 184,516 State Direct 1,950,000 10,950 5,031 45,9% 5,919 - 1 184,516 184,516 100.0% (184,516) 184,516 State Direct 1,950,000 10,950 5,031 45,9% 5,919 - 1 184,516 184,516 100.0% (184,516) 184,516 State Direct 1,950,000 10,950 5,031 100.0% 5,931    | Charges, Commissions & Fees        |                        | -                   | 1,530                | 100.0%                  | (1,530)                  | -                        | -                     | -                        | -                   | 0.0%    | -          | (1,530)                    |
| Federal Direct 638,100 53,175 - 0.0% 53,175 49,645 49,645 100.0% (49,645) 49,645 Fed Through State Pass-Through 1,835,800 152,983 - 0.0% 152,983 - 184,516 184,516 100.0% (184,516) 184,516 State Direct 1,835,800 152,983 - 0.0% 1    | Other Covernments & Agencies       |                        |                     |                      |                         |                          |                          |                       |                          |                     |         |            |                            |
| Fed Through State Pass-Through Fed Through Other Pass-Through Fed Through State Pass-Through Fed Through Other Pass-Through |                                    | 629 100                | 50 17 <b>5</b>      |                      | 0.0%                    | 52 17 <b>5</b>           |                          |                       | 10.645                   | 10.615              | 100.0%  | (40.645)   | 40.645                     |
| Fed Through Other Pass-Through State Direct Other Government & Agencies 131,400 10,950 5,031 45.998 5,919   |                                    | 030,100                | 55,175              | -                    |                         | 55,175                   | -                        | -                     |                          |                     |         | •          | 49,043                     |
| State Direct Other Government & Agencies         131,400         10,950         5,031         45,9%         5,919         -         -         -         -         0,0%         -         -         -         -         0,0%         -         -         -         -         -         0,0%         -         -         -         -         0,0%         -         -         -         -         -         0,0%         -         -         -         -         -         0,0%         -         -         -         -         -         0,0%         -         -         -         -         -         0,0%         - <th< td=""><td></td><td>1 835 800</td><td>152 083</td><td>_</td><td></td><td>152 083</td><td>_</td><td>_</td><td></td><td></td><td></td><td></td><td>18/1516</td></th<>   |                                    | 1 835 800              | 152 083             | _                    |                         | 152 083                  | _                        | _                     |                          |                     |         |            | 18/1516                    |
| Other Government & Agencies         131,400         10,950         5,031         45.9%         5,919         -         -         -         -         0.0%         -         (5,031)           Total Other Governments & Agencies         2,605,300         217,108         5,031         2.3%         212,077         -         -         -         -         -         0.0%         -         (5,031)           Other Revenue:           Property Taxes         -         -         -         0.0%         -         -         -         -         0.0%         -         -         -         0.0%         -         -         -         0.0%         -         -         -         0.0%         -         -         -         0.0%         -         -         -         0.0%         -         -         -         0.0%         -         -         -         0.0%         -         -         -         0.0%         -         -         -         0.0%         -         -         -         0.0%         -         -         -         0.0%         -         -         -         0.0%         -         -         -         0.0%         -         -   |                                    | 1,000,000              | 102,900             | _                    |                         | 102,900                  | _                        | _                     | 104,510                  | 104,510             |         | (104,510)  | 104,510                    |
| Other Revenue:         Property Taxes       -       -       -       0.0%       -       -       -       -       0.0%       -       -         Local Option Sales Tax       -       -       -       0.0%       -       -       -       -       0.0%       -       -       -       0.0%       -       -       -       0.0%       -       -       -       0.0%       -       -       -       0.0%       -       -       -       0.0%       -       -       -       0.0%       -       -       -       0.0%       -       -       -       0.0%       -       -       -       0.0%       -       -       -       0.0%       -       -       -       0.0%       -       -       -       0.0%       -       -       -       0.0%       -       -       -       0.0%       -       -       -       0.0%       -       -       -       0.0%       -       -       -       -       0.0%       -       -       -       -       0.0%       -       -       -       -       0.0%       -       -       -       -       0.0%       -       -  |                                    | 131,400                | 10,950              | 5,031                |                         | 5,919                    | -                        | -                     | -                        | -                   |         | -          | (5,031)                    |
| Property Taxes         -         -         -         0.0%         -         -         -         -         0.0%         -  | Total Other Governments & Agencies | 2,605,300              | 217,108             | 5,031                | 2.3%                    | 212,077                  | -                        | -                     | 234,161                  | 234,161             | 100.0%  | (234,161)  | 229,130                    |
| Property Taxes         -         -         -         0.0%         -         -         -         -         0.0%         -  | Other Revenue:                     |                        |                     |                      |                         |                          |                          |                       |                          |                     |         |            |                            |
| Local Option Sales Tax       -       -       -       0.0%       -       -       -       -       0.0%       -       -         Other Tax, Licences & Permits       -       -       -       0.0%       -       -       -       -       0.0%       -       -         Fines, Forfeits & Penalties       -       -       -       0.0%       -       -       -       -       0.0%       -       -         Compensation from Property       -       -       -       -       -       -       0.0%       -       -       -       -       0.0%       -       -         Miscellaneous Revenue       4,200       350       550       157.1%       (200)       -       -       87       87       100.0%       (87)       (463)     Total Other Revenue  |                                    | _                      | _                   | _                    | 0.0%                    | _                        | _                        | _                     | _                        | _                   | 0.0%    | _          | _                          |
| Other Tax, Licences & Permits       -       -       -       0.0%       -  |                                    | _                      | _                   | _                    |                         | _                        | _                        | _                     | _                        | _                   |         | _          | -<br>-                     |
| Fines, Forfeits & Penalties 0.0% 0.0% 0.0% Compensation from Property 0.0% 0.0% 0.0% 0.0% 0.0%  |                                    | _                      | _                   | _                    |                         | _                        | _                        | _                     | _                        | _                   |         | _          | _                          |
| Compensation from Property Miscellaneous Revenue       -  |                                    | -                      | -                   | _                    |                         | -                        | -                        | _                     | -                        | _                   |         | _          | -                          |
| Miscellaneous Revenue       4,200       350       550       157.1%       (200)       -       -       87       87       100.0%       (87)       (463)         Total Other Revenue       4,200       350       550       157.1%       (200)       -       -       87       87       100.0%       (87)       (463)   |                                    | -                      | -                   | -                    |                         | -                        | -                        | -                     | -                        | _                   |         | _          | -                          |
|   |                                    | 4,200                  | 350                 | 550                  |                         | (200)                    | -                        | -                     | 87                       | 87                  | 100.0%  | (87)       | (463)                      |
| Transfers From Other Funds & Units 709,600 59,133 - 0.0% 59,133 709,600 59,133 0.0% 59,133 -  | Total Other Revenue                | 4,200                  | 350                 | 550                  | 157.1%                  | (200)                    | -                        | -                     | 87                       | 87                  | 100.0%  | (87)       | (463)                      |
|   | Transfers From Other Funds & Units | 709,600                | 59,133              | -                    | 0.0%                    | 59,133                   | 709,600                  | 59,133                | -                        |                     | 0.0%    | 59,133     |                            |
| TOTAL REVENUE & TRANSFERS 3,319,100 276,592 7,111 2.6% 269,481 709,600 59,133 234,248 234,248 396.1% (175,115) 227,137  | TOTAL REVENUE & TRANSFERS          | 3.319.100              | 276.592             | 7.111                | 2.6%                    | 269.481                  | 709.600                  | 59.133                | 234.248                  | 234.248             | 396.1%  | (175.115)  | 227.137                    |

#### Sports Authority SPA Sports Authority - CU

| Groups   | Prior Annual<br>Budget | Prior YTD<br>Budget | Prior YTD<br>Actuals | Prior YTD<br>Variance % | Prior YTD<br>Variance \$ | Current Annual<br>Budget | Current YTD<br>Budget | Current Month<br>Actuals | Current YTD<br>Actuals | Current YTD<br>Variance % |              |                 |
|--|------------------------|---------------------|----------------------|-------------------------|--------------------------|--------------------------|-----------------------|--------------------------|------------------------|---------------------------|--------------|-----------------|
| EXPENSES & TRANSFERS:                            |                        |                     |                      |                         |                          |                          |                       |                          |                        |                           |              |                 |
| Salaries:  |                        |                     |                      |                         |                          |                          |                       |                          |                        |                           |              |                 |
| Regular Pay                                      | 202,700                | 16,892              | 13,491               | 79.9%                   | 3,401                    | 212,500                  | 17,708                | 8,400                    | 8,400                  | 47.4%                     | 9,308        | (5,091)         |
| Overtime All Other Salary Codes                  | -<br>27,400            | -<br>2,283          | -<br>(71)            | 0.0%<br>-3.1%           | 2,354                    | 28,200                   | 2,350                 | -<br>1,557               | -<br>1,557             | 0.0%<br>66.3%             | -<br>793     | -<br>1,628      |
| •  | ,                      | ·                   |                      |                         |                          |                          |                       |                          |                        |                           |              |                 |
| Total Salaries                                   | 230,100                | 19,175              | 13,420               | 70.0%                   | 5,755                    | 240,700                  | 20,058                | 9,957                    | 9,957                  | 49.6%                     | 10,101       | (3,463)         |
| Fringes  | 83,100                 | 6,925               | 6,629                | 95.7%                   | 296                      | 85,200                   | 7,100                 | 5,607                    | 5,607                  | 79.0%                     | 1,493        | (1,022)         |
| Other Expenses:                                  |                        |                     |                      |                         |                          |                          |                       |                          |                        |                           |              |                 |
| Utilities  | 38,100                 | 3,175               | 8,560                | 269.6%                  | (5,385)                  | 38,100                   | 3,175                 | 8,560                    | 8,560                  | 269.6%                    | (5,385)      | -               |
| Professional & Purchased Services                | -                      |                     | - (2.2)              | 0.0%                    | -                        | -                        |                       | -                        | -                      | 0.0%                      | -            | -               |
| Travel, Tuition & Dues                           | 2,100                  | 175                 | (22)                 | -12.6%                  | 197                      | 2,100                    | 175                   | (10)                     | (10)                   | -5.7%                     | 185          | 12              |
| Communications Repairs & Maintenance Services    | 4,900                  | 408<br>-            | 8                    | 2.0%<br>0.0%            | 400                      | 3,200                    | 267                   | 103                      | 103                    | 38.6%<br>0.0%             | 164<br>-     | 95              |
| Internal Service Fees                            | 32,600                 | 2,717               | -<br>2,738           | 100.8%                  | (21)                     | 38,100                   | 3,175                 | -<br>3,193               | 3,193                  | 100.6%                    | (18)         | <u>-</u><br>455 |
| All Other Expenses                               | 978,900                | 81,575              | 129,325              | 158.5%                  | (47,750)                 | 1,112,200                | 92,683                | 20                       | 20                     | 0.0%                      | 92,663       | (129,305)       |
| Total Other Expenses                             | 1,056,600              | 88,050              | 140,609              | 159.7%                  | (52,559)                 | 1,193,700                | 99,475                | 11,866                   | 11,866                 | 11.9%                     | 87,609       | (128,743)       |
| -  |                        | 00,000              | 140,000              |                         | (02,000)                 | 1,100,100                | 00,410                | 11,000                   | 11,000                 |                           | 07,000       | (120,140)       |
| Transfers to Other Funds & Units                 |                        | -                   | -                    | 0.0%                    | -                        | -                        | -                     | -                        | -                      | 0.0%                      | -            | -               |
| TOTAL EXPENSES & TRANSFERS                       | 1,369,800              | 114,150             | 160,658              | 140.7%                  | (46,508)                 | 1,519,600                | 126,633               | 27,430                   | 27,430                 | 21.7%                     | 99,203       | (133,228)       |
| REVENUES & TRANSFERS:                            |                        |                     |                      |                         |                          |                          |                       |                          |                        |                           |              |                 |
| Charges, Commissions & Fees                      |                        | -                   | -                    | 0.0%                    | -                        | -                        | -                     | -                        | -                      | 0.0%                      | -            |                 |
| Other Governments & Agencies:                    |                        |                     |                      |                         |                          |                          |                       |                          |                        |                           |              |                 |
| Federal Direct                                   | -                      | -                   | -                    | 0.0%                    | -                        | -                        | -                     | -                        | -                      | 0.0%                      | -            | -               |
| Fed Through State Pass-Through                   | -                      | -                   | -                    | 0.0%                    | -                        | -                        | -                     | -                        | -                      | 0.0%                      | -            | -               |
| Fed Through Other Pass-Through                   | -                      | -                   | -                    | 0.0%                    | -                        | -                        | -                     | -                        | -                      | 0.0%                      | -            | -               |
| State Direct Other Government & Agencies         | -                      | -                   | -                    | 0.0%<br>0.0%            | -                        | -<br>1,507,600           | -<br>125,633          | -                        | -                      | 0.0%<br>0.0%              | -<br>125,633 | -               |
| Other Government & Agencies                      |                        |                     | -                    | 0.070                   | -                        | 1,507,600                | 125,633               | -                        | -                      | 0.0%                      | 125,033      |                 |
| Total Other Governments & Agencies               |                        | -                   | -                    | 0.0%                    | -                        | 1,507,600                | 125,633               | -                        | -                      | 0.0%                      | 125,633      | -               |
| Other Revenue:                                   |                        |                     |                      |                         |                          |                          |                       |                          |                        |                           |              |                 |
| Property Taxes                                   | -                      | -                   | -                    | 0.0%                    | -                        | -                        | -                     | -                        | -                      | 0.0%                      | -            | -               |
| Local Option Sales Tax                           | -                      | -                   | -                    | 0.0%                    | -                        | -                        | -                     | -                        | -                      | 0.0%                      | -            | -               |
| Other Tax, Licences & Permits                    | -                      | -                   | -                    | 0.0%                    | -                        | -                        | -                     | -                        | -                      | 0.0%                      | -            | -               |
| Fines, Forfeits & Penalties                      | -                      | -                   | -                    | 0.0%                    | - (54)                   | -                        | -                     | -                        | -                      | 0.0%                      | - (554)      | -               |
| Compensation from Property Miscellaneous Revenue | -                      | -                   | 51<br>100            | 100.0%<br>100.0%        | (51)<br>(100)            | -                        | -                     | 554<br>25                | 554                    | 100.0%                    | (554)        | 503<br>(65)     |
| Miscellaneous Revenue                            |                        | -                   | 100                  | 100.0%                  | (100)                    | -                        | -                     | 35                       | 35                     | 100.0%                    | (35)         | (65)            |
| Total Other Revenue                              |                        | -                   | 151                  | 100.0%                  | (151)                    | -                        | -                     | 589                      | 589                    | 100.0%                    | (589)        | 438             |
| Transfers From Other Funds & Units               | 849,000                | 70,750              | -                    | 0.0%                    | 70,750                   | 12,000                   | 1,000                 | -                        | -                      | 0.0%                      | 1,000        |                 |
| TOTAL REVENUE & TRANSFERS                        | 849,000                | 70,750              | 151                  | 0.2%                    | 70,599                   | 1,519,600                | 126,633               | 589                      | 589                    | 0.5%                      | 126,044      | 438             |

#### State Trial Courts State Trial Court Drug Enforce

| Groups                                   | Prior Annual<br>Budget | Prior YTD<br>Budget | Prior YTD<br>Actuals | Prior YTD<br>Variance % | Prior YTD<br>Variance \$ | Current Annual<br>Budget | Current YTD<br>Budget | Current Month<br>Actuals | Current YTD<br>Actuals |                 |            | FY22-FY21<br>Act. Variance |
|--|------------------------|---------------------|----------------------|-------------------------|--------------------------|--------------------------|-----------------------|--------------------------|------------------------|-----------------|------------|----------------------------|
| EXPENSES & TRANSFERS:                    |                        |                     |                      |                         |                          |                          |                       |                          |                        |                 |            |                            |
| Salaries:                                |                        |                     |                      |                         |                          |                          |                       |                          |                        |                 |            |                            |
| Regular Pay                              | 231,100                | 19,258              | 15,187               | 78.9%                   | 4,071                    | 189,100                  | 15,758                | 14,185                   | 14,185                 | 90.0%           | 1,573      | (1,002)                    |
| Overtime All Other Salary Codes          | -<br>12,000            | -<br>1,000          | -<br>(1,582)         | 0.0%<br>-158.2%         | -<br>2,582               | -<br>6,700               | -<br>558              | -<br>(2,251)             | -<br>(2,251)           | 0.0%<br>-403.2% | 2,809      | (669)                      |
| All Other Galary Godes                   | 12,000                 | 1,000               | (1,502)              | -130.270                | 2,302                    | 0,700                    | 330                   | (2,201)                  | (2,201)                | -403.2 /0       | 2,003      | (009)                      |
| Total Salaries                           | 243,100                | 20,258              | 13,605               | 67.2%                   | 6,653                    | 195,800                  | 16,317                | 11,934                   | 11,934                 | 73.1%           | 4,383      | (1,671)                    |
| Fringes                                  | 47,600                 | 3,967               | 3,866                | 97.5%                   | 101                      | 40,200                   | 3,350                 | 3,558                    | 3,558                  | 106.2%          | (208)      | (308)                      |
| Other Expenses:                          |                        |                     |                      |                         |                          |                          |                       |                          |                        |                 |            |                            |
| Utilities                                | -                      | -                   | -                    | 0.0%                    | -                        | -                        | -                     | -                        | -                      | 0.0%            | -          | -                          |
| Professional & Purchased Services        | -                      | -                   | -                    | 0.0%                    | -                        | -                        | -                     | 827                      | 827                    | 100.0%          | (827)      | 827                        |
| Travel, Tuition & Dues                   | 3,400                  | 283                 | -                    | 0.0%                    | 283                      | 3,400                    | 283                   | -                        | -                      | 0.0%            | 283        | -                          |
| Communications                           | 21,400                 | 1,783               | 2,068                | 116.0%                  | (285)                    |                          | 1,783                 | 2,263                    | 2,263                  | 126.9%          | (480)      | ) 195                      |
| Repairs & Maintenance Services           | 2,500                  | 208                 | -                    | 0.0%                    | 208                      | 2,500                    | 208                   | -                        | -                      | 0.0%            | 208        | -                          |
| Internal Service Fees All Other Expenses | 35,500                 | -<br>2,958          | -<br>772             | 0.0%<br>26.1%           | -<br>2,186               | 41,700                   | -<br>3,475            | -<br>1,263               | 1,263                  | 0.0%<br>36.3%   | -<br>2,212 | -<br>491                   |
| All Other Expenses                       |                        | 2,000               | 112                  | 20.170                  | 2,100                    | 41,700                   | 0,410                 | 1,200                    | 1,200                  | 30.370          | 2,212      | 701                        |
| Total Other Expenses                     | 62,800                 | 5,233               | 2,840                | 54.3%                   | 2,393                    | 69,000                   | 5,750                 | 4,353                    | 4,353                  | 75.7%           | 1,397      | 1,513                      |
| Transfers to Other Funds & Units         |                        | -                   | -                    | 0.0%                    | -                        | -                        | -                     | -                        | -                      | 0.0%            | -          |                            |
| TOTAL EXPENSES & TRANSFERS               | 353,500                | 29,458              | 20,311               | 68.9%                   | 9,147                    | 305,000                  | 25,417                | 19,845                   | 19,845                 | 78.1%           | 5,572      | (466)                      |
|  |                        |                     |                      |                         |                          |                          |                       |                          |                        |                 |            |                            |
| REVENUES & TRANSFERS:                    |                        |                     |                      |                         |                          |                          |                       |                          |                        |                 |            |                            |
| Charges, Commissions & Fees              |                        |                     |                      | 0.0%                    | -                        |                          | -                     |                          | -                      | 0.0%            |            |                            |
| Other Governments & Agencies:            |                        |                     |                      |                         |                          |                          |                       |                          |                        |                 |            |                            |
| Federal Direct                           | -                      | _                   | -                    | 0.0%                    | -                        | -                        | -                     | -                        | -                      | 0.0%            | _          | -                          |
| Fed Through State Pass-Through           | -                      | -                   | -                    | 0.0%                    | -                        | -                        | -                     | -                        | -                      | 0.0%            | -          | -                          |
| Fed Through Other Pass-Through           | -                      | -                   | -                    | 0.0%                    | -                        | -                        | -                     | -                        | -                      | 0.0%            | -          | -                          |
| State Direct                             | -                      | -                   | -                    | 0.0%                    | -                        | -                        | -                     | -                        | -                      | 0.0%            | -          | -                          |
| Other Government & Agencies              |                        |                     |                      | 0.0%                    |                          | -                        |                       |                          |                        | 0.0%            |            | <u>-</u>                   |
| Total Other Governments & Agencies       |                        | -                   |                      | 0.0%                    | -                        | -                        | -                     | -                        | -                      | 0.0%            | -          |                            |
| Other Revenue:                           |                        |                     |                      |                         |                          |                          |                       |                          |                        |                 |            |                            |
| Property Taxes                           | -                      | _                   | -                    | 0.0%                    | -                        | -                        | -                     | -                        | -                      | 0.0%            | _          | -                          |
| Local Option Sales Tax                   | -                      | -                   | -                    | 0.0%                    | -                        | -                        | -                     | -                        | -                      | 0.0%            | _          | -                          |
| Other Tax, Licences & Permits            | -                      | -                   | -                    | 0.0%                    | -                        | -                        | -                     | -                        | -                      | 0.0%            | -          | -                          |
| Fines, Forfeits & Penalties              | 289,500                | 24,125              | 5,093                | 21.1%                   | 19,032                   | 184,200                  | 15,350                | 3,988                    | 3,988                  | 26.0%           | 11,362     | (1,105)                    |
| Compensation from Property               | -                      | -                   | -                    | 0.0%                    | -                        | -                        | -                     | -                        | -                      | 0.0%            | -          | -                          |
| Miscellaneous Revenue                    |                        |                     |                      | 0.0%                    |                          | -                        |                       |                          |                        | 0.0%            |            | <u>-</u>                   |
| Total Other Revenue                      | 289,500                | 24,125              | 5,093                | 21.1%                   | 19,032                   | 184,200                  | 15,350                | 3,988                    | 3,988                  | 26.0%           | 11,362     | (1,105)                    |
| Transfers From Other Funds & Units       |                        | -                   | -                    | 0.0%                    | -                        | -                        | -                     | -                        | -                      | 0.0%            | -          |                            |
| TOTAL REVENUE & TRANSFERS                | 289,500                | 24,125              | 5,093                | 21.1%                   | 19,032                   | 184,200                  | 15,350                | 3,988                    | 3,988                  | 26.0%           | 11,362     | (1,105)                    |

#### State Trial Courts STC St Trial Ct Grant Fund

| Groups   | Prior Annual<br>Budget | Prior YTD<br>Budget | Prior YTD<br>Actuals | Prior YTD<br>Variance % | Prior YTD<br>Variance \$ | Current Annual<br>Budget | Current YTD<br>Budget | Current Month<br>Actuals | Current YTD<br>Actuals |                  |             | FY22-FY21<br>Act. Variance                     |
|--|------------------------|---------------------|----------------------|-------------------------|--------------------------|--------------------------|-----------------------|--------------------------|------------------------|------------------|-------------|--|
| EXPENSES & TRANSFERS:                          |                        |                     |                      |                         |                          |                          |                       |                          |                        |                  |             |  |
| Salaries:                                      |                        |                     |                      |                         |                          |                          |                       |                          |                        |                  |             |  |
| Regular Pay                                    | 2,098,600              | 174,883             | 135,999              | 77.8%                   | 38,884                   | 2,056,800                | 171,400               | 140,355                  | 140,355                | 81.9%            | 31,045      | 4,356  |
| Overtime All Other Salary Codes                | -<br>2,300             | -<br>192            | -<br>(18,291)        | 0.0%<br>-9543.1%        | -<br>18,483              | -<br>14,100              | -<br>1,175            | -<br>(27,597)            | -<br>(27,597)          | 0.0%<br>-2348.7% | -<br>28,772 | (9,306)  |
| All Other Salary Socies                        | 2,000                  | 102                 | (10,201)             | 00-10.170               | 10,400                   | 14,100                   | 1,170                 | (21,001)                 | (21,001)               | 2040.170         | 20,112      | (0,000)  |
| Total Salaries                                 | 2,100,900              | 175,075             | 117,708              | 67.2%                   | 57,367                   | 2,070,900                | 172,575               | 112,758                  | 112,758                | 65.3%            | 59,817      | (4,950)  |
| Fringes  | 742,600                | 61,883              | 53,411               | 86.3%                   | 8,472                    | 793,000                  | 66,083                | 59,855                   | 59,855                 | 90.6%            | 6,228       | 6,444  |
| Other Expenses:                                |                        |                     |                      |                         |                          |                          |                       |                          |                        |                  |             |  |
| Utilities                                      | <del>-</del>           | -                   | -                    | 0.0%                    | <u>-</u>                 | -                        | -                     | -                        | <del>-</del>           | 0.0%             | -           | <del>-</del>                                   |
| Professional & Purchased Services              | 56,400                 | 4,700               | -                    | 0.0%                    | 4,700                    | 53,800                   | 4,483                 | 1,400                    | 1,400                  | 31.2%            | 3,083       | 1,400  |
| Travel, Tuition & Dues Communications          | 15,900<br>18,400       | 1,325<br>1,533      | 380<br>1,435         | 28.7%<br>93.6%          | 945<br>98                | 15,000<br>19,800         | 1,250<br>1,650        | 380<br>1,366             | 380<br>1,366           | 30.4%<br>82.8%   | 870<br>284  | (69)   |
| Repairs & Maintenance Services                 | 10,400                 | 1,555               | (19)                 |                         | 19                       | 19,600                   | 1,030                 | 1,300                    | 1,300                  | 0.0%             | 204<br>-    | 19   |
| Internal Service Fees                          | _                      | _                   | -                    | 0.0%                    | -                        | -                        | _                     | _                        | _                      | 0.0%             | _           | -  |
| All Other Expenses                             | 184,800                | 15,400              | 6,820                | 44.3%                   | 8,580                    | 166,500                  | 13,875                | 13,000                   | 13,000                 | 93.7%            | 875         | 6,180  |
| Total Other Expenses                           | 275,500                | 22,958              | 8,616                | 37.5%                   | 14,342                   | 255,100                  | 21,258                | 16,146                   | 16,146                 | 76.0%            | 5,112       | 7,530  |
| Transfers to Other Funds & Units               | 100,000                | 8,333               | -                    | 0.0%                    | 8,333                    | 100,000                  | 8,333                 | -                        | -                      | 0.0%             | 8,333       | <u>-</u>                                       |
| TOTAL EXPENSES & TRANSFERS                     | 3,219,000              | 268,250             | 179,735              | 67.0%                   | 88,515                   | 3,219,000                | 268,250               | 188,759                  | 188,759                | 70.4%            | 79,491      | 9,024  |
|  |                        |                     |                      |                         |                          |                          |                       |                          |                        |                  |             |  |
| REVENUES & TRANSFERS:                          |                        |                     |                      |                         |                          |                          |                       |                          |                        |                  |             |  |
| Charges, Commissions & Fees                    |                        | -                   | -                    | 0.0%                    | -                        | -                        | -                     | -                        | -                      | 0.0%             | -           |  |
| Other Governments & Agencies:                  |                        |                     |                      |                         |                          |                          |                       |                          |                        |                  |             |  |
| Federal Direct                                 | -                      | -                   | -                    | 0.0%                    | -                        | -                        | -                     | -                        | -                      | 0.0%             | -           | -  |
| Fed Through State Pass-Through                 | 3,143,400              | 261,950             | =                    | 0.0%                    | 261,950                  | 3,143,400                | 261,950               | 41,202                   | 41,202                 | 15.7%            | 220,748     | 41,202   |
| Fed Through Other Pass-Through<br>State Direct | -                      | -                   | -                    | 0.0%                    | -                        | -                        | -                     | -                        | -                      | 0.0%             | -           | -  |
| Other Government & Agencies                    | -                      | <u>-</u>            | -                    | 0.0%<br>0.0%            | -                        | -                        | -                     | -                        | -                      | 0.0%<br>0.0%     | -           | -  |
| Total Other Governments & Agencies             | 3,143,400              | 261,950             | _                    | 0.0%                    | 261,950                  | 3,143,400                | 261,950               | 41,202                   | 41,202                 | 15.7%            | 220,748     | 41,202   |
| _  |                        | •                   |                      |                         | ,                        | , , , , , ,              | ,                     | •                        | ,                      |                  | •           | <u>,                                      </u> |
| Other Revenue: Property Taxes                  |                        |                     |                      | 0.0%                    |                          |                          |                       |                          |                        | 0.0%             |             |  |
| Local Option Sales Tax                         | <u>-</u>               | -                   | _                    | 0.0%                    | -                        | -                        | _                     | -                        | -                      | 0.0%             | -           | _  |
| Other Tax, Licences & Permits                  | <u>-</u>               | -                   | _                    | 0.0%                    | _                        | -                        | <u>-</u>              | <u>-</u>                 | _                      | 0.0%             | _           | _  |
| Fines, Forfeits & Penalties                    | 75,600                 | 6,300               | 2,323                | 36.9%                   | 3,977                    | 75,600                   | 6,300                 | 3,656                    | 3,656                  | 58.0%            | 2,644       | 1,333  |
| Compensation from Property                     | -                      | -                   | -                    | 0.0%                    | -                        | ·<br>=                   | -                     | -<br>-                   | -                      | 0.0%             | -           | -  |
| Miscellaneous Revenue                          |                        | -                   | -                    | 0.0%                    | -                        | -                        | -                     | -                        | -                      | 0.0%             | -           |  |
| Total Other Revenue                            | 75,600                 | 6,300               | 2,323                | 36.9%                   | 3,977                    | 75,600                   | 6,300                 | 3,656                    | 3,656                  | 58.0%            | 2,644       | 1,333  |
| Transfers From Other Funds & Units             |                        | -                   |                      | 0.0%                    | -                        | -                        | -                     | -                        | -                      | 0.0%             | -           |  |
| TOTAL REVENUE & TRANSFERS                      | 3,219,000              | 268,250             | 2,323                | 0.9%                    | 265,927                  | 3,219,000                | 268,250               | 44,858                   | 44,858                 | 16.7%            | 223,392     | 42,535   |

#### Water and Sewer W&S Operating

| Groups                                     | Prior Annual<br>Budget | Prior YTD<br>Budget | Prior YTD<br>Actuals | Prior YTD<br>Variance % | Prior YTD<br>Variance \$ | Current Annual<br>Budget | Current YTD<br>Budget | Current Month<br>Actuals | Current YTD<br>Actuals | Current YTD<br>Variance % |             | FY22-FY21<br>Act. Variance |
|--|------------------------|---------------------|----------------------|-------------------------|--------------------------|--------------------------|-----------------------|--------------------------|------------------------|---------------------------|-------------|----------------------------|
| EXPENSES & TRANSFERS:                      |                        |                     |                      |                         |                          |                          |                       |                          |                        |                           |             |                            |
| Salaries:                                  |                        |                     |                      |                         |                          |                          |                       |                          |                        |                           |             |                            |
| Regular Pay                                | 34,045,000             | 2,837,083           | 1,982,643            | 69.9%                   | 854,440                  | 35,567,800               | 2,963,983             | 2,065,874                | 2,065,874              | 69.7%                     | 898,109     | 83,231                     |
| Overtime                                   | 2,521,000              | 210,083             | 151,767              | 72.2%                   | 58,316                   | 2,521,000                | 210,083               | 240,091                  | 240,091                | 114.3%                    | (30,008)    | 88,324                     |
| All Other Salary Codes                     | 333,000                | 27,750              | 66,926               | 241.2%                  | (39,176)                 | 774,500                  | 64,542                | (48,949)                 | (48,949)               | -75.8%                    | 113,491     | (115,875)                  |
| Total Salaries                             | 36,899,000             | 3,074,917           | 2,201,336            | 71.6%                   | 873,581                  | 38,863,300               | 3,238,608             | 2,257,016                | 2,257,016              | 69.7%                     | 981,592     | 55,680                     |
| Fringes                                    | 15,051,600             | 1,254,300           | 1,000,432            | 79.8%                   | 253,868                  | 16,661,300               | 1,388,442             | 1,109,648                | 1,109,648              | 79.9%                     | 278,794     | 109,216                    |
| Other Expenses:                            |                        |                     |                      |                         |                          |                          |                       |                          |                        |                           |             |                            |
| Utilities                                  | 22,442,000             | 1,870,167           | 689,130              | 36.8%                   | 1,181,037                | 22,038,000               | 1,836,500             | 780,561                  | 780,561                | 42.5%                     | 1,055,939   | 91,431                     |
| Professional & Purchased Services          | 9,136,200              | 761,350             | 145,630              | 19.1%                   | 615,720                  | 9,426,600                | 785,550               | (184,856)                | (184,856)              | -23.5%                    | 970,406     | (330,486)                  |
| Travel, Tuition & Dues                     | 442,100                | 36,842              | 733                  | 2.0%                    | 36,109                   | 414,500                  | 34,542                | 4,107                    | 4,107                  | 11.9%                     | 30,435      | 3,374                      |
| Communications                             | 2,138,100              | 178,175             | (20,779)             |                         | 198,954                  | 2,211,800                | 184,317               | 38,919                   | 38,919                 | 21.1%                     | 145,398     | 59,698                     |
| Repairs & Maintenance Services             | 9,452,400              | 787,700             | (125,496)            |                         | 913,196                  | 9,406,300                | 783,858               | (76,315)                 |                        |                           | 860,173     | 49,181                     |
| Internal Service Fees                      | 5,337,300              | 444,775             | 420,918              | 94.6%                   | 23,857                   | 5,649,500                | 470,792               | 496,810                  | 496,810                | 105.5%                    | (26,018)    | 75,892                     |
| All Other Expenses                         | 33,499,900             | 2,791,658           | 398,704              | 14.3%                   | 2,392,954                | 34,464,000               | 2,872,000             | 10,808,494               | 10,808,494             | 376.3%                    | (7,936,494) | 10,409,790                 |
| Total Other Francisco                      | 00 440 000             | 0.070.007           | 4 500 040            | 00.0%                   | 5 004 007                | 00 040 700               | 0.007.550             | 44 007 700               | 44 007 700             | 470.00/                   | (4.000.400) | 40.050.000                 |
| Total Other Expenses                       | 82,448,000             | 6,870,667           | 1,508,840            | 22.0%                   | 5,361,827                | 83,610,700               | 6,967,558             | 11,867,720               | 11,867,720             | 170.3%                    | (4,900,162) | 10,358,880                 |
| Transfers to Other Funds & Units           | 12,710,300             | 1,059,192           | 542,525              | 51.2%                   | 516,667                  | 13,579,800               | 1,131,650             | -                        | -                      | 0.0%                      | 1,131,650   | (542,525)                  |
| TOTAL EXPENSES & TRANSFERS                 | #########              | 12,259,075          | 5,253,133            | 42.9%                   | 7,005,942                | 152,715,100              | 12,726,258            | 15,234,384               | 15,234,384             | 119.7%                    | (2,508,126) | 9,981,251                  |
| REVENUES & TRANSFERS:                      |                        |                     |                      |                         |                          |                          |                       |                          |                        |                           |             |                            |
| Charges, Commissions & Fees                |                        | -                   | -                    | 0.0%                    | -                        | <u>-</u>                 | -                     | -                        | -                      | 0.0%                      | -           | -                          |
| Other Governments & Agencies:              |                        |                     |                      |                         |                          |                          |                       |                          |                        |                           |             |                            |
| Federal Direct                             | -                      | -                   | -                    | 0.0%                    | _                        | _                        | -                     | -                        | -                      | 0.0%                      | -           | -                          |
| Fed Through State Pass-Through             | -                      | -                   | _                    | 0.0%                    | -                        | -                        | -                     | -                        | -                      | 0.0%                      | -           | -                          |
| Fed Through Other Pass-Through             | -                      | -                   | _                    | 0.0%                    | -                        | -                        | -                     | -                        | -                      | 0.0%                      | -           | -                          |
| State Direct                               | -                      | -                   | _                    | 0.0%                    | -                        | -                        | -                     | -                        | -                      | 0.0%                      | -           | -                          |
| Other Government & Agencies                |                        | -                   | -                    | 0.0%                    | -                        | -                        | -                     | -                        | -                      | 0.0%                      | -           |                            |
| Total Other Governments & Agencies         |                        | -                   | -                    | 0.0%                    | -                        | -                        | -                     | -                        | -                      | 0.0%                      | -           | -                          |
| Other Revenue:                             |                        |                     |                      |                         |                          |                          |                       |                          |                        |                           |             |                            |
| Property Taxes                             | _                      | _                   | _                    | 0.0%                    | _                        | _                        | _                     | _                        | _                      | 0.0%                      | _           | _                          |
| Local Option Sales Tax                     | _                      | _                   | _                    | 0.0%                    | _                        | _                        | _                     | _                        | _                      | 0.0%                      | _           | _                          |
| Other Tax, Licences & Permits              | _                      | _                   | _                    | 0.0%                    | _                        | _                        | _                     | _                        | _                      | 0.0%                      | _           | _                          |
| Fines, Forfeits & Penalties                | _                      | _                   | _                    | 0.0%                    | _                        | _                        | _                     | _                        | _                      | 0.0%                      | _           | _                          |
| Compensation from Property                 | _                      | =                   | =                    | 0.0%                    | _                        | _                        | -                     | -                        | -                      | 0.0%                      | -           | _                          |
|  | _                      | _                   | _                    | 1111-70                 |                          |                          |                       | _                        |                        |                           | _           | _                          |
| Miscellaneous Revenue                      | -                      | -                   | -                    | 0.0%                    | -                        | -                        | -                     | -                        | _                      | 0.0%                      | -           | -                          |
| Miscellaneous Revenue  Total Other Revenue |                        | -                   | -<br>-<br>-          | 0.0%                    | <u> </u>                 | <u> </u>                 | <u>-</u>              | -                        | <u>-</u>               | 0.0%                      | -           | <u>-</u>                   |
| Total Other Revenue                        | -<br>-<br>-            |                     | 7 002 500            | 0.0%                    | -<br>-<br>-              | -                        | - 42 726 050          | - 40 720 400             | - 10.726.460           | 0.0%                      | - 4 000 000 |                            |
|  | -<br>-<br>-            | 12,259,075          | 7,893,588            | 0.0%                    | 4,365,487                | 152,715,100              | 12,726,258            | 10,736,169               | 10,736,169             | 0.0%                      | 1,990,089   | 2,842,581                  |

### Water and Sewer W&S SW Stormwater Operating

| Groups                                   | Prior Annual<br>Budget | Prior YTD<br>Budget | Prior YTD<br>Actuals | Prior YTD<br>Variance % | Prior YTD<br>Variance \$ | Current Annual<br>Budget | Current YTD<br>Budget | Current Month<br>Actuals | Current YTD<br>Actuals | Current YTD<br>Variance % |                   | FY22-FY21<br>Act. Variance |
|--|------------------------|---------------------|----------------------|-------------------------|--------------------------|--------------------------|-----------------------|--------------------------|------------------------|---------------------------|-------------------|----------------------------|
| EXPENSES & TRANSFERS:                    |                        | <u> </u>            |                      |                         | •                        | <b>-</b>                 | <u> </u>              |                          |                        |                           | ·                 |                            |
| Salaries:                                |                        |                     |                      |                         |                          |                          |                       |                          |                        |                           |                   |                            |
| Regular Pay                              | 6,146,400              | 512,200             | 381,989              | 74.6%                   | 130,211                  | 6,194,000                | 516,167               | 382,840                  | 382,840                | 74.2%                     | 133,327           | 851                        |
| Overtime                                 | 166,600                | 13,883              | 13,342               | 96.1%                   | 541                      | 166,600                  | 13,883                | 6,082                    | 6,082                  | 43.8%                     | 7,801             | (7,260)                    |
| All Other Salary Codes                   | 108,000                | 9,000               | 19,143               | 212.7%                  | (10,143)                 | 148,900                  | 12,408                | 1,319                    | 1,319                  | 10.6%                     | 11,089            | (17,824)                   |
| Total Salaries                           | 6,421,000              | 535,083             | 414,474              | 77.5%                   | 120,609                  | 6,509,500                | 542,458               | 390,241                  | 390,241                | 71.9%                     | 152,217           | (24,233)                   |
| Fringes                                  | 2,752,400              | 229,367             | 178,247              | 77.7%                   | 51,120                   | 2,904,100                | 242,008               | 193,579                  | 193,579                | 80.0%                     | 48,429            | 15,332                     |
| Other Expenses:                          |                        |                     |                      |                         |                          |                          |                       |                          |                        |                           |                   |                            |
| Utilities                                | 65,000                 | 5,417               | 1,717                | 31.7%                   | 3,700                    | 65,000                   | 5,417                 | 741                      | 741                    | 13.7%                     | 4,676             | (976)                      |
| Professional & Purchased Services        | 3,928,800              | 327,400             | (112,450)            |                         | 439,850                  | 4,104,500                | 342,042               | (16,120)                 | (16,120)               | -4.7%                     | 358,162           | 96,330                     |
| Travel, Tuition & Dues                   | 55,700                 | 4,642               | (250)                | -5.4%                   | 4,892                    | 48,100                   | 4,008                 | 2,185                    | 2,185                  | 54.5%                     | 1,823             | 2,435                      |
| Communications                           | 220,500                | 18,375              | (609)                | -3.3%                   | 18,984                   | 216,500                  | 18,042                | (4,953)                  | (4,953)                | -27.5%                    | 22,995            | (4,344)                    |
| Repairs & Maintenance Services           | 4,856,500              | 404,708             | 51,279               | 12.7%                   | 353,429                  | 4,705,500                | 392,125               | (94,816)                 | (94,816)               | -24.2%                    | 486,941           | (146,095)                  |
| Internal Service Fees All Other Expenses | 676,100<br>786,500     | 56,342<br>65,542    | 55,141<br>475        | 97.9%<br>0.7%           | 1,201<br>65,067          | 937,700<br>1,343,800     | 78,142<br>111,983     | 49,267<br>(30,616)       | 49,267                 | 63.0%<br>-27.3%           | 28,875<br>142,599 | (5,874)<br>(31,091)        |
| All Other Expenses                       | 700,300                | 00,042              | 475                  | 0.770                   | 05,007                   | 1,343,000                | 111,903               | (30,010)                 | (30,616)               | -21.370                   | 142,599           | (31,091)                   |
| Total Other Expenses                     | 10,589,100             | 882,425             | (4,697)              | -0.5%                   | 887,122                  | 11,421,100               | 951,758               | (94,312)                 | (94,312)               | -9.9%                     | 1,046,070         | (89,615)                   |
| Transfers to Other Funds & Units         | 7,933,700              | 661,142             | 1,805,983            | 273.2%                  | (1,144,841)              | 7,854,100                | 654,508               | 1,733,800                | 1,733,800              | 264.9%                    | (1,079,292)       | (72,183)                   |
| TOTAL EXPENSES & TRANSFERS               | 27,696,200             | 2,308,017           | 2,394,007            | 103.7%                  | (85,990)                 | 28,688,800               | 2,390,733             | 2,223,308                | 2,223,308              | 93.0%                     | 167,425           | (170,699)                  |
| REVENUES & TRANSFERS:                    |                        |                     |                      |                         |                          |                          |                       |                          |                        |                           |                   |                            |
| Charges, Commissions & Fees              |                        | <u>-</u>            | 989                  | 100.0%                  | (989)                    | -                        | -                     | 648                      | 648                    | 100.0%                    | (648)             | (341)                      |
| Other Governments & Agencies:            |                        |                     |                      |                         |                          |                          |                       |                          |                        |                           |                   |                            |
| Federal Direct                           | -                      | -                   | -                    | 0.0%                    | -                        | -                        | -                     | -                        | -                      | 0.0%                      | -                 | -                          |
| Fed Through State Pass-Through           | -                      | -                   | -                    | 0.0%                    | -                        | -                        | -                     | -                        | -                      | 0.0%                      | -                 | -                          |
| Fed Through Other Pass-Through           | -                      | -                   | -                    | 0.0%                    | -                        | -                        | -                     | -                        | -                      | 0.0%                      | -                 | -                          |
| State Direct                             | -                      | -                   | -                    | 0.0%                    | -                        | -                        | -                     | -                        | -                      | 0.0%                      | -                 | -                          |
| Other Government & Agencies              |                        | -                   |                      | 0.0%                    | <del>-</del>             | -                        | -                     | -                        |                        | 0.0%                      |                   | <del>-</del>               |
| Total Other Governments & Agencies       |                        | -                   | -                    | 0.0%                    | -                        | -                        | -                     | -                        | -                      | 0.0%                      | -                 |                            |
| Other Revenue:                           |                        |                     |                      |                         |                          |                          |                       |                          |                        |                           |                   |                            |
| Property Taxes                           | -                      | -                   | -                    | 0.0%                    | -                        | -                        | -                     | -                        | -                      | 0.0%                      | -                 | -                          |
| Local Option Sales Tax                   | -                      | -                   | -                    | 0.0%                    | -                        | -                        | -                     | -                        | -                      | 0.0%                      | -                 | -                          |
| Other Tax, Licences & Permits            | -                      | -                   | -                    | 0.0%                    | -                        | -                        | -                     | -                        | -                      | 0.0%                      | -                 | -                          |
| Fines, Forfeits & Penalties              | -                      | -                   | -                    | 0.0%                    | -                        | -                        | -                     | -                        | -                      | 0.0%                      | -                 | -                          |
| Compensation from Property               | -                      | -                   | -                    | 0.0%                    | -                        | -                        | -                     | -                        | -                      | 0.0%                      | -                 | -                          |
| Miscellaneous Revenue                    |                        | -                   | -                    | 0.0%                    | -                        | -                        | -                     | -                        | -                      | 0.0%                      | -                 |                            |
| Total Other Revenue                      |                        | -                   | -                    | 0.0%                    | -                        | -                        | -                     | -                        | -                      | 0.0%                      | -                 |                            |
| Transfers From Other Funds & Units       | 27,696,200             | 2,308,017           | 1,999,743            | 86.6%                   | 308,274                  | 28,688,800               | 2,390,733             | 2,839,278                | 2,839,278              | 118.8%                    | (448,545)         | 839,535                    |
| TOTAL REVENUE & TRANSFERS                | 27,696,200             | 2,308,017           | 2,000,732            | 86.7%                   | 307,285                  | 28,688,800               | 2,390,733             | 2,839,926                | 2,839,926              | 118.8%                    | (449,193)         | 839,194                    |

#### Water and Sewer Solid Waste Operations

| Groups  | Prior Annual<br>Budget | Prior YTD<br>Budget | Prior YTD<br>Actuals | Prior YTD<br>Variance % | Prior YTD<br>Variance \$ | Current Annual<br>Budget | Current YTD<br>Budget | Current Month<br>Actuals | Current YTD<br>Actuals |                  |                | FY22-FY21<br>Act. Variance |
|---|------------------------|---------------------|----------------------|-------------------------|--------------------------|--------------------------|-----------------------|--------------------------|------------------------|------------------|----------------|----------------------------|
| EXPENSES & TRANSFERS:                                     |                        | _                   |                      |                         |                          |                          |                       |                          |                        |                  |                |                            |
| Salaries:   |                        |                     |                      |                         |                          |                          |                       |                          |                        |                  |                |                            |
| Regular Pay   | 6,046,100              | 503,842             | 342,538              | 68.0%                   | 161,304                  | -                        | -                     | 52,231                   | 52,231                 | 100.0%           | (52,231)       |                            |
| Overtime  | 161,300                | 13,442              | 34,390               | 255.8%                  | (20,948)                 | -                        | -                     | 1,171                    | 1,171                  | 100.0%           | (1,171)        |                            |
| All Other Salary Codes                                    | 10,200                 | 850                 | 8,529                | 1003.4%                 | (7,679)                  | -                        | -                     | (4,860)                  | (4,860)                | 100.0%           | 4,860          | (13,389)                   |
| Total Salaries  | 6,217,600              | 518,133             | 385,457              | 74.4%                   | 132,676                  | -                        | -                     | 48,542                   | 48,542                 | 100.0%           | (48,542)       | (336,915)                  |
| Fringes   | 2,394,200              | 199,517             | 183,479              | 92.0%                   | 16,038                   | -                        | -                     | 34,827                   | 34,827                 | 100.0%           | (34,827)       | (148,652)                  |
| Other Expenses:   |                        |                     |                      |                         |                          |                          |                       |                          |                        |                  |                |                            |
| Utilities   | 69,500                 | 5,792               | 5,555                | 95.9%                   | 237                      | -                        | -                     | 6,351                    | 6,351                  | 100.0%           | (6,351)        |                            |
| Professional & Purchased Services                         | 19,892,200             | 1,657,683           | (401,388)            | -24.2%                  | 2,059,071                | -                        | -                     | (863,735)                | (863,735)              | 100.0%           | 863,735        | (462,347)                  |
| Travel, Tuition & Dues                                    | 5,600                  | 467                 | 610                  | 130.7%                  | (143)                    | -                        | -                     | 583                      | 583                    | 100.0%           | (583)          |                            |
| Communications Repairs & Maintenance Services             | 292,900<br>118,900     | 24,408<br>9,908     | (49,690)<br>(287)    | -203.6%<br>-2.9%        | 74,098<br>10,195         | -                        | <u>-</u>              | 1,156<br>(287)           | 1,156<br>(287)         | 100.0%<br>100.0% | (1,156)<br>287 | 50,846                     |
| Internal Service Fees                                     | 3,719,900              | 309,992             | 309,158              | 99.7%                   | 834                      | -<br>-                   | -<br>-                | (201)                    | (201)                  | 0.0%             | -              | (309,158)                  |
| All Other Expenses  | 704,900                | 58,742              | (35,898)             | -61.1%                  | 94,640                   | -                        | -                     | (106,490)                | (106,490)              | 100.0%           | 106,490        | (70,592)                   |
| Total Other Expenses                                      | 24,803,900             | 2,066,992           | (171,940)            | -8.3%                   | 2,238,932                |                          | _                     | (962,422)                | (962,422)              | 100.0%           | 962,422        | (790,482)                  |
| Transfers to Other Funds & Units                          | 636,800                | 53,067              | 145,850              | 274.8%                  | (92,783)                 | _                        |                       | _                        |                        | 0.0%             |                | (145,850)                  |
| TOTAL EXPENSES & TRANSFERS                                | 34,052,500             | 2,837,708           | 542,846              | 19.1%                   | 2,294,862                | -                        | -                     | (879,053)                | (879,053)              | 100.0%           | 879,053        | (1,421,899)                |
|   |                        |                     |                      |                         |                          |                          |                       |                          |                        |                  |                |                            |
| REVENUES & TRANSFERS:                                     |                        |                     |                      |                         |                          |                          |                       |                          |                        |                  |                |                            |
| Charges, Commissions & Fees                               | 6,022,000              | 501,833             | 273,799              | 54.6%                   | 228,034                  | -                        | -                     | (234,968)                | (234,968)              | 100.0%           | 234,968        | (508,767)                  |
| Other Governments & Agencies:                             |                        |                     |                      |                         |                          |                          |                       |                          |                        |                  |                |                            |
| Federal Direct  | -                      | -                   | -                    | 0.0%                    | -                        | -                        | -                     | -                        | -                      | 0.0%             | -              | -                          |
| Fed Through State Pass-Through                            | -                      | -                   | -                    | 0.0%                    | -                        | -                        | -                     | -                        | -                      | 0.0%             | -              | -                          |
| Fed Through Other Pass-Through                            | -                      | -                   | -                    | 0.0%                    | -                        | -                        | -                     | -                        | -                      | 0.0%             | -              | -                          |
| State Direct Other Government & Agencies                  | <del>-</del>           | -                   | -                    | 0.0%<br>0.0%            | -                        | -<br>-                   | -                     | -<br>-                   | -                      | 0.0%<br>0.0%     | -<br>-         | <del>-</del>               |
| Other Government & Agendes                                |                        |                     |                      | 0.070                   |                          |                          |                       |                          |                        | 0.070            |                |                            |
| Total Other Governments & Agencies                        |                        | -                   | -                    | 0.0%                    | -                        | -                        | -                     | -                        | -                      | 0.0%             | -              |                            |
| Other Revenue:  |                        |                     |                      |                         |                          |                          |                       |                          |                        |                  |                |                            |
| Property Taxes  | -                      | -                   | -                    | 0.0%                    | -                        | -                        | -                     | -                        | -                      | 0.0%             | -              | -                          |
| Local Option Sales Tax                                    | -                      | -                   | -                    | 0.0%                    | -                        | -                        | -                     | -                        | -                      | 0.0%             | -              | -                          |
| Other Tax, Licences & Permits Fines, Forfeits & Penalties | -                      | -                   | -                    | 0.0%<br>0.0%            | -                        | -                        | -                     | -                        | =                      | 0.0%<br>0.0%     | -              | -                          |
| Compensation from Property                                | _                      | -                   | _                    | 0.0%                    | _                        | -                        | _                     | -                        | _                      | 0.0%             | _              | -                          |
| Miscellaneous Revenue                                     | 25,000                 | 2,083               | 31,524               | 1513.2%                 | (29,441)                 | -                        | -                     | 458                      | 458                    | 100.0%           | (458)          | (31,066)                   |
| Total Other Revenue                                       | 25,000                 | 2,083               | 31,524               | 1513.2%                 | (29,441)                 |                          | -                     | 458                      | 458                    | 100.0%           |                |                            |
| Transfers From Other Funds & Units                        | 28,005,500             | 2,333,792           | -                    | 0.0%                    | 2,333,792                | -                        | _                     | -                        | _                      | 0.0%             | _              |                            |
| TOTAL REVENUE & TRANSFERS                                 | 34,052,500             | 2,837,708           | 305,323              | 10.8%                   | 2,532,385                |                          | -                     | (234,510)                | (234,510)              | 100.0%           | 234,510        | (539,833)                  |

#### Water and Sewer Solid Waste Grant

| Groups                             | Prior Annual<br>Budget | Prior YTD<br>Budget | Prior YTD<br>Actuals | Prior YTD<br>Variance % | Prior YTD<br>Variance \$ | Current Annual<br>Budget | Current YTD<br>Budget | Current Month<br>Actuals | Current YTD<br>Actuals |      |   | FY22-FY21<br>Act. Variance |
|------------------------------------|------------------------|---------------------|----------------------|-------------------------|--------------------------|--------------------------|-----------------------|--------------------------|------------------------|------|---|----------------------------|
| EXPENSES & TRANSFERS:              | <u> </u>               | <b>.</b>            |                      |                         | ·                        | <u> </u>                 | <u> </u>              |                          |                        |      | · |                            |
| Salaries:                          |                        |                     |                      |                         |                          |                          |                       |                          |                        |      |   |                            |
| Regular Pay                        | -                      | _                   | _                    | 0.0%                    | -                        | -                        | _                     | -                        | -                      | 0.0% | _ | -                          |
| Overtime                           | -                      | -                   | -                    | 0.0%                    | -                        | -                        | -                     | -                        | -                      | 0.0% |   | -                          |
| All Other Salary Codes             |                        | -                   | -                    | 0.0%                    | -                        | -                        | -                     | -                        | -                      | 0.0% | - |                            |
| Total Salaries                     |                        | -                   | -                    | 0.0%                    | -                        | -                        | -                     | -                        | -                      | 0.0% | - |                            |
| Fringes                            |                        | -                   | -                    | 0.0%                    | -                        | -                        | -                     | -                        | -                      | 0.0% | - |                            |
| Other Expenses:                    |                        |                     |                      |                         |                          |                          |                       |                          |                        |      |   |                            |
| Utilities                          | -                      | _                   | -                    | 0.0%                    | -                        | -                        | _                     | -                        | -                      | 0.0% | _ | -                          |
| Professional & Purchased Services  | 211,000                | 17,583              | -                    | 0.0%                    | 17,583                   | -                        | -                     | -                        | -                      | 0.0% |   | -                          |
| Travel, Tuition & Dues             | -                      | -                   | -                    | 0.0%                    | -                        | -                        | -                     | -                        | -                      | 0.0% |   | -                          |
| Communications                     | -                      | -                   | -                    | 0.0%                    | -                        | -                        | -                     | -                        | -                      | 0.0% |   | -                          |
| Repairs & Maintenance Services     | -                      | -                   | -                    | 0.0%                    | -                        | -                        | -                     | -                        | -                      | 0.0% |   | -                          |
| Internal Service Fees              | -                      | -                   | -                    | 0.0%                    | -                        | -                        | -                     | -                        | -                      | 0.0% |   | -                          |
| All Other Expenses                 |                        | -                   | -                    | 0.0%                    | -                        | -                        | -                     | -                        | -                      | 0.0% | - |                            |
| Total Other Expenses               | 211,000                | 17,583              | -                    | 0.0%                    | 17,583                   | -                        | -                     | -                        | -                      | 0.0% | - |                            |
| Transfers to Other Funds & Units   |                        | -                   |                      | 0.0%                    | -                        | -                        | -                     | -                        |                        | 0.0% |   |                            |
| TOTAL EXPENSES & TRANSFERS         | 211,000                | 17,583              |                      | 0.0%                    | 17,583                   | -                        | -                     | -                        |                        | 0.0% | - |                            |
| REVENUES & TRANSFERS:              |                        |                     |                      |                         |                          |                          |                       |                          |                        |      |   |                            |
| REVENUES & IRANSFERS:              |                        |                     |                      |                         |                          |                          |                       |                          |                        |      |   |                            |
| Charges, Commissions & Fees        |                        | -                   | -                    | 0.0%                    | -                        | -                        | -                     | -                        | -                      | 0.0% | - |                            |
| Other Governments & Agencies:      |                        |                     |                      |                         |                          |                          |                       |                          |                        |      |   |                            |
| Federal Direct                     | -                      | -                   | -                    | 0.0%                    | -                        | -                        | -                     | -                        | -                      | 0.0% |   | -                          |
| Fed Through State Pass-Through     | -                      | -                   | -                    | 0.0%                    | -                        | -                        | -                     | -                        | -                      | 0.0% |   | -                          |
| Fed Through Other Pass-Through     | -                      | -                   | -                    | 0.0%                    | -                        | -                        | -                     | -                        | -                      | 0.0% |   | -                          |
| State Direct                       | 211,000                | 17,583              | -                    | 0.0%                    | 17,583                   | -                        | -                     | -                        | -                      | 0.0% |   | -                          |
| Other Government & Agencies        |                        | -                   |                      | 0.0%                    | -                        | -                        | -                     | -                        | -                      | 0.0% | - | <u>-</u>                   |
| Total Other Governments & Agencies | 211,000                | 17,583              | -                    | 0.0%                    | 17,583                   | -                        | -                     | -                        | -                      | 0.0% | - |                            |
| Other Revenue:                     |                        |                     |                      |                         |                          |                          |                       |                          |                        |      |   |                            |
| Property Taxes                     | -                      | _                   | _                    | 0.0%                    | _                        | _                        | _                     | _                        | _                      | 0.0% | _ | _                          |
| Local Option Sales Tax             | _                      | _                   | _                    | 0.0%                    | _                        | _                        | _                     | _                        | _                      | 0.0% |   | _                          |
| Other Tax, Licences & Permits      | -                      | _                   | _                    | 0.0%                    | _                        | -                        | _                     | -                        | _                      | 0.0% |   | -                          |
| Fines, Forfeits & Penalties        | -                      | _                   | -                    | 0.0%                    | -                        | -                        | _                     | -                        | -                      | 0.0% |   | -                          |
| Compensation from Property         | -                      | _                   | -                    | 0.0%                    | -                        | _                        | _                     | -                        | -                      | 0.0% |   | -                          |
| Miscellaneous Revenue              |                        | -                   | -                    | 0.0%                    | -                        | -                        | -                     | -                        | -                      | 0.0% |   |                            |
| Total Other Revenue                |                        |                     |                      | 0.0%                    | -                        |                          | -                     |                          |                        | 0.0% |   |                            |
| Transfers From Other Funds & Units |                        | -                   | -                    | 0.0%                    | _                        | -                        | -                     | -                        | -                      | 0.0% | - |                            |
| TOTAL REVENUE & TRANSFERS          | 211,000                | 17,583              |                      | 0.0%                    | 17,583                   | <u>-</u>                 |                       |                          |                        | 0.0% |   |                            |

#### Water and Sewer Tire Waste

| Groups  | Prior Annual<br>Budget | Prior YTD<br>Budget | Prior YTD<br>Actuals | Prior YTD<br>Variance % | Prior YTD<br>Variance \$ | Current Annual<br>Budget | Current YTD<br>Budget | Current Month<br>Actuals | Current YTD<br>Actuals | Current YTD<br>Variance % |          | FY22-FY21<br>Act. Variance |
|---|------------------------|---------------------|----------------------|-------------------------|--------------------------|--------------------------|-----------------------|--------------------------|------------------------|---------------------------|----------|----------------------------|
| EXPENSES & TRANSFERS:                           |                        |                     |                      |                         |                          |                          |                       |                          |                        |                           |          |                            |
| Salaries:                                       |                        |                     |                      |                         |                          |                          |                       |                          |                        |                           |          |                            |
| Regular Pay                                     | -                      | -                   | -                    | 0.0%                    | -                        | -                        | -                     | -                        | -                      | 0.0%                      | -        | -                          |
| Overtime  | -                      | -                   | -                    | 0.0%                    | -                        | -                        | -                     | -                        | -                      | 0.0%                      |          | -                          |
| All Other Salary Codes                          |                        | -                   | -                    | 0.0%                    | -                        | -                        | -                     | -                        | -                      | 0.0%                      | -        |                            |
| Total Salaries                                  |                        | -                   | -                    | 0.0%                    | -                        | -                        | -                     | -                        | -                      | 0.0%                      | -        |                            |
| Fringes   |                        | -                   | -                    | 0.0%                    | -                        | -                        | -                     | -                        | -                      | 0.0%                      | -        | -                          |
| Other Expenses:                                 |                        |                     |                      |                         |                          |                          |                       |                          |                        |                           |          |                            |
| Utilities                                       | -                      | -                   | -                    | 0.0%                    | -                        | -                        | -                     | -                        | -                      | 0.0%                      | -        | -                          |
| Professional & Purchased Services               | 550,000                | 45,833              | 7,700                | 16.8%                   | 38,133                   | -                        | -                     | -                        | -                      | 0.0%                      |          | (7,700)                    |
| Travel, Tuition & Dues                          | -                      | -                   | -                    | 0.0%                    | -                        | -                        | -                     | -                        | -                      | 0.0%                      |          | -                          |
| Communications                                  | -                      | -                   | -                    | 0.0%                    | -                        | -                        | -                     | -                        | -                      | 0.0%                      |          | -                          |
| Repairs & Maintenance Services                  | -                      | -                   | -                    | 0.0%                    | -                        | -                        | -                     | -                        | -                      | 0.0%                      |          | -                          |
| Internal Service Fees                           | -                      | -                   | -                    | 0.0%<br>0.0%            | -                        | -                        | -                     | -                        | -                      | 0.0%<br>0.0%              |          | -                          |
| All Other Expenses                              |                        | -                   | -                    | 0.0%                    | <del>-</del>             | <u> </u>                 | <u> </u>              | <del>-</del>             | -                      | 0.076                     | <u> </u> | <u> </u>                   |
| Total Other Expenses                            | 550,000                | 45,833              | 7,700                | 16.8%                   | 38,133                   | -                        | -                     | -                        | -                      | 0.0%                      | -        | (7,700)                    |
| Transfers to Other Funds & Units                |                        | -                   | -                    | 0.0%                    | -                        | -                        | -                     | -                        | -                      | 0.0%                      | -        |                            |
| TOTAL EXPENSES & TRANSFERS                      | 550,000                | 45,833              | 7,700                | 16.8%                   | 38,133                   |                          |                       |                          |                        | 0.0%                      |          | (7,700)                    |
| REVENUES & TRANSFERS:                           |                        |                     |                      |                         |                          |                          |                       |                          |                        |                           |          |                            |
| Charges, Commissions & Fees                     |                        | _                   | _                    | 0.0%                    | _                        |                          |                       |                          | _                      | 0.0%                      |          |                            |
| Other Covernments & Agencies                    |                        |                     |                      |                         |                          |                          |                       |                          |                        |                           |          |                            |
| Other Governments & Agencies:<br>Federal Direct | _                      | _                   | _                    | 0.0%                    | _                        | _                        | _                     | _                        | _                      | 0.0%                      | _        | _                          |
| Fed Through State Pass-Through                  | -<br>-                 | -<br>-              | <u>-</u>             | 0.0%                    | -                        | -<br>-                   | -                     | -<br>-                   | -<br>-                 | 0.0%                      |          | -<br>-                     |
| Fed Through Other Pass-Through                  | -                      | _                   | _                    | 0.0%                    | _                        | _                        | _                     | _                        | _                      | 0.0%                      |          | -                          |
| State Direct                                    | 550,000                | 45,833              | (169,479)            | -369.8%                 | 215,312                  | 600,000                  | 50,000                | _                        | -                      | 0.0%                      |          | 169,479                    |
| Other Government & Agencies                     |                        |                     | <u> </u>             | 0.0%                    | -                        | <u> </u>                 | -                     | -                        | -                      | 0.0%                      | · -      | <u> </u>                   |
| Total Other Governments & Agencies              | 550,000                | 45,833              | (169,479)            | -369.8%                 | 215,312                  | 600,000                  | 50,000                | _                        | _                      | 0.0%                      | 50,000   | 169,479                    |
| Other Bevenue:                                  |                        |                     |                      |                         |                          |                          |                       |                          |                        |                           |          |                            |
| Other Revenue: Property Taxes                   |                        |                     |                      | 0.0%                    |                          |                          |                       |                          |                        | 0.0%                      |          |                            |
| Local Option Sales Tax                          | -                      | _                   | _                    | 0.0%                    | _                        | _                        | _                     | _                        | _                      | 0.0%                      |          | _                          |
| Other Tax, Licences & Permits                   | _                      | -                   | _                    | 0.0%                    | _                        | _                        | _                     | _                        | _                      | 0.0%                      |          | -                          |
| Fines, Forfeits & Penalties                     | -                      | -                   | -                    | 0.0%                    | -                        | -                        | -                     | -                        | -                      | 0.0%                      |          | -                          |
| Compensation from Property                      | -                      | -                   | -                    | 0.0%                    | -                        | -                        | -                     | -                        | -                      | 0.0%                      | -        | -                          |
| Miscellaneous Revenue                           |                        | -                   | 108                  | 100.0%                  | (108)                    | -                        | -                     | 34                       | 34                     | 100.0%                    | (34)     | (74)                       |
| Total Other Revenue                             |                        | _                   | 108                  | 100.0%                  | (108)                    |                          |                       | 34                       | 34                     | 100.0%                    | (34)     | (74)                       |
| Transfers From Other Funds & Units              | <u>-</u>               |                     |                      | 0.0%                    |                          | -                        |                       | <u>-</u>                 |                        | 0.0%                      |          |                            |
| TOTAL REVENUE & TRANSFERS                       | 550,000                | 45,833              | (169,371)            | -369.5%                 | 215,204                  | 600,000                  | 50,000                | 34                       | 34                     | 0.1%                      | 49,966   | 169,405                    |

### **BUDGET ACCOUNTABILITY REPORT**

**SECTION - III** 

**GENERAL FUND** 

### **Budget Accountability Report**

### **Table of Contents**

| Section III – General Fund               |                  | Page |
|--|------------------|------|
|  |                  |      |
| o Report Card                            |                  | 1    |
| o Agriculture Extension                  | on               | 3    |
| o Arts Commission                        |                  | 4    |
| <ul> <li>Assessor of Property</li> </ul> | ÿ                | 5    |
| o Beer Board                             |                  | 6    |
| o Circuit Court Clerk                    |                  | 7    |
| <ul><li>Clerk and Master - C</li></ul>   | •                | 8    |
| <ul> <li>Codes Administration</li> </ul> |                  | 9    |
| <ul> <li>Community Oversig</li> </ul>    | ght Board        | 10   |
| <ul><li>County Clerk</li></ul>           |                  | 11   |
| o Criminal Court Cler                    | k                | 12   |
| o Criminal Justice Pla                   | nning            | 13   |
| <ul> <li>District Attorney</li> </ul>    |                  | 14   |
| <ul> <li>Election Commissio</li> </ul>   | on               | 15   |
| o Emergency Commun                       | nications Center | 16   |
| o Finance                                |                  | 17   |
| o Fire – GSD                             |                  | 18   |
| o Fire – USD                             |                  | 19   |
| o General Services                       |                  | 20   |
| o General Sessions Co                    | ourt             | 21   |
| <ul><li>Health</li></ul>                 |                  | 22   |
| <ul> <li>Historical Commissi</li> </ul>  | ion              | 23   |
| <ul> <li>Human Relations Co</li> </ul>   | ommission        | 24   |
| <ul> <li>Human Resources</li> </ul>      |                  | 25   |

### **Budget Accountability Report**

### **Table of Contents**

| Section III | - General Fund                 | <u>Page</u> |
|-------------|--------------------------------|-------------|
| 0           | Internal Audit                 | 26          |
| 0           | Justice Integration Services   | 27          |
| 0           | Juvenile Court                 | 28          |
| 0           | Juvenile Court Clerk           | 29          |
| 0           | Law                            | 30          |
| 0           | Mayor's Office                 | 31          |
| 0           | Metropolitan Clerk             | 32          |
| 0           | Metropolitan Council           | 33          |
| 0           | Office of Emergency Management | 34          |
| 0           | Office of Family Safety        | 35          |
| 0           | Parks & Recreation             | 36          |
| 0           | Planning                       | 37          |
| 0           | Police – GSD                   | 38          |
| 0           | Police – USD                   | 39          |
| 0           | Public Defender                | 40          |
| 0           | Public Library                 | 41          |
| 0           | Public Works – GSD             | 42          |
| 0           | Public Works – USD             | 43          |
| 0           | Register of Deeds              | 44          |
| 0           | Sheriff's Office               | 45          |
| 0           | Social Services                | 46          |
| 0           | State Trial Courts             | 47          |
| 0           | Trustee                        | 48          |

# Metro Government of Nashville BUDGET ACCOUNTABILITY REPORT CARD General Funds Fiscal Year 2021



|                      |                              | June 30, 2021             |                            |                           |               |                          |
|----------------------|------------------------------|---------------------------|----------------------------|---------------------------|---------------|--------------------------|
| Department<br>Number | Department                   | YTD Expense<br>Variance % | YTD Expense<br>Variance \$ | YTD Revenue<br>Variance % | % FTEs Filled | Department<br>Submission |
| 35                   | Agriculture Extension        | -30.1%                    | 9,277                      | N/A                       | N/A           | N/A                      |
| 41                   | Arts Commission              | -89.4%                    | 302,869                    | N/A                       | N/A           | N/A                      |
| 16                   | Assessor of Property         | -26.0%                    | 199,262                    | -100.0%                   | N/A           | N/A                      |
| 34                   | Beer Board                   | -11.4%                    | 5,850                      | -28.5%                    | N/A           | N/A                      |
| 23                   | Circuit Court Clerk          | -27.5%                    | 80,198                     | -94.4%                    | N/A           | N/A                      |
| 25                   | Clerk and Master - Chancery  | -29.9%                    | 43,423                     | -70.7%                    | N/A           | N/A                      |
| 33                   | Codes Administration         | -22.8%                    | 253,506                    | -4.5%                     | N/A           | N/A                      |
| 52                   | Community Oversight Board    | -41.1%                    | 53,661                     | N/A                       | N/A           | N/A                      |
| 18                   | County Clerk                 | -19.0%                    | 88,756                     | -100.0%                   | N/A           | N/A                      |
| 24                   | Criminal Court Clerk         | -11.9%                    | 69,171                     | -100.0%                   | N/A           | N/A                      |
| 47                   | Criminal Justice Planning    | -12.4%                    | 6,074                      | N/A                       | N/A           | N/A                      |
| 19                   | District Attorney            | -18.4%                    | 153,488                    | -99.7%                    | N/A           | N/A                      |
| 5                    | Election Commission          | 120.1%                    | (325,660)                  | -100.0%                   | N/A           | N/A                      |
| 91                   | Emergency Communications     | -11.4%                    | 169,990                    | -212.9%                   | N/A           | N/A                      |
| 15                   | Finance                      | -19.1%                    | 196,166                    | N/A                       | N/A           | N/A                      |
| 32                   | Fire - GSD                   | -3.3%                     | 194,492                    | -95.2%                    | N/A           | N/A                      |
| 32                   | Fire - USD                   | -9.3%                     | 645,038                    | -76.1%                    | N/A           | N/A                      |
| 10                   | General Services             | -30.1%                    | 656,638                    | -67.3%                    | N/A           | N/A                      |
| 27                   | General Sessions Court       | -14.6%                    | 162,358                    | -25.0%                    | N/A           | N/A                      |
| 38                   | Health                       | -31.9%                    | 750,104                    | -28.0%                    | N/A           | N/A                      |
| 11                   | Historical Commission        | -24.3%                    | 27,291                     | N/A                       | N/A           | N/A                      |
| 44                   | Human Relations Commission   | -21.4%                    | 9,897                      | N/A                       | N/A           | N/A                      |
| 8                    | Human Resources              | -27.0%                    | 149,040                    | N/A                       | N/A           | N/A                      |
| 48                   | Internal Audit               | -36.7%                    | 49,962                     | N/A                       | N/A           | N/A                      |
| 29                   | Justice Integration Services | -15.6%                    | 51,934                     | N/A                       | N/A           | N/A                      |
| 26                   | Juvenile Court               | -42.6%                    | 524,752                    | 0.0%                      | N/A           | N/A                      |
| 22                   | Juvenile Court Clerk         | -7.6%                     | 13,787                     | 41.2%                     | N/A           | N/A                      |
| 6                    | Law                          | -23.7%                    | 146,876                    | -98.3%                    | N/A           | N/A                      |

### Metro Government of Nashville BUDGET ACCOUNTABILITY REPORT CARD

#### General Funds Fiscal Year 2021 June 30, 2021



| Department<br>Number | Department                     | YTD Expense<br>Variance % | YTD Expense<br>Variance \$ | YTD Revenue<br>Variance % | % FTEs Filled | Department<br>Submission |
|----------------------|--------------------------------|---------------------------|----------------------------|---------------------------|---------------|--------------------------|
| 4                    | Mayor's Office                 | -25.2%                    | 108,057                    | 0.0%                      | N/A           | N/A                      |
| 3                    | Metropolitan Clerk             | -39.5%                    | 38,064                     | 16.6%                     | N/A           | N/A                      |
| 2                    | Metropolitan Council           | -15.9%                    | 42,113                     | N/A                       | N/A           | N/A                      |
| 49                   | Office of Emergency Management | -46.2%                    | 57,507                     | N/A                       | N/A           | N/A                      |
| 51                   | Office of Family Safety        | -47.9%                    | 122,053                    | N/A                       | N/A           | N/A                      |
| 40                   | Parks & Recreation             | -13.0%                    | 527,833                    | 59.1%                     | N/A           | N/A                      |
| 7                    | Planning                       | -24.5%                    | 145,276                    | 63.3%                     | N/A           | N/A                      |
| 31                   | Police - GSD                   | -13.6%                    | 2,674,281                  | -50.4%                    | N/A           | N/A                      |
| 31                   | Police - USD                   | -100.0%                   | 40,083                     | N/A                       | N/A           | N/A                      |
| 21                   | Public Defender                | -15.9%                    | 143,549                    | -100.0%                   | N/A           | N/A                      |
| 39                   | Public Library                 | -28.1%                    | 812,605                    | -69.3%                    | N/A           | N/A                      |
| 42                   | Public Works- GSD              | -38.0%                    | 1,290,127                  | 19.9%                     | N/A           | N/A                      |
| 42                   | Public Works -USD              | -93.9%                    | 2,422,063                  | -100.0%                   | N/A           | N/A                      |
| 9                    | Register of Deeds              | -4.6%                     | 1,126                      | -100.0%                   | N/A           | N/A                      |
| 30                   | Sheriff's Office               | 3.0%                      | (227,854)                  | -297.0%                   | N/A           | N/A                      |
| 37                   | Social Services                | -45.7%                    | 307,632                    | N/A                       | N/A           | N/A                      |
| 28                   | State Trial Courts             | -12.3%                    | 102,454                    | -0.7%                     | N/A           | N/A                      |
| 17                   | Trustee                        | -26.0%                    | 62,264                     | N/A                       | N/A           | N/A                      |

Revenue meets or exceeds budget; Expenses within or under budget Revenue 0.1% - 5% below budget; Expenses 0.1% - 5% over budget

Revenue greater than 5% under budget; Expenses greater than 5% over budget

Submitted On Time
Submitted Late

Not Submitted

# Agricultural Extension GSD General

| Groups                             | Prior Annual<br>Budget | Prior YTD<br>Budget | Prior YTD<br>Actuals | Prior YTD<br>Variance % | Prior YTD<br>Variance \$ | Current Annual<br>Budget | Current YTD<br>Budget | Current Month<br>Actuals | Current YTD<br>Actuals | Current YTD Variance % |       | FY22-FY21<br>Act. Variance |
|------------------------------------|------------------------|---------------------|----------------------|-------------------------|--------------------------|--------------------------|-----------------------|--------------------------|------------------------|------------------------|-------|----------------------------|
| EXPENSES & TRANSFERS:              |                        |                     |                      |                         |                          |                          |                       |                          |                        |                        |       |                            |
| Salaries:                          |                        |                     |                      |                         |                          |                          |                       |                          |                        |                        |       |                            |
| Regular Pay                        | 252,500                | 21,042              | 19,645               | 93.4%                   | 1,397                    | 262,800                  | 21,900                | 17,085                   | 17,085                 | 78.0%                  | 4,815 | (2,560)                    |
| Overtime                           | -                      | -                   | -                    | 0.0%                    | -                        | -                        | -                     | -                        | -                      | 0.0%                   | -     | -                          |
| All Other Salary Codes             | 4,200                  | 350                 | -                    | 0.0%                    | 350                      | 7,600                    | 633                   | <del>-</del>             | -                      | 0.0%                   | 633   |                            |
| Total Salaries                     | 256,700                | 21,392              | 19,645               | 91.8%                   | 1,747                    | 270,400                  | 22,533                | 17,085                   | 17,085                 | 75.8%                  | 5,448 | (2,560)                    |
| Fringes                            | 42,600                 | 3,550               | 2,487                | 70.1%                   | 1,063                    | 34,500                   | 2,875                 | 2,397                    | 2,397                  | 83.4%                  | 478   | (90)                       |
| Other Expenses:                    |                        |                     |                      |                         |                          |                          |                       |                          |                        |                        |       |                            |
| Utilities                          | -                      | -                   | -                    | 0.0%                    | -                        | -                        | -                     | -                        | -                      | 0.0%                   | -     | -                          |
| Professional & Purchased Services  | -                      | -                   | -                    | 0.0%                    | -                        | -                        | -                     | -                        | -                      | 0.0%                   | _     | -                          |
| Travel, Tuition & Dues             | 1,700                  | 142                 | -                    | 0.0%                    | 142                      | 3,700                    | 308                   | 98                       | 98                     | 31.8%                  | 210   | 98                         |
| Communications                     | 4,900                  | 408                 | 374                  | 91.6%                   | 34                       | 11,200                   | 933                   | 293                      | 293                    | 31.4%                  | 640   | (81)                       |
| Repairs & Maintenance Services     | -                      | <del>-</del>        | <del>-</del>         | 0.0%                    | -                        | <del>-</del>             | <del>-</del>          | <del>-</del>             | <del>-</del>           | 0.0%                   | -     | -                          |
| Internal Service Fees              | 19,800                 | 1,650               | 1,649                | 99.9%                   | 1                        | 20,100                   | 1,675                 | 1,675                    | 1,675                  | 100.0%                 | -     | 26                         |
| All Other Expenses                 | 18,000                 | 1,500               | -                    | 0.0%                    | 1,500                    | 30,000                   | 2,500                 | -                        | -                      | 0.0%                   | 2,500 | <del>-</del>               |
| Total Other Expenses               | 44,400                 | 3,700               | 2,023                | 54.7%                   | 1,677                    | 65,000                   | 5,417                 | 2,066                    | 2,066                  | 38.1%                  | 3,351 | 43                         |
| Transfers to Other Funds & Units   |                        | -                   |                      | 0.0%                    | -                        | -                        | -                     | -                        | -                      | 0.0%                   |       |                            |
| TOTAL EXPENSES & TRANSFERS         | 343,700                | 28,642              | 24,155               | 84.3%                   | 4,487                    | 369,900                  | 30,825                | 21,548                   | 21,548                 | 69.9%                  | 9,277 | (2,607)                    |
| REVENUES & TRANSFERS:              |                        |                     |                      |                         |                          |                          |                       |                          |                        |                        |       |                            |
| Charges, Commissions & Fees        |                        | -                   | -                    | 0.0%                    | -                        | -                        | -                     | -                        | -                      | 0.0%                   | -     |                            |
| Other Governments & Agencies:      |                        |                     |                      |                         |                          |                          |                       |                          |                        |                        |       |                            |
| Federal Direct                     | -                      | -                   | _                    | 0.0%                    | -                        | -                        | _                     | -                        | -                      | 0.0%                   | _     | -                          |
| Fed Through State Pass-Through     | -                      | -                   | -                    | 0.0%                    | -                        | -                        | -                     | -                        | -                      | 0.0%                   | _     | -                          |
| Fed Through Other Pass-Through     | -                      | -                   | -                    | 0.0%                    | -                        | -                        | -                     | -                        | -                      | 0.0%                   | _     | -                          |
| State Direct                       | -                      | -                   | -                    | 0.0%                    | -                        | -                        | -                     | -                        | -                      | 0.0%                   | -     | -                          |
| Other Government & Agencies        |                        | -                   | -                    | 0.0%                    | -                        | -                        | -                     | -                        | -                      | 0.0%                   | -     |                            |
| Total Other Governments & Agencies |                        | -                   | -                    | 0.0%                    | -                        | -                        | -                     | -                        | -                      | 0.0%                   | -     |                            |
| Other Revenue:                     |                        |                     |                      |                         |                          |                          |                       |                          |                        |                        |       |                            |
| Property Taxes                     | -                      | -                   | _                    | 0.0%                    | -                        | -                        | _                     | -                        | -                      | 0.0%                   | _     | -                          |
| Local Option Sales Tax             | -                      | -                   | _                    | 0.0%                    | -                        | -                        | -                     | -                        | -                      | 0.0%                   | _     | -                          |
| Other Tax, Licences & Permits      | -                      | -                   | -                    | 0.0%                    | -                        | -                        | -                     | -                        | -                      | 0.0%                   | _     | -                          |
| Fines, Forfeits & Penalties        | -                      | =                   | -                    | 0.0%                    | -                        | -                        | -                     | -                        | -                      | 0.0%                   | -     | -                          |
| Compensation from Property         | -                      | -                   | -                    | 0.0%                    | -                        | -                        | -                     | -                        | -                      | 0.0%                   | -     | -                          |
| Miscellaneous Revenue              |                        | -                   | -                    | 0.0%                    | -                        | -                        | -                     | -                        | -                      | 0.0%                   | -     |                            |
| Total Other Revenue                |                        | -                   | -                    | 0.0%                    |                          |                          |                       |                          |                        | 0.0%                   |       |                            |
| Transfers From Other Funds & Units |                        |                     | -                    | 0.0%                    |                          | -                        |                       |                          |                        | 0.0%                   |       |                            |
| TOTAL REVENUE & TRANSFERS          |                        |                     | -                    | 0.0%                    |                          |                          |                       | -                        |                        | 0.0%                   | -     |                            |

### Arts Commission GSD General

| Groups                             | Prior Annual<br>Budget | Prior YTD<br>Budget | Prior YTD<br>Actuals | Prior YTD<br>Variance % | Prior YTD<br>Variance \$ | Current Annual<br>Budget | Current YTD<br>Budget | Current Month<br>Actuals | Current YTD<br>Actuals | Current YTD<br>Variance % |         | FY22-FY21<br>Act. Variance |
|------------------------------------|------------------------|---------------------|----------------------|-------------------------|--------------------------|--------------------------|-----------------------|--------------------------|------------------------|---------------------------|---------|----------------------------|
| EXPENSES & TRANSFERS:              |                        |                     |                      |                         |                          |                          |                       |                          |                        |                           |         | _                          |
| Salaries:                          |                        |                     |                      |                         |                          |                          |                       |                          |                        |                           |         |                            |
| Regular Pay                        | 548,300                | 45,692              | 33,337               | 73.0%                   | 12,355                   | 694,700                  | 57,892                | 33,600                   | 33,600                 | 58.0%                     |         | 263                        |
| Overtime                           | -                      | -                   | -                    | 0.0%                    | - (5.040)                | -                        | -                     | -                        | -                      | 0.0%                      |         | -                          |
| All Other Salary Codes             | <del>-</del>           | -                   | 5,912                | 100.0%                  | (5,912)                  | 1,800                    | 150                   | 6,901                    | 6,901                  | 4600.7%                   | (6,751) | 989                        |
| Total Salaries                     | 548,300                | 45,692              | 39,249               | 85.9%                   | 6,443                    | 696,500                  | 58,042                | 40,501                   | 40,501                 | 69.8%                     | 17,541  | 1,252                      |
| Fringes                            | 180,100                | 15,008              | 11,444               | 76.3%                   | 3,564                    | 224,400                  | 18,700                | 16,243                   | 16,243                 | 86.9%                     | 2,457   | 4,799                      |
| Other Expenses:                    |                        |                     |                      |                         |                          |                          |                       |                          |                        |                           |         |                            |
| Utilities                          | -                      | -                   | -                    | 0.0%                    | -                        | -                        | -                     | -                        | -                      | 0.0%                      |         | -                          |
| Professional & Purchased Services  | 360,200                | 30,017              | 10,229               | 34.1%                   | 19,788                   | 579,400                  | 48,283                | (20,694)                 | (20,694)               |                           |         | (30,923)                   |
| Travel, Tuition & Dues             | 500                    | 42                  | 1,550                | 3720.0%                 | (1,508)                  | 14,800                   | 1,233                 | <del>-</del>             | <del>-</del>           | 0.0%                      |         | (1,550)                    |
| Communications                     | 39,900                 | 3,325               | 1,118                | 33.6%                   | 2,207                    | 31,400                   | 2,617                 | 317                      | 317                    | 12.1%                     |         | (801)                      |
| Repairs & Maintenance Services     | 18,200                 | 1,517               | 7,238                | 477.2%                  | (5,721)                  | 18,200                   | 1,517                 | (3,600)                  | (3,600)                |                           |         | (10,838)                   |
| Internal Service Fees              | 48,600                 | 4,050               | 4,048                | 100.0%                  | 2                        | 52,000                   | 4,333                 | 4,333                    | 4,333                  | 100.0%                    |         | 285                        |
| All Other Expenses                 | 2,261,200              | 188,433             | (7,038)              | -3.7%                   | 195,471                  | 2,450,600                | 204,217               | (1,027)                  | (1,027)                | -0.5%                     | 205,244 | 6,011                      |
| Total Other Expenses               | 2,728,600              | 227,383             | 17,145               | 7.5%                    | 210,238                  | 3,146,400                | 262,200               | (20,671)                 | (20,671)               | -7.9%                     | 282,871 | (37,816)                   |
| Transfers to Other Funds & Units   |                        |                     | -                    | 0.0%                    |                          |                          | -                     |                          | -                      | 0.0%                      | _       | <u>-</u>                   |
| TOTAL EXPENSES & TRANSFERS         | 3,457,000              | 288,083             | 67,838               | 23.5%                   | 220,245                  | 4,067,300                | 338,942               | 36,073                   | 36,073                 | 10.6%                     | 302,869 | (31,765)                   |
| REVENUES & TRANSFERS:              |                        |                     |                      |                         |                          |                          |                       |                          |                        |                           |         |                            |
|                                    |                        |                     |                      |                         |                          |                          |                       |                          |                        |                           |         |                            |
| Charges, Commissions & Fees        | -                      | -                   | -                    | 0.0%                    | -                        | -                        | -                     | -                        | -                      | 0.0%                      | -       | <del>-</del>               |
| Other Governments & Agencies:      |                        |                     |                      |                         |                          |                          |                       |                          |                        |                           |         |                            |
| Federal Direct                     | -                      | -                   | -                    | 0.0%                    | -                        | -                        | -                     | -                        | -                      | 0.0%                      |         | -                          |
| Fed Through State Pass-Through     | -                      | -                   | -                    | 0.0%                    | -                        | -                        | -                     | -                        | -                      | 0.0%                      |         | -                          |
| Fed Through Other Pass-Through     | -                      | -                   | -                    | 0.0%                    | -                        | -                        | -                     | -                        | -                      | 0.0%                      |         | -                          |
| State Direct                       | -                      | -                   | -                    | 0.0%                    | -                        | -                        | -                     | -                        | -                      | 0.0%                      |         | -                          |
| Other Government & Agencies        | <del>-</del>           |                     | -                    | 0.0%                    |                          | -                        | -                     | -                        | -                      | 0.0%                      |         | <del>-</del>               |
| Total Other Governments & Agencies |                        | -                   | -                    | 0.0%                    | -                        | -                        | -                     | -                        | -                      | 0.0%                      | -       |                            |
| Other Revenue:                     |                        |                     |                      |                         |                          |                          |                       |                          |                        |                           |         |                            |
| Property Taxes                     | _                      | _                   | _                    | 0.0%                    | _                        | _                        | _                     | _                        | _                      | 0.0%                      | _       | -                          |
| Local Option Sales Tax             | _                      | -                   | -                    | 0.0%                    | _                        | _                        | -                     | -                        | _                      | 0.0%                      |         | -                          |
| Other Tax, Licences & Permits      | _                      | -                   | -                    | 0.0%                    | _                        | _                        | -                     | -                        | _                      | 0.0%                      |         | -                          |
| Fines, Forfeits & Penalties        | -                      | -                   | -                    | 0.0%                    | -                        | -                        | -                     | -                        | -                      | 0.0%                      | -       | -                          |
| Compensation from Property         | -                      | -                   | -                    | 0.0%                    | -                        | -                        | -                     | -                        | -                      | 0.0%                      | -       | -                          |
| Miscellaneous Revenue              |                        | -                   | 7                    | 100.0%                  | (7)                      |                          | -                     | -                        | _                      | 0.0%                      | _       | (7)                        |
| Total Other Revenue                |                        | -                   | 7                    | 100.0%                  | (7)                      | -                        | -                     | -                        | -                      | 0.0%                      | -       | (7)                        |
| Transfers From Other Funds & Units |                        | _                   |                      | 0.0%                    | <u>-</u>                 | <u>-</u>                 |                       | <u>-</u>                 | _                      | 0.0%                      | _       |                            |
| TOTAL REVENUE & TRANSFERS          |                        | -                   | 7                    | 100.0%                  | (7)                      | -                        | -                     | -                        | -                      | 0.0%                      | _       | (7)                        |
|                                    |                        |                     | _                    | _                       |                          | •                        | _                     |                          | _                      | _                         |         |                            |

### Assessor of Property GSD General

| Groups                             | Prior Annual<br>Budget | Prior YTD<br>Budget | Prior YTD<br>Actuals | Prior YTD<br>Variance % | Prior YTD<br>Variance \$ | Current Annual<br>Budget | Current YTD<br>Budget | Current Month<br>Actuals | Current YTD<br>Actuals | Current YTD Variance % |          | FY22-FY21<br>Act. Variance |
|------------------------------------|------------------------|---------------------|----------------------|-------------------------|--------------------------|--------------------------|-----------------------|--------------------------|------------------------|------------------------|----------|----------------------------|
| EXPENSES & TRANSFERS:              |                        |                     |                      |                         |                          |                          |                       |                          |                        |                        |          | _                          |
| Salaries:                          |                        |                     |                      |                         |                          |                          |                       |                          |                        |                        |          |                            |
| Regular Pay                        | 4,432,100              | 369,342             | 279,194              | 75.6%                   | 90,148                   | 4,758,100                | 396,508               | 310,385                  | 310,385                | 78.3%                  |          | 31,191                     |
| Overtime                           | 3,000                  | 250                 | -                    | 0.0%                    | 250                      | 3,000                    | 250                   | -                        | -                      | 0.0%                   | 250      | - (5.04.4)                 |
| All Other Salary Codes             | 483,500                | 40,292              | 64,257               | 159.5%                  | (23,965)                 | 526,800                  | 43,900                | 58,446                   | 58,446                 | 133.1%                 | (14,546) | (5,811)                    |
| Total Salaries                     | 4,918,600              | 409,883             | 343,451              | 83.8%                   | 66,432                   | 5,287,900                | 440,658               | 368,831                  | 368,831                | 83.7%                  | 71,827   | 25,380                     |
| Fringes                            | 1,685,200              | 140,433             | 132,136              | 94.1%                   | 8,297                    | 1,776,100                | 148,008               | 137,737                  | 137,737                | 93.1%                  | 10,271   | 5,601                      |
| Other Expenses:                    |                        |                     |                      |                         |                          |                          |                       |                          |                        |                        |          |                            |
| Utilities                          | 100                    | 8                   | 10                   | 120.0%                  | (2)                      | 100                      | 8                     | 10                       | 10                     | 120.0%                 | (2)      | -                          |
| Professional & Purchased Services  | 565,000                | 47,083              | 141,320              | 300.1%                  | (94,237)                 | 1,020,000                | 85,000                | -                        | -                      | 0.0%                   | 85,000   | (141,320)                  |
| Travel, Tuition & Dues             | 35,100                 | 2,925               | 345                  | 11.8%                   | 2,580                    | 54,400                   | 4,533                 | 355                      | 355                    | 7.8%                   |          | 10                         |
| Communications                     | 376,000                | 31,333              | 6,832                | 21.8%                   | 24,501                   | 208,000                  | 17,333                | 11,773                   | 11,773                 | 67.9%                  | 5,560    | 4,941                      |
| Repairs & Maintenance Services     | 462,300                | 38,525              | 240                  | 0.6%                    | 38,285                   | 290,400                  | 24,200                | 3,865                    | 3,865                  | 16.0%                  | 20,335   | 3,625                      |
| Internal Service Fees              | 451,800                | 37,650              | 37,650               | 100.0%                  | -                        | 538,100                  | 44,842                | 44,842                   | 44,842                 | 100.0%                 | (0)      | 7,192                      |
| All Other Expenses                 | 37,200                 | 3,100               | 2,544                | 82.1%                   | 556                      | 35,200                   | 2,933                 | 842                      | 842                    | 28.7%                  | 2,091    | (1,702)                    |
| Total Other Expenses               | 1,927,500              | 160,625             | 188,941              | 117.6%                  | (28,316)                 | 2,146,200                | 178,850               | 61,687                   | 61,687                 | 34.5%                  | 117,163  | (127,254)                  |
| Transfers to Other Funds & Units   |                        | -                   |                      | 0.0%                    | -                        | -                        |                       | -                        | -                      | 0.0%                   | -        |                            |
| TOTAL EXPENSES & TRANSFERS         | 8,531,300              | 710,942             | 664,528              | 93.5%                   | 46,414                   | 9,210,200                | 767,517               | 568,255                  | 568,255                | 74.0%                  | 199,262  | (96,273)                   |
| REVENUES & TRANSFERS:              |                        |                     |                      |                         |                          |                          |                       |                          |                        |                        |          |                            |
| Charges, Commissions & Fees        | 200                    | 17                  | -                    | 0.0%                    | 17                       |                          | -                     | -                        | -                      | 0.0%                   | -        |                            |
| Other Governments & Agencies:      |                        |                     |                      |                         |                          |                          |                       |                          |                        |                        |          |                            |
| Federal Direct                     | -                      | -                   | -                    | 0.0%                    | -                        | -                        | -                     | -                        | -                      | 0.0%                   | -        | =                          |
| Fed Through State Pass-Through     | -                      | -                   | -                    | 0.0%                    | -                        | -                        | -                     | -                        | -                      | 0.0%                   | -        | -                          |
| Fed Through Other Pass-Through     | -                      | -                   | -                    | 0.0%                    | -                        | -                        | -                     | -                        | -                      | 0.0%                   | -        | -                          |
| State Direct                       | 21,000                 | 1,750               | -                    | 0.0%                    | 1,750                    | 17,300                   | 1,442                 | -                        | -                      | 0.0%                   | 1,442    | -                          |
| Other Government & Agencies        |                        |                     | -                    | 0.0%                    |                          | -                        |                       |                          |                        | 0.0%                   |          |                            |
| Total Other Governments & Agencies | 21,000                 | 1,750               | -                    | 0.0%                    | 1,750                    | 17,300                   | 1,442                 | -                        | -                      | 0.0%                   | 1,442    |                            |
| Other Revenue:                     |                        |                     |                      |                         |                          |                          |                       |                          |                        |                        |          |                            |
| Property Taxes                     | -                      | -                   | _                    | 0.0%                    | -                        | -                        | -                     | -                        | -                      | 0.0%                   | -        | -                          |
| Local Option Sales Tax             | -                      | -                   | -                    | 0.0%                    | -                        | -                        | -                     | -                        | -                      | 0.0%                   | -        | -                          |
| Other Tax, Licences & Permits      | -                      | -                   | -                    | 0.0%                    | -                        | -                        | -                     | -                        | -                      | 0.0%                   | -        | -                          |
| Fines, Forfeits & Penalties        | -                      | -                   | _                    | 0.0%                    | -                        | -                        | -                     | -                        | -                      | 0.0%                   | -        | -                          |
| Compensation from Property         | -                      | -                   | -                    | 0.0%                    | -                        | -                        | -                     | -                        | -                      | 0.0%                   |          | -                          |
| Miscellaneous Revenue              |                        | -                   | -                    | 0.0%                    | -                        | -                        | -                     | -                        | -                      | 0.0%                   | -        | <del>-</del>               |
| Total Other Revenue                |                        | -                   | -                    | 0.0%                    | -                        | -                        | -                     | -                        | -                      | 0.0%                   | -        |                            |
| Transfers From Other Funds & Units |                        | -                   | -                    | 0.0%                    | -                        | -                        | -                     | -                        | -                      | 0.0%                   | -        |                            |
| TOTAL REVENUE & TRANSFERS          | 21,200                 | 1,767               |                      | 0.0%                    | 1,767                    | 17,300                   | 1,442                 |                          |                        | 0.0%                   | 1,442    |                            |

#### Beer Board GSD General

| Groups   | Prior Annual<br>Budget | Prior YTD<br>Budget | Prior YTD<br>Actuals | Prior YTD<br>Variance % | Prior YTD<br>Variance \$ | Current Annual<br>Budget | Current YTD<br>Budget | Current Month<br>Actuals | Current YTD<br>Actuals | Current YTD Variance % |             | FY22-FY21<br>Act. Variance |
|--|------------------------|---------------------|----------------------|-------------------------|--------------------------|--------------------------|-----------------------|--------------------------|------------------------|------------------------|-------------|----------------------------|
| EXPENSES & TRANSFERS:                                | Buuget                 | Daaget              | Actuals              | Variation 70            | Variance ψ               | Buuget                   | Duaget                | Actuals                  | Actuals                | Variatioe 70           | Variation y | Act. Variance              |
| Salaries:  |                        |                     |                      |                         |                          |                          |                       |                          |                        |                        |             |                            |
| Regular Pay  | 299,500                | 24,958              | 20,958               | 84.0%                   | 4,000                    | 333,200                  | 27,767                | 24,350                   | 24,350                 | 87.7%                  | 3,417       | 3,392                      |
| Overtime   | 200                    | 17                  | · <del>-</del>       | 0.0%                    | 17                       | 200                      | 17                    | · <del>-</del>           | -                      | 0.0%                   |             | -                          |
| All Other Salary Codes                               | 38,800                 | 3,233               | 6,833                | 211.3%                  | (3,600)                  | 39,500                   | 3,292                 | 3,112                    | 3,112                  | 94.5%                  | 180         | (3,721)                    |
| Total Salaries                                       | 338,500                | 28,208              | 27,791               | 98.5%                   | 417                      | 372,900                  | 31,075                | 27,462                   | 27,462                 | 88.4%                  | 3,613       | (329)                      |
| Fringes  | 128,000                | 10,667              | 11,196               | 105.0%                  | (529)                    | 122,100                  | 10,175                | 11,186                   | 11,186                 | 109.9%                 | (1,011)     | (10)                       |
| Other Expenses:                                      |                        |                     |                      |                         |                          |                          |                       |                          |                        |                        |             |                            |
| Utilities  | -                      | -                   | 10                   | 100.0%                  | (10)                     | -                        | -                     | 10                       | 10                     | 100.0%                 | (10)        | -                          |
| Professional & Purchased Services                    | -                      | -                   | -                    | 0.0%                    | -                        | 24,000                   | 2,000                 | -                        | -                      | 0.0%                   |             | -                          |
| Travel, Tuition & Dues                               | -                      | -                   | -                    | 0.0%                    | <del>-</del>             | <del>-</del>             | -                     | -                        | -                      | 0.0%                   |             | -                          |
| Communications                                       | 9,500                  | 792                 | 380                  | 48.0%                   | 412                      | 10,200                   | 850                   | 336                      | 336                    | 39.5%                  |             | (44)                       |
| Repairs & Maintenance Services Internal Service Fees | 700                    | 58<br>6 133         | -<br>6 122           | 0.0%                    | 58                       | 79.000                   | -<br>6                | -<br>6 575               | -<br>6                 | 0.0%                   |             | - 442                      |
| All Other Expenses                                   | 73,600<br>7,900        | 6,133<br>658        | 6,132                | 100.0%<br>0.0%          | 658                      | 78,900<br>7,900          | 6,575<br>658          | 6,575<br>(86)            | 6,575<br>(86)          | 100.0%<br>-13.1%       |             | 443<br>(86)                |
| All Other Expenses                                   | 7,900                  | 030                 | <u>-</u>             | 0.076                   | 030                      | 7,900                    | 038                   | (60)                     | (80)                   | -13.170                | 744         | (80)                       |
| Total Other Expenses                                 | 91,700                 | 7,642               | 6,522                | 85.3%                   | 1,120                    | 121,000                  | 10,083                | 6,835                    | 6,835                  | 67.8%                  | 3,248       | 313                        |
| Transfers to Other Funds & Units                     |                        | -                   | -                    | 0.0%                    | -                        | -                        | -                     | -                        | -                      | 0.0%                   | -           |                            |
| TOTAL EXPENSES & TRANSFERS                           | 558,200                | 46,517              | 45,509               | 97.8%                   | 1,008                    | 616,000                  | 51,333                | 45,483                   | 45,483                 | 88.6%                  | 5,850       | (26)                       |
| REVENUES & TRANSFERS:                                |                        |                     |                      |                         |                          |                          |                       |                          |                        |                        |             |                            |
| Charges, Commissions & Fees                          | 300                    | 25                  | (800)                | -3200.0%                | 825                      | 500                      | 42                    | 400                      | 400                    | 960.0%                 | (358)       | 1,200                      |
| Other Governments & Agencies:                        |                        |                     |                      |                         |                          |                          |                       |                          |                        |                        |             |                            |
| Federal Direct                                       | -                      | -                   | -                    | 0.0%                    | -                        | -                        | -                     | _                        | -                      | 0.0%                   | _           | -                          |
| Fed Through State Pass-Through                       | -                      | -                   | -                    | 0.0%                    | -                        | -                        | -                     | -                        | -                      | 0.0%                   |             | -                          |
| Fed Through Other Pass-Through                       | -                      | -                   | -                    | 0.0%                    | -                        | -                        | -                     | -                        | -                      | 0.0%                   |             | -                          |
| State Direct   | -                      | -                   | -                    | 0.0%                    | -                        | -                        | -                     | -                        | -                      | 0.0%                   |             | -                          |
| Other Government & Agencies                          | -                      | -                   | -                    | 0.0%                    | _                        | -                        | -                     | -                        |                        | 0.0%                   | -           |                            |
| Total Other Governments & Agencies                   |                        | -                   | -                    | 0.0%                    | -                        | -                        | -                     | -                        | -                      | 0.0%                   |             | -                          |
| Other Revenue:                                       |                        |                     |                      |                         |                          |                          |                       |                          |                        |                        |             |                            |
| Property Taxes                                       | -                      | -                   | -                    | 0.0%                    | -                        | -                        | _                     | _                        | _                      | 0.0%                   | -           | -                          |
| Local Option Sales Tax                               | -                      | -                   | _                    | 0.0%                    | -                        | -                        | -                     | _                        | -                      | 0.0%                   |             | -                          |
| Other Tax, Licences & Permits                        | 277,100                | 23,092              | (34,024)             | -147.3%                 | 57,116                   | 315,000                  | 26,250                | 8,416                    | 8,416                  | 32.1%                  |             | 42,440                     |
| Fines, Forfeits & Penalties                          | 260,000                | 21,667              | (30,685)             | -141.6%                 | 52,352                   | 314,000                  | 26,167                | 28,700                   | 28,700                 | 109.7%                 |             | 59,385                     |
| Compensation from Property                           | -                      | -                   | -                    | 0.0%                    | -                        | -                        | -                     | -                        | -                      | 0.0%                   |             | -                          |
| Miscellaneous Revenue                                |                        | -                   | -                    | 0.0%                    | -                        |                          | -                     |                          | -                      | 0.0%                   | -           |                            |
| Total Other Revenue                                  | 537,100                | 44,758              | (64,709)             | -144.6%                 | 109,467                  | 629,000                  | 52,417                | 37,116                   | 37,116                 | 70.8%                  | 15,301      | 101,825                    |
| Transfers From Other Funds & Units                   |                        | -                   |                      | 0.0%                    | -                        | -                        |                       | -                        | -                      | 0.0%                   |             |                            |
| TOTAL REVENUE & TRANSFERS                            | 537,400                | 44,783              | (65,509)             | -146.3%                 | 110,292                  | 629,500                  | <u>52,458</u>         | 37,516                   | 37,516                 | 71.5%                  | 14,942      | 103,025                    |
|  |                        |                     |                      |                         | 6                        |                          |                       |                          |                        |                        |             |                            |

#### Circuit Court Clerk GSD General

| Groups                             | Prior Annual<br>Budget | Prior YTD<br>Budget | Prior YTD<br>Actuals | Prior YTD<br>Variance % | Prior YTD<br>Variance \$ | Current Annual<br>Budget | Current YTD<br>Budget | Current Month<br>Actuals | Current YTD<br>Actuals | Current YTD Variance % |         | FY22-FY21<br>Act. Variance |
|------------------------------------|------------------------|---------------------|----------------------|-------------------------|--------------------------|--------------------------|-----------------------|--------------------------|------------------------|------------------------|---------|----------------------------|
| EXPENSES & TRANSFERS:              |                        |                     |                      |                         |                          |                          |                       |                          |                        |                        |         | _                          |
| Salaries:                          |                        |                     |                      |                         |                          |                          |                       |                          |                        |                        |         |                            |
| Regular Pay                        | 2,138,300              | 178,192             | 141,247              | 79.3%                   | 36,945                   | 2,167,600                | 180,633               | 135,077                  | 135,077                | 74.8%                  |         | (6,170)                    |
| Overtime                           | -                      | -                   | -                    | 0.0%                    | - (0.400)                | -                        | -                     | -                        | -                      | 0.0%                   |         | - (4.540)                  |
| All Other Salary Codes             | 1,000                  | 83                  | 2,222                | 2666.4%                 | (2,139)                  | 30,700                   | 2,558                 | 676                      | 676                    | 26.4%                  | 1,882   | (1,546)                    |
| Total Salaries                     | 2,139,300              | 178,275             | 143,469              | 80.5%                   | 34,806                   | 2,198,300                | 183,192               | 135,753                  | 135,753                | 74.1%                  | 47,439  | (7,716)                    |
| Fringes                            | 847,300                | 70,608              | 59,576               | 84.4%                   | 11,032                   | 845,400                  | 70,450                | 57,497                   | 57,497                 | 81.6%                  | 12,953  | (2,079)                    |
| Other Expenses:                    |                        |                     |                      |                         |                          |                          |                       |                          |                        |                        |         |                            |
| Utilities                          | 300                    | 25                  | 20                   | 80.0%                   | 5                        | 300                      | 25                    | 20                       | 20                     | 80.0%                  | 5       | -                          |
| Professional & Purchased Services  | -                      | -                   | -                    | 0.0%                    | -                        | -                        | -                     | -                        | -                      | 0.0%                   | -       | -                          |
| Travel, Tuition & Dues             | -                      | -                   | -                    | 0.0%                    | -                        | -                        | -                     | -                        | -                      | 0.0%                   |         | -                          |
| Communications                     | 151,000                | 12,583              | 6,397                | 50.8%                   | 6,186                    | 151,000                  | 12,583                | 4,538                    | 4,538                  | 36.1%                  |         | (1,859)                    |
| Repairs & Maintenance Services     | 125,800                | 10,483              | 643                  | 6.1%                    | 9,840                    | 123,200                  | 10,267                | 527                      | 527                    | 5.1%                   |         | (116)                      |
| Internal Service Fees              | 150,400                | 12,533              | 12,533               | 100.0%                  | 0                        | 144,300                  | 12,025                | 12,025                   | 12,025                 | 100.0%                 |         | (508)                      |
| All Other Expenses                 | 32,500                 | 2,708               | 2,146                | 79.2%                   | 562                      | 32,500                   | 2,708                 | 692                      | 692                    | 25.6%                  | 2,016   | (1,454)                    |
| Total Other Expenses               | 460,000                | 38,333              | 21,739               | 56.7%                   | 16,594                   | 451,300                  | 37,608                | 17,802                   | 17,802                 | 47.3%                  | 19,806  | (3,937)                    |
| Transfers to Other Funds & Units   |                        | -                   |                      | 0.0%                    |                          | -                        | -                     | -                        | -                      | 0.0%                   | -       |                            |
| TOTAL EXPENSES & TRANSFERS         | 3,446,600              | 287,217             | 224,784              | 78.3%                   | 62,433                   | 3,495,000                | 291,250               | 211,052                  | 211,052                | 72.5%                  | 80,198  | (13,732)                   |
| REVENUES & TRANSFERS:              |                        |                     |                      |                         |                          |                          |                       |                          |                        |                        |         |                            |
| Charges, Commissions & Fees        | 780,000                | 65,000              | -                    | 0.0%                    | 65,000                   | -                        | -                     | -                        | -                      | 0.0%                   | -       |                            |
| Other Governments & Agencies:      |                        |                     |                      |                         |                          |                          |                       |                          |                        |                        |         |                            |
| Federal Direct                     | -                      | -                   | -                    | 0.0%                    | -                        | -                        | -                     | -                        | -                      | 0.0%                   |         | -                          |
| Fed Through State Pass-Through     | -                      | -                   | -                    | 0.0%                    | -                        | -                        | -                     | -                        | -                      | 0.0%                   |         | -                          |
| Fed Through Other Pass-Through     | -                      | -                   | -                    | 0.0%                    | -                        | -                        | -                     | -                        | -                      | 0.0%                   |         | -                          |
| State Direct                       | -                      | -                   | -                    | 0.0%                    | -                        | -                        | -                     | -                        | -                      | 0.0%                   |         | -                          |
| Other Government & Agencies        |                        | -                   | -                    | 0.0%                    | -                        | -                        | -                     | -                        | -                      | 0.0%                   | -       | <u> </u>                   |
| Total Other Governments & Agencies |                        | -                   | -                    | 0.0%                    | -                        | -                        | -                     | -                        | -                      | 0.0%                   | -       |                            |
| Other Revenue:                     |                        |                     |                      |                         |                          |                          |                       |                          |                        |                        |         |                            |
| Property Taxes                     | -                      | -                   | -                    | 0.0%                    | -                        | -                        | -                     | -                        | _                      | 0.0%                   | -       | -                          |
| Local Option Sales Tax             | -                      | -                   | -                    | 0.0%                    | -                        | -                        | -                     | -                        | -                      | 0.0%                   | -       | -                          |
| Other Tax, Licences & Permits      | -                      | -                   | -                    | 0.0%                    | -                        | -                        | -                     | -                        | -                      | 0.0%                   |         | -                          |
| Fines, Forfeits & Penalties        | 2,682,200              | 223,517             | 31,221               | 14.0%                   | 192,296                  | 2,214,200                | 184,517               | 10,333                   | 10,333                 | 5.6%                   |         | (20,888)                   |
| Compensation from Property         | -                      | -                   | -                    | 0.0%                    | -                        | -                        | -                     | -                        | -                      | 0.0%                   |         | -                          |
| Miscellaneous Revenue              |                        | -                   | -                    | 0.0%                    | -                        | -                        | -                     | -                        | -                      | 0.0%                   | -       | -                          |
| Total Other Revenue                | 2,682,200              | 223,517             | 31,221               | 14.0%                   | 192,296                  | 2,214,200                | 184,517               | 10,333                   | 10,333                 | 5.6%                   | 174,184 | (20,888)                   |
| Transfers From Other Funds & Units |                        | -                   | -                    | 0.0%                    | -                        | -                        | -                     | -                        | -                      | 0.0%                   | -       |                            |
| TOTAL REVENUE & TRANSFERS          | 3,462,200              | 288,517             | 31,221               | 10.8%                   | 257,296                  | 2,214,200                | 184,517               | 10,333                   | 10,333                 | 5.6%                   | 174,184 | (20,888)                   |

### Clerk and Master - Chancery GSD General

| Groups                             | Prior Annual<br>Budget | Prior YTD<br>Budget | Prior YTD<br>Actuals | Prior YTD<br>Variance % | Prior YTD<br>Variance \$ | Current Annual Budget | Current YTD<br>Budget | Current Month<br>Actuals | Current YTD<br>Actuals | Current YTD Variance % |                      | FY22-FY21<br>Act. Variance |
|------------------------------------|------------------------|---------------------|----------------------|-------------------------|--------------------------|-----------------------|-----------------------|--------------------------|------------------------|------------------------|----------------------|----------------------------|
| EXPENSES & TRANSFERS:              | Budget                 | Buaget              | Aotuuis              | Variation 70            | Variation V              | Budgot                | Duaget                | Aotuaio                  | Aotuuio                | Variation 70           | <del>ναπαπου ψ</del> | Act. Variance              |
| Salaries:                          |                        |                     |                      |                         |                          |                       |                       |                          |                        |                        |                      |                            |
| Regular Pay<br>Overtime            | 1,102,400              | 91,867<br>-         | 68,436<br>-          | 74.5%<br>0.0%           | 23,431<br>-              | 1,151,900             | 95,992<br>-           | 63,291                   | 63,291<br>-            | 65.9%<br>0.0%          | 32,701               | (5,145)<br>-               |
| All Other Salary Codes             | 4,500                  | 375                 | 5,530                | 1474.7%                 | (5,155)                  | 15,200                | 1,267                 | 9,911                    | 9,911                  | 782.4%                 | (8,644)              | 4,381                      |
| Total Salaries                     | 1,106,900              | 92,242              | 73,966               | 80.2%                   | 18,276                   | 1,167,100             | 97,258                | 73,202                   | 73,202                 | 75.3%                  | 24,056               | (764)                      |
| Fringes                            | 360,300                | 30,025              | 26,558               | 88.5%                   | 3,467                    | 372,600               | 31,050                | 25,851                   | 25,851                 | 83.3%                  | 5,199                | (707)                      |
| Other Expenses:                    |                        |                     |                      |                         |                          |                       |                       |                          |                        |                        |                      |                            |
| Utilities                          | 200                    | 17                  | 10                   | 60.0%                   | 7                        | 200                   | 17                    | 10                       | 10                     | 60.0%                  | 7                    | -                          |
| Professional & Purchased Services  | 8,000                  | 667                 | 526                  | 78.9%                   | 141                      | 7,000                 | 583                   | -                        | -                      | 0.0%                   | 583                  | (526)                      |
| Travel, Tuition & Dues             | 3,700                  | 308                 | -                    | 0.0%                    | 308                      | 2,500                 | 208                   | -                        | -                      | 0.0%                   | 208                  | - (===)                    |
| Communications                     | 14,100                 | 1,175               | 1,246                | 106.0%                  | (71)                     | 14,600                | 1,217                 | 457                      | 457                    | 37.6%                  | 760                  | (789)                      |
| Repairs & Maintenance Services     | 122,100                | 10,175              | 305                  | 3.0%                    | 9,870                    | 122,100               | 10,175                | - 0.700                  |                        | 0.0%                   | 10,175               | (305)                      |
| Internal Service Fees              | 29,900                 | 2,492               | 2,492                | 100.0%                  | (0)                      | 32,500                | 2,708                 | 2,708                    | 2,708                  | 100.0%                 | 0                    | 216                        |
| All Other Expenses                 | 24,400                 | 2,033               | (207)                | -10.2%                  | 2,240                    | 26,100                | 2,175                 | (259)                    | (259)                  | -11.9%                 | 2,434                | (52)                       |
| Total Other Expenses               | 202,400                | 16,867              | 4,372                | 25.9%                   | 12,495                   | 205,000               | 17,083                | 2,916                    | 2,916                  | 17.1%                  | 14,167               | (1,456)                    |
| Transfers to Other Funds & Units   |                        | -                   | -                    | 0.0%                    | -                        | -                     | -                     | -                        | -                      | 0.0%                   | -                    | -                          |
| TOTAL EXPENSES & TRANSFERS         | 1,669,600              | 139,133             | 104,896              | 75.4%                   | 34,237                   | 1,744,700             | 145,392               | 101,969                  | 101,969                | 70.1%                  | 43,423               | (2,927)                    |
| REVENUES & TRANSFERS:              |                        |                     |                      |                         |                          |                       |                       |                          |                        |                        |                      |                            |
| Charges, Commissions & Fees        | 1,052,600              | 87,717              | -                    | 0.0%                    | 87,717                   | 879,600               | 73,300                | -                        | -                      | 0.0%                   | 73,300               |                            |
| Other Governments & Agencies:      |                        |                     |                      |                         |                          |                       |                       |                          |                        |                        |                      |                            |
| Federal Direct                     | -                      | -                   | -                    | 0.0%                    | -                        | -                     | -                     | -                        | -                      | 0.0%                   | -                    | -                          |
| Fed Through State Pass-Through     | -                      | -                   | -                    | 0.0%                    | -                        | -                     | -                     | -                        | -                      | 0.0%                   | -                    | -                          |
| Fed Through Other Pass-Through     | -                      | -                   | -                    | 0.0%                    | -                        | -                     | -                     | -                        | -                      | 0.0%                   | -                    | -                          |
| State Direct                       | -                      | -                   | -                    | 0.0%                    | -                        | -                     | -                     | -                        | -                      | 0.0%                   | -                    | -                          |
| Other Government & Agencies        |                        | -                   | -                    | 0.0%                    | -                        | _                     |                       |                          | -                      | 0.0%                   | -                    | <u>-</u>                   |
| Total Other Governments & Agencies |                        | -                   |                      | 0.0%                    | -                        |                       |                       | -                        | -                      | 0.0%                   | -                    | <u>-</u>                   |
| Other Revenue:                     |                        |                     |                      |                         |                          |                       |                       |                          |                        |                        |                      |                            |
| Property Taxes                     | 349,900                | 29,158              | 79,109               | 271.3%                  | (49,951)                 | 340,400               | 28,367                | 27,703                   | 27,703                 | 97.7%                  | 664                  | (51,406)                   |
| Local Option Sales Tax             | -                      | -                   | -                    | 0.0%                    | -                        | -                     |                       | -                        | -                      | 0.0%                   | -                    | -                          |
| Other Tax, Licences & Permits      | -                      | -                   | _                    | 0.0%                    | -                        | -                     | _                     | _                        | -                      | 0.0%                   | -                    | -                          |
| Fines, Forfeits & Penalties        | 45,900                 | 3,825               | 3,837                | 100.3%                  | (12)                     | 38,500                | 3,208                 | 3,077                    | 3,077                  | 95.9%                  | 131                  | (760)                      |
| Compensation from Property         | -                      | -                   | -                    | 0.0%                    | -                        | -                     | -                     | -                        | -                      | 0.0%                   | -                    | - '                        |
| Miscellaneous Revenue              |                        | -                   | -                    | 0.0%                    | -                        | -                     | -                     | -                        | -                      | 0.0%                   | -                    |                            |
| Total Other Revenue                | 395,800                | 32,983              | 82,946               | 251.5%                  | (49,963)                 | 378,900               | 31,575                | 30,780                   | 30,780                 | 97.5%                  | 795                  | (52,166)                   |
| Transfers From Other Funds & Units |                        |                     | -                    | 0.0%                    | -                        | <u>-</u>              |                       | -                        |                        | 0.0%                   |                      |                            |
| TOTAL REVENUE & TRANSFERS          | 1,448,400              | 120,700             | 82,946               | 68.7%                   | 37,754                   | 1,258,500             | 104,875               | 30,780                   | 30,780                 | 29.3%                  | 74,095               | (52,166)                   |
|                                    |                        |                     |                      |                         | 8                        |                       |                       |                          |                        |                        |                      |                            |

### Codes Administration GSD General

| Groups                             | Prior Annual<br>Budget | Prior YTD<br>Budget | Prior YTD<br>Actuals | Prior YTD<br>Variance % | Prior YTD<br>Variance \$ | Current Annual<br>Budget | Current YTD<br>Budget | Current Month<br>Actuals | Current YTD<br>Actuals | Current YTD Variance % |            | FY22-FY21<br>Act. Variance |
|------------------------------------|------------------------|---------------------|----------------------|-------------------------|--------------------------|--------------------------|-----------------------|--------------------------|------------------------|------------------------|------------|----------------------------|
| EXPENSES & TRANSFERS:              |                        |                     | 7 1010.0.10          | 70                      |                          | 20.0.900                 |                       | 7.000                    | 7.000.0                | 1000 /0                | - таптапто |                            |
| Salaries:                          |                        |                     |                      |                         |                          |                          |                       |                          |                        |                        |            |                            |
| Regular Pay                        | 6,409,000              | 534,083             | 409,149              | 76.6%                   | 124,934                  | 7,188,600                | 599,050               | 416,773                  | 416,773                | 69.6%                  | 182,277    | 7,624                      |
| Overtime                           | 28,000                 | 2,333               | 1,577                | 67.6%                   | 756                      | 28,000                   | 2,333                 | -                        | -                      | 0.0%                   | 2,333      | (1,577)                    |
| All Other Salary Codes             | 645,500                | 53,792              | 49,617               | 92.2%                   | 4,175                    | 575,800                  | 47,983                | 94,909                   | 94,909                 | 197.8%                 | (46,926)   | 45,292                     |
| Total Salaries                     | 7,082,500              | 590,208             | 460,343              | 78.0%                   | 129,865                  | 7,792,400                | 649,367               | 511,682                  | 511,682                | 78.8%                  | 137,685    | 51,339                     |
| Fringes                            | 2,332,000              | 194,333             | 181,866              | 93.6%                   | 12,467                   | 2,750,800                | 229,233               | 213,722                  | 213,722                | 93.2%                  | 15,511     | 31,856                     |
| Other Expenses:                    |                        |                     |                      |                         |                          |                          |                       |                          |                        |                        |            |                            |
| Utilities                          | -                      | -                   | -                    | 0.0%                    | -                        | -                        | -                     | -                        | -                      | 0.0%                   | -          | -                          |
| Professional & Purchased Services  | 128,900                | 10,742              | 2,635                | 24.5%                   | 8,107                    | 323,900                  | 26,992                | (69)                     | (69)                   | -0.3%                  | 27,061     | (2,704)                    |
| Travel, Tuition & Dues             | 21,900                 | 1,825               | 997                  | 54.6%                   | 828                      | 29,900                   | 2,492                 | 210                      | 210                    | 8.4%                   | 2,282      | (787)                      |
| Communications                     | 156,700                | 13,058              | 6,557                | 50.2%                   | 6,501                    | 164,700                  | 13,725                | 4,990                    | 4,990                  | 36.4%                  | 8,735      | (1,567)                    |
| Repairs & Maintenance Services     | 3,000                  | 250                 | 39                   | 15.6%                   | 211                      | 3,000                    | 250                   | 211                      | 211                    | 84.4%                  | 39         | 172                        |
| Internal Service Fees              | 1,291,500              | 107,625             | 97,321               | 90.4%                   | 10,304                   | 1,236,700                | 103,058               | 103,058                  | 103,058                | 100.0%                 | 0          | 5,737                      |
| All Other Expenses                 | 509,700                | 42,475              | (10,887)             | -25.6%                  | 53,362                   | 1,028,700                | 85,725                | 23,532                   | 23,532                 | 27.5%                  | 62,193     | 34,419                     |
| Total Other Expenses               | 2,111,700              | 175,975             | 96,662               | 54.9%                   | 79,313                   | 2,786,900                | 232,242               | 131,932                  | 131,932                | 56.8%                  | 100,310    | 35,270                     |
| Transfers to Other Funds & Units   | 200,000                | 16,667              | -                    | 0.0%                    | 16,667                   | -                        | -                     | -                        | -                      | 0.0%                   | -          | <u>-</u>                   |
| TOTAL EXPENSES & TRANSFERS         | 11,726,200             | 977,183             | 738,871              | 75.6%                   | 238,312                  | 13,330,100               | 1,110,842             | 857,336                  | 857,336                | 77.2%                  | 253,506    | 118,465                    |
|                                    |                        |                     |                      |                         |                          |                          |                       |                          |                        |                        |            |                            |
| REVENUES & TRANSFERS:              |                        |                     |                      |                         |                          |                          |                       |                          |                        |                        |            |                            |
| Charges, Commissions & Fees        | 1,580,100              | 131,675             | 221,754              | 168.4%                  | (90,079)                 | 2,701,400                | 225,117               | 158,371                  | 158,371                | 70.4%                  | 66,746     | (63,383)                   |
| Other Governments & Agencies:      |                        |                     |                      |                         |                          |                          |                       |                          |                        |                        |            |                            |
| Federal Direct                     | -                      | -                   | -                    | 0.0%                    | -                        | -                        | -                     | -                        | -                      | 0.0%                   | -          | -                          |
| Fed Through State Pass-Through     | -                      | -                   | -                    | 0.0%                    | -                        | -                        | -                     | -                        | -                      | 0.0%                   | -          | -                          |
| Fed Through Other Pass-Through     | -                      | -                   | -                    | 0.0%                    | -                        | -                        | -                     | -                        | -                      | 0.0%                   | -          | -                          |
| State Direct                       | -                      | -                   | -                    | 0.0%                    | -                        | -                        | -                     | -                        | -                      | 0.0%                   | -          | -                          |
| Other Government & Agencies        |                        | -                   | -                    | 0.0%                    | -                        | -                        | -                     | -                        | -                      | 0.0%                   | -          | <u> </u>                   |
| Total Other Governments & Agencies |                        | -                   | -                    | 0.0%                    | -                        | -                        | -                     | -                        | -                      | 0.0%                   | -          | -                          |
| Other Revenue:                     |                        |                     |                      |                         |                          |                          |                       |                          |                        |                        |            |                            |
| Property Taxes                     | _                      | _                   | _                    | 0.0%                    | _                        | -                        | -                     | _                        | _                      | 0.0%                   | _          | _                          |
| Local Option Sales Tax             | _                      | _                   | _                    | 0.0%                    | _                        | _                        | _                     | _                        | _                      | 0.0%                   | _          | _                          |
| Other Tax, Licences & Permits      | 15,256,700             | 1,271,392           | 2,583,895            | 203.2%                  | (1,312,503)              | 23,126,300               | 1,927,192             | 1,897,193                | 1,897,193              | 98.4%                  | 29,999     | (686,702)                  |
| Fines, Forfeits & Penalties        | 6,000                  | 500                 | -                    | 0.0%                    | 500                      | 6,000                    | 500                   | -                        | -                      | 0.0%                   | 500        | -                          |
| Compensation from Property         | ,<br>-                 | -                   | -                    | 0.0%                    | -                        | ,<br>-                   | -                     | -                        | _                      | 0.0%                   | _          | -                          |
| Miscellaneous Revenue              |                        | -                   | -                    | 0.0%                    | -                        | -                        | -                     | -                        | -                      | 0.0%                   | -          | _                          |
| Total Other Revenue                | 15,262,700             | 1,271,892           | 2,583,895            | 203.2%                  | (1,312,003)              | 23,132,300               | 1,927,692             | 1,897,193                | 1,897,193              | 98.4%                  | 30,499     | (686,702)                  |
| Transfers From Other Funds & Units |                        | -                   | -                    | 0.0%                    | -                        | _                        | -                     | -                        | -                      | 0.0%                   | -          |                            |
| TOTAL REVENUE & TRANSFERS          | 16,842,800             | 1,403,567           | 2,805,649            | 199.9%                  | (1,402,082)              | 25,833,700               | 2,152,808             | 2,055,564                | 2,055,564              | 95.5%                  | 97,244     | (750,085)                  |

# Community Oversight Board GSD General

| Groups                                | Prior Annual<br>Budget | Prior YTD<br>Budget | Prior YTD<br>Actuals | Prior YTD<br>Variance % | Prior YTD<br>Variance \$ | Current Annual<br>Budget | Current YTD<br>Budget | Current Month<br>Actuals | Current YTD<br>Actuals | Current YTD Variance % |         | FY22-FY21<br>Act. Variance |
|---------------------------------------|------------------------|---------------------|----------------------|-------------------------|--------------------------|--------------------------|-----------------------|--------------------------|------------------------|------------------------|---------|----------------------------|
| EXPENSES & TRANSFERS:                 |                        |                     |                      |                         |                          |                          |                       |                          |                        |                        |         | _                          |
| Salaries:                             |                        |                     |                      |                         |                          |                          |                       |                          |                        |                        |         |                            |
| Regular Pay                           | 752,900                | 62,742              | 51,767               | 82.5%                   | 10,975                   | 801,400                  | 66,783                | 39,224                   | 39,224                 | 58.7%                  |         | (12,543)                   |
| Overtime                              | -                      | -                   | -                    | 0.0%                    | -                        | -                        | -                     | -                        | -                      | 0.0%                   |         | -                          |
| All Other Salary Codes                |                        | -                   | 3,584                | 100.0%                  | (3,584)                  | -                        | -                     | 6,241                    | 6,241                  | 100.0%                 | (6,241) | 2,657                      |
| Total Salaries                        | 752,900                | 62,742              | 55,351               | 88.2%                   | 7,391                    | 801,400                  | 66,783                | 45,465                   | 45,465                 | 68.1%                  | 21,318  | (9,886)                    |
| Fringes                               | 277,500                | 23,125              | 17,722               | 76.6%                   | 5,403                    | 287,600                  | 23,967                | 13,887                   | 13,887                 | 57.9%                  | 10,080  | (3,835)                    |
| Other Expenses:                       |                        |                     |                      |                         |                          |                          |                       |                          |                        |                        |         |                            |
| Utilities                             | 5,000                  | 417                 | 304                  | 73.0%                   | 113                      | 2,500                    | 208                   | 159                      | 159                    | 76.3%                  | 49      | (145)                      |
| Professional & Purchased Services     | 107,500                | 8,958               | -                    | 0.0%                    | 8,958                    | 100,000                  | 8,333                 | 174                      | 174                    | 2.1%                   |         | 174                        |
| Travel, Tuition & Dues                | 32,500                 | 2,708               | -                    | 0.0%                    | 2,708                    | 87,500                   | 7,292                 | -                        | -                      | 0.0%                   |         | -                          |
| Communications                        | 48,000                 | 4,000               | 701                  | 17.5%                   | 3,299                    | 38,000                   | 3,167                 | 4,322                    | 4,322                  | 136.5%                 |         | 3,621                      |
| Repairs & Maintenance Services        | 8,500                  | 708                 | <del>-</del>         | 0.0%                    | 708                      | 8,500                    | 708                   | <del>-</del>             | <del>-</del>           | 0.0%                   |         | -                          |
| Internal Service Fees                 | 21,500                 | 1,792               | 1,792                | 100.0%                  | (0)                      | 36,900                   | 3,075                 | 3,075                    | 3,075                  | 100.0%                 |         | 1,283                      |
| All Other Expenses                    | 259,600                | 21,633              | 13,379               | 61.8%                   | 8,254                    | 203,400                  | 16,950                | 9,740                    | 9,740                  | 57.5%                  | 7,210   | (3,639)                    |
| Total Other Expenses                  | 482,600                | 40,217              | 16,176               | 40.2%                   | 24,041                   | 476,800                  | 39,733                | 17,470                   | 17,470                 | 44.0%                  | 22,263  | 1,294                      |
| Transfers to Other Funds & Units      |                        | -                   | -                    | 0.0%                    | -                        | -                        | -                     | -                        | -                      | 0.0%                   | -       | <u>-</u>                   |
| <b>TOTAL EXPENSES &amp; TRANSFERS</b> | 1,513,000              | 126,083             | 89,249               | 70.8%                   | 36,834                   | 1,565,800                | 130,483               | 76,822                   | 76,822                 | 58.9%                  | 53,661  | (12,427)                   |
| REVENUES & TRANSFERS:                 |                        |                     |                      |                         |                          |                          |                       |                          |                        |                        |         |                            |
| Charges, Commissions & Fees           |                        | -                   | -                    | 0.0%                    | -                        | -                        | -                     | -                        | -                      | 0.0%                   | -       |                            |
| Other Governments & Agencies:         |                        |                     |                      |                         |                          |                          |                       |                          |                        |                        |         |                            |
| Federal Direct                        | -                      | _                   | <del>-</del>         | 0.0%                    | _                        | _                        | _                     | -                        | _                      | 0.0%                   | _       | -                          |
| Fed Through State Pass-Through        | -                      | -                   | _                    | 0.0%                    | _                        | _                        | _                     | -                        | _                      | 0.0%                   |         | -                          |
| Fed Through Other Pass-Through        | -                      | -                   | -                    | 0.0%                    | -                        | -                        | _                     | -                        | -                      | 0.0%                   |         | -                          |
| State Direct                          | _                      | -                   | -                    | 0.0%                    | -                        | -                        | _                     | -                        | -                      | 0.0%                   |         | -                          |
| Other Government & Agencies           |                        | -                   | -                    | 0.0%                    | -                        | -                        | -                     | -                        | _                      | 0.0%                   | -       |                            |
| Total Other Governments & Agencies    |                        | -                   | -                    | 0.0%                    | -                        | -                        | -                     | -                        | -                      | 0.0%                   | -       |                            |
| Other Revenue:                        |                        |                     |                      |                         |                          |                          |                       |                          |                        |                        |         |                            |
| Property Taxes                        | _                      | _                   | _                    | 0.0%                    | _                        | -                        | _                     | _                        | _                      | 0.0%                   | _       | _                          |
| Local Option Sales Tax                | _                      | _                   | _                    | 0.0%                    | _                        | _                        | _                     | _                        | _                      | 0.0%                   |         | -                          |
| Other Tax, Licences & Permits         | -                      | -                   | -                    | 0.0%                    | -                        | -                        | _                     | -                        | -                      | 0.0%                   |         | -                          |
| Fines, Forfeits & Penalties           | _                      | -                   | -                    | 0.0%                    | -                        | -                        | _                     | -                        | -                      | 0.0%                   | -       | -                          |
| Compensation from Property            | -                      | -                   | -                    | 0.0%                    | -                        | -                        | -                     | -                        | -                      | 0.0%                   | -       | -                          |
| Miscellaneous Revenue                 |                        | -                   |                      | 0.0%                    | -                        | -                        |                       | -                        | _                      | 0.0%                   | -       |                            |
| Total Other Revenue                   |                        | -                   | -                    | 0.0%                    | -                        | -                        | -                     | -                        | -                      | 0.0%                   | -       | -                          |
| Transfers From Other Funds & Units    |                        | -                   | -                    | 0.0%                    | -                        | -                        | -                     | -                        | -                      | 0.0%                   | -       |                            |
| TOTAL REVENUE & TRANSFERS             |                        |                     |                      | 0.0%                    |                          |                          |                       |                          |                        | 0.0%                   |         |                            |

#### County Clerk GSD General

| Groups                             | Prior Annual<br>Budget | Prior YTD<br>Budget | Prior YTD<br>Actuals | Prior YTD<br>Variance % | Prior YTD<br>Variance \$ | Current Annual<br>Budget | Current YTD<br>Budget | Current Month<br>Actuals | Current YTD<br>Actuals | Current YTD<br>Variance % |         | FY22-FY21<br>Act. Variance |
|------------------------------------|------------------------|---------------------|----------------------|-------------------------|--------------------------|--------------------------|-----------------------|--------------------------|------------------------|---------------------------|---------|----------------------------|
| EXPENSES & TRANSFERS:              |                        |                     |                      |                         |                          |                          |                       |                          |                        |                           | •       |                            |
| Salaries:                          |                        |                     |                      |                         |                          |                          |                       |                          |                        |                           |         |                            |
| Regular Pay                        | 3,073,700              | 256,142             | 235,003              | 91.7%                   | 21,139                   | 3,590,000                | 299,167               | 250,734                  | 250,734                | 83.8%                     | 48,433  | 15,731                     |
| Overtime                           | 11,100                 | 925                 | · <del>-</del>       | 0.0%                    | 925                      | 11,100                   | 925                   | 5,101                    | 5,101                  | 551.5%                    | (4,176) |                            |
| All Other Salary Codes             | 215,000                | 17,917              | 2,497                | 13.9%                   | 15,420                   | 243,000                  | 20,250                | 230                      | 230                    | 1.1%                      | 20,020  | (2,267)                    |
| Total Salaries                     | 3,299,800              | 274,983             | 237,500              | 86.4%                   | 37,483                   | 3,844,100                | 320,342               | 256,065                  | 256,065                | 79.9%                     | 64,277  | 18,565                     |
| Fringes                            | 1,155,500              | 96,292              | 91,898               | 95.4%                   | 4,394                    | 1,305,900                | 108,825               | 95,991                   | 95,991                 | 88.2%                     | 12,834  | 4,093                      |
| Other Expenses:                    |                        |                     |                      |                         |                          |                          |                       |                          |                        |                           |         |                            |
| Utilities                          | 1,500                  | 125                 | 90                   | 72.0%                   | 35                       | 1,500                    | 125                   | 90                       | 90                     | 72.0%                     | 35      | -                          |
| Professional & Purchased Services  | 56,000                 | 4,667               | 4,258                | 91.2%                   | 409                      | 58,800                   | 4,900                 | 4,299                    | 4,299                  | 87.7%                     | 601     | 41                         |
| Travel, Tuition & Dues             | 4,700                  | 392                 | (300)                | -76.6%                  | 692                      | 4,700                    | 392                   | 1,661                    | 1,661                  | 424.1%                    | (1,269) |                            |
| Communications                     | 103,800                | 8,650               | 4,157 <sup>°</sup>   | 48.1%                   | 4,493                    | 93,800                   | 7,817                 | 3,451                    | 3,451                  | 44.1%                     | 4,366   | (706)                      |
| Repairs & Maintenance Services     | 10,500                 | 875                 | _                    | 0.0%                    | 875                      | 10,500                   | 875                   | -                        | _                      | 0.0%                      | 875     | -                          |
| Internal Service Fees              | 197,500                | 16,458              | 16,458               | 100.0%                  | 0                        | 197,700                  | 16,475                | 16,475                   | 16,475                 | 100.0%                    | -       | 17                         |
| All Other Expenses                 | 89,200                 | 7,433               | 1,964                | 26.4%                   | 5,469                    | 99,700                   | 8,308                 | 1,270                    | 1,270                  | 15.3%                     | 7,038   | (694)                      |
| Total Other Expenses               | 463,200                | 38,600              | 26,627               | 69.0%                   | 11,973                   | 466,700                  | 38,892                | 27,246                   | 27,246                 | 70.1%                     | 11,646  | 619                        |
| Transfers to Other Funds & Units   |                        | -                   | -                    | 0.0%                    | -                        | -                        | -                     | -                        | -                      | 0.0%                      | -       |                            |
| TOTAL EXPENSES & TRANSFERS         | 4,918,500              | 409,875             | 356,025              | 86.9%                   | 53,850                   | 5,616,700                | 468,058               | 379,302                  | 379,302                | 81.0%                     | 88,756  | 23,277                     |
| REVENUES & TRANSFERS:              |                        |                     |                      |                         |                          |                          |                       |                          |                        |                           |         |                            |
| Charges, Commissions & Fees        | 6,147,400              | 512,283             | -                    | 0.0%                    | 512,283                  | 8,600,000                | 716,667               | -                        | -                      | 0.0%                      | 716,667 |                            |
| Other Governments & Agencies:      |                        |                     |                      |                         |                          |                          |                       |                          |                        |                           |         |                            |
| Federal Direct                     | -                      | -                   | -                    | 0.0%                    | -                        | -                        | -                     | -                        | -                      | 0.0%                      | _       | -                          |
| Fed Through State Pass-Through     | -                      | -                   | -                    | 0.0%                    | -                        | -                        | -                     | -                        | -                      | 0.0%                      | -       | -                          |
| Fed Through Other Pass-Through     | -                      | -                   | -                    | 0.0%                    | -                        | -                        | -                     | -                        | -                      | 0.0%                      | _       | -                          |
| State Direct                       | -                      | -                   | -                    | 0.0%                    | -                        | -                        | -                     | -                        | -                      | 0.0%                      | -       | -                          |
| Other Government & Agencies        |                        | -                   | -                    | 0.0%                    | -                        | -                        |                       | -                        | -                      | 0.0%                      | -       |                            |
| Total Other Governments & Agencies |                        |                     |                      | 0.0%                    |                          |                          | -                     | -                        |                        | 0.0%                      | -       |                            |
| Other Revenue:                     |                        |                     |                      |                         |                          |                          |                       |                          |                        |                           |         |                            |
| Property Taxes                     | _                      | _                   | _                    | 0.0%                    | _                        | _                        | -                     | _                        | -                      | 0.0%                      | -       | -                          |
| Local Option Sales Tax             | _                      | _                   | _                    | 0.0%                    | _                        | _                        | _                     | _                        | _                      | 0.0%                      |         | _                          |
| Other Tax, Licences & Permits      | 100                    | 8                   | _                    | 0.0%                    | 8                        | 100                      | 8                     | -                        | -                      | 0.0%                      | 8       | -                          |
| Fines, Forfeits & Penalties        | -                      | -                   | _                    | 0.0%                    | -                        | -                        | -                     | _                        | -                      | 0.0%                      | -       | -                          |
| Compensation from Property         | _                      | _                   | _                    | 0.0%                    | _                        | _                        | _                     | _                        | _                      | 0.0%                      |         | _                          |
| Miscellaneous Revenue              |                        | -                   | -                    | 0.0%                    | -                        | -                        | -                     | -                        | -                      | 0.0%                      | -       |                            |
| Total Other Revenue                | 100                    | 8                   | -                    | 0.0%                    | 8                        | 100                      | 8                     | -                        | -                      | 0.0%                      | 8       |                            |
| Transfers From Other Funds & Units |                        | -                   | -                    | 0.0%                    | -                        | -                        | -                     | -                        | -                      | 0.0%                      | -       |                            |
| TOTAL REVENUE & TRANSFERS          | 6,147,500              | 512,292             |                      | 0.0%                    | 512,292                  | 8,600,100                | 716,675               |                          |                        | 0.0%                      | 716,675 |                            |

### Criminal Court Clerk GSD General

| Groups                             | Prior Annual<br>Budget | Prior YTD<br>Budget | Prior YTD<br>Actuals | Prior YTD<br>Variance % | Prior YTD<br>Variance \$ | Current Annual<br>Budget | Current YTD<br>Budget | Current Month<br>Actuals | Current YTD<br>Actuals | Current YTD Variance % |         | FY22-FY21<br>Act. Variance |
|------------------------------------|------------------------|---------------------|----------------------|-------------------------|--------------------------|--------------------------|-----------------------|--------------------------|------------------------|------------------------|---------|----------------------------|
| EXPENSES & TRANSFERS:              |                        |                     |                      |                         | ,                        |                          |                       |                          |                        |                        | •       |                            |
| Salaries:                          |                        |                     |                      |                         |                          |                          |                       |                          |                        |                        |         |                            |
| Regular Pay                        | 4,439,400              | 369,950             | 313,759              | 84.8%                   | 56,191                   | 4,777,900                | 398,158               | 351,485                  | 351,485                | 88.3%                  | 46,673  | 37,726                     |
| Overtime                           | 5,400                  | 450                 | <del>.</del> .       | 0.0%                    | 450                      | 3,000                    | 250                   | 83                       | 83                     | 33.2%                  | 167     | 83                         |
| All Other Salary Codes             | 48,600                 | 4,050               | 24,852               | 613.6%                  | (20,802)                 | 82,600                   | 6,883                 | 1,445                    | 1,445                  | 21.0%                  | 5,438   | (23,407)                   |
| Total Salaries                     | 4,493,400              | 374,450             | 338,611              | 90.4%                   | 35,839                   | 4,863,500                | 405,292               | 353,013                  | 353,013                | 87.1%                  | 52,279  | 14,402                     |
| Fringes                            | 1,687,400              | 140,617             | 127,472              | 90.7%                   | 13,145                   | 1,792,400                | 149,367               | 138,813                  | 138,813                | 92.9%                  | 10,554  | 11,341                     |
| Other Expenses:                    |                        |                     |                      |                         |                          |                          |                       |                          |                        |                        |         |                            |
| Utilities                          | 300                    | 25                  | 60                   | 240.0%                  | (35)                     | 1,300                    | 108                   | 60                       | 60                     | 55.4%                  | 48      | -                          |
| Professional & Purchased Services  | 6,000                  | 500                 | -                    | 0.0%                    | 500                      | 5,000                    | 417                   | -                        | -                      | 0.0%                   | 417     | -                          |
| Travel, Tuition & Dues             | 9,700                  | 808                 | 110                  | 13.6%                   | 698                      | 19,700                   | 1,642                 | 876                      | 876                    | 53.4%                  | 766     | 766                        |
| Communications                     | 87,300                 | 7,275               | 3,088                | 42.4%                   | 4,187                    | 88,300                   | 7,358                 | 2,916                    | 2,916                  | 39.6%                  | 4,442   | (172)                      |
| Repairs & Maintenance Services     | 1,000                  | 83                  | -                    | 0.0%                    | 83                       | 1,000                    | 83                    | -                        | -                      | 0.0%                   | 83      | -                          |
| Internal Service Fees              | 119,300                | 9,942               | 9,941                | 100.0%                  | 1                        | 158,900                  | 13,242                | 13,242                   | 13,242                 | 100.0%                 | (0)     | 3,301                      |
| All Other Expenses                 | 60,800                 | 5,067               | 465                  | 9.2%                    | 4,602                    | 61,800                   | 5,150                 | 4,567                    | 4,567                  | 88.7%                  | 583     | 4,102                      |
| Total Other Expenses               | 284,400                | 23,700              | 13,664               | 57.7%                   | 10,036                   | 336,000                  | 28,000                | 21,661                   | 21,661                 | 77.4%                  | 6,339   | 7,997                      |
| Transfers to Other Funds & Units   |                        | -                   | -                    | 0.0%                    | -                        | -                        | -                     | -                        | -                      | 0.0%                   | -       |                            |
| TOTAL EXPENSES & TRANSFERS         | 6,465,200              | 538,767             | 479,747              | 89.0%                   | 59,020                   | 6,991,900                | 582,658               | 513,487                  | 513,487                | 88.1%                  | 69,171  | 33,740                     |
| REVENUES & TRANSFERS:              |                        |                     |                      |                         |                          |                          |                       |                          |                        |                        |         |                            |
| Charges, Commissions & Fees        | 528,600                | 44,050              | -                    | 0.0%                    | 44,050                   | 650,400                  | 54,200                | -                        | -                      | 0.0%                   | 54,200  |                            |
| Other Governments & Agencies:      |                        |                     |                      |                         |                          |                          |                       |                          |                        |                        |         |                            |
| Federal Direct                     | _                      | _                   | _                    | 0.0%                    | _                        | _                        | _                     | _                        | _                      | 0.0%                   | _       | _                          |
| Fed Through State Pass-Through     | -                      | -                   | -                    | 0.0%                    | -                        | -                        | _                     | -                        | -                      | 0.0%                   | -       | -                          |
| Fed Through Other Pass-Through     | -                      | -                   | -                    | 0.0%                    | -                        | -                        | _                     | -                        | -                      | 0.0%                   | -       | -                          |
| State Direct                       | 850,000                | 70,833              | -                    | 0.0%                    | 70,833                   | 748,800                  | 62,400                | -                        | -                      | 0.0%                   | 62,400  | -                          |
| Other Government & Agencies        |                        | -                   | -                    | 0.0%                    | -                        | -                        | -                     | -                        | -                      | 0.0%                   | -       |                            |
| Total Other Governments & Agencies | 850,000                | 70,833              | -                    | 0.0%                    | 70,833                   | 748,800                  | 62,400                | -                        | -                      | 0.0%                   | 62,400  |                            |
| Other Revenue:                     |                        |                     |                      |                         |                          |                          |                       |                          |                        |                        |         |                            |
| Property Taxes                     | -                      | _                   | -                    | 0.0%                    | -                        | -                        | _                     | -                        | -                      | 0.0%                   | -       | -                          |
| Local Option Sales Tax             | -                      | _                   | -                    | 0.0%                    | -                        | -                        | -                     | -                        | -                      | 0.0%                   | -       | -                          |
| Other Tax, Licences & Permits      | -                      | -                   | -                    | 0.0%                    | -                        | -                        | -                     | -                        | -                      | 0.0%                   | -       | -                          |
| Fines, Forfeits & Penalties        | 898,000                | 74,833              | -                    | 0.0%                    | 74,833                   | 847,300                  | 70,608                | -                        | -                      | 0.0%                   | 70,608  | -                          |
| Compensation from Property         | -                      | -                   | -                    | 0.0%                    | -                        | -                        | -                     | -                        | -                      | 0.0%                   | -       | -                          |
| Miscellaneous Revenue              |                        | -                   |                      | 0.0%                    | -                        | -                        | -                     | -                        | -                      | 0.0%                   | -       | <u>-</u>                   |
| Total Other Revenue                | 898,000                | 74,833              | -                    | 0.0%                    | 74,833                   | 847,300                  | 70,608                | -                        | -                      | 0.0%                   | 70,608  | -                          |
| Transfers From Other Funds & Units |                        | -                   | -                    | 0.0%                    | -                        | -                        | -                     | -                        | -                      | 0.0%                   | -       |                            |
| TOTAL REVENUE & TRANSFERS          | 2,276,600              | 189,717             |                      | 0.0%                    | 189,717                  | 2,246,500                | 187,208               |                          | _                      | 0.0%                   | 187,208 |                            |

### Criminal Justice Planning GSD General

| Groups   | Prior Annual<br>Budget | Prior YTD<br>Budget | Prior YTD<br>Actuals | Prior YTD<br>Variance % | Prior YTD<br>Variance \$ | Current Annual<br>Budget | Current YTD<br>Budget | Current Month<br>Actuals | Current YTD<br>Actuals | Current YTD Variance % |         | FY22-FY21<br>Act. Variance |
|--|------------------------|---------------------|----------------------|-------------------------|--------------------------|--------------------------|-----------------------|--------------------------|------------------------|------------------------|---------|----------------------------|
| EXPENSES & TRANSFERS:                                |                        |                     |                      |                         |                          |                          |                       |                          |                        |                        |         |                            |
| Salaries:  |                        |                     |                      |                         |                          |                          |                       |                          |                        |                        |         |                            |
| Regular Pay  | 337,000                | 28,083              | 26,475               | 94.3%                   | 1,608                    | 358,900                  | 29,908                | 25,575                   | 25,575                 | 85.5%                  | ,       | (900)                      |
| Overtime<br>All Other Salary Codes                   | 32,600                 | -<br>2,717          | -<br>1,758           | 0.0%<br>64.7%           | -<br>959                 | -<br>34,700              | -<br>2,892            | -<br>3,895               | -<br>3,895             | 0.0%<br>134.7%         | (1,003) | 2,137                      |
| All Other Salary Godes                               | 32,000                 | 2,111               | 1,730                | 04.7 70                 | 939                      | 34,700                   | 2,092                 | 3,093                    | 3,093                  | 154.7 70               | (1,003) | 2,137                      |
| Total Salaries                                       | 369,600                | 30,800              | 28,233               | 91.7%                   | 2,567                    | 393,600                  | 32,800                | 29,470                   | 29,470                 | 89.8%                  | 3,330   | 1,237                      |
| Fringes  | 121,400                | 10,117              | 9,019                | 89.1%                   | 1,098                    | 126,300                  | 10,525                | 9,781                    | 9,781                  | 92.9%                  | 744     | 762                        |
| Other Expenses:                                      |                        |                     |                      |                         |                          |                          |                       |                          |                        |                        |         |                            |
| Utilities  | -                      | -                   | -                    | 0.0%                    | -                        | -                        | -                     | -                        | -                      | 0.0%                   |         | -                          |
| Professional & Purchased Services                    | 200                    | 17                  | -                    | 0.0%                    | 17                       | 200                      | 17                    | -                        | -                      | 0.0%                   |         | -                          |
| Travel, Tuition & Dues                               | -                      | -                   | -                    | 0.0%                    | -                        | 5,300                    | 442                   | -                        | -                      | 0.0%                   | 442     |                            |
| Communications                                       | 2,200                  | 183                 | 125                  | 68.2%                   | 58                       | 2,200                    | 183                   | 94                       | 94                     | 51.3%                  | 89      | (31)                       |
| Repairs & Maintenance Services Internal Service Fees | -<br>15,800            | -<br>1,317          | -<br>1,317           | 0.0%<br>100.0%          | (0)                      | 400<br>16,900            | 33<br>1,408           | -<br>1,408               | -<br>1,408             | 0.0%<br>100.0%         | 33      | -<br>91                    |
| All Other Expenses                                   | 36,600                 | 3,050               | 2,614                | 85.7%                   | 436                      | 42,800                   | 3,567                 | 2,148                    | 2,148                  | 60.2%                  | 1,419   | (466)                      |
| ·  |                        | •                   |                      |                         |                          |                          |                       |                          | •                      |                        |         |                            |
| Total Other Expenses                                 | 54,800                 | 4,567               | 4,056                | 88.8%                   | 511                      | 67,800                   | 5,650                 | 3,650                    | 3,650                  | 64.6%                  | 2,000   | (406)                      |
| Transfers to Other Funds & Units                     |                        | -                   | -                    | 0.0%                    | -                        | -                        | -                     | -                        | -                      | 0.0%                   | -       |                            |
| TOTAL EXPENSES & TRANSFERS                           | 545,800                | 45,483              | 41,308               | 90.8%                   | 4,175                    | 587,700                  | 48,975                | 42,901                   | 42,901                 | 87.6%                  | 6,074   | 1,593                      |
| REVENUES & TRANSFERS:                                |                        |                     |                      |                         |                          |                          |                       |                          |                        |                        |         |                            |
| Charges, Commissions & Fees                          |                        |                     | -                    | 0.0%                    | <u>-</u>                 | <u>-</u>                 |                       |                          | -                      | 0.0%                   |         |                            |
| Other Governments & Agencies:                        |                        |                     |                      |                         |                          |                          |                       |                          |                        |                        |         |                            |
| Federal Direct                                       | -                      | -                   | -                    | 0.0%                    | -                        | -                        | -                     | -                        | -                      | 0.0%                   | -       | -                          |
| Fed Through State Pass-Through                       | -                      | -                   | -                    | 0.0%                    | -                        | -                        | -                     | -                        | -                      | 0.0%                   | -       | -                          |
| Fed Through Other Pass-Through                       | -                      | -                   | -                    | 0.0%                    | -                        | -                        | -                     | -                        | -                      | 0.0%                   | -       | -                          |
| State Direct   | -                      | -                   | -                    | 0.0%                    | -                        | -                        | -                     | -                        | -                      | 0.0%                   | -       | -                          |
| Other Government & Agencies                          |                        | -                   | -                    | 0.0%                    | -                        | -                        | -                     | -                        | -                      | 0.0%                   | -       | <del>-</del>               |
| Total Other Governments & Agencies                   |                        | -                   | -                    | 0.0%                    | -                        | <u> </u>                 | -                     | -                        | -                      | 0.0%                   | -       |                            |
| Other Revenue:                                       |                        |                     |                      |                         |                          |                          |                       |                          |                        |                        |         |                            |
| Property Taxes                                       | -                      | -                   | -                    | 0.0%                    | -                        | -                        | -                     | -                        | -                      | 0.0%                   | -       | -                          |
| Local Option Sales Tax                               | -                      | -                   | -                    | 0.0%                    | -                        | -                        | -                     | -                        | -                      | 0.0%                   | -       | -                          |
| Other Tax, Licences & Permits                        | -                      | -                   | -                    | 0.0%                    | -                        | -                        | -                     | -                        | -                      | 0.0%                   | -       | -                          |
| Fines, Forfeits & Penalties                          | -                      | -                   | -                    | 0.0%                    | -                        | -                        | -                     | -                        | -                      | 0.0%                   |         | -                          |
| Compensation from Property Miscellaneous Revenue     | -                      | -                   | -                    | 0.0%                    | -                        | -                        | -                     | -                        | -                      | 0.0%                   |         | -                          |
| Miscellaneous Revenue                                |                        | -                   | -                    | 0.0%                    | -                        | -                        | -                     | -                        | -                      | 0.0%                   | -       |                            |
| Total Other Revenue                                  |                        | -                   | -                    | 0.0%                    | -                        | -                        | -                     | -                        | -                      | 0.0%                   | -       |                            |
| Transfers From Other Funds & Units                   |                        | -                   | -                    | 0.0%                    | -                        | -                        | -                     | -                        | -                      | 0.0%                   | -       |                            |
| TOTAL REVENUE & TRANSFERS                            |                        |                     |                      | 0.0%                    | -                        |                          | -                     |                          |                        | 0.0%                   |         |                            |

### District Attorney GSD General

| Groups                             | Prior Annual<br>Budget | Prior YTD<br>Budget | Prior YTD<br>Actuals | Prior YTD<br>Variance % | Prior YTD<br>Variance \$ | Current Annual<br>Budget | Current YTD<br>Budget | Current Month<br>Actuals | Current YTD<br>Actuals | Current YTD Variance % |         | FY22-FY21<br>Act. Variance |
|------------------------------------|------------------------|---------------------|----------------------|-------------------------|--------------------------|--------------------------|-----------------------|--------------------------|------------------------|------------------------|---------|----------------------------|
| EXPENSES & TRANSFERS:              |                        |                     |                      |                         |                          |                          |                       |                          |                        |                        |         | _                          |
| Salaries:                          |                        |                     |                      |                         |                          |                          |                       |                          |                        |                        |         |                            |
| Regular Pay                        | 5,756,600              | 479,717             | 363,919              | 75.9%                   | 115,798                  | 6,370,900                | 530,908               | 421,892                  | 421,892                | 79.5%                  |         | 57,973                     |
| Overtime                           | 1,200                  | 100                 | -                    | 0.0%                    | 100                      | 1,200                    | 100                   | -                        | -                      | 0.0%                   | 100     | - (2.222)                  |
| All Other Salary Codes             | 13,000                 | 1,083               | 3,236                | 298.7%                  | (2,153)                  | 37,800                   | 3,150                 | -                        | -                      | 0.0%                   | 3,150   | (3,236)                    |
| Total Salaries                     | 5,770,800              | 480,900             | 367,155              | 76.3%                   | 113,745                  | 6,409,900                | 534,158               | 421,892                  | 421,892                | 79.0%                  | 112,266 | 54,737                     |
| Fringes                            | 1,763,900              | 146,992             | 123,467              | 84.0%                   | 23,525                   | 1,950,600                | 162,550               | 148,253                  | 148,253                | 91.2%                  | 14,297  | 24,786                     |
| Other Expenses:                    |                        |                     |                      |                         |                          |                          |                       |                          |                        |                        |         |                            |
| Utilities                          | 1,100                  | 92                  | 90                   | 98.2%                   | 2                        | 1,100                    | 92                    | 90                       | 90                     | 98.2%                  | 2       | -                          |
| Professional & Purchased Services  | 41,200                 | 3,433               | 187                  | 5.4%                    | 3,246                    | 61,800                   | 5,150                 | 389                      | 389                    | 7.6%                   |         | 202                        |
| Travel, Tuition & Dues             | 33,300                 | 2,775               | 2,325                | 83.8%                   | 450                      | 33,300                   | 2,775                 | 3,110                    | 3,110                  | 112.1%                 |         |                            |
| Communications                     | 62,500                 | 5,208               | 7,994                | 153.5%                  | (2,786)                  | 112,300                  | 9,358                 | 7,698                    | 7,698                  | 82.3%                  | 1,660   | (296)                      |
| Repairs & Maintenance Services     | 20,800                 | 1,733               | 30                   | 1.7%                    | 1,703                    | 20,800                   | 1,733                 | 94                       | 94                     | 5.4%                   | 1,639   | 64                         |
| Internal Service Fees              | 256,200                | 21,350              | 20,450               | 95.8%                   | 900                      | 259,000                  | 21,583                | 21,583                   | 21,583                 | 100.0%                 | 0       | 1,133                      |
| All Other Expenses                 | 916,600                | 76,383              | 68,671               | 89.9%                   | 7,712                    | 1,075,500                | 89,625                | 76,111                   | 76,111                 | 84.9%                  | 13,514  | 7,440                      |
| Total Other Expenses               | 1,331,700              | 110,975             | 99,747               | 89.9%                   | 11,228                   | 1,563,800                | 130,317               | 109,075                  | 109,075                | 83.7%                  | 21,242  | 9,328                      |
| Transfers to Other Funds & Units   | 68,200                 | 5,683               | -                    | 0.0%                    | 5,683                    | 68,200                   | 5,683                 | -                        | -                      | 0.0%                   | 5,683   |                            |
| TOTAL EXPENSES & TRANSFERS         | 8,934,600              | 744,550             | 590,369              | 79.3%                   | 154,181                  | 9,992,500                | 832,708               | 679,220                  | 679,220                | 81.6%                  | 153,488 | 88,851                     |
| REVENUES & TRANSFERS:              |                        |                     |                      |                         |                          |                          |                       |                          |                        |                        |         |                            |
| Charges, Commissions & Fees        | 1,500                  | 125                 | -                    | 0.0%                    | 125                      | 1,500                    | 125                   | 114                      | 114                    | 91.2%                  | 11      | 114                        |
| Other Governments & Agencies:      |                        |                     |                      |                         |                          |                          |                       |                          |                        |                        |         |                            |
| Federal Direct                     | -                      | -                   | -                    | 0.0%                    | -                        | -                        | -                     | -                        | -                      | 0.0%                   | _       | -                          |
| Fed Through State Pass-Through     | -                      | -                   | -                    | 0.0%                    | -                        | -                        | -                     | -                        | -                      | 0.0%                   | -       | -                          |
| Fed Through Other Pass-Through     | -                      | -                   | -                    | 0.0%                    | -                        | -                        | -                     | -                        | -                      | 0.0%                   | -       | -                          |
| State Direct                       | 21,700                 | 1,808               | -                    | 0.0%                    | 1,808                    | 21,700                   | 1,808                 | -                        | -                      | 0.0%                   | 1,808   | -                          |
| Other Government & Agencies        |                        | -                   | -                    | 0.0%                    | -                        | -                        | -                     | -                        | -                      | 0.0%                   | -       | <u> </u>                   |
| Total Other Governments & Agencies | 21,700                 | 1,808               | -                    | 0.0%                    | 1,808                    | 21,700                   | 1,808                 | -                        | -                      | 0.0%                   | 1,808   |                            |
| Other Revenue:                     |                        |                     |                      |                         |                          |                          |                       |                          |                        |                        |         |                            |
| Property Taxes                     | -                      | -                   | _                    | 0.0%                    | -                        | -                        | -                     | -                        | -                      | 0.0%                   | _       | -                          |
| Local Option Sales Tax             | -                      | -                   | -                    | 0.0%                    | -                        | -                        | -                     | -                        | -                      | 0.0%                   | -       | -                          |
| Other Tax, Licences & Permits      | -                      | -                   | -                    | 0.0%                    | -                        | -                        | -                     | -                        | -                      | 0.0%                   | -       | -                          |
| Fines, Forfeits & Penalties        | -                      | -                   | -                    | 0.0%                    | -                        | -                        | -                     | -                        | -                      | 0.0%                   |         | -                          |
| Compensation from Property         | -                      | -                   | -                    | 0.0%                    | -                        | -                        | -                     | -                        | -                      | 0.0%                   |         | -                          |
| Miscellaneous Revenue              | 495,400                | 41,283              | -                    | 0.0%                    | 41,283                   | 495,400                  | 41,283                | -                        | -                      | 0.0%                   | 41,283  |                            |
| Total Other Revenue                | 495,400                | 41,283              | -                    | 0.0%                    | 41,283                   | 495,400                  | 41,283                | -                        | -                      | 0.0%                   | 41,283  |                            |
| Transfers From Other Funds & Units |                        | -                   | -                    | 0.0%                    | -                        | -                        | -                     | -                        | -                      | 0.0%                   | -       |                            |
| TOTAL REVENUE & TRANSFERS          | 518,600                | 43,217              |                      | 0.0%                    | 43,217                   | 518,600                  | 43,217                | 114                      | 114                    | 0.3%                   | 43,103  | 114                        |

### Election Commission GSD General

| Groups                             | Prior Annual<br>Budget | Prior YTD<br>Budget | Prior YTD<br>Actuals | Prior YTD<br>Variance % | Prior YTD<br>Variance \$ | Current Annual<br>Budget | Current YTD<br>Budget | Current Month<br>Actuals | Current YTD<br>Actuals | Current YTD Variance % |           | FY22-FY21<br>Act. Variance |
|------------------------------------|------------------------|---------------------|----------------------|-------------------------|--------------------------|--------------------------|-----------------------|--------------------------|------------------------|------------------------|-----------|----------------------------|
| EXPENSES & TRANSFERS:              |                        |                     |                      |                         |                          |                          |                       |                          |                        |                        |           | _                          |
| Salaries:                          |                        |                     |                      |                         |                          |                          |                       |                          |                        |                        |           |                            |
| Regular Pay                        | 1,569,500              | 130,792             | 110,621              | 84.6%                   | 20,171                   | 1,643,000                | 136,917               | 86,192                   | 86,192                 | 63.0%                  |           | (24,429)                   |
| Overtime                           | 2,300                  | 192                 | -                    | 0.0%                    | 192                      | 2,300                    | 192                   | 42                       | 42                     | 21.9%                  |           | 42                         |
| All Other Salary Codes             | 241,100                | 20,092              | 7,898                | 39.3%                   | 12,194                   | 264,900                  | 22,075                | 32,324                   | 32,324                 | 146.4%                 | (10,249)  | 24,426                     |
| Total Salaries                     | 1,812,900              | 151,075             | 118,519              | 78.5%                   | 32,556                   | 1,910,200                | 159,183               | 118,558                  | 118,558                | 74.5%                  | 40,625    | 39                         |
| Fringes                            | 604,900                | 50,408              | 36,956               | 73.3%                   | 13,452                   | 624,700                  | 52,058                | 43,294                   | 43,294                 | 83.2%                  | 8,764     | 6,338                      |
| Other Expenses:                    |                        |                     |                      |                         |                          |                          |                       |                          |                        |                        |           |                            |
| Utilities                          | 9,100                  | 758                 | 20                   | 2.6%                    | 738                      | 200                      | 17                    | 20                       | 20                     | 120.0%                 | (3)       | -                          |
| Professional & Purchased Services  | 3,300                  | 275                 | -                    | 0.0%                    | 275                      | 2,500                    | 208                   | -                        | -                      | 0.0%                   | 208       | -                          |
| Travel, Tuition & Dues             | 4,200                  | 350                 | -                    | 0.0%                    | 350                      | 1,900                    | 158                   | 6                        | 6                      | 3.8%                   |           | 6                          |
| Communications                     | 40,100                 | 3,342               | 4,327                | 129.5%                  | (985)                    |                          | 4,992                 | 7,993                    | 7,993                  | 160.1%                 | , ,       |                            |
| Repairs & Maintenance Services     | 3,500                  | 292                 | <del>.</del>         | 0.0%                    | 292                      | 105,300                  | 8,775                 | 100,540                  | 100,540                | 1145.8%                | , ,       |                            |
| Internal Service Fees              | 352,600                | 29,383              | 29,383               | 100.0%                  | 0                        | 214,700                  | 17,892                | 17,892                   | 17,892                 | 100.0%                 |           |                            |
| All Other Expenses                 | 339,800                | 28,317              | 114,828              | 405.5%                  | (86,511)                 | 334,500                  | 27,875                | 308,515                  | 308,515                | 1106.8%                | (280,640) | 193,687                    |
| Total Other Expenses               | 752,600                | 62,717              | 148,558              | 236.9%                  | (85,841)                 | 719,000                  | 59,917                | 434,966                  | 434,966                | 726.0%                 | (375,049) | 286,408                    |
| Transfers to Other Funds & Units   |                        | -                   | -                    | 0.0%                    | -                        | -                        | -                     | -                        | -                      | 0.0%                   | -         |                            |
| TOTAL EXPENSES & TRANSFERS         | 3,170,400              | 264,200             | 304,033              | 115.1%                  | (39,833)                 | 3,253,900                | 271,158               | 596,818                  | 596,818                | 220.1%                 | (325,660) | 292,785                    |
| REVENUES & TRANSFERS:              |                        |                     |                      |                         |                          |                          |                       |                          |                        |                        |           |                            |
| Charges, Commissions & Fees        | 3,000                  | 250                 | 75                   | 30.0%                   | 175                      | 3,000                    | 250                   | -                        | -                      | 0.0%                   | 250       | (75)                       |
| Other Governments & Agencies:      |                        |                     |                      |                         |                          |                          |                       |                          |                        |                        |           |                            |
| Federal Direct                     | -                      | -                   | -                    | 0.0%                    | -                        | -                        | -                     | -                        | -                      | 0.0%                   | -         | -                          |
| Fed Through State Pass-Through     | -                      | -                   | -                    | 0.0%                    | -                        | -                        | -                     | -                        | -                      | 0.0%                   |           | -                          |
| Fed Through Other Pass-Through     | -                      | -                   | -                    | 0.0%                    | -                        | -                        | -                     | -                        | -                      | 0.0%                   |           | -                          |
| State Direct                       | 25,000                 | 2,083               | -                    | 0.0%                    | 2,083                    | -                        | -                     | -                        | -                      | 0.0%                   |           | -                          |
| Other Government & Agencies        |                        | -                   | -                    | 0.0%                    | -                        | -                        |                       | -                        | -                      | 0.0%                   |           | <u>-</u>                   |
| Total Other Governments & Agencies | 25,000                 | 2,083               | -                    | 0.0%                    | 2,083                    | -                        | -                     |                          | -                      | 0.0%                   | -         |                            |
| Other Revenue:                     |                        |                     |                      |                         |                          |                          |                       |                          |                        |                        |           |                            |
| Property Taxes                     | -                      | _                   | -                    | 0.0%                    | _                        | -                        | -                     | -                        | -                      | 0.0%                   | -         | -                          |
| Local Option Sales Tax             | -                      | -                   | -                    | 0.0%                    | -                        | -                        | -                     | -                        | -                      | 0.0%                   | -         | -                          |
| Other Tax, Licences & Permits      | -                      | -                   | -                    | 0.0%                    | -                        | -                        | -                     | -                        | -                      | 0.0%                   |           | -                          |
| Fines, Forfeits & Penalties        | -                      | -                   | -                    | 0.0%                    | -                        | -                        | -                     | -                        | -                      | 0.0%                   |           | -                          |
| Compensation from Property         | -                      | -                   | -                    | 0.0%                    | -                        | -                        | -                     | -                        | -                      | 0.0%                   |           | -                          |
| Miscellaneous Revenue              |                        | -                   | -                    | 0.0%                    | -                        | -                        | -                     | -                        | -                      | 0.0%                   | -         |                            |
| Total Other Revenue                |                        | -                   | -                    | 0.0%                    | -                        | -                        | -                     | -                        | -                      | 0.0%                   | -         |                            |
| Transfers From Other Funds & Units |                        |                     | <u>-</u>             | 0.0%                    |                          | -                        | -                     |                          | -                      | 0.0%                   |           | <u> </u>                   |
| TOTAL REVENUE & TRANSFERS          | 28,000                 | 2,333               | 75                   | 3.2%                    | 2,258                    | 3,000                    | 250                   |                          |                        | 0.0%                   | 250       | (75)                       |

# **Emergency Communication Center GSD General**

| EXPENSES & TRANSFERS:           Salaries:           Regular Pay         10,795,400         899,617         653,759         72.7%         245,858         11,303,400         941,950         640,963         640,963         68.0%         300,987         (12,70           Overtime         500,000         41,667         79,506         190.8%         (37,839)         711,000         59,250         29,308         29,308         49.5%         29,942         (50,10)           All Other Salary Codes         200,500         16,708         166,710         997.8%         (150,002)         268,500         22,375         214,812         214,812         960.1%         (192,437)         48,1           Total Salaries         11,495,900         957,992         899,975         93.9%         58,017         12,282,900         1,023,575         885,083         885,083         86.5%         138,492         (14,8           Fringes         3,814,600         317,883         309,069         97.2%         8,814         4,096,900         341,408         332,149         332,149         97.3%         9,259         23,0           Other Expenses:           Utilities         -         -         -                       | Groups                                | Prior Annual<br>Budget | Prior YTD<br>Budget | Prior YTD<br>Actuals | Prior YTD<br>Variance % | Prior YTD<br>Variance \$ | Current Annual<br>Budget | Current YTD<br>Budget | Current Month<br>Actuals | Current YTD<br>Actuals | Current YTD Variance % |           | FY22-FY21<br>Act. Variance |
|--|---------------------------------------|------------------------|---------------------|----------------------|-------------------------|--------------------------|--------------------------|-----------------------|--------------------------|------------------------|------------------------|-----------|----------------------------|
| Regular Pay         10,795,400         899,617         653,759         72.7%         245,858         11,303,400         941,950         640,963         640,963         68.0%         300,987         (12,70)           Overtime         500,000         41,667         79,506         190.8%         (37,839)         711,000         59,250         29,308         29,308         49.5%         29,942         (50,10)           All Other Salary Codes         200,500         16,708         166,710         997.8%         (150,002)         268,500         22,375         214,812         214,812         960.1%         (192,437)         48,1           Total Salaries         11,495,900         957,992         899,975         93.9%         58,017         12,282,900         1,023,575         885,083         885,083         86.5%         138,492         (14,8           Fringes         3,814,600         317,883         309,069         97.2%         8,814         4,096,900         341,408         332,149         332,149         97.3%         9,259         23,0           Other Expenses:           Utilities         -         -         -         279         100.0%         (279)         -         -         279 | EXPENSES & TRANSFERS:                 |                        |                     |                      |                         |                          |                          |                       |                          |                        |                        |           | _                          |
| Overtime         500,000         41,667         79,506         190.8%         (37,839)         711,000         59,250         29,308         29,308         49.5%         29,942         (50,1           All Other Salary Codes         200,500         16,708         166,710         997.8%         (150,002)         268,500         22,375         214,812         214,812         960.1%         (192,437)         48,1           Total Salaries         11,495,900         957,992         899,975         93.9%         58,017         12,282,900         1,023,575         885,083         885,083         86.5%         138,492         (14,8           Fringes         3,814,600         317,883         309,069         97.2%         8,814         4,096,900         341,408         332,149         332,149         97.3%         9,259         23,0           Other Expenses:           Utilities         -         -         -         279         100.0%         (279)         -         -         279         279         100.0%         (279)         -           Professional & Purchased Services         50,200         4,183         -         0.0%         4,183         50,200         4,183         (129)               | Salaries:                             |                        |                     |                      |                         |                          |                          |                       |                          |                        |                        |           |                            |
| All Other Salary Codes 200,500 16,708 166,710 997.8% (150,002) 268,500 22,375 214,812 214,812 960.1% (192,437) 48,1  Total Salaries 11,495,900 957,992 899,975 93.9% 58,017 12,282,900 1,023,575 885,083 885,083 86.5% 138,492 (14,8)  Fringes 3,814,600 317,883 309,069 97.2% 8,814 4,096,900 341,408 332,149 332,149 97.3% 9,259 23,0  Other Expenses:  Utilities 279 100.0% (279) 279 279 100.0% (279) Professional & Purchased Services 50,200 4,183 - 0.0% 4,183 50,200 4,183 (129) (129) -3.1% 4,312 (1  | Regular Pay                           | 10,795,400             | 899,617             | 653,759              | 72.7%                   | 245,858                  | 11,303,400               | 941,950               | 640,963                  | 640,963                | 68.0%                  | 300,987   | (12,796)                   |
| Total Salaries 11,495,900 957,992 899,975 93.9% 58,017 12,282,900 1,023,575 885,083 885,083 86.5% 138,492 (14,8 Fringes 3,814,600 317,883 309,069 97.2% 8,814 4,096,900 341,408 332,149 332,149 97.3% 9,259 23,0 Other Expenses:  Utilities 279 100.0% (279) 279 279 100.0% (279) Professional & Purchased Services 50,200 4,183 - 0.0% 4,183 50,200 4,183 (129) (129) -3.1% 4,312 (1  |                                       |                        |                     |                      |                         |                          |                          |                       |                          |                        |                        |           | (50,198)                   |
| Fringes         3,814,600         317,883         309,069         97.2%         8,814         4,096,900         341,408         332,149         332,149         97.3%         9,259         23,0           Other Expenses:           Utilities         -         -         -         279         100.0%         (279)         -         -         -         279         100.0%         (279)         -           Professional & Purchased Services         50,200         4,183         -         0.0%         4,183         50,200         4,183         (129)         (129)         -3.1%         4,312         (1   | All Other Salary Codes                | 200,500                | 16,708              | 166,710              | 997.8%                  | (150,002)                | 268,500                  | 22,375                | 214,812                  | 214,812                | 960.1%                 | (192,437) | 48,102                     |
| Other Expenses:         Utilities       -       -       279       100.0%       (279)       -       -       279       279       100.0%       (279)       -         Professional & Purchased Services       50,200       4,183       -       0.0%       4,183       50,200       4,183       (129)       (129)       -3.1%       4,312       (1  | Total Salaries                        | 11,495,900             | 957,992             | 899,975              | 93.9%                   | 58,017                   | 12,282,900               | 1,023,575             | 885,083                  | 885,083                | 86.5%                  | 138,492   | (14,892)                   |
| Utilities       -       -       -       279       100.0%       (279)       -       -       279       279       100.0%       (279)       -         Professional & Purchased Services       50,200       4,183       -       0.0%       4,183       50,200       4,183       (129)       (129)       -3.1%       4,312       (1  | Fringes                               | 3,814,600              | 317,883             | 309,069              | 97.2%                   | 8,814                    | 4,096,900                | 341,408               | 332,149                  | 332,149                | 97.3%                  | 9,259     | 23,080                     |
| Utilities       -       -       -       279       100.0%       (279)       -       -       279       279       100.0%       (279)       -         Professional & Purchased Services       50,200       4,183       -       0.0%       4,183       50,200       4,183       (129)       (129)       -3.1%       4,312       (1  | Other Expenses:                       |                        |                     |                      |                         |                          |                          |                       |                          |                        |                        |           |                            |
| Professional & Purchased Services 50,200 4,183 - 0.0% 4,183 50,200 4,183 (129) (129) -3.1% 4,312 (1  |                                       | _                      | _                   | 279                  | 100.0%                  | (279)                    | _                        | _                     | 279                      | 279                    | 100.0%                 | (279)     | -                          |
|  | Professional & Purchased Services     | 50,200                 | 4,183               | _                    |                         |                          | 50,200                   | 4,183                 |                          |                        |                        |           | (129)                      |
| Travel, Tuition & Dues 31,200 2,600 (3,932) -151.2% 6,532 85,400 7,117 17,125 17,125 240.6% (10,008) 21,0  | Travel, Tuition & Dues                | 31,200                 | 2,600               | (3,932)              | -151.2%                 | 6,532                    | 85,400                   | 7,117                 | 17,125 <sup>°</sup>      | 17,125 <sup>°</sup>    | 240.6%                 | (10,008)  |                            |
|  |                                       | 90,700                 | 7,558               |                      | 167.5%                  | (5,099)                  | 90,700                   | 7,558                 | 21,866                   | 21,866                 | 289.3%                 | (14,308)  | 9,209                      |
| Repairs & Maintenance Services 0.0% 0.0%   |                                       | , <u>-</u>             | -                   |                      |                         | •                        | -                        | -                     | , -                      |                        |                        |           | ·<br>-                     |
|  | Internal Service Fees                 | 425,300                | 35,442              | 35,441               |                         | 1                        | 766,200                  | 63,850                | 63,850                   | 63,850                 |                        |           | 28,409                     |
|  | All Other Expenses                    |                        |                     |                      |                         | 13,959                   |                          |                       |                          |                        |                        |           | (12,929)                   |
| Total Other Expenses 926,900 77,242 57,944 75.0% 19,298 1,509,600 125,800 103,561 103,561 82.3% 22,239 45,6  | Total Other Expenses                  | 926,900                | 77,242              | 57,944               | 75.0%                   | 19,298                   | 1,509,600                | 125,800               | 103,561                  | 103,561                | 82.3%                  | 22,239    | 45,617                     |
| Transfers to Other Funds & Units 0.0% 0.0% 0.0%  | Transfers to Other Funds & Units      |                        | -                   | -                    | 0.0%                    | -                        | -                        | -                     | -                        | -                      | 0.0%                   | -         |                            |
| TOTAL EXPENSES & TRANSFERS 16,237,400 1,353,117 1,266,988 93.6% 86,129 17,889,400 1,490,783 1,320,793 1,320,793 88.6% 169,990 53,8   | TOTAL EXPENSES & TRANSFERS            | 16,237,400             | 1,353,117           | 1,266,988            | 93.6%                   | 86,129                   | 17,889,400               | 1,490,783             | 1,320,793                | 1,320,793              | 88.6%                  | 169,990   | 53,805                     |
| REVENUES & TRANSFERS:  | REVENUES & TRANSFERS:                 |                        |                     |                      |                         |                          |                          |                       |                          |                        |                        |           |                            |
| Charges, Commissions & Fees 0.0% 0.0% 0.0% 0.0% 0.0%   | Charges, Commissions & Fees           |                        | -                   | -                    | 0.0%                    | -                        | -                        | -                     | -                        | -                      | 0.0%                   | -         | -                          |
| Other Governments & Agencies:  | Other Governments & Agencies:         |                        |                     |                      |                         |                          |                          |                       |                          |                        |                        |           |                            |
| Federal Direct 0.0% 0.0% 0.0%  |                                       | -                      | -                   | -                    | 0.0%                    | -                        | -                        | -                     | -                        | -                      | 0.0%                   | -         | -                          |
| Fed Through State Pass-Through 0.0% 0.0%   |                                       | -                      | -                   | -                    |                         | -                        | -                        | -                     | -                        | -                      | 0.0%                   | -         | -                          |
| Fed Through Other Pass-Through 0.0% 0.0% 0.0%  | Fed Through Other Pass-Through        | -                      | -                   | -                    |                         | -                        | -                        | -                     | -                        | -                      | 0.0%                   | -         | -                          |
| State Direct 0.0% 0.0% 0.0%  |                                       | -                      | -                   | -                    |                         | -                        | -                        | -                     | -                        | -                      | 0.0%                   | -         | -                          |
| Other Government & Agencies 542,200 45,183 (43,993) -97.4% 89,176 545,400 45,450 (51,610) (51,610) -113.6% 97,060 (7,6   | Other Government & Agencies           | 542,200                | 45,183              | (43,993)             | -97.4%                  | 89,176                   | 545,400                  | 45,450                | (51,610)                 | (51,610)               | -113.6%                | 97,060    | (7,617)                    |
| Total Other Governments & Agencies 542,200 45,183 (43,993) -97.4% 89,176 545,400 45,450 (51,610) (51,610) -113.6% 97,060 (7,6  | Total Other Governments & Agencies    | 542,200                | 45,183              | (43,993)             | -97.4%                  | 89,176                   | 545,400                  | 45,450                | (51,610)                 | (51,610)               | -113.6%                | 97,060    | (7,617)                    |
| Other Revenue:   | Other Revenue:                        |                        |                     |                      |                         |                          |                          |                       |                          |                        |                        |           |                            |
| Property Taxes 0.0% 0.0% 0.0%  |                                       | _                      | -                   | _                    | 0.0%                    | _                        | -                        | -                     | _                        | -                      | 0.0%                   | -         | -                          |
| Local Option Sales Tax 0.0% 0.0% 0.0%  |                                       | -                      | _                   | -                    | 0.0%                    | -                        | _                        | -                     | -                        | -                      | 0.0%                   | -         | -                          |
| Other Tax, Licences & Permits 0.0% 0.0% 0.0%   |                                       | -                      | -                   | -                    | 0.0%                    | -                        | -                        | -                     | -                        | -                      | 0.0%                   | -         | -                          |
| Fines, Forfeits & Penalties 0.0% 0.0% 0.0%   |                                       | _                      | -                   | _                    |                         | _                        | -                        | -                     | _                        | -                      |                        |           | -                          |
| Compensation from Property 0.0% 0.0%   | · · · · · · · · · · · · · · · · · · · | -                      | -                   | -                    |                         | -                        | -                        | -                     | -                        | -                      |                        |           | -                          |
|  |                                       | -                      | -                   | 4                    |                         | (4)                      | 1,300                    | 108                   | 177                      | 177                    |                        |           | 173                        |
| Total Other Revenue 4 100.0% (4) 1,300 108 177 177 163.4% (69) 1   |                                       | -                      |                     |                      |                         |                          |                          |                       |                          |                        |                        |           |                            |
| Transfers From Other Funds & Units 0.0% 0.0%   | Total Other Revenue                   |                        |                     | 4                    | 100.0%                  | (4)                      | 1,300                    | 108                   | 177                      | 177                    | 163.4%                 | (69)      | 173                        |
| TOTAL REVENUE & TRANSFERS 542,200 45,183 (43,989) -97.4% 89,172 546,700 45,558 (51,433) (51,433) -112.9% 96,991 (7,4   |                                       |                        | -                   | <u>4</u><br>-        |                         | (4 <u>)</u><br>-         | 1,300                    | 108                   | 177<br>-                 | 177<br>-               |                        | •         | 173                        |

#### Finance GSD General

| Groups                             | Prior Annual<br>Budget | Prior YTD<br>Budget | Prior YTD<br>Actuals | Prior YTD<br>Variance % | Prior YTD<br>Variance \$ | Current Annual<br>Budget | Current YTD<br>Budget | Current Month<br>Actuals | Current YTD<br>Actuals | Current YTD Variance % |          | FY22-FY21<br>Act. Variance |
|------------------------------------|------------------------|---------------------|----------------------|-------------------------|--------------------------|--------------------------|-----------------------|--------------------------|------------------------|------------------------|----------|----------------------------|
| EXPENSES & TRANSFERS:              |                        |                     |                      |                         |                          | <del>-</del>             |                       |                          |                        |                        |          |                            |
| Salaries:                          |                        |                     |                      |                         |                          |                          |                       |                          |                        |                        |          |                            |
| Regular Pay                        | 7,496,200              | 624,683             | 432,030              | 69.2%                   | 192,653                  | 8,590,200                | 715,850               | 497,123                  | 497,123                | 69.4%                  | 218,727  | 65,093                     |
| Overtime                           | · -                    | -                   | -                    | 0.0%                    | -                        | -                        | -                     | -                        | -                      | 0.0%                   | -        | -                          |
| All Other Salary Codes             |                        | -                   | 51,026               | 100.0%                  | (51,026)                 | 50,800                   | 4,233                 | 83,861                   | 83,861                 | 1981.0%                | (79,628) | 32,835                     |
| Total Salaries                     | 7,496,200              | 624,683             | 483,056              | 77.3%                   | 141,627                  | 8,641,000                | 720,083               | 580,984                  | 580,984                | 80.7%                  | 139,099  | 97,928                     |
| Fringes                            | 2,187,700              | 182,308             | 155,715              | 85.4%                   | 26,593                   | 2,519,800                | 209,983               | 184,943                  | 184,943                | 88.1%                  | 25,040   | 29,228                     |
| Other Expenses:                    |                        |                     |                      |                         |                          |                          |                       |                          |                        |                        |          |                            |
| Utilities                          | 900                    | 75                  | 70                   | 93.3%                   | 5                        | 1,400                    | 117                   | 60                       | 60                     | 51.4%                  | 57       | (10)                       |
| Professional & Purchased Services  | 74,700                 | 6,225               | (187)                | -3.0%                   | 6,412                    | 175,200                  | 14,600                | (187)                    | (187)                  | -1.3%                  | 14,787   | -                          |
| Travel, Tuition & Dues             | 37,800                 | 3,150               | ` 45                 | 1.4%                    | 3,105                    | 62,600                   | 5,217                 | 725                      | 725                    | 13.9%                  | 4,492    | 680                        |
| Communications                     | 80,000                 | 6,667               | 4,052                | 60.8%                   | 2,615                    | 117,300                  | 9,775                 | 3,639                    | 3,639                  | 37.2%                  | 6,136    | (413)                      |
| Repairs & Maintenance Services     | 2,600                  | 217                 | -                    | 0.0%                    | 217                      | -                        | -                     | -                        | -                      | 0.0%                   | -        | -                          |
| Internal Service Fees              | 354,900                | 29,575              | 29,573               | 100.0%                  | 2                        | 423,500                  | 35,292                | 35,292                   | 35,292                 | 100.0%                 | (0)      | 5,719                      |
| All Other Expenses                 | 524,500                | 43,708              | 30,240               | 69.2%                   | 13,468                   | 376,200                  | 31,350                | 24,795                   | 24,795                 | 79.1%                  | 6,555    | (5,445)                    |
| Total Other Expenses               | 1,075,400              | 89,617              | 63,793               | 71.2%                   | 25,824                   | 1,156,200                | 96,350                | 64,324                   | 64,324                 | 66.8%                  | 32,026   | 531_                       |
| Transfers to Other Funds & Units   |                        | -                   | -                    | 0.0%                    | -                        | -                        | -                     | -                        | -                      | 0.0%                   | -        |                            |
| TOTAL EXPENSES & TRANSFERS         | 10,759,300             | 896,608             | 702,564              | 78.4%                   | 194,044                  | 12,317,000               | 1,026,417             | 830,251                  | 830,251                | 80.9%                  | 196,166  | 127,687                    |
| REVENUES & TRANSFERS:              |                        |                     |                      |                         |                          |                          |                       |                          |                        |                        |          |                            |
| Charges, Commissions & Fees        |                        | -                   | -                    | 0.0%                    | -                        | -                        | -                     | -                        | -                      | 0.0%                   | -        |                            |
| Other Governments & Agencies:      |                        |                     |                      |                         |                          |                          |                       |                          |                        |                        |          |                            |
| Federal Direct                     | -                      | -                   | -                    | 0.0%                    | -                        | -                        | -                     | -                        | -                      | 0.0%                   | -        | -                          |
| Fed Through State Pass-Through     | -                      | -                   | -                    | 0.0%                    | -                        | -                        | -                     | -                        | -                      | 0.0%                   | -        | -                          |
| Fed Through Other Pass-Through     | -                      | -                   | -                    | 0.0%                    | -                        | -                        | -                     | -                        | -                      | 0.0%                   | -        | -                          |
| State Direct                       | -                      | -                   | -                    | 0.0%                    | -                        | -                        | -                     | -                        | -                      | 0.0%                   | -        | -                          |
| Other Government & Agencies        | <del>-</del>           | -                   | -                    | 0.0%                    | -                        | -                        | -                     | -                        | -                      | 0.0%                   | -        | <u>-</u>                   |
| Total Other Governments & Agencies |                        | -                   | -                    | 0.0%                    | -                        | -                        | -                     | -                        | -                      | 0.0%                   | -        | -                          |
| Other Revenue:                     |                        |                     |                      |                         |                          |                          |                       |                          |                        |                        |          |                            |
| Property Taxes                     | -                      | -                   | -                    | 0.0%                    | -                        | -                        | -                     | -                        | -                      | 0.0%                   | -        | -                          |
| Local Option Sales Tax             | -                      | -                   | -                    | 0.0%                    | -                        | -                        | -                     | -                        | -                      | 0.0%                   | -        | -                          |
| Other Tax, Licences & Permits      | -                      | -                   | -                    | 0.0%                    | -                        | -                        | -                     | -                        | -                      | 0.0%                   | -        | -                          |
| Fines, Forfeits & Penalties        | -                      | -                   | -                    | 0.0%                    | -                        | -                        | -                     | -                        | -                      | 0.0%                   | -        | -                          |
| Compensation from Property         | -                      | -                   | -                    | 0.0%                    | -                        | -                        | -                     | -                        | -                      | 0.0%                   | -        | -                          |
| Miscellaneous Revenue              |                        | -                   |                      | 0.0%                    |                          | -                        | <u>-</u>              | -                        | <u>-</u>               | 0.0%                   |          |                            |
| Total Other Revenue                |                        | -                   | -                    | 0.0%                    | -                        | -                        | -                     | -                        | -                      | 0.0%                   | -        | -                          |
| Transfers From Other Funds & Units |                        | -                   | -                    | 0.0%                    | -                        | -                        | -                     | -                        | -                      | 0.0%                   | -        |                            |
| TOTAL REVENUE & TRANSFERS          |                        |                     |                      | 0.0%                    | <u>-</u>                 |                          |                       | <u>-</u>                 |                        | 0.0%                   |          |                            |

#### Fire GSD General

| Groups                             | Prior Annual<br>Budget | Prior YTD<br>Budget | Prior YTD<br>Actuals | Prior YTD<br>Variance % | Prior YTD<br>Variance \$ | Current Annual<br>Budget | Current YTD<br>Budget | Current Month<br>Actuals | Current YTD<br>Actuals | Current YTD Variance % |           | FY22-FY21<br>Act. Variance |
|------------------------------------|------------------------|---------------------|----------------------|-------------------------|--------------------------|--------------------------|-----------------------|--------------------------|------------------------|------------------------|-----------|----------------------------|
| EXPENSES & TRANSFERS:              |                        | <u> </u>            |                      |                         |                          |                          | <b>*</b>              |                          |                        |                        | ·         |                            |
| Salaries:                          |                        |                     |                      |                         |                          |                          |                       |                          |                        |                        |           |                            |
| Regular Pay                        | 37,365,500             | 3,113,792           | 2,107,819            | 67.7%                   | 1,005,973                | 42,904,600               | 3,575,383             | 2,294,145                | 2,294,145              | 64.2%                  | 1,281,238 | 186,326                    |
| Overtime                           | 2,545,600              | 212,133             | 319,922              | 150.8%                  | (107,789)                | 3,361,600                | 280,133               | 260,664                  | 260,664                | 93.0%                  | 19,469    | (59,258)                   |
| All Other Salary Codes             | 415,100                | 34,592              | 944,784              | 2731.2%                 | (910,192)                | 795,400                  | 66,283                | 836,527                  | 836,527                | 1262.0%                | (770,244) | (108,257)                  |
| Total Salaries                     | 40,326,200             | 3,360,517           | 3,372,525            | 100.4%                  | (12,008)                 | 47,061,600               | 3,921,800             | 3,391,336                | 3,391,336              | 86.5%                  | 530,464   | 18,811                     |
| Fringes                            | 14,931,400             | 1,244,283           | 1,237,467            | 99.5%                   | 6,816                    | 16,493,900               | 1,374,492             | 1,299,211                | 1,299,211              | 94.5%                  | 75,281    | 61,744                     |
| Other Expenses:                    |                        |                     |                      |                         |                          |                          |                       |                          |                        |                        |           |                            |
| Utilities                          | 860,700                | 71,725              | 55,012               | 76.7%                   | 16,713                   | 617,300                  | 51,442                | 41,787                   | 41,787                 | 81.2%                  | 9,655     | (13,225)                   |
| Professional & Purchased Services  | 1,015,500              | 84,625              | 7,398                | 8.7%                    | 77,227                   | 1,084,900                | 90,408                | 9,243                    | 9,243                  | 10.2%                  | 81,165    | 1,845                      |
| Travel, Tuition & Dues             | 16,900                 | 1,408               | 9,380                | 666.0%                  | (7,972)                  | 96,000                   | 8,000                 | 2,831                    | 2,831                  | 35.4%                  | 5,169     | (6,549)                    |
| Communications                     | 489,400                | 40,783              | 41,237               | 101.1%                  | (454)                    | 614,400                  | 51,200                | 29,387                   | 29,387                 | 57.4%                  | 21,813    | (11,850)                   |
| Repairs & Maintenance Services     | 212,300                | 17,692              | 8,444                | 47.7%                   | 9,248                    | 212,300                  | 17,692                | 28,774                   | 28,774                 | 162.6%                 | (11,082)  | 20,330                     |
| Internal Service Fees              | 1,330,200              | 110,850             | 110,849              | 100.0%                  | <sup>′</sup> 1           | 1,445,400                | 120,450               | 120,450                  | 120,450                | 100.0%                 | -         | 9,601                      |
| All Other Expenses                 | 1,836,600              | 153,050             | 19,777               | 12.9%                   | 133,273                  | 2,560,100                | 213,342               | 731,314                  | 731,314                | 342.8%                 | (517,972) | 711,537                    |
| Total Other Expenses               | 5,761,600              | 480,133             | 252,097              | 52.5%                   | 228,036                  | 6,630,400                | 552,533               | 963,786                  | 963,786                | 174.4%                 | (411,253) | 711,689                    |
| Transfers to Other Funds & Units   |                        | -                   | -                    | 0.0%                    | -                        | -                        | -                     | -                        | -                      | 0.0%                   | -         |                            |
| TOTAL EXPENSES & TRANSFERS         | 61,019,200             | 5,084,933           | 4,862,089            | 95.6%                   | 222,844                  | 70,185,900               | 5,848,825             | 5,654,333                | 5,654,333              | 96.7%                  | 194,492   | 792,244                    |
| REVENUES & TRANSFERS:              |                        |                     |                      |                         |                          |                          |                       |                          |                        |                        |           |                            |
| Charges, Commissions & Fees        | 8,910,000              | 742,500             | -                    | 0.0%                    | 742,500                  | 9,050,000                | 754,167               | 73,749                   | 73,749                 | 9.8%                   | 680,418   | 73,749                     |
| Other Governments & Agencies:      |                        |                     |                      |                         |                          |                          |                       |                          |                        |                        |           |                            |
| Federal Direct                     | -                      | -                   | -                    | 0.0%                    | -                        | -                        | -                     | -                        | -                      | 0.0%                   | -         | -                          |
| Fed Through State Pass-Through     | 2,033,300              | 169,442             | -                    | 0.0%                    | 169,442                  | 3,078,300                | 256,525               | 191                      | 191                    | 0.1%                   | 256,334   | 191                        |
| Fed Through Other Pass-Through     | 7,800,000              | 650,000             | -                    | 0.0%                    | 650,000                  | 7,200,000                | 600,000               | 4,502                    | 4,502                  | 0.8%                   | 595,498   | 4,502                      |
| State Direct                       | 112,200                | 9,350               | -                    | 0.0%                    | 9,350                    | 232,200                  | 19,350                | -                        | -                      | 0.0%                   | 19,350    | -                          |
| Other Government & Agencies        |                        | _                   | -                    | 0.0%                    |                          | -                        |                       | -                        |                        | 0.0%                   |           |                            |
| Total Other Governments & Agencies | 9,945,500              | 828,792             | -                    | 0.0%                    | 828,792                  | 10,510,500               | 875,875               | 4,693                    | 4,693                  | 0.5%                   | 871,182   | 4,693                      |
| Other Revenue:                     |                        |                     |                      |                         |                          |                          |                       |                          |                        |                        |           |                            |
| Property Taxes                     | -                      | -                   | -                    | 0.0%                    | -                        | -                        | -                     | -                        | -                      | 0.0%                   | -         | -                          |
| Local Option Sales Tax             | -                      | -                   | -                    | 0.0%                    | -                        | -                        | -                     | -                        | -                      | 0.0%                   | -         | -                          |
| Other Tax, Licences & Permits      | -                      | -                   | -                    | 0.0%                    | -                        | -                        | -                     | -                        | -                      | 0.0%                   | -         | -                          |
| Fines, Forfeits & Penalties        | -                      | -                   | -                    | 0.0%                    | -                        | -                        | -                     | -                        | -                      | 0.0%                   | -         | -                          |
| Compensation from Property         | -                      | -                   | -                    | 0.0%                    | -                        | -                        | -                     | -                        | -                      | 0.0%                   | -         | -                          |
| Miscellaneous Revenue              |                        | -                   | -                    | 0.0%                    |                          | -                        | -                     | -                        | -                      | 0.0%                   | -         |                            |
| Total Other Revenue                |                        | -                   | -                    | 0.0%                    | -                        | -                        | -                     | -                        | -                      | 0.0%                   | -         |                            |
| Transfers From Other Funds & Units |                        | -                   | -                    | 0.0%                    | -                        | -                        | -                     | -                        | -                      | 0.0%                   | -         |                            |
| TOTAL REVENUE & TRANSFERS          | 18,855,500             | 1,571,292           |                      | 0.0%                    | 1,571,292                | 19,560,500               | 1,630,042             | 78,442                   | 78,442                 | 4.8%                   | 1,551,600 | 78,442                     |

#### Fire USD General

| Groups  | Prior Annual<br>Budget | Prior YTD<br>Budget | Prior YTD<br>Actuals | Prior YTD<br>Variance % | Prior YTD<br>Variance \$ | Current Annual<br>Budget | Current YTD<br>Budget | Current Month<br>Actuals | Current YTD Actuals | Current YTD Variance % |              | FY22-FY21<br>Act. Variance |
|---|------------------------|---------------------|----------------------|-------------------------|--------------------------|--------------------------|-----------------------|--------------------------|---------------------|------------------------|--------------|----------------------------|
| EXPENSES & TRANSFERS:                                   |                        |                     |                      |                         |                          |                          |                       |                          |                     |                        |              | _                          |
| Salaries:   |                        |                     |                      |                         |                          |                          |                       |                          |                     |                        |              |                            |
| Regular Pay   | 49,244,300             | 4,103,692           | 2,580,662            | 62.9%                   | 1,523,030                | 52,754,300               | 4,396,192             | 2,814,665                | 2,814,665           | 64.0%                  | 1,581,527    | 234,003                    |
| Overtime  | 949,200                | 79,100              | 250,128              | 316.2%                  | (171,028)                | 2,315,200                | 192,933               | 76,658                   | 76,658              | 39.7%                  | 116,275      | (173,470)                  |
| All Other Salary Codes                                  | 979,100                | 81,592              | 1,313,106            | 1609.4%                 | (1,231,514)              | 1,508,700                | 125,725               | 1,228,973                | 1,228,973           | 977.5%                 | (1,103,248)  | (84,133)                   |
| Total Salaries  | 51,172,600             | 4,264,383           | 4,143,896            | 97.2%                   | 120,487                  | 56,578,200               | 4,714,850             | 4,120,296                | 4,120,296           | 87.4%                  | 594,554      | (23,600)                   |
| Fringes   | 19,865,500             | 1,655,458           | 1,576,185            | 95.2%                   | 79,273                   | 20,102,900               | 1,675,242             | 1,668,906                | 1,668,906           | 99.6%                  | 6,336        | 92,721                     |
| Other Expenses:   |                        |                     |                      |                         |                          |                          |                       |                          |                     |                        |              |                            |
| Utilities   | -                      | -                   | -                    | 0.0%                    | -                        | -                        | -                     | -                        | -                   | 0.0%                   | -            | -                          |
| Professional & Purchased Services                       | -                      | -<br>167            | -                    | 0.0%                    | -<br>117                 | 15,000                   | 1,250                 | -                        | -                   | 0.0%                   | 1,250        | (20)                       |
| Travel, Tuition & Dues Communications                   | 2,000<br>57,900        | 167<br>4,825        | 50<br>3,512          | 30.0%<br>72.8%          | 117<br>1,313             | 11,100<br>87,900         | 925<br>7 325          | 30<br>3,430              | 30<br>3,430         | 3.2%<br>46.8%          | 895<br>3,895 | (20)                       |
| Repairs & Maintenance Services                          | 20,500                 | 4,825<br>1,708      | 3,312                | 0.0%                    | 1,313                    | 20,500                   | 7,325<br>1,708        | 3,430<br>252             | 3,430<br>252        | 46.8%<br>14.8%         | 1,456        | (82)<br>252                |
| Internal Service Fees                                   | 5,280,600              | 440,050             | -<br>440,050         | 100.0%                  | 1,700                    | 5,833,200                | 486,100               | 486,100                  | 486,100             | 100.0%                 | 1,450        | 46,050                     |
| All Other Expenses                                      | 1,027,800              | 85,650              | 19,637               | 22.9%                   | 66,013                   | 997,800                  | 83,150                | 46,498                   | 46,498              | 55.9%                  | 36,652       | 26,861                     |
| 7 til Other Experiees                                   | 1,027,000              | 00,000              | 10,001               | 22.070                  | 00,010                   | 007,000                  | 00,100                | 40,400                   | 40,400              | 00.070                 | 00,002       | 20,001                     |
| Total Other Expenses                                    | 6,388,800              | 532,400             | 463,249              | 87.0%                   | 69,151                   | 6,965,500                | 580,458               | 536,310                  | 536,310             | 92.4%                  | 44,148       | 73,061                     |
| Transfers to Other Funds & Units                        |                        | -                   | -                    | 0.0%                    | -                        | -                        | -                     | -                        | -                   | 0.0%                   | -            |                            |
| TOTAL EXPENSES & TRANSFERS                              | 77,426,900             | 6,452,242           | 6,183,330            | 95.8%                   | 268,912                  | 83,646,600               | 6,970,550             | 6,325,512                | 6,325,512           | 90.7%                  | 645,038      | 142,182                    |
| REVENUES & TRANSFERS:                                   |                        |                     |                      |                         |                          |                          |                       |                          |                     |                        |              |                            |
| Charges, Commissions & Fees                             | 1,391,300              | 115,942             | 3,857                | 3.3%                    | 112,085                  | 50,000                   | 4,167                 | 11,387                   | 11,387              | 273.3%                 | (7,220)      | 7,530                      |
| Other Governments & Agencies:                           |                        |                     |                      |                         |                          |                          |                       |                          |                     |                        |              |                            |
| Federal Direct  | _                      | _                   | _                    | 0.0%                    | _                        | _                        | _                     | _                        | _                   | 0.0%                   | _            | _                          |
| Fed Through State Pass-Through                          | _                      | _                   | _                    | 0.0%                    | _                        | -<br>-                   | _                     | _                        | _                   | 0.0%                   | _            | _                          |
| Fed Through Other Pass-Through                          | _                      | <u>-</u>            | _                    | 0.0%                    | <del>-</del>             | <u>-</u>                 | _                     | _                        | _                   | 0.0%                   | _            | -                          |
| State Direct  | 402,600                | 33,550              | _                    | 0.0%                    | 33,550                   | 522,600                  | 43,550                | _                        | _                   | 0.0%                   | 43,550       | _                          |
| Other Government & Agencies                             |                        | -                   | -                    | 0.0%                    | -                        | -                        | -                     | -                        | -                   | 0.0%                   | -            |                            |
| Total Other Governments & Agencies                      | 402,600                | 33,550              | -                    | 0.0%                    | 33,550                   | 522,600                  | 43,550                | -                        | -                   | 0.0%                   | 43,550       |                            |
|   |                        |                     |                      |                         |                          |                          |                       |                          |                     |                        |              |                            |
| Other Revenue:  |                        |                     |                      | 0.00/                   |                          |                          |                       |                          |                     | 0.007                  |              |                            |
| Property Taxes  | -                      | -                   | -                    | 0.0%                    | -                        | -                        | -                     | -                        | -                   | 0.0%                   | -            | -                          |
| Local Option Sales Tax<br>Other Tax, Licences & Permits | -                      | -                   | -                    | 0.0%<br>0.0%            | -                        | -                        | -                     | -                        | -                   | 0.0%<br>0.0%           | -            | -                          |
| Fines, Forfeits & Penalties                             | -                      | -                   | -                    | 0.0%                    | -                        | -                        | -                     | -                        | -                   | 0.0%                   | -            | -                          |
| Compensation from Property                              | <del>-</del>           | -<br>-              | <u>-</u>             | 0.0%                    | -<br>-                   | <del>-</del><br>-        | <del>-</del><br>-     | <u>-</u>                 | <b>-</b>            | 0.0%                   | <del>-</del> | <del>-</del>               |
| Miscellaneous Revenue                                   | -                      | -                   | -                    | 0.0%                    | -                        | -                        | -<br>-                | -                        | -<br>-              | 0.0%                   | -            | -<br>-                     |
| Total Other Revenue                                     |                        | _                   | -                    | 0.0%                    | _                        | _                        | _                     | _                        | _                   | 0.0%                   | -            | _                          |
| Transfers From Other Funds & Units                      |                        |                     | _                    | 0.0%                    | _                        | _                        |                       | _                        |                     | 0.0%                   |              |                            |
|   |                        | <u> </u>            |                      |                         |                          | -                        | <u> </u>              | <u> </u>                 |                     |                        |              |                            |
| TOTAL REVENUE & TRANSFERS                               | 1,793,900              | 149,492             | 3,857                | 2.6%                    | <b>145,635</b>           | 572,600                  | 47,717                | 11,387                   | 11,387              | 23.9%                  | 36,330       | 7,530                      |

#### General Services GSD General

| Groups                             | Prior Annual<br>Budget | Prior YTD<br>Budget | Prior YTD<br>Actuals | Prior YTD<br>Variance % | Prior YTD<br>Variance \$ | Current Annual<br>Budget | Current YTD<br>Budget | Current Month<br>Actuals | Current YTD<br>Actuals | Current YTD Variance % |           | FY22-FY21<br>Act. Variance |
|------------------------------------|------------------------|---------------------|----------------------|-------------------------|--------------------------|--------------------------|-----------------------|--------------------------|------------------------|------------------------|-----------|----------------------------|
| EXPENSES & TRANSFERS:              | Duaget                 | Budget              | Aotuuis              | variance //             | Variation y              | Daaget                   | Buaget                | Aotuuis                  | Actuals                | Variation 70           | ναπαπου ψ | Act. Variance              |
| Salaries:                          |                        |                     |                      |                         |                          |                          |                       |                          |                        |                        |           |                            |
| Regular Pay                        | 3,221,000              | 268,417             | 187,869              | 70.0%                   | 80,548                   | 3,799,000                | 316,583               | 191,807                  | 191,807                | 60.6%                  | 124,776   | 3,938                      |
| Overtime                           | 5,000                  | 417                 | -                    | 0.0%                    | 417                      | 5,000                    | 417                   | -                        | -                      | 0.0%                   | 417       | -                          |
| All Other Salary Codes             | 159,500                | 13,292              | 27,651               | 208.0%                  | (14,359)                 | 192,100                  | 16,008                | 31,917                   | 31,917                 | 199.4%                 | (15,909)  | 4,266                      |
| Total Salaries                     | 3,385,500              | 282,125             | 215,520              | 76.4%                   | 66,605                   | 3,996,100                | 333,008               | 223,724                  | 223,724                | 67.2%                  | 109,284   | 8,204                      |
| Fringes                            | 1,153,300              | 96,108              | 77,403               | 80.5%                   | 18,705                   | 1,301,000                | 108,417               | 84,045                   | 84,045                 | 77.5%                  | 24,372    | 6,642                      |
| Other Expenses:                    |                        |                     |                      |                         |                          |                          |                       |                          |                        |                        |           |                            |
| Utilities                          | 8,921,500              | 743,458             | 776,446              | 104.4%                  | (32,988)                 | 8,247,800                | 687,317               | 616,843                  | 616,843                | 89.7%                  | 70,474    | (159,603)                  |
| Professional & Purchased Services  | 5,788,500              | 482,375             | 302,276              | 62.7%                   | 180,099                  | 5,405,300                | 450,442               | 300,566                  | 300,566                | 66.7%                  | 149,876   | (1,710)                    |
| Travel, Tuition & Dues             | 40,000                 | 3,333               | 5,390                | 161.7%                  | (2,057)                  | 40,000                   | 3,333                 | 7,140                    | 7,140                  | 214.2%                 | (3,807)   | 1,750                      |
| Communications                     | 935,600                | 77,967              | 138,550              | 177.7%                  | (60,583)                 | 935,600                  | 77,967                | 115,253                  | 115,253                | 147.8%                 | (37,286)  |                            |
| Repairs & Maintenance Services     | 4,305,100              | 358,758             | 7,182                | 2.0%                    | 351,576                  | 4,719,700                | 393,308               | 77,458                   | 77,458                 | 19.7%                  | 315,850   | 70,276                     |
| Internal Service Fees              | 507,800                | 42,317              | 41,939               | 99.1%                   | 378                      | 631,700                  | 52,642                | 52,267                   | 52,267                 | 99.3%                  | 375       | 10,328                     |
| All Other Expenses                 | 875,700                | 72,975              | 71,224               | 97.6%                   | 1,751                    | 888,700                  | 74,058                | 46,558                   | 46,558                 | 62.9%                  | 27,500    | (24,666)                   |
| Total Other Expenses               | 21,374,200             | 1,781,183           | 1,343,007            | 75.4%                   | 438,176                  | 20,868,800               | 1,739,067             | 1,216,085                | 1,216,085              | 69.9%                  | 522,982   | (126,922)                  |
| Transfers to Other Funds & Units   |                        | -                   | -                    | 0.0%                    | -                        | -                        | -                     | -                        | -                      | 0.0%                   | -         |                            |
| TOTAL EXPENSES & TRANSFERS         | 25,913,000             | 2,159,417           | 1,635,930            | 75.8%                   | 523,487                  | 26,165,900               | 2,180,492             | 1,523,854                | 1,523,854              | 69.9%                  | 656,638   | (112,076)                  |
|                                    |                        |                     |                      |                         |                          |                          |                       |                          |                        |                        |           |                            |
| REVENUES & TRANSFERS:              |                        |                     |                      |                         |                          |                          |                       |                          |                        |                        |           |                            |
| Charges, Commissions & Fees        | 1,013,300              | 84,442              | 30,900               | 36.6%                   | 53,542                   | 1,123,100                | 93,592                | 30,624                   | 30,624                 | 32.7%                  | 62,968    | (276)                      |
| Other Governments & Agencies:      |                        |                     |                      |                         |                          |                          |                       |                          |                        |                        |           |                            |
| Federal Direct                     | -                      | -                   | -                    | 0.0%                    | -                        | -                        | -                     | -                        | -                      | 0.0%                   | -         | -                          |
| Fed Through State Pass-Through     | -                      | -                   | -                    | 0.0%                    | -                        | -                        | -                     | -                        | -                      | 0.0%                   | -         | -                          |
| Fed Through Other Pass-Through     | -                      | -                   | -                    | 0.0%                    | -                        | -                        | -                     | -                        | -                      | 0.0%                   | -         | -                          |
| State Direct                       | -                      | -                   | -                    | 0.0%                    | -                        | -                        | -                     | -                        | -                      | 0.0%                   | -         | -                          |
| Other Government & Agencies        |                        | -                   | -                    | 0.0%                    | -                        |                          |                       |                          | -                      | 0.0%                   | -         |                            |
| Total Other Governments & Agencies |                        | -                   | -                    | 0.0%                    | -                        | -                        | -                     | -                        | -                      | 0.0%                   | -         |                            |
| Other Revenue:                     |                        |                     |                      |                         |                          |                          |                       |                          |                        |                        |           |                            |
| Property Taxes                     | -                      | _                   | -                    | 0.0%                    | -                        | -                        | -                     | _                        | -                      | 0.0%                   | -         | -                          |
| Local Option Sales Tax             | _                      | _                   | -                    | 0.0%                    | -                        | _                        | -                     | -                        | -                      | 0.0%                   | -         | -                          |
| Other Tax, Licences & Permits      | -                      | -                   | -                    | 0.0%                    | -                        | -                        | -                     | -                        | -                      | 0.0%                   | -         | -                          |
| Fines, Forfeits & Penalties        | -                      | -                   | -                    | 0.0%                    | -                        | -                        | -                     | -                        | -                      | 0.0%                   | -         | -                          |
| Compensation from Property         | -                      | -                   | -                    | 0.0%                    | -                        | -                        | -                     | -                        | -                      | 0.0%                   | -         | -                          |
| Miscellaneous Revenue              |                        | -                   | -                    | 0.0%                    | -                        |                          | -                     | -                        | -                      | 0.0%                   | -         |                            |
| Total Other Revenue                |                        | -                   | -                    | 0.0%                    | -                        | -                        | -                     | -                        | -                      | 0.0%                   | -         | -                          |
| Transfers From Other Funds & Units |                        | -                   | -                    | 0.0%                    | -                        | -                        | -                     | -                        | -                      | 0.0%                   | -         |                            |
| TOTAL REVENUE & TRANSFERS          | 1,013,300              | 84,442              | 30,900               | 36.6%                   | 53,542                   | 1,123,100                | 93,592                | 30,624                   | 30,624                 | 32.7%                  | 62,968    | (276)                      |
|                                    |                        |                     |                      |                         | 20                       |                          |                       |                          |                        |                        |           |                            |

#### General Sessions Court GSD General

| Groups                             | Prior Annual<br>Budget | Prior YTD<br>Budget | Prior YTD<br>Actuals | Prior YTD<br>Variance % | Prior YTD<br>Variance \$ | Current Annual<br>Budget | Current YTD<br>Budget | Current Month<br>Actuals | Current YTD<br>Actuals | Current YTD Variance % |         | FY22-FY21<br>Act. Variance |
|------------------------------------|------------------------|---------------------|----------------------|-------------------------|--------------------------|--------------------------|-----------------------|--------------------------|------------------------|------------------------|---------|----------------------------|
| EXPENSES & TRANSFERS:              |                        |                     |                      |                         |                          |                          |                       |                          |                        |                        |         |                            |
| Salaries:                          |                        |                     |                      |                         |                          |                          |                       |                          |                        |                        |         |                            |
| Regular Pay                        | 8,805,100              | 733,758             | 645,386              | 88.0%                   | 88,372                   | 9,274,900                | 772,908               | 667,195                  | 667,195                | 86.3%                  | 105,713 | 21,809                     |
| Overtime                           | 600                    | 50                  | -                    | 0.0%                    | 50                       | 600                      | 50                    | -                        | -                      | 0.0%                   | 50      | -                          |
| All Other Salary Codes             | 95,300                 | 7,942               | -                    | 0.0%                    | 7,942                    | 143,700                  | 11,975                | 7,150                    | 7,150                  | 59.7%                  | 4,825   | 7,150                      |
| Total Salaries                     | 8,901,000              | 741,750             | 645,386              | 87.0%                   | 96,364                   | 9,419,200                | 784,933               | 674,345                  | 674,345                | 85.9%                  | 110,588 | 28,959                     |
| Fringes                            | 2,898,300              | 241,525             | 219,719              | 91.0%                   | 21,806                   | 3,013,300                | 251,108               | 239,808                  | 239,808                | 95.5%                  | 11,300  | 20,089                     |
| Other Expenses:                    |                        |                     |                      |                         |                          |                          |                       |                          |                        |                        |         |                            |
| Utilities                          | 1,600                  | 133                 | 229                  | 171.8%                  | (96)                     | 1,600                    | 133                   | 229                      | 229                    | 171.8%                 | (96)    | -                          |
| Professional & Purchased Services  | 111,000                | 9,250               | -                    | 0.0%                    | 9,250                    | 133,000                  | 11,083                | 1,450                    | 1,450                  | 13.1%                  | 9,633   | 1,450                      |
| Travel, Tuition & Dues             | 11,800                 | 983                 | (1,449)              | -147.4%                 | 2,432                    | 33,400                   | 2,783                 | 1,336                    | 1,336                  | 48.0%                  | 1,447   | 2,785                      |
| Communications                     | 67,100                 | 5,592               | 5,066                | 90.6%                   | 526                      | 67,100                   | 5,592                 | 4,332                    | 4,332                  | 77.5%                  | 1,260   | (734)                      |
| Repairs & Maintenance Services     | 2,000                  | 167                 | -                    | 0.0%                    | 167                      | 54,300                   | 4,525                 | -                        | -                      | 0.0%                   | 4,525   | -                          |
| Internal Service Fees              | 210,100                | 17,508              | 17,507               | 100.0%                  | 1                        | 244,300                  | 20,358                | 20,358                   | 20,358                 | 100.0%                 | 0       | 2,851                      |
| All Other Expenses                 | 299,900                | 24,992              | 1,034                | 4.1%                    | 23,958                   | 372,900                  | 31,075                | 7,376                    | 7,376                  | 23.7%                  | 23,699  | 6,342                      |
| Total Other Expenses               | 703,500                | 58,625              | 22,387               | 38.2%                   | 36,238                   | 906,600                  | 75,550                | 35,081                   | 35,081                 | 46.4%                  | 40,469  | 12,694                     |
| Transfers to Other Funds & Units   |                        | -                   | -                    | 0.0%                    | -                        | -                        | -                     | -                        | -                      | 0.0%                   | -       |                            |
| TOTAL EXPENSES & TRANSFERS         | 12,502,800             | 1,041,900           | 887,492              | 85.2%                   | 154,408                  | 13,339,100               | 1,111,592             | 949,234                  | 949,234                | 85.4%                  | 162,358 | 61,742                     |
| REVENUES & TRANSFERS:              |                        |                     |                      |                         |                          |                          |                       |                          |                        |                        |         |                            |
| Charges, Commissions & Fees        |                        | -                   | -                    | 0.0%                    | -                        | -                        | -                     | -                        | -                      | 0.0%                   | -       |                            |
| Other Governments & Agencies:      |                        |                     |                      |                         |                          |                          |                       |                          |                        |                        |         |                            |
| Federal Direct                     | -                      | -                   | -                    | 0.0%                    | -                        | -                        | -                     | -                        | -                      | 0.0%                   | -       | -                          |
| Fed Through State Pass-Through     | -                      | -                   | -                    | 0.0%                    | -                        | -                        | -                     | -                        | -                      | 0.0%                   | -       | -                          |
| Fed Through Other Pass-Through     | -                      | -                   | -                    | 0.0%                    | -                        | -                        | -                     | -                        | -                      | 0.0%                   | -       | -                          |
| State Direct                       | -                      | -                   | -                    | 0.0%                    | -                        | -                        | -                     | -                        | -                      | 0.0%                   | -       | -                          |
| Other Government & Agencies        |                        | -                   |                      | 0.0%                    | -                        | -                        | -                     | -                        | -                      | 0.0%                   | -       | <del>-</del>               |
| Total Other Governments & Agencies |                        | -                   | -                    | 0.0%                    | -                        | -                        | -                     | -                        | -                      | 0.0%                   | -       |                            |
| Other Revenue:                     |                        |                     |                      |                         |                          |                          |                       |                          |                        |                        |         |                            |
| Property Taxes                     | -                      | _                   | _                    | 0.0%                    | _                        | _                        | _                     | _                        | _                      | 0.0%                   | _       | -                          |
| Local Option Sales Tax             | -                      | _                   | -                    | 0.0%                    | -                        | -                        | -                     | -                        | _                      | 0.0%                   | -       | -                          |
| Other Tax, Licences & Permits      | -                      | -                   | -                    | 0.0%                    | -                        | -                        | -                     | -                        | -                      | 0.0%                   | -       | -                          |
| Fines, Forfeits & Penalties        | 1,282,000              | 106,833             | 39,961               | 37.4%                   | 66,872                   | 931,000                  | 77,583                | 58,199                   | 58,199                 | 75.0%                  | 19,384  | 18,238                     |
| Compensation from Property         | -                      | -                   | -                    | 0.0%                    | -                        | -                        | -                     | -                        | -                      | 0.0%                   | -       | -                          |
| Miscellaneous Revenue              |                        | -                   | (24)                 | 100.0%                  | 24                       | -                        | -                     | (1)                      | (1)                    | 100.0%                 | 1       | 23                         |
| Total Other Revenue                | 1,282,000              | 106,833             | 39,937               | 37.4%                   | 66,896                   | 931,000                  | 77,583                | 58,198                   | 58,198                 | 75.0%                  | 19,385  | 18,261                     |
| Transfers From Other Funds & Units |                        | -                   | -                    | 0.0%                    | -                        | -                        | -                     | -                        | -                      | 0.0%                   | -       |                            |
| TOTAL REVENUE & TRANSFERS          | 1,282,000              | 106,833             | 39,937               | 37.4%                   | 66,896                   | 931,000                  | 77,583                | 58,198                   | 58,198                 | 75.0%                  | 19,385  | 18,261                     |

#### Health GSD General

| Groups                             | Prior Annual<br>Budget | Prior YTD<br>Budget | Prior YTD<br>Actuals | Prior YTD<br>Variance % | Prior YTD<br>Variance \$ | Current Annual<br>Budget                        | Current YTD<br>Budget | Current Month<br>Actuals | Current YTD<br>Actuals | Current YTD Variance % |          | FY22-FY21<br>Act. Variance |
|------------------------------------|------------------------|---------------------|----------------------|-------------------------|--------------------------|---|-----------------------|--------------------------|------------------------|------------------------|----------|----------------------------|
| EXPENSES & TRANSFERS:              |                        |                     |                      |                         |                          |   |                       |                          |                        |                        |          |                            |
| Salaries:                          |                        |                     |                      |                         |                          |   |                       |                          |                        |                        |          |                            |
| Regular Pay                        | 12,124,000             | 1,010,333           | 820,372              | 81.2%                   | 189,961                  | 13,101,300                                      | 1,091,775             | 763,371                  | 763,371                | 69.9%                  | 328,404  | (57,001)                   |
| Overtime                           | 79,100                 | 6,592               | 9,153                | 138.9%                  | (2,561)                  | 74,200  | 6,183                 | 11,006                   | 11,006                 | 178.0%                 | (4,823)  | 1,853                      |
| All Other Salary Codes             | 1,716,600              | 143,050             | 164,038              | 114.7%                  | (20,988)                 | 1,836,700                                       | 153,058               | 189,186                  | 189,186                | 123.6%                 | (36,128) | 25,148                     |
| Total Salaries                     | 13,919,700             | 1,159,975           | 993,563              | 85.7%                   | 166,412                  | 15,012,200                                      | 1,251,017             | 963,563                  | 963,563                | 77.0%                  | 287,454  | (30,000)                   |
| Fringes                            | 4,706,700              | 392,225             | 363,860              | 92.8%                   | 28,365                   | 5,040,800                                       | 420,067               | 369,450                  | 369,450                | 88.0%                  | 50,617   | 5,590                      |
| Other Expenses:                    |                        |                     |                      |                         |                          |   |                       |                          |                        |                        |          |                            |
| Utilities                          | 205,600                | 17,133              | 4,582                | 26.7%                   | 12,551                   | 205,300   | 17,108                | 5,914                    | 5,914                  | 34.6%                  | 11,194   | 1,332                      |
| Professional & Purchased Services  | 1,453,200              | 121,100             | 148,660              | 122.8%                  | (27,560)                 | 3,756,700                                       | 313,058               | 26,839                   | 26,839                 | 8.6%                   | 286,219  | (121,821)                  |
| Travel, Tuition & Dues             | 112,900                | 9,408               | 5,113                | 54.3%                   | 4,295                    | 112,500   | 9,375                 | 4,769                    | 4,769                  | 50.9%                  | 4,606    | (344)                      |
| Communications                     | 323,200                | 26,933              | 27,696               | 102.8%                  | (763)                    | 331,500   | 27,625                | 26,969                   | 26,969                 | 97.6%                  | 656      | (727)                      |
| Repairs & Maintenance Services     | 166,300                | 13,858              | (51,540)             | -371.9%                 | 65,398                   | 121,900   | 10,158                | 779                      | 779                    | 7.7%                   | 9,379    | 52,319                     |
| Internal Service Fees              | 1,529,900              | 127,492             | 127,483              | 100.0%                  | 9                        | 2,002,800                                       | 166,900               | 166,892                  | 166,892                | 100.0%                 | 8        | 39,409                     |
| All Other Expenses                 | 1,559,200              | 129,933             | 21,420               | 16.5%                   | 108,513                  | 1,618,500                                       | 134,875               | 34,904                   | 34,904                 | 25.9%                  | 99,971   | 13,484                     |
| Total Other Expenses               | 5,350,300              | 445,858             | 283,414              | 63.6%                   | 162,444                  | 8,149,200                                       | 679,100               | 267,066                  | 267,066                | 39.3%                  | 412,034  | (16,348)                   |
| Transfers to Other Funds & Units   |                        |                     |                      | 0.0%                    |                          |   |                       | -                        |                        | 0.0%                   |          |                            |
| TOTAL EXPENSES & TRANSFERS         | 23,976,700             | 1,998,058           | 1,640,837            | 82.1%                   | 357,221                  | 28,202,200                                      | 2,350,183             | 1,600,079                | 1,600,079              | 68.1%                  | 750,104  | (40,758)                   |
| REVENUES & TRANSFERS:              |                        |                     |                      |                         |                          |   |                       |                          |                        |                        |          |                            |
| REVENUES & IRANSFERS:              |                        |                     |                      |                         |                          |   |                       |                          |                        |                        |          |                            |
| Charges, Commissions & Fees        | 4,635,000              | 386,250             | 338,804              | 87.7%                   | 47,446                   | 4,621,000                                       | 385,083               | 250,198                  | 250,198                | 65.0%                  | 134,885  | (88,606)                   |
| Other Governments & Agencies:      |                        |                     |                      |                         |                          |   |                       |                          |                        |                        |          |                            |
| Federal Direct                     | 3,000                  | 250                 | _                    | 0.0%                    | 250                      | 3,000   | 250                   | -                        | _                      | 0.0%                   | 250      | _                          |
| Fed Through State Pass-Through     | ,<br>-                 | -                   | -                    | 0.0%                    | -                        | -   | -                     | -                        | -                      | 0.0%                   | -        | -                          |
| Fed Through Other Pass-Through     | -                      | _                   | -                    | 0.0%                    | _                        | -   | -                     | -                        | _                      | 0.0%                   | -        | _                          |
| State Direct                       | 798,000                | 66,500              | 18,878               | 28.4%                   | 47,622                   | 773,000   | 64,417                | 19,179                   | 19,179                 | 29.8%                  | 45,238   | 301                        |
| Other Government & Agencies        |                        |                     | -                    | 0.0%                    | <u>-</u>                 | <u>, -                                     </u> | <u> </u>              | <u> </u>                 | -                      | 0.0%                   | -        | <u>-</u>                   |
| Total Other Governments & Agencies | 801,000                | 66,750              | 18,878               | 28.3%                   | 47,872                   | 776,000   | 64,667                | 19,179                   | 19,179                 | 29.7%                  | 45,488   | 301_                       |
| Other Revenue:                     |                        |                     |                      |                         |                          |   |                       |                          |                        |                        |          |                            |
| Property Taxes                     | _                      | <del>-</del>        | _                    | 0.0%                    | <del>-</del>             | _   | _                     | _                        | _                      | 0.0%                   | _        | <u>-</u>                   |
| Local Option Sales Tax             | _                      | _                   | _                    | 0.0%                    | _                        | _   | _                     | _                        | _                      | 0.0%                   | _        | _                          |
| Other Tax, Licences & Permits      | 690,800                | 57,567              | 19,033               | 33.1%                   | 38,534                   | 573,800   | 47,817                | 88,819                   | 88,819                 | 185.7%                 | (41,002) | 69,786                     |
| Fines, Forfeits & Penalties        | 4,500                  | 375                 | 340                  | 90.7%                   | 35                       | 4,500   | 375                   | 250                      | 250                    | 66.7%                  | 125      | (90)                       |
| Compensation from Property         | -,500                  | -                   | -                    | 0.0%                    | -                        | -,500   | -                     | 200                      | -                      | 0.0%                   | -        | (50)                       |
| Miscellaneous Revenue              |                        | -                   | 1,810                | 100.0%                  | (1,810)                  | <u>-</u>  | <u>-</u>              | (50)                     | (50)                   |                        | 50       | (1,860)                    |
| Total Other Revenue                | 695,300                | 57,942              | 21,183               | 36.6%                   | 36,759                   | 578,300   | 48,192                | 89,019                   | 89,019                 | 184.7%                 | (40,827) | 67,836                     |
| Transfers From Other Funds & Units |                        | -                   | -                    | 0.0%                    | -                        | -   | -                     | -                        | -                      | 0.0%                   | -        |                            |
| TOTAL REVENUE & TRANSFERS          | 6,131,300              | 510,942             | 378,865              | 74.2%                   | 132,077                  | 5,975,300                                       | 497,942               | 358,396                  | 358,396                | 72.0%                  | 139,546  | (20,469)                   |
| - 2                                |                        |                     |                      | / <b>v</b>              | 22                       |   | <del></del>           |                          |                        | / V                    |          | ,                          |

### Historical Commission GSD General

| Groups                             | Prior Annual<br>Budget | Prior YTD<br>Budget | Prior YTD<br>Actuals | Prior YTD<br>Variance % | Prior YTD<br>Variance \$ | Current Annual<br>Budget | Current YTD<br>Budget | Current Month<br>Actuals | Current YTD<br>Actuals | Current YTD<br>Variance % |         | FY22-FY21<br>Act. Variance |
|------------------------------------|------------------------|---------------------|----------------------|-------------------------|--------------------------|--------------------------|-----------------------|--------------------------|------------------------|---------------------------|---------|----------------------------|
| EXPENSES & TRANSFERS:              |                        | <u> </u>            |                      |                         | ·                        | <u> </u>                 | <u> </u>              |                          |                        |                           | ·       |                            |
| Salaries:                          |                        |                     |                      |                         |                          |                          |                       |                          |                        |                           |         |                            |
| Regular Pay                        | 723,400                | 60,283              | 53,009               | 87.9%                   | 7,274                    | 820,800                  | 68,400                | 56,371                   | 56,371                 | 82.4%                     |         | 3,362                      |
| Overtime<br>All Other Salary Codes | -<br>61,500            | -<br>5,125          | -<br>7,079           | 0.0%<br>138.1%          | -<br>(1,954)             | 70,300                   | -<br>5,858            | 9,090                    | 9,090                  | 0.0%<br>155.2%            | (3,232) | -<br>2,011                 |
| All Other Galary Codes             | 01,300                 | 5,125               | 1,019                | 130.170                 | (1,304)                  | 70,300                   | 3,030                 | 9,090                    | 9,090                  | 155.2 /0                  | (3,232) | 2,011                      |
| Total Salaries                     | 784,900                | 65,408              | 60,088               | 91.9%                   | 5,320                    | 891,100                  | 74,258                | 65,461                   | 65,461                 | 88.2%                     | 8,797   | 5,373                      |
| Fringes                            | 274,600                | 22,883              | 24,538               | 107.2%                  | (1,655)                  | 320,900                  | 26,742                | 22,571                   | 22,571                 | 84.4%                     | 4,171   | (1,967)                    |
| Other Expenses:                    |                        |                     |                      |                         |                          |                          |                       |                          |                        |                           |         |                            |
| Utilities                          | 6,800                  | 567                 | 555                  | 97.9%                   | 12                       | 6,800                    | 567                   | 598                      | 598                    | 105.5%                    | (31)    | 43                         |
| Professional & Purchased Services  | 800                    | 67                  | 60                   | 90.0%                   | 7                        | 3,800                    | 317                   | 61                       | 61                     | 19.3%                     | 256     | 1                          |
| Travel, Tuition & Dues             | 6,300                  | 525                 | 386                  | 73.5%                   | 139                      | 6,900                    | 575                   | 281                      | 281                    | 48.9%                     | 294     | (105)                      |
| Communications                     | 12,100                 | 1,008               | 647                  | 64.2%                   | 361                      | 22,100                   | 1,842                 | 451                      | 451                    | 24.5%                     | 1,391   | (196)                      |
| Repairs & Maintenance Services     |                        | -                   | <u>-</u>             | 0.0%                    | -                        | -                        | -                     | -                        | <u>-</u>               | 0.0%                      | -       | -                          |
| Internal Service Fees              | 53,200                 | 4,433               | 4,432                | 100.0%                  | 1                        | 63,600                   | 5,300                 | 5,300                    | 5,300                  | 100.0%                    |         | 868                        |
| All Other Expenses                 | 22,900                 | 1,908               | (7,028)              | -368.3%                 | 8,936                    | 33,900                   | 2,825                 | (9,589)                  | (9,589)                | -339.4%                   | 12,414  | (2,561)                    |
| Total Other Expenses               | 102,100                | 8,508               | (948)                | -11.1%                  | 9,456                    | 137,100                  | 11,425                | (2,898)                  | (2,898)                | -25.4%                    | 14,323  | (1,950)                    |
| Transfers to Other Funds & Units   |                        | -                   | -                    | 0.0%                    | -                        | -                        | -                     | -                        | -                      | 0.0%                      | -       |                            |
| TOTAL EXPENSES & TRANSFERS         | 1,161,600              | 96,800              | 83,678               | 86.4%                   | 13,122                   | 1,349,100                | 112,425               | 85,134                   | 85,134                 | 75.7%                     | 27,291  | 1,456                      |
| REVENUES & TRANSFERS:              |                        |                     |                      |                         |                          |                          |                       |                          |                        |                           |         |                            |
| Charges, Commissions & Fees        |                        | -                   | -                    | 0.0%                    | -                        | -                        | -                     | -                        | -                      | 0.0%                      | -       |                            |
| Other Governments & Agencies:      |                        |                     |                      |                         |                          |                          |                       |                          |                        |                           |         |                            |
| Federal Direct                     | _                      | _                   | _                    | 0.0%                    | _                        | _                        | _                     | _                        | _                      | 0.0%                      | _       | _                          |
| Fed Through State Pass-Through     | -                      | _                   | -                    | 0.0%                    | -                        | -                        | -                     | -                        | -                      | 0.0%                      | -       | -                          |
| Fed Through Other Pass-Through     | -                      | _                   | -                    | 0.0%                    | -                        | -                        | -                     | -                        | -                      | 0.0%                      | -       | -                          |
| State Direct                       | -                      | -                   | -                    | 0.0%                    | -                        | -                        | -                     | -                        | -                      | 0.0%                      | -       | -                          |
| Other Government & Agencies        |                        | -                   | -                    | 0.0%                    | -                        | -                        | -                     | -                        |                        | 0.0%                      | -       |                            |
| Total Other Governments & Agencies |                        | -                   | -                    | 0.0%                    | -                        | -                        | -                     | -                        | -                      | 0.0%                      | -       |                            |
| Other Revenue:                     |                        |                     |                      |                         |                          |                          |                       |                          |                        |                           |         |                            |
| Property Taxes                     | _                      | _                   | _                    | 0.0%                    | _                        | _                        | _                     | _                        | _                      | 0.0%                      | _       | _                          |
| Local Option Sales Tax             | -                      | _                   | _                    | 0.0%                    | _                        | -                        | _                     | _                        | -                      | 0.0%                      |         | _                          |
| Other Tax, Licences & Permits      | -                      | _                   | -                    | 0.0%                    | -                        | -                        | -                     | -                        | -                      | 0.0%                      | -       | -                          |
| Fines, Forfeits & Penalties        | -                      | _                   | -                    | 0.0%                    | -                        | -                        | -                     | -                        | -                      | 0.0%                      | -       | -                          |
| Compensation from Property         | -                      | -                   | -                    | 0.0%                    | -                        | _                        | -                     | -                        | -                      | 0.0%                      |         | -                          |
| Miscellaneous Revenue              | _                      | -                   | -                    | 0.0%                    | -                        | -                        | -                     | -                        | -                      | 0.0%                      | -       | -                          |
| Total Other Revenue                |                        | -                   | -                    | 0.0%                    | -                        | -                        | -                     | -                        | -                      | 0.0%                      | -       |                            |
| Transfers From Other Funds & Units |                        | -                   | -                    | 0.0%                    | -                        | -                        | -                     | -                        | -                      | 0.0%                      | -       |                            |
| TOTAL REVENUE & TRANSFERS          |                        | _                   |                      | 0.0%                    |                          |                          |                       |                          |                        | 0.0%                      |         |                            |

### Human Relations Commission GSD General

| Groups                             | Prior Annual<br>Budget | Prior YTD<br>Budget | Prior YTD<br>Actuals | Prior YTD<br>Variance % | Prior YTD<br>Variance \$ | Current Annual<br>Budget | Current YTD<br>Budget | Current Month<br>Actuals | Current YTD<br>Actuals | Current YTD<br>Variance % |       | FY22-FY21<br>Act. Variance |
|------------------------------------|------------------------|---------------------|----------------------|-------------------------|--------------------------|--------------------------|-----------------------|--------------------------|------------------------|---------------------------|-------|----------------------------|
| EXPENSES & TRANSFERS:              |                        |                     |                      |                         |                          |                          |                       |                          |                        |                           | ·     |                            |
| Salaries:                          |                        |                     |                      |                         |                          |                          |                       |                          |                        |                           |       |                            |
| Regular Pay                        | 302,100                | 25,175              | 22,133               | 87.9%                   | 3,042                    | 319,700                  | 26,642                | 22,993                   | 22,993                 | 86.3%                     | 3,649 | 860                        |
| Overtime                           | -                      | -                   | · <del>-</del>       | 0.0%                    | -                        | -                        | -                     | -                        | -                      | 0.0%                      | -     | -                          |
| All Other Salary Codes             |                        | -                   | -                    | 0.0%                    | -                        | -                        | -                     | 339                      | 339                    | 100.0%                    | (339) | 339                        |
| Total Salaries                     | 302,100                | 25,175              | 22,133               | 87.9%                   | 3,042                    | 319,700                  | 26,642                | 23,332                   | 23,332                 | 87.6%                     | 3,310 | 1,199                      |
| Fringes                            | 85,900                 | 7,158               | 6,721                | 93.9%                   | 437                      | 89,500                   | 7,458                 | 7,273                    | 7,273                  | 97.5%                     | 185   | 552                        |
| Other Expenses:                    |                        |                     |                      |                         |                          |                          |                       |                          |                        |                           |       |                            |
| Utilities                          | -                      | _                   | _                    | 0.0%                    | -                        | _                        | -                     | -                        | -                      | 0.0%                      | -     | -                          |
| Professional & Purchased Services  | 29,400                 | 2,450               | (1,554)              |                         | 4,004                    | 49,400                   | 4,117                 | 1,082                    | 1,082                  | 26.3%                     | 3,035 | 2,636                      |
| Travel, Tuition & Dues             | 2,400                  | 200                 | -                    | 0.0%                    | 200                      | 2,400                    | 200                   | 800                      | 800                    | 400.0%                    | (600) |                            |
| Communications                     | 16,500                 | 1,375               | 171                  | 12.4%                   | 1,204                    | 16,500                   | 1,375                 | 134                      | 134                    | 9.7%                      | 1,241 | (37)                       |
| Repairs & Maintenance Services     | 700                    | 58                  | -                    | 0.0%                    | 58                       | 700                      | 58                    | -                        | -                      | 0.0%                      | 58    | -                          |
| Internal Service Fees              | 27,900                 | 2,325               | 2,325                | 100.0%                  | -                        | 20,200                   | 1,683                 | 1,683                    | 1,683                  | 100.0%                    | 0     | (642)                      |
| All Other Expenses                 | 56,400                 | 4,700               | 4,704                | 100.1%                  | (4)                      | 56,400                   | 4,700                 | 2,032                    | 2,032                  | 43.2%                     | 2,668 | (2,672)                    |
| Total Other Expenses               | 133,300                | 11,108              | 5,646                | 50.8%                   | 5,462                    | 145,600                  | 12,133                | 5,731                    | 5,731                  | 47.2%                     | 6,402 | 85                         |
| Transfers to Other Funds & Units   |                        | -                   | -                    | 0.0%                    | -                        | -                        | -                     | -                        | -                      | 0.0%                      | -     |                            |
| TOTAL EXPENSES & TRANSFERS         | 521,300                | 43,442              | 34,500               | 79.4%                   | 8,942                    | 554,800                  | 46,233                | 36,336                   | 36,336                 | 78.6%                     | 9,897 | 1,836                      |
| REVENUES & TRANSFERS:              |                        |                     |                      |                         |                          |                          |                       |                          |                        |                           |       |                            |
| Charges, Commissions & Fees        |                        | -                   | -                    | 0.0%                    | -                        |                          |                       | -                        | -                      | 0.0%                      |       |                            |
| Other Governments & Agencies:      |                        |                     |                      |                         |                          |                          |                       |                          |                        |                           |       |                            |
| Federal Direct                     | -                      | _                   | _                    | 0.0%                    | -                        | _                        | -                     | -                        | -                      | 0.0%                      | -     | -                          |
| Fed Through State Pass-Through     | -                      | -                   | -                    | 0.0%                    | -                        | -                        | -                     | -                        | -                      | 0.0%                      | -     | -                          |
| Fed Through Other Pass-Through     | -                      | -                   | -                    | 0.0%                    | -                        | -                        | -                     | -                        | -                      | 0.0%                      | -     | -                          |
| State Direct                       | -                      | -                   | -                    | 0.0%                    | -                        | -                        | -                     | -                        | -                      | 0.0%                      | -     | -                          |
| Other Government & Agencies        |                        | -                   | -                    | 0.0%                    | -                        | -                        | -                     | -                        | -                      | 0.0%                      | -     | <u>-</u>                   |
| Total Other Governments & Agencies |                        | -                   |                      | 0.0%                    |                          | -                        | -                     |                          | -                      | 0.0%                      | -     |                            |
| Other Revenue:                     |                        |                     |                      |                         |                          |                          |                       |                          |                        |                           |       |                            |
| Property Taxes                     | -                      | _                   | _                    | 0.0%                    | -                        | -                        | _                     | _                        | -                      | 0.0%                      | -     | -                          |
| Local Option Sales Tax             | -                      | _                   | _                    | 0.0%                    | -                        | _                        | -                     | -                        | -                      | 0.0%                      | -     | -                          |
| Other Tax, Licences & Permits      | -                      | -                   | -                    | 0.0%                    | -                        | -                        | -                     | -                        | -                      | 0.0%                      | -     | -                          |
| Fines, Forfeits & Penalties        | -                      | -                   | -                    | 0.0%                    | -                        | -                        | -                     | -                        | -                      | 0.0%                      | -     | -                          |
| Compensation from Property         | -                      | -                   | -                    | 0.0%                    | -                        | -                        | -                     | -                        | -                      | 0.0%                      | -     | -                          |
| Miscellaneous Revenue              |                        | -                   | -                    | 0.0%                    | -                        |                          |                       |                          | -                      | 0.0%                      | -     |                            |
| Total Other Revenue                |                        | -                   | -                    | 0.0%                    |                          | -                        |                       | -                        |                        | 0.0%                      |       |                            |
| Transfers From Other Funds & Units |                        | -                   | -                    | 0.0%                    | -                        | -                        | -                     | -                        | -                      | 0.0%                      | -     |                            |
| TOTAL REVENUE & TRANSFERS          |                        |                     |                      | 0.0%                    | -                        | <u> </u>                 |                       |                          |                        | 0.0%                      |       |                            |

#### Human Resources GSD General

| Groups  | Prior Annual<br>Budget | Prior YTD<br>Budget | Prior YTD<br>Actuals | Prior YTD<br>Variance % | Prior YTD<br>Variance \$ | Current Annual<br>Budget | Current YTD<br>Budget | Current Month<br>Actuals | Current YTD<br>Actuals | Current YTD<br>Variance % |                 | FY22-FY21<br>Act. Variance |
|---|------------------------|---------------------|----------------------|-------------------------|--------------------------|--------------------------|-----------------------|--------------------------|------------------------|---------------------------|-----------------|----------------------------|
| EXPENSES & TRANSFERS:                                       |                        |                     |                      |                         |                          |                          |                       |                          |                        |                           |                 |                            |
| Salaries:   |                        |                     |                      |                         |                          |                          |                       |                          |                        |                           |                 |                            |
| Regular Pay   | 3,290,600              | 274,217             | 201,083              | 73.3%                   | 73,134                   | 3,696,600                | 308,050               | 220,599                  | 220,599                | 71.6%                     |                 | 19,516                     |
| Overtime All Other Salary Codes                             | 500<br>-               | 42                  | -<br>17,104          | 0.0%<br>100.0%          | 42<br>(17,104)           | 500<br>36,400            | 42<br>3,033           | -<br>31,475              | -<br>31,475            | 0.0%<br>1037.6%           | 42<br>(28,442)  | -<br>14,371                |
| All Other Salary Codes                                      |                        | -                   | 17,104               | 100.076                 | (17,104)                 | 30,400                   | 3,033                 | 31,473                   | 31,473                 | 1037.076                  | (20,442)        | 14,371                     |
| Total Salaries  | 3,291,100              | 274,258             | 218,187              | 79.6%                   | 56,071                   | 3,733,500                | 311,125               | 252,074                  | 252,074                | 81.0%                     | 59,051          | 33,887                     |
| Fringes   | 1,173,400              | 97,783              | 78,100               | 79.9%                   | 19,683                   | 1,305,600                | 108,800               | 91,160                   | 91,160                 | 83.8%                     | 17,640          | 13,060                     |
| Other Expenses:   |                        |                     |                      |                         |                          |                          |                       |                          |                        |                           |                 |                            |
| Utilities   | -<br>577 200           | -<br>40 400         | -<br>47.750          | 0.0%                    | -                        | 700 200                  | -                     | -<br>10 145              | -                      | 0.0%                      | -               | -<br>(7.607)               |
| Professional & Purchased Services<br>Travel, Tuition & Dues | 577,300<br>18,300      | 48,108<br>1,525     | 17,752<br>-          | 36.9%<br>0.0%           | 30,356<br>1,525          | 708,300<br>18,300        | 59,025<br>1,525       | 10,145                   | 10,145                 | 17.2%<br>0.0%             | 48,880<br>1,525 | (7,607)                    |
| Communications  | 81,700                 | 6,808               | 2,595                | 38.1%                   | 4,213                    | 81,700                   | 6,808                 | 10,342                   | 10,342                 | 151.9%                    | (3,534)         |                            |
| Repairs & Maintenance Services                              | 2,000                  | 167                 | 2,595                | 0.0%                    | 167                      | 2,000                    | 167                   | 10,542                   | 10,542                 | 0.0%                      | 167             | -                          |
| Internal Service Fees                                       | 285,400                | 23,783              | 23,783               | 100.0%                  | 0                        | 313,600                  | 26,133                | 26,133                   | 26,133                 | 100.0%                    | 0               | 2,350                      |
| All Other Expenses  | 410,200                | 34,183              | 83,521               | 244.3%                  | (49,338)                 | 466,100                  | 38,842                | 13,531                   | 13,531                 | 34.8%                     | 25,311          | (69,990)                   |
| Total Other Expenses  | 1,374,900              | 114,575             | 127,651              | 111.4%                  | (13,076)                 | 1,590,000                | 132,500               | 60,151                   | 60,151                 | 45.4%                     | 72,349          | (67,500)                   |
| Transfers to Other Funds & Units                            |                        | _                   |                      | 0.0%                    |                          | <u>-</u>                 | _                     |                          | _                      | 0.0%                      | _               |                            |
| TOTAL EXPENSES & TRANSFERS                                  | 5,839,400              | 486,617             | 423,938              | 87.1%                   | 62,679                   | 6,629,100                | 552,425               | 403,385                  | 403,385                | 73.0%                     | 149,040         | (20,553)                   |
|   |                        |                     |                      |                         |                          |                          |                       |                          |                        |                           |                 |                            |
| REVENUES & TRANSFERS:                                       |                        |                     |                      |                         |                          |                          |                       |                          |                        |                           |                 |                            |
| Charges, Commissions & Fees                                 |                        | -                   | -                    | 0.0%                    | -                        | -                        | -                     | -                        | -                      | 0.0%                      | -               |                            |
| Other Governments & Agencies:                               |                        |                     |                      |                         |                          |                          |                       |                          |                        |                           |                 |                            |
| Federal Direct  | -                      | -                   | _                    | 0.0%                    | -                        | -                        | -                     | -                        | -                      | 0.0%                      | -               | -                          |
| Fed Through State Pass-Through                              | -                      | -                   | -                    | 0.0%                    | -                        | -                        | -                     | -                        | -                      | 0.0%                      | -               | -                          |
| Fed Through Other Pass-Through                              | -                      | -                   | -                    | 0.0%                    | -                        | -                        | -                     | -                        | -                      | 0.0%                      | -               | -                          |
| State Direct  | -                      | -                   | -                    | 0.0%                    | -                        | -                        | -                     | -                        | -                      | 0.0%                      | -               | -                          |
| Other Government & Agencies                                 |                        | -                   | -                    | 0.0%                    | -                        | -                        | -                     | -                        | -                      | 0.0%                      | -               |                            |
| Total Other Governments & Agencies                          |                        | -                   | -                    | 0.0%                    | -                        | -                        | -                     | -                        | -                      | 0.0%                      | -               |                            |
| Other Revenue:  |                        |                     |                      |                         |                          |                          |                       |                          |                        |                           |                 |                            |
| Property Taxes  | _                      | _                   | -                    | 0.0%                    | -                        | -                        | -                     | _                        | -                      | 0.0%                      | -               | -                          |
| Local Option Sales Tax                                      | _                      | _                   | _                    | 0.0%                    | _                        | _                        | _                     | _                        | _                      | 0.0%                      | _               | -                          |
| Other Tax, Licences & Permits                               | -                      | -                   | _                    | 0.0%                    | _                        | _                        | -                     | -                        | -                      | 0.0%                      | -               | -                          |
| Fines, Forfeits & Penalties                                 | -                      | -                   | _                    | 0.0%                    | _                        | _                        | _                     | -                        | -                      | 0.0%                      | -               | -                          |
| Compensation from Property                                  | -                      | -                   | -                    | 0.0%                    | -                        | -                        | -                     | -                        | -                      | 0.0%                      | -               | -                          |
| Miscellaneous Revenue                                       |                        | -                   | -                    | 0.0%                    | -                        | -                        | -                     | -                        | _                      | 0.0%                      | _               |                            |
| Total Other Revenue   |                        | -                   | -                    | 0.0%                    | -                        | -                        | -                     | -                        | -                      | 0.0%                      | -               | -                          |
| Transfers From Other Funds & Units                          |                        | -                   | -                    | 0.0%                    | -                        | -                        | -                     | -                        | -                      | 0.0%                      | -               |                            |
| TOTAL REVENUE & TRANSFERS                                   | <u> </u>               |                     |                      | 0.0%                    |                          |                          |                       |                          |                        | 0.0%                      |                 | <u> </u>                   |
|   |                        | ·                   | ·                    | ·                       | 25                       |                          |                       |                          |                        |                           |                 |                            |

#### Internal Audit GSD General

| Groups                             | Prior Annual<br>Budget | Prior YTD<br>Budget | Prior YTD<br>Actuals | Prior YTD<br>Variance % | Prior YTD<br>Variance \$ | Current Annual<br>Budget | Current YTD<br>Budget | Current Month<br>Actuals | Current YTD<br>Actuals | Current YTD Variance % |              | FY22-FY21<br>Act. Variance |
|------------------------------------|------------------------|---------------------|----------------------|-------------------------|--------------------------|--------------------------|-----------------------|--------------------------|------------------------|------------------------|--------------|----------------------------|
| EXPENSES & TRANSFERS:              |                        |                     |                      |                         |                          |                          |                       |                          |                        |                        |              | _                          |
| Salaries:                          |                        |                     |                      |                         |                          |                          |                       |                          |                        |                        |              |                            |
| Regular Pay                        | 796,100                | 66,342              | 48,764               | 73.5%                   | 17,578                   | 841,100                  | 70,092                | 47,091                   | 47,091                 | 67.2%                  | 23,001       | (1,673)                    |
| Overtime<br>All Other Salary Codes | -<br>91,400            | -<br>7,617          | -<br>5,378           | 0.0%<br>70.6%           | -<br>2,239               | 94,600                   | -<br>7,883            | -<br>11,625              | -<br>11,625            | 0.0%<br>147.5%         | -<br>(3,742) | -<br>6,247                 |
| All Other Salary Codes             | 91,400                 | 7,017               | 5,576                | 70.076                  | 2,239                    | 94,000                   | 7,003                 | 11,023                   | 11,025                 | 147.576                | (3,742)      | 0,247                      |
| Total Salaries                     | 887,500                | 73,958              | 54,142               | 73.2%                   | 19,816                   | 935,700                  | 77,975                | 58,716                   | 58,716                 | 75.3%                  | 19,259       | 4,574                      |
| Fringes                            | 307,000                | 25,583              | 16,878               | 66.0%                   | 8,705                    | 316,900                  | 26,408                | 18,122                   | 18,122                 | 68.6%                  | 8,286        | 1,244                      |
| Other Expenses:                    |                        |                     |                      |                         |                          |                          |                       |                          |                        |                        |              |                            |
| Utilities                          | 400                    | 33                  | -                    | 0.0%                    | 33                       | -                        | -                     | -                        | -                      | 0.0%                   |              | -                          |
| Professional & Purchased Services  | 196,100                | 16,342              | (18,198)             | -111.4%                 | 34,540                   | 192,500                  | 16,042                | (5,612)                  | (5,612)                | -35.0%                 |              | 12,586                     |
| Travel, Tuition & Dues             | 25,200                 | 2,100               | -                    | 0.0%                    | 2,100                    | 25,200                   | 2,100                 | 679                      | 679                    | 32.3%                  |              | 679                        |
| Communications                     | 8,100                  | 675                 | 285                  | 42.2%                   | 390                      | 8,100                    | 675                   | 209                      | 209                    | 31.0%                  | 466          | (76)                       |
| Repairs & Maintenance Services     | 500                    | 42                  | -                    | 0.0%                    | 42                       | 500                      | 42                    | -                        | -                      | 0.0%                   | 42           | -                          |
| Internal Service Fees              | 44,000                 | 3,667               | 3,666                | 100.0%                  | (4.404)                  | 51,800                   | 4,317                 | 4,317                    | 4,317                  | 100.0%                 | (0)          | 651                        |
| All Other Expenses                 | 98,500                 | 8,208               | 9,669                | 117.8%                  | (1,461)                  | 102,500                  | 8,542                 | 9,707                    | 9,707                  | 113.6%                 | (1,165)      | 38_                        |
| Total Other Expenses               | 372,800                | 31,067              | (4,578)              | -14.7%                  | 35,645                   | 380,600                  | 31,717                | 9,300                    | 9,300                  | 29.3%                  | 22,417       | 13,878                     |
| Transfers to Other Funds & Units   |                        | -                   | -                    | 0.0%                    | -                        | -                        | -                     | -                        | -                      | 0.0%                   | -            |                            |
| TOTAL EXPENSES & TRANSFERS         | 1,567,300              | 130,608             | 66,442               | 50.9%                   | 64,166                   | 1,633,200                | 136,100               | 86,138                   | 86,138                 | 63.3%                  | 49,962       | 19,696                     |
| REVENUES & TRANSFERS:              |                        |                     |                      |                         |                          |                          |                       |                          |                        |                        |              |                            |
| Charges, Commissions & Fees        |                        | -                   | -                    | 0.0%                    | -                        | -                        | -                     | -                        |                        | 0.0%                   | -            |                            |
| Other Governments & Agencies:      |                        |                     |                      |                         |                          |                          |                       |                          |                        |                        |              |                            |
| Federal Direct                     | _                      | _                   | _                    | 0.0%                    | _                        | -                        | _                     | _                        | _                      | 0.0%                   | -            | -                          |
| Fed Through State Pass-Through     | _                      | -                   | -                    | 0.0%                    | -                        | -                        | _                     | -                        | -                      | 0.0%                   | -            | -                          |
| Fed Through Other Pass-Through     | -                      | -                   | -                    | 0.0%                    | -                        | -                        | -                     | -                        | -                      | 0.0%                   | -            | -                          |
| State Direct                       | -                      | -                   | -                    | 0.0%                    | -                        | -                        | -                     | -                        | -                      | 0.0%                   | -            | -                          |
| Other Government & Agencies        |                        | -                   | -                    | 0.0%                    | -                        | -                        | -                     | -                        | -                      | 0.0%                   | -            | -                          |
| Total Other Governments & Agencies |                        | -                   | -                    | 0.0%                    | -                        | -                        | -                     | -                        | -                      | 0.0%                   | -            |                            |
| Other Revenue:                     |                        |                     |                      |                         |                          |                          |                       |                          |                        |                        |              |                            |
| Property Taxes                     | _                      | _                   | _                    | 0.0%                    | _                        | _                        | _                     | _                        | _                      | 0.0%                   | _            | _                          |
| Local Option Sales Tax             | _                      | -                   | _                    | 0.0%                    | _                        | -                        | _                     | _                        | -                      | 0.0%                   | -            | -                          |
| Other Tax, Licences & Permits      | _                      | -                   | -                    | 0.0%                    | -                        | -                        | _                     | -                        | -                      | 0.0%                   | -            | -                          |
| Fines, Forfeits & Penalties        | -                      | -                   | -                    | 0.0%                    | -                        | -                        | -                     | -                        | -                      | 0.0%                   | -            | -                          |
| Compensation from Property         | -                      | -                   | -                    | 0.0%                    | -                        | -                        | -                     | -                        | -                      | 0.0%                   |              | -                          |
| Miscellaneous Revenue              |                        | -                   | -                    | 0.0%                    |                          | -                        | -                     | -                        | -                      | 0.0%                   | -            |                            |
| Total Other Revenue                |                        | -                   | -                    | 0.0%                    | -                        | -                        | -                     | -                        | -                      | 0.0%                   | -            |                            |
| Transfers From Other Funds & Units |                        | -                   | -                    | 0.0%                    | -                        | -                        | -                     | -                        | -                      | 0.0%                   | -            | -                          |
| TOTAL REVENUE & TRANSFERS          |                        |                     |                      | 0.0%                    | -                        | -                        |                       | -                        |                        | 0.0%                   |              |                            |

### Justice Integration Services GSD General

| Groups                             | Prior Annual<br>Budget | Prior YTD<br>Budget | Prior YTD<br>Actuals | Prior YTD<br>Variance % | Prior YTD<br>Variance \$ | Current Annual<br>Budget | Current YTD<br>Budget | Current Month<br>Actuals | Current YTD<br>Actuals | Current YTD Variance % |        | FY22-FY21<br>Act. Variance |
|------------------------------------|------------------------|---------------------|----------------------|-------------------------|--------------------------|--------------------------|-----------------------|--------------------------|------------------------|------------------------|--------|----------------------------|
| EXPENSES & TRANSFERS:              |                        |                     |                      |                         |                          |                          |                       |                          |                        |                        |        |                            |
| Salaries:                          |                        |                     |                      |                         |                          |                          |                       |                          |                        |                        |        |                            |
| Regular Pay                        | 1,440,000              | 120,000             | 109,367              | 91.1%                   | 10,633                   | 1,629,800                | 135,817               | 119,478                  | 119,478                | 88.0%                  | 16,339 | 10,111                     |
| Overtime                           | -                      | -                   | -                    | 0.0%                    | -                        | -                        | -                     | -                        | -                      | 0.0%                   | -      | -                          |
| All Other Salary Codes             | 232,000                | 19,333              | 18,845               | 97.5%                   | 488                      | 240,000                  | 20,000                | 15,530                   | 15,530                 | 77.7%                  | 4,470  | (3,315)                    |
| Total Salaries                     | 1,672,000              | 139,333             | 128,212              | 92.0%                   | 11,121                   | 1,869,800                | 155,817               | 135,008                  | 135,008                | 86.6%                  | 20,809 | 6,796                      |
| Fringes                            | 544,100                | 45,342              | 44,135               | 97.3%                   | 1,207                    | 615,100                  | 51,258                | 46,382                   | 46,382                 | 90.5%                  | 4,876  | 2,247                      |
| Other Expenses:                    |                        |                     |                      |                         |                          |                          |                       |                          |                        |                        |        |                            |
| Utilities                          | -                      | _                   | _                    | 0.0%                    | _                        | _                        | _                     | _                        | _                      | 0.0%                   | _      | _                          |
| Professional & Purchased Services  | _                      | _                   | _                    | 0.0%                    | _                        | _                        | _                     | _                        | _                      | 0.0%                   |        | _                          |
| Travel, Tuition & Dues             | 15,400                 | 1,283               | _                    | 0.0%                    | 1,283                    | 15,400                   | 1,283                 | _                        | -                      | 0.0%                   |        | _                          |
| Communications                     | 17,400                 | 1,450               | 1,014                | 69.9%                   | 436                      | 17,400                   | 1,450                 | 835                      | 835                    | 57.6%                  |        | (179)                      |
| Repairs & Maintenance Services     | 3,900                  | 325                 | _                    | 0.0%                    | 325                      | 3,900                    | 325                   | -                        | -                      | 0.0%                   | 325    | -                          |
| Internal Service Fees              | 385,600                | 32,133              | 32,133               | 100.0%                  | 0                        | 1,184,800                | 98,733                | 98,733                   | 98,733                 | 100.0%                 |        | 66,600                     |
| All Other Expenses                 | 268,900                | 22,408              | 8,398                | 37.5%                   | 14,010                   | 275,900                  | 22,992                | (1,034)                  | (1,034)                | -4.5%                  | 24,026 | (9,432)                    |
| Total Other Expenses               | 691,200                | 57,600              | 41,545               | 72.1%                   | 16,055                   | 1,497,400                | 124,783               | 98,534                   | 98,534                 | 79.0%                  | 26,249 | 56,989                     |
| Transfers to Other Funds & Units   |                        | -                   | -                    | 0.0%                    | -                        | -                        | -                     | -                        | -                      | 0.0%                   | -      | <u>-</u> _                 |
| TOTAL EXPENSES & TRANSFERS         | 2,907,300              | 242,275             | 213,892              | 88.3%                   | 28,383                   | 3,982,300                | 331,858               | 279,924                  | 279,924                | 84.4%                  | 51,934 | 66,032                     |
| REVENUES & TRANSFERS:              |                        |                     |                      |                         |                          |                          |                       |                          |                        |                        |        |                            |
| Charges, Commissions & Fees        |                        | -                   | -                    | 0.0%                    | -                        | -                        | -                     | -                        | -                      | 0.0%                   | -      | -                          |
| Other Governments & Agencies:      |                        |                     |                      |                         |                          |                          |                       |                          |                        |                        |        |                            |
| Federal Direct                     | -                      | _                   | _                    | 0.0%                    | _                        | _                        | _                     | _                        | _                      | 0.0%                   | _      | _                          |
| Fed Through State Pass-Through     | -                      | _                   | _                    | 0.0%                    | -                        | -                        | _                     | _                        | -                      | 0.0%                   |        | -                          |
| Fed Through Other Pass-Through     | -                      | -                   | _                    | 0.0%                    | -                        | -                        | -                     | _                        | -                      | 0.0%                   |        | _                          |
| State Direct                       | -                      | -                   | -                    | 0.0%                    | -                        | -                        | -                     | -                        | -                      | 0.0%                   |        | -                          |
| Other Government & Agencies        |                        | -                   | -                    | 0.0%                    | -                        | -                        | -                     | -                        | -                      | 0.0%                   | -      |                            |
| Total Other Governments & Agencies |                        | -                   | -                    | 0.0%                    | -                        | -                        | -                     | -                        | -                      | 0.0%                   | -      |                            |
| Other Revenue:                     |                        |                     |                      |                         |                          |                          |                       |                          |                        |                        |        |                            |
| Property Taxes                     | -                      | _                   | -                    | 0.0%                    | _                        | -                        | -                     | _                        | _                      | 0.0%                   | -      | _                          |
| Local Option Sales Tax             | _                      | _                   | _                    | 0.0%                    | _                        | _                        | _                     | _                        | _                      | 0.0%                   |        | _                          |
| Other Tax, Licences & Permits      | -                      | -                   | _                    | 0.0%                    | -                        | -                        | -                     | -                        | -                      | 0.0%                   |        | _                          |
| Fines, Forfeits & Penalties        | -                      | -                   | -                    | 0.0%                    | -                        | -                        | -                     | -                        | -                      | 0.0%                   | -      | -                          |
| Compensation from Property         | -                      | -                   | -                    | 0.0%                    | -                        | -                        | -                     | -                        | -                      | 0.0%                   | -      | -                          |
| Miscellaneous Revenue              |                        | -                   | -                    | 0.0%                    | -                        | -                        | -                     | -                        | -                      | 0.0%                   | -      |                            |
| Total Other Revenue                |                        | -                   | -                    | 0.0%                    |                          | -                        | -                     | -                        |                        | 0.0%                   | -      |                            |
| Transfers From Other Funds & Units |                        | -                   | -                    | 0.0%                    |                          | -                        | -                     | -                        | -                      | 0.0%                   | -      |                            |
| TOTAL REVENUE & TRANSFERS          |                        |                     | <u>-</u>             | 0.0%                    | -                        | <u>.</u>                 |                       | -                        |                        | 0.0%                   |        |                            |

#### Juvenile Court GSD General

| Groups   | Prior Annual<br>Budget | Prior YTD<br>Budget | Prior YTD<br>Actuals | Prior YTD<br>Variance % | Prior YTD<br>Variance \$ | Current Annual<br>Budget | Current YTD<br>Budget | Current Month<br>Actuals | Current YTD<br>Actuals | Current YTD Variance % |               | FY22-FY21<br>Act. Variance |
|--|------------------------|---------------------|----------------------|-------------------------|--------------------------|--------------------------|-----------------------|--------------------------|------------------------|------------------------|---------------|----------------------------|
| EXPENSES & TRANSFERS:                          |                        |                     |                      |                         |                          |                          |                       |                          |                        |                        |               |                            |
| Salaries:                                      |                        |                     |                      |                         |                          |                          |                       |                          |                        |                        |               |                            |
| Regular Pay<br>Overtime                        | 5,268,300<br>300       | 439,025<br>25       | 342,310              | 78.0%<br>0.0%           | 96,715<br>25             | 5,558,200<br>300         | 463,183<br>25         | 353,770                  | 353,770                | 76.4%<br>0.0%          | 109,413<br>25 | 11,460                     |
| All Other Salary Codes                         | 604,000                | 50,333              | 57,766               | 114.8%                  | (7,433)                  | 655,900                  | 54,658                | -<br>57,045              | -<br>57,045            | 104.4%                 |               | -<br>(721)                 |
| Total Salaries                                 | 5,872,600              | 489,383             | 400,076              | 81.8%                   | 89,307                   | 6,214,400                | 517,867               | 410,815                  | 410,815                | 79.3%                  | 107,052       | 10,739                     |
| Fringes  | 2,004,500              | 167,042             | 144,907              | 86.7%                   | 22,135                   | 2,074,600                | 172,883               | 154,926                  | 154,926                | 89.6%                  | 17,957        | 10,019                     |
| Other Expenses:                                |                        |                     |                      |                         |                          |                          |                       |                          |                        |                        |               |                            |
| Utilities                                      | 700                    | 58                  | 60                   | 102.9%                  | (2)                      |                          | 58                    | 60                       | 60                     | 102.9%                 | (2)           |                            |
| Professional & Purchased Services              | 5,326,600              | 443,883             | 134,706              | 30.3%                   | 309,177                  | 5,326,600                | 443,883               | 215,489                  | 215,489                | 48.5%                  | 228,394       | 80,783                     |
| Travel, Tuition & Dues                         | 33,200                 | 2,767               | 929                  | 33.6%                   | 1,838                    | 33,200                   | 2,767                 | 1,944                    | 1,944                  | 70.3%                  | 823           | 1,015                      |
| Communications                                 | 54,700                 | 4,558               | 7,135                | 156.5%                  | (2,577)                  |                          | 4,558                 | 2,800                    | 2,800                  | 61.4%                  | 1,758         | (4,335)                    |
| Repairs & Maintenance Services                 | 8,000                  | 667                 | -                    | 0.0%                    | 667                      | 8,000                    | 667                   | (30,507)                 | (30,507)               | -4576.1%               | 31,174        | (30,507)                   |
| Internal Service Fees                          | 162,900                | 13,575              | 13,569               | 100.0%                  | 6                        | 180,600                  | 15,050                | 15,050                   | 15,050                 | 100.0%                 | -<br>05.006   | 1,481                      |
| All Other Expenses                             | 75,900                 | 6,325               | 3,105                | 49.1%                   | 3,220                    | 275,900                  | 22,992                | (62,104)                 | (62,104)               | -270.1%                | 85,096        | (65,209)                   |
| Total Other Expenses                           | 5,662,000              | 471,833             | 159,504              | 33.8%                   | 312,329                  | 5,879,700                | 489,975               | 142,732                  | 142,732                | 29.1%                  | 347,243       | (16,772)                   |
| Transfers to Other Funds & Units               | 630,000                | 52,500              | -                    | 0.0%                    | 52,500                   | 630,000                  | 52,500                | -                        | -                      | 0.0%                   | 52,500        |                            |
| TOTAL EXPENSES & TRANSFERS                     | 14,169,100             | 1,180,758           | 704,487              | 59.7%                   | 476,271                  | 14,798,700               | 1,233,225             | 708,473                  | 708,473                | 57.4%                  | 524,752       | 3,986                      |
| REVENUES & TRANSFERS:                          |                        |                     |                      |                         |                          |                          |                       |                          |                        |                        |               |                            |
| Charges, Commissions & Fees                    | _                      | _                   | _                    | 0.0%                    | _                        | _                        | _                     | _                        | _                      | 0.0%                   | _             | _                          |
| onal goo, commodiche a reco                    |                        |                     |                      | 0.070                   |                          |                          |                       |                          |                        | 0.070                  |               |                            |
| Other Governments & Agencies:                  |                        |                     |                      | 0.00/                   |                          |                          |                       |                          |                        | 0.00/                  |               |                            |
| Federal Direct                                 | -                      | -                   | -                    | 0.0%                    | -                        | -                        | -                     | -                        | -                      | 0.0%                   | -             | -                          |
| Fed Through State Pass-Through                 | -                      | -                   | -                    | 0.0%                    | -                        | -                        | -                     | -                        | -                      | 0.0%                   | -             | -                          |
| Fed Through Other Pass-Through<br>State Direct | -                      | -                   | -                    | 0.0%<br>0.0%            | -                        | -                        | -                     | -                        | -                      | 0.0%<br>0.0%           | -             | -                          |
| Other Government & Agencies                    | -                      | -                   | -                    | 0.0%                    | -                        | -                        | -                     | -                        | -                      | 0.0%                   | -             | -                          |
| Other Government & Agencies                    |                        | <del></del>         | <u> </u>             | 0.076                   |                          | <u> </u>                 | <del>-</del>          | <u> </u>                 | <u> </u>               | 0.0 /0                 | <u> </u>      |                            |
| <b>Total Other Governments &amp; Agencies</b>  |                        | -                   | -                    | 0.0%                    | -                        | -                        | -                     | -                        | -                      | 0.0%                   | -             |                            |
| Other Revenue:                                 |                        |                     |                      |                         |                          |                          |                       |                          |                        |                        |               |                            |
| Property Taxes                                 | -                      | _                   | -                    | 0.0%                    | -                        | -                        | -                     | -                        | -                      | 0.0%                   | -             | -                          |
| Local Option Sales Tax                         | -                      | -                   | -                    | 0.0%                    | -                        | -                        | -                     | -                        | -                      | 0.0%                   | -             | -                          |
| Other Tax, Licences & Permits                  | -                      | -                   | -                    | 0.0%                    | -                        | -                        | -                     | -                        | -                      | 0.0%                   | -             | -                          |
| Fines, Forfeits & Penalties                    | -                      | -                   | -                    | 0.0%                    | -                        | -                        | -                     | -                        | -                      | 0.0%                   | -             | -                          |
| Compensation from Property                     | -                      | -                   | -                    | 0.0%                    | -                        | -                        | -                     | -                        | -                      | 0.0%                   | -             | -                          |
| Miscellaneous Revenue                          |                        | -                   | (65)                 | 100.0%                  | 65                       | -                        | -                     | (3)                      | (3)                    | 100.0%                 | 3             | 62                         |
| Total Other Revenue                            |                        | -                   | (65)                 | 100.0%                  | 65                       | -                        | -                     | (3)                      | (3)                    | 100.0%                 | 3             | 62                         |
| Transfers From Other Funds & Units             |                        |                     |                      | 0.0%                    | -                        | -                        | <u>-</u>              | -                        |                        | 0.0%                   |               | <u>-</u>                   |
| TOTAL REVENUE & TRANSFERS                      | <u></u> _              |                     | (65)                 | 100.0%                  | 65                       |                          | <u> </u>              | (3)                      | (3)                    | 100.0%                 | 3             | 62                         |
|  |                        |                     |                      |                         | 28                       |                          |                       |                          |                        |                        |               |                            |

#### Juvenile Court Clerk GSD General

| Groups                             | Prior Annual<br>Budget | Prior YTD<br>Budget | Prior YTD<br>Actuals | Prior YTD<br>Variance % | Prior YTD<br>Variance \$ | Current Annual<br>Budget | Current YTD<br>Budget | Current Month<br>Actuals | Current YTD<br>Actuals | Current YTD Variance % |         | FY22-FY21<br>Act. Variance |
|------------------------------------|------------------------|---------------------|----------------------|-------------------------|--------------------------|--------------------------|-----------------------|--------------------------|------------------------|------------------------|---------|----------------------------|
| EXPENSES & TRANSFERS:              |                        |                     |                      |                         |                          |                          |                       |                          |                        |                        |         | _                          |
| Salaries:                          |                        |                     |                      |                         |                          |                          |                       |                          |                        |                        |         |                            |
| Regular Pay                        | 1,322,300              | 110,192             | 81,654               | 74.1%                   | 28,538                   | 1,392,500                | 116,042               | 97,052                   | 97,052                 | 83.6%                  |         | 15,398                     |
| Overtime                           | -                      | -                   | -                    | 0.0%                    | - ()                     | -                        | -                     | -                        | -                      | 0.0%                   |         | - (2.2-)                   |
| All Other Salary Codes             | 145,700                | 12,142              | 20,380               | 167.9%                  | (8,238)                  | 156,000                  | 13,000                | 18,025                   | 18,025                 | 138.7%                 | (5,025) | (2,355)                    |
| Total Salaries                     | 1,468,000              | 122,333             | 102,034              | 83.4%                   | 20,299                   | 1,548,500                | 129,042               | 115,077                  | 115,077                | 89.2%                  | 13,965  | 13,043                     |
| Fringes                            | 513,300                | 42,775              | 39,951               | 93.4%                   | 2,824                    | 535,100                  | 44,592                | 47,444                   | 47,444                 | 106.4%                 | (2,852) | 7,493                      |
| Other Expenses:                    |                        |                     |                      |                         |                          |                          |                       |                          |                        |                        |         |                            |
| Utilities                          | 300                    | 25                  | 30                   | 120.0%                  | (5)                      | 300                      | 25                    | 30                       | 30                     | 120.0%                 | (5)     | -                          |
| Professional & Purchased Services  | -                      | -                   | -                    | 0.0%                    | -                        | -                        | -                     | -                        | -                      | 0.0%                   | -       | -                          |
| Travel, Tuition & Dues             | 2,000                  | 167                 | -                    | 0.0%                    | 167                      | 2,000                    | 167                   | -                        | -                      | 0.0%                   |         | -                          |
| Communications                     | 11,300                 | 942                 | 1,144                | 121.5%                  | (202)                    | 14,800                   | 1,233                 | 929                      | 929                    | 75.3%                  |         | (215)                      |
| Repairs & Maintenance Services     | 3,500                  | 292                 | -                    | 0.0%                    | 292                      | -                        | -                     | -                        | -                      | 0.0%                   |         | -                          |
| Internal Service Fees              | 55,600                 | 4,633               | 4,633                | 100.0%                  | 0                        | 68,000                   | 5,667                 | 5,667                    | 5,667                  | 100.0%                 |         |                            |
| All Other Expenses                 | 15,900                 | 1,325               | 276                  | 20.8%                   | 1,049                    | 15,900                   | 1,325                 | (884)                    | (884)                  | -66.7%                 | 2,209   | (1,160)                    |
| Total Other Expenses               | 88,600                 | 7,383               | 6,083                | 82.4%                   | 1,300                    | 101,000                  | 8,417                 | 5,742                    | 5,742                  | 68.2%                  | 2,675   | (341)                      |
| Transfers to Other Funds & Units   |                        | -                   | -                    | 0.0%                    | -                        | -                        | -                     | -                        | -                      | 0.0%                   | -       |                            |
| TOTAL EXPENSES & TRANSFERS         | 2,069,900              | 172,492             | 148,068              | 85.8%                   | 24,424                   | 2,184,600                | 182,050               | 168,263                  | 168,263                | 92.4%                  | 13,787  | 20,195                     |
| REVENUES & TRANSFERS:              | <b>59.000</b>          | 4 922               | 9.660                | 470 49/                 | (2.926)                  | 247 200                  | 49 400                | 25 402                   | 25 492                 | 440.70/                | (7.274) | 16 942                     |
| Charges, Commissions & Fees        | 58,000                 | 4,833               | 8,669                | 179.4%                  | (3,836)                  | 217,300                  | 18,108                | 25,482                   | 25,482                 | 140.7%                 | (7,374) | 16,813                     |
| Other Governments & Agencies:      |                        |                     |                      |                         |                          |                          |                       |                          |                        |                        |         |                            |
| Federal Direct                     | -                      | -                   | -                    | 0.0%                    | -                        | -                        | -                     | -                        | -                      | 0.0%                   |         | -                          |
| Fed Through State Pass-Through     | -                      | -                   | -                    | 0.0%                    | -                        | -                        | -                     | -                        | -                      | 0.0%                   |         | -                          |
| Fed Through Other Pass-Through     | -                      | -                   | -                    | 0.0%                    | -                        | -                        | -                     | -                        | -                      | 0.0%                   |         | -                          |
| State Direct                       | -                      | -                   | -                    | 0.0%                    | -                        | -                        | -                     | -                        | -                      | 0.0%                   |         | -                          |
| Other Government & Agencies        | -                      | -                   | -                    | 0.0%                    | -                        | -                        | -                     | -                        | -                      | 0.0%                   | -       | <u>-</u>                   |
| Total Other Governments & Agencies |                        | -                   | -                    | 0.0%                    | -                        | -                        | -                     | -                        | -                      | 0.0%                   | -       |                            |
| Other Revenue:                     |                        |                     |                      |                         |                          |                          |                       |                          |                        |                        |         |                            |
| Property Taxes                     | -                      | _                   | -                    | 0.0%                    | -                        | _                        | -                     | -                        | -                      | 0.0%                   | -       | -                          |
| Local Option Sales Tax             | -                      | -                   | -                    | 0.0%                    | -                        | -                        | -                     | -                        | -                      | 0.0%                   | -       | -                          |
| Other Tax, Licences & Permits      | -                      | -                   | -                    | 0.0%                    | -                        | -                        | -                     | -                        | -                      | 0.0%                   | -       | -                          |
| Fines, Forfeits & Penalties        | 100,000                | 8,333               | -                    | 0.0%                    | 8,333                    | 47,700                   | 3,975                 | 5,705                    | 5,705                  | 143.5%                 |         | 5,705                      |
| Compensation from Property         | -                      | -                   | -                    | 0.0%                    | -                        | -                        | -                     | -                        | -                      | 0.0%                   |         | -                          |
| Miscellaneous Revenue              |                        | -                   | -                    | 0.0%                    | -                        | -                        | -                     | -                        | -                      | 0.0%                   | -       |                            |
| Total Other Revenue                | 100,000                | 8,333               | -                    | 0.0%                    | 8,333                    | 47,700                   | 3,975                 | 5,705                    | 5,705                  | 143.5%                 | (1,730) | 5,705                      |
| Transfers From Other Funds & Units | _                      | -                   | -                    | 0.0%                    | -                        | -                        | -                     | -                        | -                      | 0.0%                   | -       |                            |
| TOTAL REVENUE & TRANSFERS          | 158,000                | 13,167              | 8,669                | 65.8%                   | 4,498                    | 265,000                  | 22,083                | 31,187                   | 31,187                 | 141.2%                 | (9,104) | 22,518                     |

#### Law GSD General

| Groups                             | Prior Annual<br>Budget | Prior YTD<br>Budget | Prior YTD<br>Actuals | Prior YTD<br>Variance % | Prior YTD<br>Variance \$ | Current Annual<br>Budget | Current YTD<br>Budget | Current Month<br>Actuals | Current YTD<br>Actuals | Current YTD Variance % |          | FY22-FY21<br>Act. Variance |
|------------------------------------|------------------------|---------------------|----------------------|-------------------------|--------------------------|--------------------------|-----------------------|--------------------------|------------------------|------------------------|----------|----------------------------|
| EXPENSES & TRANSFERS:              |                        |                     |                      |                         |                          |                          |                       |                          |                        |                        |          |                            |
| Salaries:                          |                        |                     |                      |                         |                          |                          |                       |                          |                        |                        |          |                            |
| Regular Pay                        | 4,421,100              | 368,425             | 288,947              | 78.4%                   | 79,478                   | 4,887,300                | 407,275               | 298,959                  | 298,959                | 73.4%                  | 108,316  | 10,012                     |
| Overtime                           | -                      | -                   | -                    | 0.0%                    | -                        | -                        | -                     | -                        | -                      | 0.0%                   | -        | -                          |
| All Other Salary Codes             | -                      | -                   | 19,168               | 100.0%                  | (19,168)                 | 20,400                   | 1,700                 | 30,645                   | 30,645                 | 1802.6%                | (28,945) | 11,477                     |
| Total Salaries                     | 4,421,100              | 368,425             | 308,115              | 83.6%                   | 60,310                   | 4,907,700                | 408,975               | 329,604                  | 329,604                | 80.6%                  | 79,371   | 21,489                     |
| Fringes                            | 1,345,100              | 112,092             | 91,468               | 81.6%                   | 20,624                   | 1,486,600                | 123,883               | 99,386                   | 99,386                 | 80.2%                  | 24,497   | 7,918                      |
| Other Expenses:                    |                        |                     |                      |                         |                          |                          |                       |                          |                        |                        |          |                            |
| Utilities                          | 500                    | 42                  | 30                   | 72.0%                   | 12                       | 500                      | 42                    | 30                       | 30                     | 72.0%                  | 12       | -                          |
| Professional & Purchased Services  | 800                    | 67                  | -                    | 0.0%                    | 67                       | 800                      | 67                    | -                        | -                      | 0.0%                   | 67       | -                          |
| Travel, Tuition & Dues             | 18,100                 | 1,508               | 350                  | 23.2%                   | 1,158                    | 18,100                   | 1,508                 | 605                      | 605                    | 40.1%                  | 903      | 255                        |
| Communications                     | 103,600                | 8,633               | 2,092                | 24.2%                   | 6,541                    | 103,600                  | 8,633                 | 1,454                    | 1,454                  | 16.8%                  | 7,179    | (638)                      |
| Repairs & Maintenance Services     | 1,200                  | 100                 | 250                  | 250.0%                  | (150)                    | 1,200                    | 100                   | 292                      | 292                    | 292.0%                 | (192)    | 42                         |
| Internal Service Fees              | 122,700                | 10,225              | 10,223               | 100.0%                  | 2                        | 161,700                  | 13,475                | 13,475                   | 13,475                 | 100.0%                 | -        | 3,252                      |
| All Other Expenses                 | 432,500                | 36,042              | 27,227               | 75.5%                   | 8,815                    | 766,700                  | 63,892                | 28,853                   | 28,853                 | 45.2%                  | 35,039   | 1,626                      |
| Total Other Expenses               | 679,400                | 56,617              | 40,172               | 71.0%                   | 16,445                   | 1,052,600                | 87,717                | 44,709                   | 44,709                 | 51.0%                  | 43,008   | 4,537                      |
| Transfers to Other Funds & Units   |                        | -                   | -                    | 0.0%                    | -                        | -                        | -                     | -                        | -                      | 0.0%                   | -        |                            |
| TOTAL EXPENSES & TRANSFERS         | 6,445,600              | 537,133             | 439,755              | 81.9%                   | 97,378                   | 7,446,900                | 620,575               | 473,699                  | 473,699                | 76.3%                  | 146,876  | 33,944                     |
| REVENUES & TRANSFERS:              |                        |                     |                      |                         |                          |                          |                       |                          |                        |                        |          |                            |
| Charges, Commissions & Fees        | 6,100                  | 508                 | -                    | 0.0%                    | 508                      | 5,400                    | 450                   | 248                      | 248                    | 55.1%                  | 202      | 248                        |
| Other Governments & Agencies:      |                        |                     |                      |                         |                          |                          |                       |                          |                        |                        |          |                            |
| Federal Direct                     | -                      | -                   | -                    | 0.0%                    | -                        | -                        | -                     | -                        | -                      | 0.0%                   | -        | -                          |
| Fed Through State Pass-Through     | -                      | -                   | -                    | 0.0%                    | -                        | -                        | -                     | -                        | -                      | 0.0%                   | -        | -                          |
| Fed Through Other Pass-Through     | -                      | -                   | -                    | 0.0%                    | -                        | -                        | -                     | -                        | -                      | 0.0%                   | -        | -                          |
| State Direct                       | -                      | -                   | -                    | 0.0%                    | -                        | -                        | -                     | -                        | -                      | 0.0%                   | -        | -                          |
| Other Government & Agencies        |                        | -                   | -                    | 0.0%                    |                          | -                        |                       | -                        | -                      | 0.0%                   | -        |                            |
| Total Other Governments & Agencies |                        | -                   | -                    | 0.0%                    | -                        | -                        | -                     | -                        | -                      | 0.0%                   | -        |                            |
| Other Revenue:                     |                        |                     |                      |                         |                          |                          |                       |                          |                        |                        |          |                            |
| Property Taxes                     | 87,500                 | 7,292               | _                    | 0.0%                    | 7,292                    | 89,400                   | 7,450                 | 3,402                    | 3,402                  | 45.7%                  | 4,048    | 3,402                      |
| Local Option Sales Tax             | -                      | -                   | -                    | 0.0%                    | - ,                      | -                        | -                     | -                        | -                      | 0.0%                   | ,        | -                          |
| Other Tax, Licences & Permits      | -                      | -                   | -                    | 0.0%                    | -                        | -                        | _                     | -                        | -                      | 0.0%                   | _        | -                          |
| Fines, Forfeits & Penalties        | -                      | -                   | -                    | 0.0%                    | -                        | -                        | -                     | -                        | -                      | 0.0%                   | -        | -                          |
| Compensation from Property         | -                      | -                   | -                    | 0.0%                    | -                        | -                        | -                     | -                        | -                      | 0.0%                   | -        | -                          |
| Miscellaneous Revenue              |                        |                     | -                    | 0.0%                    | -                        | -                        | _                     | -                        | -                      | 0.0%                   | -        |                            |
| Total Other Revenue                | 87,500                 | 7,292               | -                    | 0.0%                    | 7,292                    | 89,400                   | 7,450                 | 3,402                    | 3,402                  | 45.7%                  | 4,048    | 3,402                      |
| Transfers From Other Funds & Units | 2,457,400              | 204,783             | -                    | 0.0%                    | 204,783                  | 2,457,400                | 204,783               | -                        | -                      | 0.0%                   | 204,783  |                            |
| TOTAL REVENUE & TRANSFERS          | 2,551,000              | 212,583             |                      | 0.0%                    | 212,583                  | 2,552,200                | 212,683               | 3,650                    | 3,650                  | 1.7%                   | 209,033  | 3,650                      |

#### Mayor's Office GSD General

| Groups                             | Prior Annual<br>Budget | Prior YTD<br>Budget | Prior YTD<br>Actuals | Prior YTD<br>Variance % | Prior YTD<br>Variance \$ | Current Annual<br>Budget | Current YTD<br>Budget | Current Month<br>Actuals | Current YTD<br>Actuals | Current YTD Variance % |          | FY22-FY21<br>Act. Variance |
|------------------------------------|------------------------|---------------------|----------------------|-------------------------|--------------------------|--------------------------|-----------------------|--------------------------|------------------------|------------------------|----------|----------------------------|
| EXPENSES & TRANSFERS:              |                        |                     |                      |                         |                          |                          |                       |                          |                        |                        |          |                            |
| Salaries:                          |                        |                     |                      |                         |                          |                          |                       |                          |                        |                        |          |                            |
| Regular Pay<br>Overtime            | 3,374,200              | 281,183             | 224,043              | 79.7%<br>0.0%           | 57,140                   | 3,650,800                | 304,233               | 200,794                  | 200,794                | 66.0%<br>0.0%          | 103,439  | (23,249)                   |
| All Other Salary Codes             | -                      | -                   | -<br>14,694          | 100.0%                  | -<br>(14,694)            | 5,300                    | -<br>442              | 30,560                   | 30,560                 | 6919.2%                | (30,118) | -<br>15,866                |
| Total Salaries                     | 3,374,200              | 281,183             | 238,737              | 84.9%                   | 42,446                   | 3,656,100                | 304,675               | 231,354                  | 231,354                | 75.9%                  | 73,321   | (7,383)                    |
|                                    |                        |                     | -                    |                         |                          |                          |                       |                          |                        |                        |          |                            |
| Fringes                            | 869,200                | 72,433              | 64,890               | 89.6%                   | 7,543                    | 936,800                  | 78,067                | 69,269                   | 69,269                 | 88.7%                  | 8,798    | 4,379                      |
| Other Expenses:                    |                        |                     |                      |                         |                          |                          |                       |                          |                        |                        |          |                            |
| Utilities                          | 2,300                  | 192                 | 189                  | 98.6%                   | 3                        | 2,500                    | 208                   | 189                      | 189                    | 90.7%                  | 19       | -                          |
| Professional & Purchased Services  | 254,300                | 21,192              | -                    | 0.0%                    | 21,192                   | 253,200                  | 21,100                | -                        | -                      | 0.0%                   | 21,100   | -                          |
| Travel, Tuition & Dues             | 14,600                 | 1,217               | -                    | 0.0%                    | 1,217                    | 29,200                   | 2,433                 | 1,518                    | 1,518                  | 62.4%                  | 915      | 1,518                      |
| Communications                     | 44,900                 | 3,742               | 3,564                | 95.3%                   | 178                      | 71,100                   | 5,925                 | 3,024                    | 3,024                  | 51.0%                  | 2,901    | (540)                      |
| Repairs & Maintenance Services     | -                      | -                   | -                    | 0.0%                    | -                        | -                        | -                     | -                        | -                      | 0.0%                   | - (0)    | -                          |
| Internal Service Fees              | 123,100                | 10,258              | 10,258               | 100.0%                  | 0                        | 174,200                  | 14,517                | 14,517                   | 14,517                 | 100.0%                 | (0)      |                            |
| All Other Expenses                 | 29,600                 | 2,467               | 460                  | 18.6%                   | 2,007                    | 29,600                   | 2,467                 | 1,464                    | 1,464                  | 59.4%                  | 1,003    | 1,004                      |
| Total Other Expenses               | 468,800                | 39,067              | 14,471               | 37.0%                   | 24,596                   | 559,800                  | 46,650                | 20,712                   | 20,712                 | 44.4%                  | 25,938   | 6,241                      |
| Transfers to Other Funds & Units   |                        | -                   |                      | 0.0%                    |                          | -                        | -                     | -                        | -                      | 0.0%                   | -        |                            |
| TOTAL EXPENSES & TRANSFERS         | 4,712,200              | 392,683             | 318,098              | 81.0%                   | 74,585                   | 5,152,700                | 429,392               | 321,335                  | 321,335                | 74.8%                  | 108,057  | 3,237                      |
|                                    |                        |                     |                      |                         |                          |                          |                       |                          |                        |                        |          |                            |
| REVENUES & TRANSFERS:              |                        |                     |                      |                         |                          |                          |                       |                          |                        |                        |          |                            |
| Charges, Commissions & Fees        |                        | -                   | -                    | 0.0%                    | -                        | -                        | -                     | -                        | -                      | 0.0%                   |          | -                          |
| Other Governments & Agencies:      |                        |                     |                      |                         |                          |                          |                       |                          |                        |                        |          |                            |
| Federal Direct                     | -                      | -                   | -                    | 0.0%                    | -                        | -                        | -                     | -                        | -                      | 0.0%                   | -        | -                          |
| Fed Through State Pass-Through     | -                      | -                   | -                    | 0.0%                    | -                        | -                        | -                     | -                        | -                      | 0.0%                   | -        | -                          |
| Fed Through Other Pass-Through     | -                      | -                   | -                    | 0.0%                    | -                        | -                        | -                     | -                        | -                      | 0.0%                   | -        | -                          |
| State Direct                       | -                      | -                   | -                    | 0.0%                    | -                        | -                        | -                     | -                        | -                      | 0.0%                   | -        | -                          |
| Other Government & Agencies        |                        | -                   | -                    | 0.0%                    | -                        | -                        | -                     | -                        | -                      | 0.0%                   | -        |                            |
| Total Other Governments & Agencies |                        | -                   | -                    | 0.0%                    | -                        | -                        | -                     | -                        | -                      | 0.0%                   | -        |                            |
| Other Revenue:                     |                        |                     |                      |                         |                          |                          |                       |                          |                        |                        |          |                            |
| Property Taxes                     | _                      | _                   | _                    | 0.0%                    | _                        | _                        | _                     | _                        | _                      | 0.0%                   | _        | _                          |
| Local Option Sales Tax             | _                      | _                   | _                    | 0.0%                    | _                        | _                        | _                     | _                        | _                      | 0.0%                   | _        | _                          |
| Other Tax, Licences & Permits      | _                      | _                   | _                    | 0.0%                    | _                        | _                        | _                     | _                        | _                      | 0.0%                   | _        | _                          |
| Fines, Forfeits & Penalties        | _                      | _                   | <del>-</del>         | 0.0%                    | -                        | <u>-</u>                 | -                     | _                        | _                      | 0.0%                   | _        | _                          |
| Compensation from Property         | _                      | _                   | -<br>-               | 0.0%                    | -<br>-                   | _                        | -                     | -<br>-                   | -                      | 0.0%                   | _<br>_   | -<br>-                     |
| Miscellaneous Revenue              |                        | <u> </u>            | 5                    | 100.0%                  | (5)                      | <u> </u>                 | <u>-</u>              | 2                        | 2                      | 100.0%                 | (2)      | (3)                        |
| Total Other Revenue                |                        | -                   | 5                    | 100.0%                  | (5)                      | -                        | -                     | 2                        | 2                      | 100.0%                 | (2)      | (3)                        |
| Transfers From Other Funds & Units |                        |                     | _                    | 0.0%                    |                          | _                        |                       | _                        | _                      | 0.0%                   |          |                            |
|                                    |                        |                     |                      |                         | ,                        |                          |                       | _                        |                        |                        |          |                            |
| TOTAL REVENUE & TRANSFERS          |                        | -                   | 5_                   | 100.0%                  | ( <b>5</b> )             | -                        | -                     | 2                        | 2                      | 100.0%                 | (2)      | (3)                        |

#### Metropolitan Clerk GSD General

| Groups  | Prior Annual<br>Budget | Prior YTD<br>Budget | Prior YTD<br>Actuals | Prior YTD<br>Variance % | Prior YTD<br>Variance \$ | Current Annual<br>Budget | Current YTD<br>Budget | Current Month<br>Actuals | Current YTD<br>Actuals | Current YTD Variance % |        | FY22-FY21<br>Act. Variance |
|---|------------------------|---------------------|----------------------|-------------------------|--------------------------|--------------------------|-----------------------|--------------------------|------------------------|------------------------|--------|----------------------------|
| EXPENSES & TRANSFERS:                         |                        |                     |                      |                         |                          |                          |                       |                          |                        |                        |        |                            |
| Salaries:                                     |                        |                     |                      |                         |                          |                          |                       |                          |                        |                        |        |                            |
| Regular Pay                                   | 387,300                | 32,275              | 24,727               | 76.6%                   | 7,548                    | 527,400                  | 43,950                | 29,723                   | 29,723                 | 67.6%                  |        | 4,996                      |
| Overtime                                      | 15,000                 | 1,250               | 1,254                | 100.3%                  | (4)                      | 15,000                   | 1,250                 | 832                      | 832                    | 66.6%                  |        | (422)                      |
| All Other Salary Codes                        | 32,500                 | 2,708               | 2,354                | 86.9%                   | 354                      | 35,800                   | 2,983                 | 3,374                    | 3,374                  | 113.1%                 | (391)  | 1,020                      |
| Total Salaries                                | 434,800                | 36,233              | 28,335               | 78.2%                   | 7,898                    | 578,200                  | 48,183                | 33,929                   | 33,929                 | 70.4%                  | 14,254 | 5,594                      |
| Fringes                                       | 175,000                | 14,583              | 9,720                | 66.7%                   | 4,863                    | 232,200                  | 19,350                | 12,027                   | 12,027                 | 62.2%                  | 7,323  | 2,307                      |
| Other Expenses:                               |                        |                     |                      |                         |                          |                          |                       |                          |                        |                        |        |                            |
| Utilities                                     | 500                    | 42                  | 40                   | 96.0%                   | 2                        | 500                      | 42                    | 40                       | 40                     | 96.0%                  |        |                            |
| Professional & Purchased Services             | 26,400                 | 2,200               | 731                  | 33.2%                   | 1,469                    | 40,400                   | 3,367                 | 2,568                    | 2,568                  | 76.3%                  |        | 1,837                      |
| Travel, Tuition & Dues                        | 12,100                 | 1,008               | -<br>617             | 0.0%                    | 1,008                    | 12,100                   | 1,008                 | 170                      | 170                    | 16.9%                  |        | 170                        |
| Communications Repairs & Maintenance Services | 42,700<br>42,500       | 3,558<br>3,542      | 617<br>1,900         | 17.3%<br>53.6%          | 2,941<br>1,642           | 42,700<br>42,500         | 3,558<br>3,542        | 1,984                    | 1,984                  | 55.8%<br>0.0%          |        | 1,367<br>(1,900)           |
| Internal Service Fees                         | 42,500<br>64,200       | 5,350               | 5,349                | 100.0%                  | 1,042                    | 82,100                   | 5,542<br>6,842        | -<br>6,842               | 6,842                  | 100.0%                 |        |                            |
| All Other Expenses                            | 125,100                | 10,425              | 9,881                | 94.8%                   | 544                      | 125,100                  | 10,425                | 693                      | 693                    | 6.6%                   |        | (9,188)                    |
| , in Guiler Expenses                          |                        | 10,120              | 0,001                | 0 1.070                 | <u> </u>                 | 120,100                  | 10,120                | 000                      |                        | 0.070                  | 0,102  | (0,100)                    |
| Total Other Expenses                          | 313,500                | 26,125              | 18,518               | 70.9%                   | 7,607                    | 345,400                  | 28,783                | 12,297                   | 12,297                 | 42.7%                  | 16,486 | (6,221)                    |
| Transfers to Other Funds & Units              |                        | -                   | -                    | 0.0%                    | -                        | -                        | -                     | -                        | -                      | 0.0%                   | -      |                            |
| TOTAL EXPENSES & TRANSFERS                    | 923,300                | 76,942              | 56,573               | 73.5%                   | 20,369                   | 1,155,800                | 96,317                | 58,253                   | 58,253                 | 60.5%                  | 38,064 | 1,680                      |
|   |                        |                     |                      |                         |                          |                          |                       |                          |                        |                        |        |                            |
| REVENUES & TRANSFERS:                         |                        |                     |                      |                         |                          |                          |                       |                          |                        |                        |        |                            |
| Charges, Commissions & Fees                   | 11,700                 | 975                 | 950                  | 97.4%                   | 25                       | 20,000                   | 1,667                 | 1,786                    | 1,786                  | 107.2%                 | (119)  | 836                        |
| Other Governments & Agencies:                 |                        |                     |                      |                         |                          |                          |                       |                          |                        |                        |        |                            |
| Federal Direct                                | -                      | -                   | -                    | 0.0%                    | -                        | -                        | -                     | -                        | -                      | 0.0%                   |        | -                          |
| Fed Through State Pass-Through                | -                      | -                   | -                    | 0.0%                    | -                        | -                        | -                     | -                        | -                      | 0.0%                   |        | -                          |
| Fed Through Other Pass-Through                | -                      | -                   | -                    | 0.0%                    | -                        | -                        | -                     | -                        | -                      | 0.0%                   |        | -                          |
| State Direct                                  | -                      | -                   | -                    | 0.0%                    | -                        | -                        | -                     | -                        | -                      | 0.0%                   |        | -                          |
| Other Government & Agencies                   | -                      | -                   | -                    | 0.0%                    | -                        | -                        | -                     | -                        | -                      | 0.0%                   | -      |                            |
| Total Other Governments & Agencies            |                        | -                   | -                    | 0.0%                    | -                        | -                        | -                     | -                        | -                      | 0.0%                   | -      |                            |
| Other Revenue:                                |                        |                     |                      |                         |                          |                          |                       |                          |                        |                        |        |                            |
| Property Taxes                                | _                      | _                   | _                    | 0.0%                    | _                        | -                        | _                     | _                        | -                      | 0.0%                   | _      | -                          |
| Local Option Sales Tax                        | _                      | _                   | _                    | 0.0%                    | _                        | _                        | -                     | _                        | _                      | 0.0%                   |        | -                          |
| Other Tax, Licences & Permits                 | 1,600                  | 133                 | 1,080                | 810.0%                  | (947)                    | 2,300                    | 192                   | 380                      | 380                    | 198.3%                 |        | (700)                      |
| Fines, Forfeits & Penalties                   | · -                    | -                   | · <del>-</del>       | 0.0%                    | `- ´                     | · -                      | -                     | -                        | -                      | 0.0%                   |        | -                          |
| Compensation from Property                    | -                      | -                   | -                    | 0.0%                    | -                        | -                        | -                     | -                        | -                      | 0.0%                   |        | -                          |
| Miscellaneous Revenue                         |                        |                     | -                    | 0.0%                    | -                        | -                        | -                     | -                        | -                      | 0.0%                   | -      |                            |
| Total Other Revenue                           | 1,600                  | 133                 | 1,080                | 810.0%                  | (947)                    | 2,300                    | 192                   | 380                      | 380                    | 198.3%                 | (188)  | (700)                      |
| Transfers From Other Funds & Units            |                        | _                   |                      | 0.0%                    |                          |                          |                       |                          | _                      | 0.0%                   |        |                            |
| TOTAL REVENUE & TRANSFERS                     | 13,300                 | 1,108               | 2,030                | 183.2%                  | (922)                    | 22,300                   | 1,858                 | 2,166                    | 2,166                  | 116.6%                 | (308)  | 136                        |
| IOTAL NEVEROL & INANGFERS                     | 13,300                 | 1,100               | 2,030                | 103.270                 | 32                       | 22,300                   | 1,000                 | ۷,100                    | 2,100                  | 110.0%                 | (300)  | 130                        |

# Metropolitan Council GSD General

| Groups  | Prior Annual<br>Budget | Prior YTD<br>Budget | Prior YTD<br>Actuals | Prior YTD<br>Variance % | Prior YTD<br>Variance \$ | Current Annual<br>Budget | Current YTD<br>Budget | Current Month<br>Actuals | Current YTD Actuals | Current YTD Variance % |             | FY22-FY21<br>Act. Variance |
|---|------------------------|---------------------|----------------------|-------------------------|--------------------------|--------------------------|-----------------------|--------------------------|---------------------|------------------------|-------------|----------------------------|
| EXPENSES & TRANSFERS:                         |                        |                     |                      |                         |                          |                          |                       |                          |                     |                        |             |                            |
| Salaries:                                     |                        |                     |                      |                         |                          |                          |                       |                          |                     |                        |             |                            |
| Regular Pay                                   | 1,895,700              | 157,975             | 142,843              | 90.4%                   | 15,132                   | 2,046,900                | 170,575               | 122,851                  | 122,851             | 72.0%                  |             | (19,992)                   |
| Overtime                                      | 3,900                  | 325                 | -                    | 0.0%                    | 325                      | 3,900                    | 325                   | -                        | -                   | 0.0%                   | 325         | -                          |
| All Other Salary Codes                        | <del>-</del>           | <u>-</u>            | -                    | 0.0%                    | <u>-</u>                 | 6,200                    | 517                   | 22,416                   | 22,416              | 4338.6%                | (21,899)    | 22,416                     |
| Total Salaries                                | 1,899,600              | 158,300             | 142,843              | 90.2%                   | 15,457                   | 2,057,000                | 171,417               | 145,267                  | 145,267             | 84.7%                  | 26,150      | 2,424                      |
| Fringes                                       | 664,700                | 55,392              | 55,288               | 99.8%                   | 104                      | 744,000                  | 62,000                | 62,775                   | 62,775              | 101.3%                 | (775)       | 7,487                      |
| Other Expenses:                               |                        |                     |                      |                         |                          |                          |                       |                          |                     |                        |             |                            |
| Utilities                                     | 400                    | 33                  | 30                   | 90.0%                   | 3                        | 400                      | 33                    | 30                       | 30                  | 90.0%                  | 3           | -                          |
| Professional & Purchased Services             | 16,100                 | 1,342               | - (475)              | 0.0%                    | 1,342                    | 42,100                   | 3,508                 | 68                       | 68                  | 1.9%                   | 3,440       | 68                         |
| Travel, Tuition & Dues                        | 9,000                  | 750                 | (175)                | -23.3%                  | 925                      | 89,000                   | 7,417                 | -                        | 4 200               | 0.0%                   | 7,417       | 175                        |
| Communications Repairs & Maintenance Services | 29,900<br>1,000        | 2,492<br>83         | 373                  | 15.0%<br>0.0%           | 2,119<br>83              | 32,700<br>1,000          | 2,725<br>83           | 1,208                    | 1,208               | 44.3%<br>0.0%          | 1,517<br>83 | 835<br>-                   |
| Internal Service Fees                         | 112,100                | 9,342               | 9,342                | 100.0%                  | (0)                      |                          | 14,050                | 14,050                   | 14,050              | 100.0%                 | -           | 4,708                      |
| All Other Expenses                            | 24,200                 | 2,017               | 98                   | 4.9%                    | 1,919                    | 52,200                   | 4,350                 | 72                       | 72                  | 1.7%                   | 4,278       | (26)                       |
| Total Other Expenses                          | 192,700                | 16,058              | 9,668                | 60.2%                   | 6,390                    | 386,000                  | 32,167                | 15,428                   | 15,428              | 48.0%                  | 16,739      | 5,760                      |
| Transfers to Other Funds & Units              |                        | _                   | _                    | 0.0%                    | _                        | _                        | _                     | -                        | _                   | 0.0%                   | _           |                            |
|   |                        | 202 772             | 227 722              |                         | 04.054                   | 2 407 222                | 207 700               | 200 470                  | 200 470             |                        |             | 15.051                     |
| TOTAL EXPENSES & TRANSFERS                    | 2,757,000              | 229,750             | 207,799              | 90.4%                   | 21,951                   | 3,187,000                | 265,583               | 223,470                  | 223,470             | <u>84.1%</u>           | 42,113      | 15,671                     |
| REVENUES & TRANSFERS:                         |                        |                     |                      |                         |                          |                          |                       |                          |                     |                        |             |                            |
| Charges, Commissions & Fees                   |                        | -                   | -                    | 0.0%                    | -                        | -                        | -                     | -                        | -                   | 0.0%                   | -           |                            |
| Other Governments & Agencies:                 |                        |                     |                      |                         |                          |                          |                       |                          |                     |                        |             |                            |
| Federal Direct                                | -                      | -                   | -                    | 0.0%                    | -                        | -                        | -                     | -                        | -                   | 0.0%                   | -           | -                          |
| Fed Through State Pass-Through                | -                      | -                   | -                    | 0.0%                    | -                        | -                        | -                     | -                        | -                   | 0.0%                   | -           | -                          |
| Fed Through Other Pass-Through                | -                      | -                   | -                    | 0.0%                    | -                        | -                        | -                     | -                        | -                   | 0.0%                   | -           | -                          |
| State Direct                                  | -                      | -                   | -                    | 0.0%                    | -                        | -                        | -                     | -                        | -                   | 0.0%                   | -           | -                          |
| Other Government & Agencies                   |                        | -                   | -                    | 0.0%                    | -                        | -                        | -                     | -                        | -                   | 0.0%                   |             | <u>-</u>                   |
| Total Other Governments & Agencies            |                        | -                   | -                    | 0.0%                    | -                        | -                        | -                     | -                        | -                   | 0.0%                   | -           |                            |
| Other Revenue:                                |                        |                     |                      |                         |                          |                          |                       |                          |                     |                        |             |                            |
| Property Taxes                                | _                      | _                   | _                    | 0.0%                    | _                        | _                        | _                     | _                        | _                   | 0.0%                   | _           | _                          |
| Local Option Sales Tax                        | -                      | -                   | -                    | 0.0%                    | -                        | -                        | -                     | -                        | -                   | 0.0%                   | -           | -                          |
| Other Tax, Licences & Permits                 | -                      | -                   | -                    | 0.0%                    | -                        | -                        | -                     | -                        | -                   | 0.0%                   | -           | -                          |
| Fines, Forfeits & Penalties                   | -                      | -                   | -                    | 0.0%                    | -                        | -                        | -                     | -                        | -                   | 0.0%                   | -           | -                          |
| Compensation from Property                    | -                      | -                   | -                    | 0.0%                    | -                        | -                        | -                     | -                        | -                   | 0.0%                   | -           | -                          |
| Miscellaneous Revenue                         |                        | -                   | -                    | 0.0%                    | -                        | -                        | -                     | -                        | -                   | 0.0%                   | _           |                            |
| Total Other Revenue                           |                        |                     |                      | 0.0%                    |                          |                          | -                     | -                        |                     | 0.0%                   | -           |                            |
| Transfers From Other Funds & Units            |                        | -                   | -                    | 0.0%                    | -                        | -                        | -                     | -                        | -                   | 0.0%                   | -           |                            |
| TOTAL REVENUE & TRANSFERS                     |                        | <u>-</u>            | <u>-</u>             | 0.0%                    |                          |                          | <u>-</u>              | <u>-</u>                 | <u>-</u>            | 0.0%                   | <u>-</u>    |                            |
|   |                        |                     |                      | ·                       | 33                       |                          |                       | <u> </u>                 | <u> </u>            |                        |             |                            |

### Office of Emergency Management GSD General

| Groups                             | Prior Annual<br>Budget | Prior YTD<br>Budget | Prior YTD<br>Actuals | Prior YTD<br>Variance % | Prior YTD<br>Variance \$ | Current Annual<br>Budget | Current YTD<br>Budget | Current Month<br>Actuals | Current YTD<br>Actuals | Current YTD<br>Variance % |          | FY22-FY21<br>Act. Variance |
|------------------------------------|------------------------|---------------------|----------------------|-------------------------|--------------------------|--------------------------|-----------------------|--------------------------|------------------------|---------------------------|----------|----------------------------|
| EXPENSES & TRANSFERS:              |                        |                     |                      |                         |                          |                          |                       |                          |                        |                           |          |                            |
| Salaries:                          |                        |                     |                      |                         |                          |                          |                       |                          |                        |                           |          |                            |
| Regular Pay                        | 244,000                | 20,333              | 11,248               | 55.3%                   | 9,085                    | 603,400                  | 50,283                | 38,786                   | 38,786                 | 77.1%                     | 11,497   | 27,538                     |
| Overtime                           | 15,300                 | 1,275               | 2,411                | 189.1%                  | (1,136)                  | 15,300                   | 1,275                 | 1,427                    | 1,427                  | 111.9%                    | (152)    | (984)                      |
| All Other Salary Codes             | 2,100                  | 175                 | 4,832                | 2761.1%                 | (4,657)                  | 9,500                    | 792                   | 4,553                    | 4,553                  | 575.1%                    | (3,761)  | (279)                      |
| Total Salaries                     | 261,400                | 21,783              | 18,491               | 84.9%                   | 3,292                    | 628,200                  | 52,350                | 44,766                   | 44,766                 | 85.5%                     | 7,584    | 26,275                     |
| Fringes                            | 159,900                | 13,325              | 11,262               | 84.5%                   | 2,063                    | 301,600                  | 25,133                | 17,478                   | 17,478                 | 69.5%                     | 7,655    | 6,216                      |
| Other Expenses:                    |                        |                     |                      |                         |                          |                          |                       |                          |                        |                           |          |                            |
| Utilities                          | 1,900                  | 158                 | 159                  | 100.4%                  | (1)                      | 1,900                    | 158                   | 159                      | 159                    | 100.4%                    | (1)      | -                          |
| Professional & Purchased Services  | 400                    | 33                  | -                    | 0.0%                    | 33                       | 400                      | 33                    | -                        | -                      | 0.0%                      |          | -                          |
| Travel, Tuition & Dues             | 600                    | 50                  | 165                  | 330.0%                  | (115)                    | 600                      | 50                    | -                        | _                      | 0.0%                      |          | (165)                      |
| Communications                     | 50,500                 | 4,208               | 3,827                | 90.9%                   | `381 <sup>′</sup>        | 50,500                   | 4,208                 | 3,447                    | 3,447                  | 81.9%                     |          | (380)                      |
| Repairs & Maintenance Services     | 113,600                | 9,467               | 57,644               | 608.9%                  | (48,177)                 | 113,600                  | 9,467                 | -                        | - ,<br>-               | 0.0%                      |          | (57,644)                   |
| Internal Service Fees              | 159,800                | 13,317              | 13,316               | 100.0%                  | 1                        | 206,300                  | 17,192                | 17,192                   | 17,192                 | 100.0%                    |          |                            |
| All Other Expenses                 | 3,700                  | 308                 | (14,104)             | -4574.3%                | 14,412                   | 3,700                    | 308                   | (15,949)                 | (15,949)               | -5172.6%                  |          | (1,845)                    |
| Total Other Expenses               | 330,500                | 27,542              | 61,007               | 221.5%                  | (33,465)                 | 377,000                  | 31,417                | 4,849                    | 4,849                  | 15.4%                     | 26,568   | (56,158)                   |
| Transfers to Other Funds & Units   | 188,400                | 15,700              | -                    | 0.0%                    | 15,700                   | 188,400                  | 15,700                | -                        | -                      | 0.0%                      | 15,700   |                            |
| TOTAL EXPENSES & TRANSFERS         | 940,200                | 78,350              | 90,760               | 115.8%                  | (12,410)                 | 1,495,200                | 124,600               | 67,093                   | 67,093                 | 53.8%                     | 57,507   | (23,667)                   |
| REVENUES & TRANSFERS:              |                        |                     |                      |                         |                          |                          |                       |                          |                        |                           |          |                            |
| Charges, Commissions & Fees        |                        | -                   | -                    | 0.0%                    | -                        | -                        | -                     | -                        | -                      | 0.0%                      | <u> </u> |                            |
| Other Governments & Agencies:      |                        |                     |                      |                         |                          |                          |                       |                          |                        |                           |          |                            |
| Federal Direct                     | -                      | -                   | -                    | 0.0%                    | -                        | -                        | -                     | -                        | -                      | 0.0%                      | -        | -                          |
| Fed Through State Pass-Through     | -                      | -                   | -                    | 0.0%                    | -                        | -                        | -                     | -                        | -                      | 0.0%                      | -        | -                          |
| Fed Through Other Pass-Through     | -                      | -                   | -                    | 0.0%                    | _                        | -                        | _                     | -                        | _                      | 0.0%                      |          | -                          |
| State Direct                       | -                      | -                   | _                    | 0.0%                    | _                        | -                        | _                     | -                        | _                      | 0.0%                      | _        | -                          |
| Other Government & Agencies        |                        | -                   | -                    | 0.0%                    | -                        | -                        | -                     | -                        | -                      | 0.0%                      |          |                            |
| Total Other Governments & Agencies |                        | -                   | -                    | 0.0%                    | -                        | -                        | -                     | -                        | -                      | 0.0%                      |          |                            |
| Other Revenue:                     |                        |                     |                      |                         |                          |                          |                       |                          |                        |                           |          |                            |
| Property Taxes                     | _                      | _                   | _                    | 0.0%                    | _                        | _                        | _                     | -                        | _                      | 0.0%                      | _        | -                          |
| Local Option Sales Tax             | _                      | _                   | _                    | 0.0%                    | _                        | _                        | _                     | _                        | _                      | 0.0%                      |          | _                          |
| Other Tax, Licences & Permits      | _                      | _                   | _                    | 0.0%                    | _                        | _                        | _                     | -                        | _                      | 0.0%                      |          | -                          |
| Fines, Forfeits & Penalties        | _                      | _                   | -                    | 0.0%                    | _                        | <u>-</u>                 | _                     | <del>-</del>             | _                      | 0.0%                      |          | -                          |
| Compensation from Property         | <u>-</u>               | _                   | _                    | 0.0%                    | _                        | -                        | _                     | -                        | _                      | 0.0%                      |          | _                          |
| Miscellaneous Revenue              |                        |                     | <u> </u>             | 0.0%                    | <u> </u>                 |                          |                       | <u> </u>                 | <u> </u>               | 0.0%                      |          | <u> </u>                   |
| Total Other Bevenus                |                        |                     |                      | 0.00/                   |                          |                          |                       |                          |                        | 0.00/                     |          |                            |
| Total Other Revenue                |                        | -                   | -                    | 0.0%                    | -                        | -                        | -                     | -                        | -                      | 0.0%                      | -        |                            |
| Transfers From Other Funds & Units |                        |                     | -                    | 0.0%                    | -                        | -                        | -                     |                          | -                      | 0.0%                      | <u>-</u> |                            |
| TOTAL REVENUE & TRANSFERS          |                        |                     | -                    | 0.0%                    | <u>•</u>                 | -                        | -                     | -                        | -                      | 0.0%                      | -        |                            |

# Office of Family Safety GSD General

| Groups  | Prior Annual<br>Budget | Prior YTD<br>Budget | Prior YTD<br>Actuals | Prior YTD<br>Variance % | Prior YTD<br>Variance \$ | Current Annual<br>Budget | Current YTD<br>Budget | Current Month<br>Actuals | Current YTD<br>Actuals | Current YTD Variance % |         | FY22-FY21<br>Act. Variance |
|---|------------------------|---------------------|----------------------|-------------------------|--------------------------|--------------------------|-----------------------|--------------------------|------------------------|------------------------|---------|----------------------------|
| EXPENSES & TRANSFERS:   |                        |                     |                      |                         |                          |                          |                       |                          |                        |                        |         |                            |
| Salaries:   |                        |                     |                      |                         |                          |                          |                       |                          |                        |                        |         |                            |
| Regular Pay<br>Overtime                                       | 1,213,700              | 101,142             | 81,866               | 80.9%                   | 19,276                   | 1,540,300                | 128,358               | 85,884                   | 85,884                 | 66.9%                  | 42,474  | 4,018                      |
| All Other Salary Codes  | -                      | -                   | -<br>479             | 0.0%<br>100.0%          | (479)                    | 4,500                    | -<br>375              | 2,388                    | 2,388                  | 0.0%<br>636.8%         | (2,013) | 1,909                      |
| •   | 4 040 700              | 404 440             | 00.045               | 04.40/                  |                          | •                        |                       |                          |                        |                        |         |                            |
| Total Salaries  | 1,213,700              | 101,142             | 82,345               | 81.4%                   | 18,797                   | 1,544,800                | 128,733               | 88,272                   | 88,272                 | 68.6%                  | 40,461  | 5,927                      |
| Fringes   | 478,200                | 39,850              | 27,249               | 68.4%                   | 12,601                   | 615,600                  | 51,300                | 30,328                   | 30,328                 | 59.1%                  | 20,972  | 3,079                      |
| Other Expenses:   |                        |                     |                      | 0.00/                   |                          |                          |                       |                          |                        | 0.00/                  |         |                            |
| Utilities Professional & Purchased Services                   | -<br>21,800            | -<br>1,817          | (13,280)             | 0.0%<br>-731.0%         | -<br>15,097              | -<br>763,500             | -<br>63,625           | -<br>2,222               | 2,222                  | 0.0%<br>3.5%           | 61,403  | -<br>15,502                |
| Travel, Tuition & Dues  | 2,600                  | 217                 | -                    | 0.0%                    | 217                      | 7,100                    | 592                   | -,222                    | -,222                  | 0.0%                   | 592     | -                          |
| Communications  | 9,300                  | 775                 | 3,590                | 463.2%                  | (2,815)                  | 10,800                   | 900                   | 2,552                    | 2,552                  | 283.6%                 | (1,652) | (1,038)                    |
| Repairs & Maintenance Services                                | -                      |                     |                      | 0.0%                    | -                        | -                        | -                     | -                        | -                      | 0.0%                   | -       | -                          |
| Internal Service Fees   | 61,300                 | 5,108               | 5,108                | 100.0%                  | 0                        | 76,400                   | 6,367                 | 6,367                    | 6,367                  | 100.0%                 | (0)     |                            |
| All Other Expenses  | 44,000                 | 3,667               | (603)                | -16.4%                  | 4,270                    | 40,300                   | 3,358                 | 3,081                    | 3,081                  | 91.7%                  | 277     | 3,684                      |
| Total Other Expenses  | 139,000                | 11,583              | (5,185)              | -44.8%                  | 16,768                   | 898,100                  | 74,842                | 14,222                   | 14,222                 | 19.0%                  | 60,620  | 19,407                     |
| Transfers to Other Funds & Units                              |                        | -                   | -                    | 0.0%                    | -                        | -                        | -                     | -                        | -                      | 0.0%                   | -       | -                          |
| TOTAL EXPENSES & TRANSFERS                                    | 1,830,900              | 152,575             | 104,409              | 68.4%                   | 48,166                   | 3,058,500                | 254,875               | 132,822                  | 132,822                | 52.1%                  | 122,053 | 28,413                     |
| REVENUES & TRANSFERS:   |                        |                     |                      |                         |                          |                          |                       |                          |                        |                        |         |                            |
| 01  |                        |                     |                      | 0.00/                   |                          |                          |                       |                          |                        | 0.00/                  |         |                            |
| Charges, Commissions & Fees                                   | -                      | -                   | <u>-</u>             | 0.0%                    | -                        | -                        | <u>-</u>              | -                        | -                      | 0.0%                   | -       |                            |
| Other Governments & Agencies:                                 |                        |                     |                      |                         |                          |                          |                       |                          |                        |                        |         |                            |
| Federal Direct  | -                      | -                   | -                    | 0.0%                    | -                        | -                        | -                     | -                        | -                      | 0.0%                   | -       | -                          |
| Fed Through State Pass-Through Fed Through Other Pass-Through | -                      | -                   | -                    | 0.0%<br>0.0%            | -                        | -                        | -                     | -                        | <del>-</del>           | 0.0%<br>0.0%           | -       | -                          |
| State Direct  | <u>-</u>               | _                   | -                    | 0.0%                    | -                        | _                        | -                     | -                        | -                      | 0.0%                   | -       | -                          |
| Other Government & Agencies                                   | -                      | -                   | -                    | 0.0%                    | _                        | _<br>_                   | -                     | -                        | _<br>_                 | 0.0%                   | _       | -                          |
|   |                        |                     |                      |                         |                          |                          |                       |                          |                        |                        |         |                            |
| Total Other Governments & Agencies                            |                        | -                   | -                    | 0.0%                    | -                        | -                        | -                     | -                        | -                      | 0.0%                   | -       | -                          |
| Other Revenue:  |                        |                     |                      |                         |                          |                          |                       |                          |                        |                        |         |                            |
| Property Taxes  | -                      | -                   | -                    | 0.0%                    | -                        | -                        | -                     | -                        | -                      | 0.0%                   | -       | -                          |
| Local Option Sales Tax  | -                      | -                   | -                    | 0.0%                    | -                        | -                        | -                     | -                        | -                      | 0.0%                   | -       | -                          |
| Other Tax, Licences & Permits                                 | -                      | -                   | -                    | 0.0%                    | -                        | -                        | -                     | -                        | -                      | 0.0%                   | -       | -                          |
| Fines, Forfeits & Penalties                                   | -                      | -                   | -                    | 0.0%                    | -                        | -                        | -                     | -                        | -                      | 0.0%                   | -       | -                          |
| Compensation from Property Miscellaneous Revenue              | -                      | -                   | (47)                 | 0.0%<br>100.0%          | -<br>47                  | -                        | -                     | (3)                      | (3)                    | 0.0%<br>100.0%         | 3       | -<br>44                    |
| Total Other Revenue   | _                      | _                   | (47)                 | 100.0%                  | 47                       | _                        | _                     | (3)                      | ` '                    |                        |         | 44                         |
|   |                        |                     | (47)                 |                         | 71                       |                          |                       | (0)                      | (0)                    |                        |         | <del> </del>               |
| Transfers From Other Funds & Units                            | -                      | -                   | -                    | 0.0%                    | -                        | -                        | -                     | -                        | -                      | 0.0%                   | -       | -                          |
| TOTAL REVENUE & TRANSFERS                                     |                        | -                   | (47)                 | 100.0%                  | <b>47</b>                | -                        | -                     | (3)                      | (3)                    | 100.0%                 | 3       | 44                         |

#### Parks GSD General

| Groups                             | Prior Annual<br>Budget | Prior YTD<br>Budget | Prior YTD<br>Actuals | Prior YTD<br>Variance % | Prior YTD<br>Variance \$ | Current Annual<br>Budget | Current YTD<br>Budget | Current Month Actuals | Current YTD<br>Actuals | Current YTD Variance % |           | FY22-FY21<br>Act. Variance |
|------------------------------------|------------------------|---------------------|----------------------|-------------------------|--------------------------|--------------------------|-----------------------|-----------------------|------------------------|------------------------|-----------|----------------------------|
| EXPENSES & TRANSFERS:              |                        |                     |                      |                         |                          | <b>-</b>                 |                       |                       |                        |                        | <u> </u>  |                            |
| Salaries:                          |                        |                     |                      |                         |                          |                          |                       |                       |                        |                        |           |                            |
| Regular Pay                        | 22,291,100             | 1,857,592           | 1,402,371            | 75.5%                   | 455,221                  | 24,995,600               | 2,082,967             | 1,587,264             | 1,587,264              | 76.2%                  | 495,703   | 184,893                    |
| Overtime                           | 145,900                | 12,158              | 17,080               | 140.5%                  | (4,922)                  | 145,900                  | 12,158                | 24,852                | 24,852                 | 204.4%                 | (12,694)  | 7,772                      |
| All Other Salary Codes             | 2,342,800              | 195,233             | 293,435              | 150.3%                  | (98,202)                 | 2,545,900                | 212,158               | 326,042               | 326,042                | 153.7%                 | (113,884) | 32,607                     |
| Total Salaries                     | 24,779,800             | 2,064,983           | 1,712,886            | 82.9%                   | 352,097                  | 27,687,400               | 2,307,283             | 1,938,158             | 1,938,158              | 84.0%                  | 369,125   | 225,272                    |
| Fringes                            | 8,714,500              | 726,208             | 646,141              | 89.0%                   | 80,067                   | 9,728,200                | 810,683               | 698,454               | 698,454                | 86.2%                  | 112,229   | 52,313                     |
| Other Expenses:                    |                        |                     |                      |                         |                          |                          |                       |                       |                        |                        |           |                            |
| Utilities                          | 3,559,000              | 296,583             | 410,028              | 138.3%                  | (113,445)                | 3,804,200                | 317,017               | 517,353               | 517,353                | 163.2%                 | (200,336) | 107,325                    |
| Professional & Purchased Services  | 828,800                | 69,067              | 841                  | 1.2%                    | 68,226                   | 900,800                  | 75,067                | 20,164                | 20,164                 | 26.9%                  |           | 19,323                     |
| Travel, Tuition & Dues             | 53,800                 | 4,483               | 4,382                | 97.7%                   | 101                      | 53,800                   | 4,483                 | 8,820                 | 8,820                  | 196.7%                 | (4,337)   | 4,438                      |
| Communications                     | 326,400                | 27,200              | 26,274               | 96.6%                   | 926                      | 327,400                  | 27,283                | 28,681                | 28,681                 | 105.1%                 | (1,398)   |                            |
| Repairs & Maintenance Services     | 265,800                | 22,150              | 11,081               | 50.0%                   | 11,069                   | 265,800                  | 22,150                | (6,890)               | (6,890)                | -31.1%                 | 29,040    | (17,971)                   |
| Internal Service Fees              | 2,493,100              | 207,758             | 207,758              | 100.0%                  | 0                        | 2,582,100                | 215,175               | 215,175               | 215,175                | 100.0%                 | ,         | 7,417                      |
| All Other Expenses                 | 2,070,300              | 172,525             | 151,822              | 88.0%                   | 20,703                   | 3,087,900                | 257,325               | 58,235                | 58,235                 | 22.6%                  | 199,090   | (93,587)                   |
| Total Other Expenses               | 9,597,200              | 799,767             | 812,186              | 101.6%                  | (12,419)                 | 11,022,000               | 918,500               | 841,538               | 841,538                | 91.6%                  | 76,962    | 29,352                     |
| Total Cilio Exponed                |                        | ·                   | ·                    |                         |                          | 11,022,000               |                       | •                     | 0-11,000               |                        | •         | 20,002                     |
| Transfers to Other Funds & Units   | 229,700                | 19,142              | 47,225               | 246.7%                  | (28,083)                 | 200,900                  | 16,742                | 47,225                | 47,225                 | 282.1%                 | (30,483)  | -                          |
| TOTAL EXPENSES & TRANSFERS         | 43,321,200             | 3,610,100           | 3,218,438            | 89.2%                   | 391,662                  | 48,638,500               | 4,053,208             | 3,525,375             | 3,525,375              | 87.0%                  | 527,833   | 306,937                    |
| DEVENUES & TRANSFERS.              |                        |                     |                      |                         |                          |                          |                       |                       |                        |                        |           |                            |
| REVENUES & TRANSFERS:              |                        |                     |                      |                         |                          |                          |                       |                       |                        |                        |           |                            |
| Charges, Commissions & Fees        | 14,576,200             | 1,214,683           | 610,909              | 50.3%                   | 603,774                  | 12,744,400               | 1,062,033             | 1,342,921             | 1,342,921              | 126.4%                 | (280,888) | 732,012                    |
| Other Governments & Agencies:      |                        |                     |                      |                         |                          |                          |                       |                       |                        |                        |           |                            |
| Federal Direct                     | -                      | -                   | -                    | 0.0%                    | -                        | -                        | -                     | -                     | -                      | 0.0%                   | -         | -                          |
| Fed Through State Pass-Through     | -                      | -                   | -                    | 0.0%                    | -                        | -                        | -                     | -                     | -                      | 0.0%                   | -         | -                          |
| Fed Through Other Pass-Through     | -                      | -                   | -                    | 0.0%                    | -                        | -                        | -                     | -                     | -                      | 0.0%                   | -         | -                          |
| State Direct                       | 13,800                 | 1,150               | -                    | 0.0%                    | 1,150                    | 18,600                   | 1,550                 | -                     | -                      | 0.0%                   | 1,550     | =                          |
| Other Government & Agencies        |                        | -                   | -                    | 0.0%                    |                          | -                        |                       | -                     |                        | 0.0%                   |           | <u>-</u>                   |
| Total Other Governments & Agencies | 13,800                 | 1,150               |                      | 0.0%                    | 1,150                    | 18,600                   | 1,550                 | -                     |                        | 0.0%                   | 1,550     |                            |
| Other Revenue:                     |                        |                     |                      |                         |                          |                          |                       |                       |                        |                        |           |                            |
| Property Taxes                     | -                      | -                   | _                    | 0.0%                    | -                        | -                        | -                     | -                     | -                      | 0.0%                   | -         | -                          |
| Local Option Sales Tax             | -                      | -                   | -                    | 0.0%                    | -                        | -                        | -                     | -                     | -                      | 0.0%                   | -         | -                          |
| Other Tax, Licences & Permits      | 4,500                  | 375                 | 240                  | 64.0%                   | 135                      | 4,500                    | 375                   | 150                   | 150                    | 40.0%                  | 225       | (90)                       |
| Fines, Forfeits & Penalties        | -                      | -                   | -                    | 0.0%                    | -                        | -                        | -                     | -                     | -                      | 0.0%                   |           | -                          |
| Compensation from Property         | 350,600                | 29,217              | 61,347               | 210.0%                  | (32,130)                 | 350,600                  | 29,217                | 54,478                | 54,478                 | 186.5%                 |           | (6,869)                    |
| Miscellaneous Revenue              |                        | -                   | (4)                  | 100.0%                  | 4                        | -                        | -                     | -                     | -                      | 0.0%                   | -         | 4                          |
| Total Other Revenue                | 355,100                | 29,592              | 61,583               | 208.1%                  | (31,991)                 | 355,100                  | 29,592                | 54,628                | 54,628                 | 184.6%                 | (25,036)  | (6,955)                    |
| Transfers From Other Funds & Units |                        |                     |                      |                         |                          |                          |                       |                       |                        |                        |           |                            |
|                                    | 725,000                | 60,417              | -                    | 0.0%                    | 60,417                   | 725,000                  | 60,417                | 437,386               | 437,386                | 723.9%                 | (376,969) | 437,386                    |

# Planning Commission GSD General

| Groups                             | Prior Annual<br>Budget | Prior YTD<br>Budget | Prior YTD<br>Actuals | Prior YTD<br>Variance % | Prior YTD<br>Variance \$ | Current Annual<br>Budget | Current YTD<br>Budget | Current Month<br>Actuals | Current YTD<br>Actuals | Current YTD Variance % |          | FY22-FY21<br>Act. Variance |
|------------------------------------|------------------------|---------------------|----------------------|-------------------------|--------------------------|--------------------------|-----------------------|--------------------------|------------------------|------------------------|----------|----------------------------|
| EXPENSES & TRANSFERS:              |                        |                     |                      |                         |                          |                          |                       |                          |                        |                        |          | _                          |
| Salaries:                          |                        |                     |                      |                         |                          |                          |                       |                          |                        |                        |          |                            |
| Regular Pay                        | 3,849,600              | 320,800             | 220,648              | 68.8%                   | 100,152                  | 4,754,000                | 396,167               | 261,280                  | 261,280                | 66.0%                  | 134,887  | 40,632                     |
| Overtime                           | -                      | -                   | -                    | 0.0%                    | -                        | -                        | -                     | 11                       | 11                     | 100.0%                 | (11)     | 11                         |
| All Other Salary Codes             |                        | -                   | 23,050               | 100.0%                  | (23,050)                 | 12,300                   | 1,025                 | 42,543                   | 42,543                 | 4150.5%                | (41,518) | 19,493                     |
| Total Salaries                     | 3,849,600              | 320,800             | 243,698              | 76.0%                   | 77,102                   | 4,766,300                | 397,192               | 303,834                  | 303,834                | 76.5%                  | 93,358   | 60,136                     |
| Fringes                            | 1,052,500              | 87,708              | 81,604               | 93.0%                   | 6,104                    | 1,451,900                | 120,992               | 94,355                   | 94,355                 | 78.0%                  | 26,637   | 12,751                     |
| Other Expenses:                    |                        |                     |                      |                         |                          |                          |                       |                          |                        |                        |          |                            |
| Utilities                          | -                      | -                   | 20                   | 100.0%                  | (20)                     | 300                      | 25                    | 20                       | 20                     | 80.0%                  | 5        | -                          |
| Professional & Purchased Services  | 116,000                | 9,667               | 12                   | 0.1%                    | 9,655                    | 241,000                  | 20,083                | -                        | -                      | 0.0%                   | 20,083   | (12)                       |
| Travel, Tuition & Dues             | 15,300                 | 1,275               | 50                   | 3.9%                    | 1,225                    | 21,300                   | 1,775                 | 16                       | 16                     | 0.9%                   | 1,759    | (34)                       |
| Communications                     | 98,400                 | 8,200               | 4,752                | 58.0%                   | 3,448                    | 98,400                   | 8,200                 | 8,769                    | 8,769                  | 106.9%                 | (569)    | 4,017                      |
| Repairs & Maintenance Services     | 2,200                  | 183                 | <del>.</del> .       | 0.0%                    | 183                      | 2,200                    | 183                   |                          | <del>-</del>           | 0.0%                   | 183      | <b>-</b>                   |
| Internal Service Fees              | 253,300                | 21,108              | 21,107               | 100.0%                  | 1                        | 460,900                  | 38,408                | 38,408                   | 38,408                 | 100.0%                 | 0        | 17,301                     |
| All Other Expenses                 | 72,600                 | 6,050               | 1,761                | 29.1%                   | 4,289                    | 76,600                   | 6,383                 | 2,564                    | 2,564                  | 40.2%                  | 3,819    | 803                        |
| Total Other Expenses               | 557,800                | 46,483              | 27,702               | 59.6%                   | 18,781                   | 900,700                  | 75,058                | 49,777                   | 49,777                 | 66.3%                  | 25,281   | 22,075                     |
| Transfers to Other Funds & Units   |                        | -                   | -                    | 0.0%                    | -                        | -                        | -                     | -                        | -                      | 0.0%                   | -        |                            |
| TOTAL EXPENSES & TRANSFERS         | 5,459,900              | 454,992             | 353,004              | 77.6%                   | 101,988                  | 7,118,900                | 593,242               | 447,966                  | 447,966                | 75.5%                  | 145,276  | 94,962                     |
| REVENUES & TRANSFERS:              |                        |                     |                      |                         |                          |                          |                       |                          |                        |                        |          |                            |
| Charges, Commissions & Fees        | 1,800,000              | 150,000             | 183,400              | 122.3%                  | (33,400)                 | 1,800,000                | 150,000               | 244,880                  | 244,880                | 163.3%                 | (94,880) | 61,480                     |
| Other Governments & Agencies:      |                        |                     |                      |                         |                          |                          |                       |                          |                        |                        |          |                            |
| Federal Direct                     | -                      | -                   | -                    | 0.0%                    | -                        | -                        | _                     | -                        | -                      | 0.0%                   | -        | -                          |
| Fed Through State Pass-Through     | -                      | -                   | -                    | 0.0%                    | -                        | -                        | -                     | -                        | -                      | 0.0%                   | -        | -                          |
| Fed Through Other Pass-Through     | -                      | -                   | -                    | 0.0%                    | -                        | -                        | -                     | -                        | -                      | 0.0%                   | -        | -                          |
| State Direct                       | -                      | -                   | -                    | 0.0%                    | -                        | -                        | -                     | -                        | -                      | 0.0%                   | -        | -                          |
| Other Government & Agencies        |                        | -                   | -                    | 0.0%                    | -                        | -                        |                       | -                        | -                      | 0.0%                   | -        |                            |
| Total Other Governments & Agencies |                        | -                   | -                    | 0.0%                    | -                        | -                        | -                     | -                        | -                      | 0.0%                   | -        |                            |
| Other Revenue:                     |                        |                     |                      |                         |                          |                          |                       |                          |                        |                        |          |                            |
| Property Taxes                     | -                      | _                   | -                    | 0.0%                    | -                        | -                        | -                     | -                        | _                      | 0.0%                   | _        | -                          |
| Local Option Sales Tax             | -                      | -                   | -                    | 0.0%                    | -                        | -                        | _                     | -                        | _                      | 0.0%                   | _        | -                          |
| Other Tax, Licences & Permits      | -                      | -                   | -                    | 0.0%                    | -                        | -                        | -                     | -                        | -                      | 0.0%                   | -        | -                          |
| Fines, Forfeits & Penalties        | -                      | -                   | -                    | 0.0%                    | -                        | -                        | _                     | -                        | -                      | 0.0%                   | -        | -                          |
| Compensation from Property         | -                      | -                   | -                    | 0.0%                    | -                        | -                        | -                     | -                        | -                      | 0.0%                   | -        | -                          |
| Miscellaneous Revenue              |                        | -                   | -                    | 0.0%                    | -                        |                          | -                     |                          | -                      | 0.0%                   | -        |                            |
| Total Other Revenue                |                        |                     |                      | 0.0%                    | -                        | -                        |                       | <u>-</u>                 |                        | 0.0%                   | -        | <u> </u>                   |
| Transfers From Other Funds & Units |                        |                     |                      | 0.0%                    | -                        | -                        |                       | <u>-</u>                 |                        | 0.0%                   | -        | <u> </u>                   |
| TOTAL REVENUE & TRANSFERS          | 1,800,000              | 150,000             | 183,400              | 122.3%                  | (33,400)                 | 1,800,000                | 150,000               | 244,880                  | 244,880                | 163.3%                 | (94,880) | 61,480                     |

#### Police GSD General

| Groups                             | Prior Annual<br>Budget | Prior YTD<br>Budget | Prior YTD<br>Actuals | Prior YTD<br>Variance % | Prior YTD<br>Variance \$ | Current Annual<br>Budget | Current YTD<br>Budget | Current Month<br>Actuals | Current YTD<br>Actuals                   | Current YTD Variance % |   | FY22-FY21<br>Act. Variance |
|------------------------------------|------------------------|---------------------|----------------------|-------------------------|--------------------------|--------------------------|-----------------------|--------------------------|--|------------------------|---|----------------------------|
| EXPENSES & TRANSFERS:              | 20.0.301               | 20.0.900            | 71010.0              |                         |                          |                          |                       | 71000                    | 2 10 10 10 10 10 10 10 10 10 10 10 10 10 | 70                     | 7 4 1 1 1 1 1 1 1 1 1 1 1 1 1 1 1 1 1 1 |                            |
| Salaries:                          |                        |                     |                      |                         |                          |                          |                       |                          |  |                        |   |                            |
| Regular Pay                        | 112,100,700            | 9,341,725           | 8,313,481            | 89.0%                   | 1,028,244                | 123,731,900              | 10,310,992            | 8,444,336                | 8,444,336                                | 81.9%                  | 1,866,656                               | 130,855                    |
| Overtime                           | 6,715,500              | 559,625             | (834,428)            | -149.1%                 | 1,394,053                | 6,715,500                | 559,625               | 467,794                  | 467,794                                  | 83.6%                  | 91,831                                  | 1,302,222                  |
| All Other Salary Codes             | 25,847,300             | 2,153,942           | 2,202,303            | 102.2%                  | (48,361)                 | 27,114,900               | 2,259,575             | 2,575,275                | 2,575,275                                | 114.0%                 | (315,700)                               |                            |
| Total Salaries                     | 144,663,500            | 12,055,292          | 9,681,356            | 80.3%                   | 2,373,936                | 157,562,300              | 13,130,192            | 11,487,405               | 11,487,405                               | 87.5%                  | 1,642,787                               | 1,806,049                  |
| Fringes                            | 46,941,200             | 3,911,767           | 3,385,446            | 86.5%                   | 526,321                  | 50,421,100               | 4,201,758             | 4,173,438                | 4,173,438                                | 99.3%                  | 28,320                                  | 787,992                    |
| Other Expenses:                    |                        |                     |                      |                         |                          |                          |                       |                          |  |                        |   |                            |
| Utilities                          | 36,500                 | 3,042               | 1,499                | 49.3%                   | 1,543                    | 73,800                   | 6,150                 | 1,732                    | 1,732                                    | 28.2%                  | 4,418                                   | 233                        |
| Professional & Purchased Services  | 1,045,600              | 87,133              | (9,086)              | -10.4%                  | 96,219                   | 1,591,600                | 132,633               | (23,004)                 | (23,004)                                 | -17.3%                 | 155,637                                 | (13,918)                   |
| Travel, Tuition & Dues             | 235,900                | 19,658              | 9,196                | 46.8%                   | 10,462                   | 239,500                  | 19,958                | 21,482                   | 21,482                                   | 107.6%                 | (1,524)                                 |                            |
| Communications                     | 1,494,800              | 124,567             | 51,141               | 41.1%                   | 73,426                   | 2,601,900                | 216,825               | 49,975                   | 49,975                                   | 23.0%                  | 166,850                                 | (1,166)                    |
| Repairs & Maintenance Services     | 2,654,000              | 221,167             | 125,872              | 56.9%                   | 95,295                   | 4,474,300                | 372,858               | 142,902                  | 142,902                                  | 38.3%                  | 229,956                                 | 17,030                     |
| Internal Service Fees              | 10,915,600             | 909,633             | 909,620              | 100.0%                  | 13                       | 12,111,200               | 1,009,267             | 1,009,267                | 1,009,267                                | 100.0%                 | (0)                                     | 99,647                     |
| All Other Expenses                 | 5,711,300              | 475,942             | 55,608               | 11.7%                   | 420,334                  | 6,519,400                | 543,283               | 113,376                  | 113,376                                  | 20.9%                  | 429,907                                 | 57,768                     |
| Total Other Expenses               | 22,093,700             | 1,841,142           | 1,143,850            | 62.1%                   | 697,292                  | 27,611,700               | 2,300,975             | 1,315,730                | 1,315,730                                | 57.2%                  | 985,245                                 | 171,880                    |
| Transfers to Other Funds & Units   | 412,500                | 34,375              | 7,348                | 21.4%                   | 27,027                   | 382,500                  | 31,875                | 13,946                   | 13,946                                   | 43.8%                  | 17,929                                  | 6,598                      |
| TOTAL EXPENSES & TRANSFERS         | 214,110,900            | 17,842,575          | 14,218,000           | 79.7%                   | 3,624,575                | 235,977,600              | 19,664,800            | 16,990,519               | 16,990,519                               | 86.4%                  | 2,674,281                               | 2,772,519                  |
|                                    |                        |                     |                      |                         |                          |                          |                       |                          |  |                        |   |                            |
| REVENUES & TRANSFERS:              |                        |                     |                      |                         |                          |                          |                       |                          |  |                        |   |                            |
| Charges, Commissions & Fees        | 6,717,100              | 559,758             | 3,498                | 0.6%                    | 556,260                  | 7,401,700                | 616,808               | 351,321                  | 351,321                                  | 57.0%                  | 265,487                                 | 347,823                    |
| Other Governments & Agencies:      |                        |                     |                      |                         |                          |                          |                       |                          |  |                        |   |                            |
| Federal Direct                     | -                      | _                   | -                    | 0.0%                    | -                        | -                        | _                     | _                        | -  | 0.0%                   | -                                       | -                          |
| Fed Through State Pass-Through     | -                      | -                   | -                    | 0.0%                    | -                        | -                        | -                     | -                        | -  | 0.0%                   | -                                       | -                          |
| Fed Through Other Pass-Through     | -                      | -                   | -                    | 0.0%                    | -                        | -                        | -                     | -                        | -  | 0.0%                   | -                                       | -                          |
| State Direct                       | 1,145,000              | 95,417              | -                    | 0.0%                    | 95,417                   | 1,145,000                | 95,417                | 2,325                    | 2,325                                    | 2.4%                   | 93,092                                  | 2,325                      |
| Other Government & Agencies        | -                      | -                   | -                    | 0.0%                    | -                        | -                        | -                     | -                        | -  | 0.0%                   | -                                       | -                          |
| Total Other Governments & Agencies | 1,145,000              | 95,417              | _                    | 0.0%                    | 95,417                   | 1,145,000                | 95,417                | 2,325                    | 2,325                                    | 2.4%                   | 93,092                                  | 2,325                      |
| Other Revenue:                     |                        |                     |                      |                         |                          |                          |                       |                          |  |                        |   |                            |
| Property Taxes                     | -                      | _                   | -                    | 0.0%                    | -                        | -                        | -                     | _                        | -  | 0.0%                   | -                                       | -                          |
| Local Option Sales Tax             | -                      | -                   | -                    | 0.0%                    | -                        | -                        | -                     | -                        | _  | 0.0%                   | -                                       | -                          |
| Other Tax, Licences & Permits      | -                      | -                   | -                    | 0.0%                    | -                        | -                        | -                     | -                        | -  | 0.0%                   | -                                       | -                          |
| Fines, Forfeits & Penalties        | 6,000                  | 500                 | 10                   | 2.0%                    | 490                      | 6,000                    | 500                   | -                        | -  | 0.0%                   | 500                                     | (10)                       |
| Compensation from Property         | -                      | _                   | -                    | 0.0%                    | -                        | -                        | -                     | -                        | -  | 0.0%                   | -                                       | -                          |
| Miscellaneous Revenue              | <u> </u>               | -                   | 10                   | 100.0%                  | (10)                     | -                        | -                     | 40                       | 40                                       | 100.0%                 | (40)                                    | 30                         |
| Total Other Revenue                | 6,000                  | 500                 | 20                   | 4.0%                    | 480                      | 6,000                    | 500                   | 40                       | 40                                       | 8.0%                   | 460                                     | 20                         |
| Transfers From Other Funds & Units |                        |                     |                      |                         |                          |                          |                       |                          |  |                        |   |                            |
|                                    |                        | -                   | -                    | 0.0%                    | -                        | -                        | -                     | -                        | -  | 0.0%                   | -                                       | -                          |
| TOTAL REVENUE & TRANSFERS          | 7,868,100              | -<br>655,675        | -<br>3,518           | 0.0%                    | -<br>652,157             | -<br>8,552,700           | -<br>712,725          | 353,686                  | 353,686                                  | 49.6%                  |   | 350,168                    |

#### Police USD General

| Groups                             | Prior Annual<br>Budget | Prior YTD<br>Budget | Prior YTD<br>Actuals | Prior YTD<br>Variance % | Prior YTD<br>Variance \$ | Current Annual<br>Budget | Current YTD<br>Budget | Current Month<br>Actuals | Current YTD<br>Actuals | Current YTD<br>Variance % |        | FY22-FY21<br>Act. Variance |
|------------------------------------|------------------------|---------------------|----------------------|-------------------------|--------------------------|--------------------------|-----------------------|--------------------------|------------------------|---------------------------|--------|----------------------------|
| EXPENSES & TRANSFERS:              |                        |                     |                      |                         |                          |                          |                       |                          |                        |                           |        |                            |
| Salaries:                          |                        |                     |                      |                         |                          |                          |                       |                          |                        |                           |        |                            |
| Regular Pay                        | _                      | -                   | -                    | 0.0%                    | _                        | -                        | -                     | -                        | _                      | 0.0%                      | -      | -                          |
| Overtime                           | _                      | -                   | _                    | 0.0%                    | -                        | -                        | -                     | -                        | _                      | 0.0%                      | _      | _                          |
| All Other Salary Codes             |                        | -                   | -                    | 0.0%                    | -                        | -                        | -                     | -                        | -                      | 0.0%                      | -      | <u>-</u>                   |
| Total Salaries                     | _                      |                     | _                    | 0.0%                    |                          | _                        |                       | _                        | _                      | 0.0%                      | _      | _                          |
|                                    | <del>-</del>           |                     |                      |                         | <u>-</u>                 |                          |                       | <u> </u>                 |                        |                           |        | <del></del> -              |
| Fringes                            |                        | -                   | -                    | 0.0%                    | -                        | -                        | -                     | -                        | -                      | 0.0%                      | -      |                            |
| Other Expenses:                    |                        |                     |                      |                         |                          |                          |                       |                          |                        |                           |        |                            |
| Utilities                          | -                      | -                   | -                    | 0.0%                    | -                        | -                        | -                     | -                        | -                      | 0.0%                      | -      | -                          |
| Professional & Purchased Services  | -                      | -                   | -                    | 0.0%                    | -                        | -                        | -                     | -                        | -                      | 0.0%                      | -      | -                          |
| Travel, Tuition & Dues             | -                      | -                   | -                    | 0.0%                    | -                        | -                        | -                     | -                        | -                      | 0.0%                      | -      | -                          |
| Communications                     | -                      | -                   | -                    | 0.0%                    | -                        | -                        | -                     | -                        | -                      | 0.0%                      | -      | -                          |
| Repairs & Maintenance Services     | -                      | -                   | -                    | 0.0%                    | -                        | -                        | -                     | -                        | -                      | 0.0%                      | -      | -                          |
| Internal Service Fees              | -                      | -                   | -                    | 0.0%                    | -                        | -                        | -                     | -                        | -                      | 0.0%                      | -      | -                          |
| All Other Expenses                 |                        | -                   | -                    | 0.0%                    | -                        | -                        | -                     | -                        | -                      | 0.0%                      | -      | -                          |
|                                    |                        |                     |                      |                         |                          |                          |                       |                          |                        |                           |        |                            |
| Total Other Expenses               |                        | -                   | -                    | 0.0%                    | -                        | -                        | -                     | -                        | -                      | 0.0%                      | -      | <u> </u>                   |
| Transfers to Other Funds & Units   | 481,000                | 40,083              | -                    | 0.0%                    | 40,083                   | 481,000                  | 40,083                | -                        | -                      | 0.0%                      | 40,083 |                            |
| TOTAL EXPENSES & TRANSFERS         | 481,000                | 40,083              | -                    | 0.0%                    | 40,083                   | 481,000                  | 40,083                | -                        | -                      | 0.0%                      | 40,083 | -                          |
|                                    |                        |                     |                      |                         |                          |                          |                       |                          |                        |                           |        |                            |
| REVENUES & TRANSFERS:              |                        |                     |                      |                         |                          |                          |                       |                          |                        |                           |        |                            |
| Charges, Commissions & Fees        | _                      | _                   | _                    | 0.0%                    | _                        | _                        | _                     | _                        | _                      | 0.0%                      | _      | _                          |
| onargos, commodicino a rocc        |                        |                     |                      | 0.070                   |                          |                          |                       |                          |                        | 0.0 70                    |        |                            |
| Other Governments & Agencies:      |                        |                     |                      |                         |                          |                          |                       |                          |                        |                           |        |                            |
| Federal Direct                     | -                      | -                   | -                    | 0.0%                    | -                        | -                        | -                     | -                        | -                      | 0.0%                      | -      | -                          |
| Fed Through State Pass-Through     | -                      | -                   | -                    | 0.0%                    | -                        | -                        | -                     | -                        | -                      | 0.0%                      | -      | -                          |
| Fed Through Other Pass-Through     | -                      | -                   | -                    | 0.0%                    | -                        | -                        | -                     | -                        | -                      | 0.0%                      | -      | -                          |
| State Direct                       | -                      | -                   | -                    | 0.0%                    | -                        | -                        | -                     | -                        | -                      | 0.0%                      | -      | -                          |
| Other Government & Agencies        |                        | -                   | -                    | 0.0%                    | -                        | -                        | -                     | -                        | -                      | 0.0%                      | -      |                            |
| Total Other Governments & Agencies |                        | -                   | -                    | 0.0%                    | -                        | -                        | -                     | -                        | -                      | 0.0%                      | -      |                            |
| Other Payenus                      |                        |                     |                      |                         |                          |                          |                       |                          |                        |                           |        |                            |
| Other Revenue:                     |                        |                     |                      | 0.00/                   |                          |                          |                       |                          |                        | 0.00/                     |        |                            |
| Property Taxes                     | -                      | -                   | -                    | 0.0%                    | -                        | -                        | -                     | -                        | -                      | 0.0%                      | -      | -                          |
| Local Option Sales Tax             | -                      | -                   | -                    | 0.0%                    | -                        | -                        | -                     | -                        | -                      | 0.0%                      | -      | -                          |
| Other Tax, Licences & Permits      | -                      | -                   | -                    | 0.0%                    | -                        | -                        | -                     | -                        | -                      | 0.0%                      | -      | -                          |
| Fines, Forfeits & Penalties        | -                      | -                   | -                    | 0.0%                    | -                        | -                        | -                     | -                        | -                      | 0.0%                      | -      | -                          |
| Compensation from Property         | -                      | -                   | -                    | 0.0%                    | -                        | -                        | -                     | -                        | -                      | 0.0%                      | -      | -                          |
| Miscellaneous Revenue              |                        | -                   | -                    | 0.0%                    |                          | -                        |                       | -                        | _                      | 0.0%                      | -      | <u>-</u>                   |
| Total Other Revenue                |                        | -                   | -                    | 0.0%                    | -                        | -                        | -                     | -                        | -                      | 0.0%                      | -      | -                          |
| Transfers From Other Funds & Units | <u> </u>               | <u> </u>            |                      | 0.0%                    |                          | <u>-</u>                 |                       | <u> </u>                 | <u> </u>               | 0.0%                      |        | <u>-</u>                   |
| TOTAL REVENUE & TRANSFERS          |                        |                     |                      | 0.0%                    |                          |                          |                       |                          |                        | 0.0%                      |        |                            |
| . STALINETEROL & TRAITOLLING       |                        | -                   |                      | V.V /0                  | 20                       |                          | -                     |                          |                        | U.U /0                    |        |                            |

#### Public Defender GSD General

| Groups                             | Prior Annual<br>Budget | Prior YTD<br>Budget | Prior YTD<br>Actuals | Prior YTD<br>Variance % | Prior YTD<br>Variance \$ | Current Annual<br>Budget | Current YTD<br>Budget | Current Month<br>Actuals | Current YTD<br>Actuals | Current YTD Variance % |            | FY22-FY21<br>Act. Variance |
|------------------------------------|------------------------|---------------------|----------------------|-------------------------|--------------------------|--------------------------|-----------------------|--------------------------|------------------------|------------------------|------------|----------------------------|
| EXPENSES & TRANSFERS:              |                        |                     |                      |                         |                          |                          |                       |                          |                        |                        |            | _                          |
| Salaries:                          |                        |                     |                      |                         |                          |                          |                       |                          |                        |                        |            |                            |
| Regular Pay                        | 6,764,600              | 563,717             | 433,997              | 77.0%                   | 129,720                  | 7,435,700                | 619,642               | 458,477                  | 458,477                | 74.0%                  | 161,165    | 24,480                     |
| Overtime                           | -                      | -                   | -                    | 0.0%                    | (00 544)                 | -                        | -                     | -                        | -                      | 0.0%                   | - (00.700) | -                          |
| All Other Salary Codes             |                        | -                   | 23,511               | 100.0%                  | (23,511)                 | 28,000                   | 2,333                 | 41,121                   | 41,121                 | 1762.3%                | (38,788)   | 17,610                     |
| Total Salaries                     | 6,764,600              | 563,717             | 457,508              | 81.2%                   | 106,209                  | 7,463,700                | 621,975               | 499,598                  | 499,598                | 80.3%                  | 122,377    | 42,090                     |
| Fringes                            | 2,127,600              | 177,300             | 149,945              | 84.6%                   | 27,355                   | 2,355,500                | 196,292               | 172,087                  | 172,087                | 87.7%                  | 24,205     | 22,142                     |
| Other Expenses:                    |                        |                     |                      |                         |                          |                          |                       |                          |                        |                        |            |                            |
| Utilities                          | -                      | -                   | -                    | 0.0%                    | -                        | -                        | -                     | -                        | -                      | 0.0%                   | -          | -                          |
| Professional & Purchased Services  | 10,900                 | 908                 | -                    | 0.0%                    | 908                      | 49,600                   | 4,133                 | -                        | -                      | 0.0%                   | 4,133      | -                          |
| Travel, Tuition & Dues             | 60,900                 | 5,075               | 779                  | 15.3%                   | 4,296                    | 98,500                   | 8,208                 | 2,366                    | 2,366                  | 28.8%                  | 5,842      | 1,587                      |
| Communications                     | 74,200                 | 6,183               | 3,225                | 52.2%                   | 2,958                    | 78,800                   | 6,567                 | 3,752                    | 3,752                  | 57.1%                  | 2,815      | 527                        |
| Repairs & Maintenance Services     | 3,600                  | 300                 | -                    | 0.0%                    | 300                      | 5,100                    | 425                   | -                        | -                      | 0.0%                   | 425        | -                          |
| Internal Service Fees              | 331,800                | 27,650              | 10,282               | 37.2%                   | 17,368                   | 143,200                  | 11,933                | 11,933                   | 11,933                 | 100.0%                 | 0          | 1,651                      |
| All Other Expenses                 | 584,700                | 48,725              | 72,469               | 148.7%                  | (23,744)                 | 646,500                  | 53,875                | 70,123                   | 70,123                 | 130.2%                 | (16,248)   | (2,346)                    |
| Total Other Expenses               | 1,066,100              | 88,842              | 86,755               | 97.7%                   | 2,087                    | 1,021,700                | 85,142                | 88,174                   | 88,174                 | 103.6%                 | (3,032)    | 1,419                      |
| Transfers to Other Funds & Units   |                        | -                   | -                    | 0.0%                    | -                        | -                        | -                     | -                        | -                      | 0.0%                   | -          |                            |
| TOTAL EXPENSES & TRANSFERS         | 9,958,300              | 829,858             | 694,208              | 83.7%                   | 135,650                  | 10,840,900               | 903,408               | 759,859                  | 759,859                | 84.1%                  | 143,549    | 65,651                     |
| REVENUES & TRANSFERS:              |                        |                     |                      |                         |                          |                          |                       |                          |                        |                        |            |                            |
| Charges, Commissions & Fees        |                        | -                   | -                    | 0.0%                    | -                        | -                        | -                     | -                        | -                      | 0.0%                   | -          |                            |
| Other Governments & Agencies:      |                        |                     |                      |                         |                          |                          |                       |                          |                        |                        |            |                            |
| Federal Direct                     | -                      | _                   | _                    | 0.0%                    | -                        | -                        | _                     | -                        | _                      | 0.0%                   | _          | -                          |
| Fed Through State Pass-Through     | -                      | -                   | _                    | 0.0%                    | -                        | -                        | -                     | -                        | -                      | 0.0%                   | -          | -                          |
| Fed Through Other Pass-Through     | -                      | -                   | _                    | 0.0%                    | -                        | -                        | -                     | -                        | -                      | 0.0%                   | -          | -                          |
| State Direct                       | 2,481,100              | 206,758             | -                    | 0.0%                    | 206,758                  | 2,510,900                | 209,242               | -                        | -                      | 0.0%                   | 209,242    | -                          |
| Other Government & Agencies        |                        | -                   | -                    | 0.0%                    | _                        | -                        | -                     | -                        | -                      | 0.0%                   | -          |                            |
| Total Other Governments & Agencies | 2,481,100              | 206,758             | -                    | 0.0%                    | 206,758                  | 2,510,900                | 209,242               | -                        | -                      | 0.0%                   | 209,242    |                            |
| Other Revenue:                     |                        |                     |                      |                         |                          |                          |                       |                          |                        |                        |            |                            |
| Property Taxes                     | _                      | _                   | _                    | 0.0%                    | _                        | _                        | _                     | _                        | _                      | 0.0%                   | _          | _                          |
| Local Option Sales Tax             | -                      | _                   | _                    | 0.0%                    | -                        | -                        | _                     | -                        | _                      | 0.0%                   | _          | -                          |
| Other Tax, Licences & Permits      | -                      | -                   | _                    | 0.0%                    | -                        | -                        | -                     | -                        | -                      | 0.0%                   | -          | -                          |
| Fines, Forfeits & Penalties        | -                      | -                   | _                    | 0.0%                    | -                        | -                        | -                     | -                        | -                      | 0.0%                   | -          | -                          |
| Compensation from Property         | -                      | -                   | -                    | 0.0%                    | -                        | -                        | -                     | -                        | -                      | 0.0%                   | -          | -                          |
| Miscellaneous Revenue              |                        | -                   | -                    | 0.0%                    | -                        | -                        | -                     | -                        | -                      | 0.0%                   | -          |                            |
| Total Other Revenue                |                        | -                   | -                    | 0.0%                    | -                        | -                        | -                     | -                        | -                      | 0.0%                   | -          |                            |
| Transfers From Other Funds & Units |                        | -                   | -                    | 0.0%                    | -                        | -                        | -                     | -                        | -                      | 0.0%                   | -          |                            |
| TOTAL REVENUE & TRANSFERS          | 2,481,100              | 206,758             |                      | 0.0%                    | 206,758                  | 2,510,900                | 209,242               |                          |                        | 0.0%                   | 209,242    |                            |

# Public Library GSD General

| Groups   | Prior Annual<br>Budget | Prior YTD<br>Budget | Prior YTD<br>Actuals | Prior YTD<br>Variance % | Prior YTD<br>Variance \$ | Current Annual<br>Budget | Current YTD<br>Budget | Current Month<br>Actuals | Current YTD<br>Actuals | Current YTD Variance % |          | FY22-FY21<br>Act. Variance |
|--|------------------------|---------------------|----------------------|-------------------------|--------------------------|--------------------------|-----------------------|--------------------------|------------------------|------------------------|----------|----------------------------|
| EXPENSES & TRANSFERS:                            |                        |                     |                      |                         |                          |                          |                       |                          |                        |                        |          |                            |
| Salaries:  |                        |                     |                      |                         |                          |                          |                       |                          |                        |                        |          |                            |
| Regular Pay                                      | 15,120,300             | 1,260,025           | 987,750              | 78.4%                   | 272,275                  | 17,158,800               | 1,429,900             | 918,983                  | 918,983                | 64.3%                  | 510,917  | (68,767)                   |
| Overtime   | -                      | -                   | 1,596                | 100.0%                  | (1,596)                  | -                        | -                     | 3,791                    | 3,791                  | 100.0%                 | (3,791)  | 2,195                      |
| All Other Salary Codes                           | 1,105,300              | 92,108              | 169,411              | 183.9%                  | (77,303)                 | 1,239,800                | 103,317               | 199,387                  | 199,387                | 193.0%                 | (96,070) | 29,976                     |
| Total Salaries                                   | 16,225,600             | 1,352,133           | 1,158,757            | 85.7%                   | 193,376                  | 18,398,600               | 1,533,217             | 1,122,161                | 1,122,161              | 73.2%                  | 411,056  | (36,596)                   |
| Fringes  | 5,646,200              | 470,517             | 459,105              | 97.6%                   | 11,412                   | 6,615,000                | 551,250               | 455,351                  | 455,351                | 82.6%                  | 95,899   | (3,754)                    |
| Other Expenses:                                  |                        |                     |                      |                         |                          |                          |                       |                          |                        |                        |          |                            |
| Utilities  | 1,643,100              | 136,925             | 39,532               | 28.9%                   | 97,393                   | 1,668,100                | 139,008               | 26,349                   | 26,349                 | 19.0%                  | 112,659  | (13,183)                   |
| Professional & Purchased Services                | 3,384,500              | 282,042             | 1,240,174            | 439.7%                  | (958,132)                | 2,360,000                | 196,667               | 182,290                  | 182,290                | 92.7%                  | 14,377   | (1,057,884)                |
| Travel, Tuition & Dues                           | 25,800                 | 2,150               | 10,165               | 472.8%                  | (8,015)                  | 514,700                  | 42,892                | 1,936                    | 1,936                  | 4.5%                   | 40,956   | (8,229)                    |
| Communications                                   | 603,400                | 50,283              | 105,915              | 210.6%                  | (55,632)                 | 611,400                  | 50,950                | 28,774                   | 28,774                 | 56.5%                  | 22,176   | (77,141)                   |
| Repairs & Maintenance Services                   | 493,100                | 41,092              | 224,833              | 547.1%                  | (183,741)                | 493,100                  | 41,092                | 7,085                    | 7,085                  | 17.2%                  | 34,007   | (217,748)                  |
| Internal Service Fees                            | 2,082,200              | 173,517             | 184,387              | 106.3%                  | (10,870)                 | 2,323,000                | 193,583               | 193,583                  | 193,583                | 100.0%                 | 0        | 9,196                      |
| All Other Expenses                               | 1,661,400              | 138,450             | 52,927               | 38.2%                   | 85,523                   | 1,676,400                | 139,700               | 58,224                   | 58,224                 | 41.7%                  | 81,476   | 5,297                      |
| Total Other Expenses                             | 9,893,500              | 824,458             | 1,857,933            | 225.4%                  | (1,033,475)              | 9,646,700                | 803,892               | 498,241                  | 498,241                | 62.0%                  | 305,651  | (1,359,692)                |
| Transfers to Other Funds & Units                 |                        |                     | _                    | 0.0%                    | _                        |                          |                       |                          | -                      | 0.0%                   |          | <u>-</u>                   |
| TOTAL EXPENSES & TRANSFERS                       | 31,765,300             | 2,647,108           | 3,475,795            | 131.3%                  | (828,687)                | 34,660,300               | 2,888,358             | 2,075,753                | 2,075,753              | 71.9%                  | 812,605  | (1,400,042)                |
|  |                        |                     |                      |                         |                          |                          |                       |                          |                        |                        |          |                            |
| REVENUES & TRANSFERS:                            |                        |                     |                      |                         |                          |                          |                       |                          |                        |                        |          |                            |
| Charges, Commissions & Fees                      | 182,200                | 15,183              | 2,187                | 14.4%                   | 12,996                   | 182,200                  | 15,183                | 4,658                    | 4,658                  | 30.7%                  | 10,525   | 2,471                      |
| Other Governments & Agencies:                    |                        |                     |                      |                         |                          |                          |                       |                          |                        |                        |          |                            |
| Federal Direct                                   | -                      | -                   | -                    | 0.0%                    | -                        | -                        | -                     | -                        | -                      | 0.0%                   | -        | =                          |
| Fed Through State Pass-Through                   | -                      | -                   | -                    | 0.0%                    | -                        | -                        | -                     | -                        | -                      | 0.0%                   | -        | -                          |
| Fed Through Other Pass-Through                   | -                      | -                   | -                    | 0.0%                    | -                        | -                        | -                     | -                        | -                      | 0.0%                   | -        | -                          |
| State Direct                                     | -                      | -                   | -                    | 0.0%                    | -                        | -                        | -                     | -                        | -                      | 0.0%                   | -        | -                          |
| Other Government & Agencies                      |                        |                     |                      | 0.0%                    | -                        |                          |                       |                          |                        | 0.0%                   | -        |                            |
| Total Other Governments & Agencies               |                        | -                   | -                    | 0.0%                    | -                        | -                        | -                     | -                        | -                      | 0.0%                   | -        | -                          |
| Other Revenue:                                   |                        |                     |                      |                         |                          |                          |                       |                          |                        |                        |          |                            |
| Property Taxes                                   |                        |                     |                      | 0.0%                    |                          |                          |                       |                          |                        | 0.0%                   |          |                            |
| Local Option Sales Tax                           | -                      | -                   | -                    |                         | -                        | -                        | -                     | -                        | -                      | 0.0%                   | -        | -                          |
| Other Tax, Licences & Permits                    | -                      | -                   | -                    | 0.0%<br>0.0%            | -                        | -                        | -                     | -                        | -                      | 0.0%                   | -        | -                          |
| Fines, Forfeits & Penalties                      | -                      | -                   | -                    | 0.0%                    | -                        | -                        | -                     | -                        | -                      | 0.0%                   | _        | -                          |
|  | -                      | -                   | -                    |                         | -                        | -                        | -                     | -                        | -                      |                        | -        | -                          |
| Compensation from Property Miscellaneous Revenue | -                      | -                   | -                    | 0.0%<br>0.0%            | -                        | -                        | -                     | -                        | -                      | 0.0%<br>0.0%           | -        | -                          |
|  |                        |                     |                      |                         |                          |                          |                       |                          |                        |                        |          | _                          |
| Total Other Revenue                              | -                      | -                   | -                    | 0.0%                    | -                        | -                        | -                     | -                        | -                      | 0.0%                   | -        |                            |
| Transfers From Other Funds & Units               | -                      | -                   | -                    | 0.0%                    | -                        | -                        | -                     | -                        | -                      | 0.0%                   | -        |                            |
| TOTAL REVENUE & TRANSFERS                        | 182,200                | 15,183              | 2,187                | 14.4%                   | <b>12,996</b>            | 182,200                  | 15,183                | 4,658                    | 4,658                  | 30.7%                  | 10,525   | 2,471                      |

# Public Works GSD General

| Groups                             | Prior Annual<br>Budget | Prior YTD<br>Budget | Prior YTD<br>Actuals | Prior YTD<br>Variance % | Prior YTD<br>Variance \$ | Current Annual<br>Budget | Current YTD<br>Budget | Current Month<br>Actuals | Current YTD Actuals | Current YTD Variance % |                      | FY22-FY21<br>Act. Variance |
|------------------------------------|------------------------|---------------------|----------------------|-------------------------|--------------------------|--------------------------|-----------------------|--------------------------|---------------------|------------------------|----------------------|----------------------------|
| EXPENSES & TRANSFERS:              | Daaget                 | Budget              | Aotuuis              | Variance 70             | ναιταίτου ψ              | Daaget                   | Buaget                | Aotuuis                  | Hotauis             | Variation 70           | <del>γαπαπου φ</del> | Act. Variance              |
| Salaviaa                           |                        |                     |                      |                         |                          |                          |                       |                          |                     |                        |                      |                            |
| <b>Salaries:</b><br>Regular Pay    | 14,651,700             | 1,220,975           | 930,920              | 76.2%                   | 290,055                  | 18,793,300               | 1,566,108             | 902,951                  | 902,951             | 57.7%                  | 663,157              | (27,969)                   |
| Overtime                           | 449,900                | 37,492              | 33,076               | 88.2%                   | 4,416                    | 494,100                  | 41,175                | 45,918                   | 45,918              | 111.5%                 | (4,743)              |                            |
| All Other Salary Codes             | 42,000                 | 3,500               | 164,740              | 4706.9%                 | (161,240)                | 181,400                  | 15,117                | 186,244                  | 186,244             | 1232.0%                | (171,127)            |                            |
| Total Salaries                     | 15,143,600             | 1,261,967           | 1,128,736            | 89.4%                   | 133,231                  | 19,468,800               | 1,622,400             | 1,135,113                | 1,135,113           | 70.0%                  | 487,287              | 6,377                      |
| Fringes                            | 5,633,300              | 469,442             | 444,916              | 94.8%                   | 24,526                   | 7,416,300                | 618,025               | 466,301                  | 466,301             | 75.5%                  | 151,724              | 21,385                     |
| Other Evnences                     |                        |                     |                      |                         |                          |                          |                       |                          |                     |                        |                      |                            |
| Other Expenses: Utilities          | 556,400                | 46,367              | 10,626               | 22.9%                   | 35,741                   | 532,800                  | 44,400                | 2,274                    | 2,274               | 5.1%                   | 42,126               | (8,352)                    |
| Professional & Purchased Services  | 482,200                | 40,183              | (53,311)             | -132.7%                 | 93,494                   | 1,623,900                | 135,325               | (25,447)                 | (25,447)            |                        | 160,772              | (8,332)<br>27,864          |
| Travel, Tuition & Dues             | 33,900                 | 2,825               | (55,511)             | 0.0%                    | 2,825                    | 58,400                   | 4,867                 | 8,812                    | 8,812               | 181.1%                 | (3,945)              |                            |
| Communications                     | 278,000                | 23,167              | 20,595               | 88.9%                   | 2,572                    | 278,000                  | 23,167                | 11,934                   | 11,934              | 51.5%                  | 11,233               | (8,661)                    |
| Repairs & Maintenance Services     | 78,600                 | 6,550               | -                    | 0.0%                    | 6,550                    | 84,600                   | 7,050                 | (1,843)                  | (1,843)             |                        | 8,893                | (1,843)                    |
| Internal Service Fees              | 3,105,300              | 258,775             | 258,724              | 100.0%                  | 51                       | 5,342,000                | 445,167               | 445,117                  | 445,117             | 100.0%                 | 50                   | 186,393                    |
| All Other Expenses                 | 1,647,300              | 137,275             | 46,822               | 34.1%                   | 90,453                   | 2,025,800                | 168,817               | 59,345                   | 59,345              | 35.2%                  | 109,472              | 12,523                     |
| Total Other Expenses               | 6,181,700              | 515,142             | 283,456              | 55.0%                   | 231,686                  | 9,945,500                | 828,792               | 500,192                  | 500,192             | 60.4%                  | 328,600              | 216,736                    |
| Transfers to Other Funds & Units   | 7,524,600              | 627,050             | -                    | 0.0%                    | 627,050                  | 3,870,200                | 322,517               | _                        |                     | 0.0%                   | 322,517              |                            |
|                                    |                        |                     | 4 057 400            |                         |                          |                          |                       | 2 404 606                | 2 404 606           |                        |                      | 244 400                    |
| TOTAL EXPENSES & TRANSFERS         | 34,483,200             | 2,873,600           | 1,857,108            | 64.6%                   | 1,016,492                | 40,700,800               | 3,391,733             | 2,101,606                | 2,101,606           | 62.0%                  | 1,290,127            | 244,498                    |
| REVENUES & TRANSFERS:              |                        |                     |                      |                         |                          |                          |                       |                          |                     |                        |                      |                            |
|                                    |                        |                     |                      |                         |                          |                          |                       |                          |                     |                        |                      |                            |
| Charges, Commissions & Fees        | 1,160,200              | 96,683              | 45,984               | 47.6%                   | 50,699                   | 793,200                  | 66,100                | 94,322                   | 94,322              | 142.7%                 | (28,222)             | 48,338                     |
| Other Governments & Agencies:      |                        |                     |                      |                         |                          |                          |                       |                          |                     |                        |                      |                            |
| Federal Direct                     | -                      | _                   | -                    | 0.0%                    | _                        | _                        | _                     | _                        | -                   | 0.0%                   | _                    | -                          |
| Fed Through State Pass-Through     | -                      | -                   | -                    | 0.0%                    | -                        | _                        | -                     | -                        | -                   | 0.0%                   | -                    | -                          |
| Fed Through Other Pass-Through     | -                      | -                   | -                    | 0.0%                    | -                        | _                        | -                     | -                        | -                   | 0.0%                   | -                    | -                          |
| State Direct                       | -                      | -                   | -                    | 0.0%                    | -                        | -                        | -                     | -                        | -                   | 0.0%                   | -                    | -                          |
| Other Government & Agencies        | 4,900                  | 408                 | -                    | 0.0%                    | 408                      | 4,900                    | 408                   | -                        | -                   | 0.0%                   | 408                  |                            |
| Total Other Governments & Agencies | 4,900                  | 408                 | -                    | 0.0%                    | 408                      | 4,900                    | 408                   | -                        | -                   | 0.0%                   | 408                  |                            |
| Other Revenue:                     |                        |                     |                      |                         |                          |                          |                       |                          |                     |                        |                      |                            |
| Property Taxes                     | _                      | _                   | _                    | 0.0%                    | _                        | _                        | _                     | _                        | _                   | 0.0%                   | _                    | -                          |
| Local Option Sales Tax             | _                      | _                   | _                    | 0.0%                    | _                        | -                        | _                     | _                        | _                   | 0.0%                   | _                    | _                          |
| Other Tax, Licences & Permits      | 3,473,700              | 289,475             | 558,869              | 193.1%                  | (269,394)                | 4,782,000                | 398,500               | 462,989                  | 462,989             | 116.2%                 | (64,489)             | (95,880)                   |
| Fines, Forfeits & Penalties        | -                      | -                   | -                    | 0.0%                    | (=00,00.)                | -,,                      | -                     | -                        | -                   | 0.0%                   | -                    | -                          |
| Compensation from Property         | _                      | _                   | -                    | 0.0%                    | _                        | -                        | -                     | _                        | -                   | 0.0%                   | -                    | -                          |
| Miscellaneous Revenue              |                        | -                   | (423)                | 100.0%                  | 423                      | -                        | -                     | 30                       | 30                  | 100.0%                 | (30)                 | 453                        |
| Total Other Revenue                | 3,473,700              | 289,475             | 558,446              | 192.9%                  | (268,971)                | 4,782,000                | 398,500               | 463,019                  | 463,019             | 116.2%                 | (64,519)             | (95,427)                   |
| Transfers From Other Funds & Units |                        |                     | -                    | 0.0%                    |                          | <u>-</u>                 | -                     | <u>-</u>                 |                     | 0.0%                   | _                    | -                          |
| TOTAL REVENUE & TRANSFERS          | 4,638,800              | 386,567             | 604,430              | 156.4%                  | (217,863)                | 5,580,100                | 465,008               | 557,341                  | 557,341             | 119.9%                 |                      | (47,089)                   |
| I O I AL REVENUE & I RANSFERS      | 4,030,000              | 300,307             | 004,430              | 130.4%                  | <u>(217,063)</u><br>42   | 5,500,100                | 400,000               | 337,34T                  | 337,34T             | 113.3%                 | (32,333)             | ( <del>4</del> 7,003)      |

# Public Works USD General

| Groups                             | Prior Annual<br>Budget | Prior YTD<br>Budget | Prior YTD<br>Actuals | Prior YTD<br>Variance % | Prior YTD<br>Variance \$ | Current Annual<br>Budget | Current YTD<br>Budget | Current Month<br>Actuals                 | Current YTD Actuals | Current YTD Variance % |           | FY22-FY21<br>Act. Variance |
|------------------------------------|------------------------|---------------------|----------------------|-------------------------|--------------------------|--------------------------|-----------------------|--|---------------------|------------------------|-----------|----------------------------|
| EXPENSES & TRANSFERS:              |                        |                     | 7100000              | 10.10.100 /0            | - Tunium 00 Y            |                          |                       | 2 10 10 10 10 10 10 10 10 10 10 10 10 10 | 7.000.0             | 70                     | γ         |                            |
| Salaries:                          |                        |                     |                      |                         |                          |                          |                       |  |                     |                        |           |                            |
| Regular Pay                        | 1,184,700              | 98,725              | 63,261               | 64.1%                   | 35,464                   | 1,239,200                | 103,267               | 74,209                                   | 74,209              | 71.9%                  | 29,058    | 10,948                     |
| Overtime                           | 66,000                 | 5,500               | 1,983                | 36.1%                   | 3,517                    | 66,000                   | 5,500                 | 4,766                                    | 4,766               | 86.7%                  |           | 2,783                      |
| All Other Salary Codes             | 20,600                 | 1,717               | 13,222               | 770.2%                  | (11,505)                 | 31,500                   | 2,625                 | 19,608                                   | 19,608              | 747.0%                 | (16,983)  | 6,386                      |
| Total Salaries                     | 1,271,300              | 105,942             | 78,466               | 74.1%                   | 27,476                   | 1,336,700                | 111,392               | 98,583                                   | 98,583              | 88.5%                  | 12,809    | 20,117                     |
| Fringes                            | 542,300                | 45,192              | 34,776               | 77.0%                   | 10,416                   | 555,600                  | 46,300                | 43,153                                   | 43,153              | 93.2%                  | 3,147     | 8,377                      |
| Other Expenses:                    |                        |                     |                      |                         |                          |                          |                       |  |                     |                        |           |                            |
| Utilities                          | 8,062,200              | 671,850             | 10,331               | 1.5%                    | 661,519                  | 8,088,200                | 674,017               | 1,778                                    | 1,778               | 0.3%                   | 672,239   | (8,553)                    |
| Professional & Purchased Services  | 26,000                 | 2,167               | -                    | 0.0%                    | 2,167                    | -                        | -                     | -  | -                   | 0.0%                   | -         | -                          |
| Travel, Tuition & Dues             | · -                    | -                   | -                    | 0.0%                    | -                        | -                        | -                     | -  | -                   | 0.0%                   | -         | -                          |
| Communications                     | -                      | -                   | -                    | 0.0%                    | -                        | -                        | -                     | -  | -                   | 0.0%                   | -         | -                          |
| Repairs & Maintenance Services     | 33,500                 | 2,792               | -                    | 0.0%                    | 2,792                    | 33,500                   | 2,792                 | (1,485)                                  | (1,485)             |                        |           | (1,485)                    |
| Internal Service Fees              | 212,200                | 17,683              | 17,683               | 100.0%                  | 0                        | 178,600                  | 14,883                | 14,883                                   | 14,883              | 100.0%                 |           | (2,800)                    |
| All Other Expenses                 | 18,300                 | 1,525               | -                    | 0.0%                    | 1,525                    | 18,300                   | 1,525                 | -  | -                   | 0.0%                   | 1,525     | <u>-</u>                   |
| Total Other Expenses               | 8,352,200              | 696,017             | 28,014               | 4.0%                    | 668,003                  | 8,318,600                | 693,217               | 15,176                                   | 15,176              | 2.2%                   | 678,041   | (12,838)                   |
| Transfers to Other Funds & Units   | 20,480,900             | 1,706,742           |                      | 0.0%                    | 1,706,742                | 20,736,800               | 1,728,067             | -  |                     | 0.0%                   | 1,728,067 |                            |
| TOTAL EXPENSES & TRANSFERS         | 30,646,700             | 2,553,892           | 141,256              | 5.5%                    | 2,412,636                | 30,947,700               | 2,578,975             | 156,912                                  | 156,912             | 6.1%                   | 2,422,063 | 15,656                     |
|                                    |                        |                     |                      |                         |                          |                          |                       |  |                     |                        |           |                            |
| REVENUES & TRANSFERS:              |                        |                     |                      |                         |                          |                          |                       |  |                     |                        |           |                            |
| Charges, Commissions & Fees        | 67,200                 | 5,600               | 63,664               | 1136.9%                 | (58,064)                 | 56,000                   | 4,667                 | -  | -                   | 0.0%                   | 4,667     | (63,664)                   |
| Other Governments & Agencies:      |                        |                     |                      |                         |                          |                          |                       |  |                     |                        |           |                            |
| Federal Direct                     | -                      | -                   | -                    | 0.0%                    | -                        | -                        | -                     | -  | -                   | 0.0%                   | -         | -                          |
| Fed Through State Pass-Through     | -                      | -                   | -                    | 0.0%                    | -                        | -                        | -                     | -  | -                   | 0.0%                   | -         | -                          |
| Fed Through Other Pass-Through     | -                      | -                   | -                    | 0.0%                    | -                        | -                        | -                     | -  | -                   | 0.0%                   | -         | -                          |
| State Direct                       | -                      | -                   | -                    | 0.0%                    | -                        | -                        | -                     | -  | -                   | 0.0%                   | -         | -                          |
| Other Government & Agencies        | <del>-</del>           | <u>-</u>            | <u>-</u>             | 0.0%                    | <u>-</u>                 | <u>-</u>                 | <u>-</u>              | -  | <u>-</u>            | 0.0%                   | <u>-</u>  | <u>-</u>                   |
| Total Other Governments & Agencies |                        | -                   | -                    | 0.0%                    | -                        | -                        | -                     | -  | -                   | 0.0%                   | -         |                            |
| Other Revenue:                     |                        |                     |                      |                         |                          |                          |                       |  |                     |                        |           |                            |
| Property Taxes                     | -                      | -                   | -                    | 0.0%                    | -                        | -                        | -                     | -  | -                   | 0.0%                   | -         | -                          |
| Local Option Sales Tax             | -                      | _                   | -                    | 0.0%                    | -                        | -                        | -                     | -  | -                   | 0.0%                   | -         | -                          |
| Other Tax, Licences & Permits      | -                      | -                   | -                    | 0.0%                    | -                        | -                        | -                     | -  | -                   | 0.0%                   | -         | -                          |
| Fines, Forfeits & Penalties        | -                      | -                   | -                    | 0.0%                    | -                        | -                        | -                     | -  | -                   | 0.0%                   | -         | -                          |
| Compensation from Property         | -                      | -                   | -                    | 0.0%                    | -                        | -                        | -                     | -  | -                   | 0.0%                   | -         | -                          |
| Miscellaneous Revenue              |                        | _                   | -                    | 0.0%                    | -                        | -                        | -                     | -  | -                   | 0.0%                   | -         |                            |
| Total Other Revenue                |                        | -                   | -                    | 0.0%                    | -                        | -                        | -                     | -  | -                   | 0.0%                   | -         |                            |
| Transfers From Other Funds & Units |                        |                     |                      |                         |                          |                          |                       |  |                     |                        |           |                            |
|                                    |                        | -                   | -                    | 0.0%                    | -                        | -                        | -                     | -  | -                   | 0.0%                   | -         |                            |

# Register of Deeds GSD General

| Groups                             | Prior Annual<br>Budget | Prior YTD<br>Budget | Prior YTD<br>Actuals | Prior YTD<br>Variance % | Prior YTD<br>Variance \$ | Current Annual<br>Budget | Current YTD<br>Budget | Current Month<br>Actuals | Current YTD<br>Actuals | Current YTD<br>Variance % |         | FY22-FY21<br>Act. Variance |
|------------------------------------|------------------------|---------------------|----------------------|-------------------------|--------------------------|--------------------------|-----------------------|--------------------------|------------------------|---------------------------|---------|----------------------------|
| EXPENSES & TRANSFERS:              |                        | •                   |                      |                         |                          |                          | <b>-</b>              |                          |                        |                           |         |                            |
| Salaries:                          |                        |                     |                      |                         |                          |                          |                       |                          |                        |                           |         |                            |
| Regular Pay                        | -                      | -                   | -                    | 0.0%                    | -                        | -                        | -                     | -                        | -                      | 0.0%                      | -       | -                          |
| Overtime                           | -                      | -                   | -                    | 0.0%                    | -                        | -                        | -                     | -                        | -                      | 0.0%                      | -       | -                          |
| All Other Salary Codes             |                        | -                   | -                    | 0.0%                    | -                        | -                        | _                     | -                        | -                      | 0.0%                      | -       |                            |
| Total Salaries                     |                        | -                   | -                    | 0.0%                    | -                        | -                        | -                     | -                        | -                      | 0.0%                      | -       |                            |
| Fringes                            |                        | -                   | -                    | 0.0%                    |                          | -                        |                       | -                        | _                      | 0.0%                      |         |                            |
| Other Expenses:                    |                        |                     |                      |                         |                          |                          |                       |                          |                        |                           |         |                            |
| Utilities                          | -                      | _                   | -                    | 0.0%                    | -                        | -                        | _                     | -                        | -                      | 0.0%                      | -       | -                          |
| Professional & Purchased Services  | -                      | -                   | -                    | 0.0%                    | -                        | -                        | -                     | -                        | -                      | 0.0%                      | -       | -                          |
| Travel, Tuition & Dues             | -                      | -                   | -                    | 0.0%                    | -                        | -                        | -                     | -                        | -                      | 0.0%                      | -       | -                          |
| Communications                     | 21,000                 | 1,750               | 1,079                | 61.7%                   | 671                      | 21,000                   | 1,750                 | 753                      | 753                    | 43.0%                     | 997     | (326)                      |
| Repairs & Maintenance Services     | -                      | -                   | -                    | 0.0%                    | -                        | -                        | -                     | -                        | -                      | 0.0%                      | -       | -                          |
| Internal Service Fees              | 100,500                | 8,375               | 8,375                | 100.0%                  | -                        | 140,000                  | 11,667                | 11,667                   | 11,667                 | 100.0%                    | (0)     | 3,292                      |
| All Other Expenses                 | 132,200                | 11,017              | 10,833               | 98.3%                   | 184                      | 132,200                  | 11,017                | 10,887                   | 10,887                 | 98.8%                     | 130     | 54_                        |
| Total Other Expenses               | 253,700                | 21,142              | 20,287               | 96.0%                   | 855                      | 293,200                  | 24,433                | 23,307                   | 23,307                 | 95.4%                     | 1,126   | 3,020                      |
| Transfers to Other Funds & Units   |                        | -                   | -                    | 0.0%                    | -                        | -                        | -                     | -                        | -                      | 0.0%                      | -       |                            |
| TOTAL EXPENSES & TRANSFERS         | 253,700                | 21,142              | 20,287               | 96.0%                   | 855                      | 293,200                  | 24,433                | 23,307                   | 23,307                 | 95.4%                     | 1,126   | 3,020                      |
| REVENUES & TRANSFERS:              |                        |                     |                      |                         |                          |                          |                       |                          |                        |                           |         |                            |
| Charges, Commissions & Fees        | 2,526,400              | 210,533             | -                    | 0.0%                    | 210,533                  | 2,500,000                | 208,333               | -                        | -                      | 0.0%                      | 208,333 | <u> </u>                   |
| Other Governments & Agencies:      |                        |                     |                      |                         |                          |                          |                       |                          |                        |                           |         |                            |
| Federal Direct                     | -                      | -                   | -                    | 0.0%                    | -                        | -                        | -                     | -                        | -                      | 0.0%                      | -       | -                          |
| Fed Through State Pass-Through     | -                      | -                   | -                    | 0.0%                    | -                        | -                        | -                     | -                        | -                      | 0.0%                      | -       | -                          |
| Fed Through Other Pass-Through     | -                      | -                   | -                    | 0.0%                    | -                        | -                        | -                     | -                        | -                      | 0.0%                      | -       | -                          |
| State Direct                       | -                      | -                   | -                    | 0.0%                    | -                        | -                        | -                     | -                        | -                      | 0.0%                      | -       | -                          |
| Other Government & Agencies        | -                      | -                   | -                    | 0.0%                    | -                        | -                        | -                     | -                        | -                      | 0.0%                      | -       | -                          |
| Total Other Governments & Agencies |                        | -                   | -                    | 0.0%                    | -                        | -                        | -                     | -                        | -                      | 0.0%                      | -       |                            |
| Other Revenue:                     |                        |                     |                      |                         |                          |                          |                       |                          |                        |                           |         |                            |
| Property Taxes                     | -                      | -                   | -                    | 0.0%                    | -                        | -                        | -                     | -                        | -                      | 0.0%                      | -       | -                          |
| Local Option Sales Tax             | -                      | -                   | -                    | 0.0%                    | -                        | -                        | -                     | -                        | -                      | 0.0%                      | -       | -                          |
| Other Tax, Licences & Permits      | -                      | -                   | -                    | 0.0%                    | -                        | -                        | -                     | -                        | -                      | 0.0%                      | -       | -                          |
| Fines, Forfeits & Penalties        | -                      | _                   | -                    | 0.0%                    | -                        | -                        | -                     | -                        | -                      | 0.0%                      | -       | -                          |
| Compensation from Property         | -                      | -                   | -                    | 0.0%                    | -                        | -                        | -                     | -                        | -                      | 0.0%                      | -       | -                          |
| Miscellaneous Revenue              |                        | -                   | -                    | 0.0%                    | -                        | -                        | -                     | -                        | -                      | 0.0%                      | -       |                            |
| Total Other Revenue                |                        | _                   | -                    | 0.0%                    | -                        | -                        | -                     | -                        | _                      | 0.0%                      | -       |                            |
| Transfers From Other Funds & Units |                        |                     | _                    | 0.0%                    | -                        | -                        | -                     | -                        |                        | 0.0%                      | -       |                            |
| TOTAL REVENUE & TRANSFERS          | 2,526,400              | 210,533             |                      | 0.0%                    | 210,533                  | 2,500,000                | 208,333               |                          | <u>-</u>               | 0.0%                      | 208,333 |                            |

#### Sheriff GSD General

| Groups                             | Prior Annual<br>Budget | Prior YTD<br>Budget | Prior YTD<br>Actuals | Prior YTD<br>Variance % | Prior YTD<br>Variance \$ | Current Annual<br>Budget | Current YTD<br>Budget | Current Month<br>Actuals | Current YTD Actuals | Current YTD Variance % |                       | FY22-FY21<br>Act. Variance |
|------------------------------------|------------------------|---------------------|----------------------|-------------------------|--------------------------|--------------------------|-----------------------|--------------------------|---------------------|------------------------|-----------------------|----------------------------|
| EXPENSES & TRANSFERS:              |                        |                     |                      |                         |                          | <del>-</del>             |                       |                          |                     |                        |                       |                            |
| Salaries:                          |                        |                     |                      |                         |                          |                          |                       |                          |                     |                        |                       |                            |
| Regular Pay                        | 41,603,000             | 3,466,917           | 2,718,944            | 78.4%                   | 747,973                  | 43,714,600               | 3,642,883             | 3,044,212                | 3,044,212           | 83.6%                  | 598,671               | 325,268                    |
| Overtime All Other Salary Codes    | -<br>9,464,500         | -<br>788,708        | 188,590<br>819,078   | 100.0%<br>103.9%        | (188,590)<br>(30,370)    | 10,314,200               | -<br>859,517          | 235,190<br>946,553       | 235,190<br>946,553  | 100.0%<br>110.1%       | (235,190)<br>(87,036) | 46,600<br>127,475          |
| •                                  |                        | ,                   | •                    |                         |                          |                          | •                     | •                        |                     |                        | <u> </u>              |                            |
| Total Salaries                     | 51,067,500             | 4,255,625           | 3,726,612            | 87.6%                   | 529,013                  | 54,028,800               | 4,502,400             | 4,225,955                | 4,225,955           | 93.9%                  | 276,445               | 499,343                    |
| Fringes                            | 19,505,500             | 1,625,458           | 1,372,104            | 84.4%                   | 253,354                  | 20,751,600               | 1,729,300             | 1,609,049                | 1,609,049           | 93.0%                  | 120,251               | 236,945                    |
| Other Expenses:                    |                        |                     |                      |                         |                          |                          |                       |                          |                     |                        |                       |                            |
| Utilities                          | 2,722,600              | 226,883             | 156,604              | 69.0%                   | 70,279                   | 2,860,600                | 238,383               | 245,064                  | 245,064             | 102.8%                 | (6,681)               |                            |
| Professional & Purchased Services  | 8,436,200              | 703,017             | 910,131              | 129.5%                  | (207,114)                | 8,696,900                | 724,742               | 1,109,532                | 1,109,532           | 153.1%                 | (384,790)             |                            |
| Travel, Tuition & Dues             | 59,600                 | 4,967               | (14,234)             | -286.6%                 | 19,201                   | 59,700                   | 4,975                 | 15,384                   | 15,384              | 309.2%                 | (10,409)              |                            |
| Communications                     | 350,200                | 29,183              | 27,527               | 94.3%                   | 1,656                    | 360,000                  | 30,000                | 85,388                   | 85,388              | 284.6%                 | (55,388)              |                            |
| Repairs & Maintenance Services     | 272,700                | 22,725              | 22,642               | 99.6%                   | 83                       | 308,400                  | 25,700                | 58,198                   | 58,198              | 226.5%                 | (32,498)              |                            |
| Internal Service Fees              | 2,009,600              | 167,467             | 167,399              | 100.0%                  | 68                       | 2,662,700                | 221,892               | 196,058                  | 196,058             | 88.4%                  | 25,834                | 28,659                     |
| All Other Expenses                 | 3,097,900              | 258,158             | 153,682              | 59.5%                   | 104,476                  | 2,350,000                | 195,833               | 358,568                  | 358,568             | 183.1%                 | (162,735)             | 204,886                    |
| Total Other Expenses               | 16,948,800             | 1,412,400           | 1,423,751            | 100.8%                  | (11,351)                 | 17,298,300               | 1,441,525             | 2,068,192                | 2,068,192           | 143.5%                 | (626,667)             | 644,441                    |
| Transfers to Other Funds & Units   | 25,400                 | 2,117               | -                    | 0.0%                    | 2,117                    | 25,400                   | 2,117                 | -                        | -                   | 0.0%                   | 2,117                 |                            |
| TOTAL EXPENSES & TRANSFERS         | 87,547,200             | 7,295,600           | 6,522,467            | 89.4%                   | 773,133                  | 92,104,100               | 7,675,342             | 7,903,196                | 7,903,196           | 103.0%                 | (227,854)             | 1,380,729                  |
| DEVENUES & TRANSFERS               |                        |                     |                      |                         |                          |                          |                       |                          |                     |                        |                       |                            |
| REVENUES & TRANSFERS:              |                        |                     |                      |                         |                          |                          |                       |                          |                     |                        |                       |                            |
| Charges, Commissions & Fees        | 2,705,000              | 225,417             | 43,917               | 19.5%                   | 181,500                  | 2,705,000                | 225,417               | 48,704                   | 48,704              | 21.6%                  | 176,713               | 4,787                      |
| Other Governments & Agencies:      |                        |                     |                      |                         |                          |                          |                       |                          |                     |                        |                       |                            |
| Federal Direct                     | 2,208,200              | 184,017             | (598,837)            | -325.4%                 | 782,854                  | 3,208,200                | 267,350               | (318,768)                | (318,768)           | -119.2%                | 586,118               | 280,069                    |
| Fed Through State Pass-Through     | -                      | -                   | -                    | 0.0%                    | -                        | -,, -                    | -                     | -                        | -                   | 0.0%                   | -                     | <del>-</del>               |
| Fed Through Other Pass-Through     | _                      | -                   | _                    | 0.0%                    | _                        | -                        | -                     | -                        | -                   | 0.0%                   | _                     | =                          |
| State Direct                       | 2,075,000              | 172,917             | (134,384)            | -77.7%                  | 307,301                  | 9,764,200                | 813,683               | (2,383,430)              | (2,383,430)         | -292.9%                | 3,197,113             | (2,249,046)                |
| Other Government & Agencies        |                        | -                   | -                    | 0.0%                    | -                        | <u>-</u>                 | -                     | -                        | -                   | 0.0%                   | -                     | -                          |
| Total Other Governments & Agencies | 4,283,200              | 356,933             | (733,221)            | -205.4%                 | 1,090,154                | 12,972,400               | 1,081,033             | (2,702,198)              | (2,702,198)         | -250.0%                | 3,783,231             | (1,968,977)                |
| Other Revenue:                     |                        |                     |                      |                         |                          |                          |                       |                          |                     |                        |                       |                            |
| Property Taxes                     |                        |                     | _                    | 0.0%                    |                          |                          |                       |                          | -                   | 0.0%                   |                       |                            |
| Local Option Sales Tax             | <u>-</u>               | <u>-</u>            | -<br>-               | 0.0%                    | <u>-</u>                 | <u>-</u>                 | <u>-</u>              | <u>-</u>                 | -<br>-              | 0.0%                   | <u>-</u>              | <b>-</b>                   |
| Other Tax, Licences & Permits      | -<br>-                 | -<br>-              | -<br>-               | 0.0%                    | -<br>-                   | -<br>-                   | <u>-</u><br>-         | <u>-</u>                 | <u>-</u><br>-       | 0.0%                   | <u>-</u><br>-         | <b>-</b><br>-              |
| Fines, Forfeits & Penalties        | 335,000                | 27,917              | -                    | 0.0%                    | 27,917                   | 335,000                  | 27,917                | 4,080                    | 4,080               | 14.6%                  | 23,837                | 4,080                      |
| Compensation from Property         | 333,000                | 27,917              | -                    | 0.0%                    | 21,311                   | 333,000                  | 21,511                | 4,000                    | 4,000               | 0.0%                   | 23,037                | 4,000                      |
| Miscellaneous Revenue              | 125,000                | -<br>10,417         | (2,682)              | -25.7%                  | 13,099                   | 125,000                  | -<br>10,417           | <u>-</u><br>291          | -<br>291            | 2.8%                   | -<br>10,126           | 2,973                      |
| Total Other Revenue                | 460,000                | 38,333              | (2,682)              | -7.0%                   | 41,015                   | 460,000                  | 38,333                | 4,371                    | 4,371               | 11.4%                  | 33,962                | 7,053                      |
| Transfers From Other Funds & Units |                        |                     |                      | 0.0%                    |                          |                          |                       | _                        |                     | 0.0%                   |                       |                            |
|                                    | 7.440.000              | 000 000             | (004 000)            |                         | 4 040 000                | 40 407 400               | 4 0 4 4 700           | (0.040.400)              | (0.040.400)         |                        | 2 202 222             | (4.057.407)                |
| TOTAL REVENUE & TRANSFERS          | 7,448,200              | 620,683             | (691,986)            | <u>-111.5%</u>          | <b>1,312,669</b> 45      | 16,137,400               | 1,344,783             | (2,649,123)              | (2,649,123)         | <u>-197.0%</u>         | 3,993,906             | (1,957,137)                |

#### Social Services GSD General

| Groups                             | Prior Annual<br>Budget | Prior YTD<br>Budget | Prior YTD<br>Actuals | Prior YTD<br>Variance % | Prior YTD<br>Variance \$ | Current Annual<br>Budget | Current YTD<br>Budget | Current Month<br>Actuals | Current YTD<br>Actuals | Current YTD<br>Variance % |                      | FY22-FY21<br>Act. Variance |
|------------------------------------|------------------------|---------------------|----------------------|-------------------------|--------------------------|--------------------------|-----------------------|--------------------------|------------------------|---------------------------|----------------------|----------------------------|
| EXPENSES & TRANSFERS:              |                        |                     |                      |                         |                          |                          |                       |                          |                        |                           |                      | _                          |
| Salaries:                          |                        |                     |                      |                         |                          |                          |                       |                          |                        |                           |                      |                            |
| Regular Pay                        | 3,477,100              | 289,758             | 166,749              | 57.5%                   | 123,009                  | 3,890,400                | 324,200               | 200,965                  | 200,965                | 62.0%                     | 123,235              | 34,216                     |
| Overtime                           | -                      | -                   | 28                   | 100.0%                  | (28)                     | -                        | -                     | 371                      | 371                    | 100.0%                    | (371)                | 343                        |
| All Other Salary Codes             |                        | -                   | 31,386               | 100.0%                  | (31,386)                 | 20,500                   | 1,708                 | 32,832                   | 32,832                 | 1921.9%                   | (31,124)             | 1,446                      |
| Total Salaries                     | 3,477,100              | 289,758             | 198,163              | 68.4%                   | 91,595                   | 3,910,900                | 325,908               | 234,168                  | 234,168                | 71.9%                     | 91,740               | 36,005                     |
| Fringes                            | 1,127,600              | 93,967              | 67,375               | 71.7%                   | 26,592                   | 1,287,900                | 107,325               | 81,402                   | 81,402                 | 75.8%                     | 25,923               | 14,027                     |
| Other Expenses:                    |                        |                     |                      |                         |                          |                          |                       |                          |                        |                           |                      |                            |
| Utilities                          | 2,800                  | 233                 | 228                  | 97.7%                   | 5                        | 2,800                    | 233                   | 264                      | 264                    | 113.1%                    | (31)                 | 36                         |
| Professional & Purchased Services  | 1,115,300              | 92,942              | 12,794               | 13.8%                   | 80,148                   | 1,565,300                | 130,442               | 24,973                   | 24,973                 | 19.1%                     | 105,469 <sup>°</sup> | 12,179                     |
| Travel, Tuition & Dues             | 19,500                 | 1,625               | 368                  | 22.6%                   | 1,257                    | 19,500                   | 1,625                 | 510                      | 510                    | 31.4%                     | 1,115                | 142                        |
| Communications                     | 34,900                 | 2,908               | 2,163                | 74.4%                   | 745                      | 42,900                   | 3,575                 | 3,105                    | 3,105                  | 86.9%                     | 470                  | 942                        |
| Repairs & Maintenance Services     | 1,000                  | 83                  | -                    | 0.0%                    | 83                       | 1,000                    | 83                    | -                        | -                      | 0.0%                      | 83                   | -                          |
| Internal Service Fees              | 173,400                | 14,450              | 14,447               | 100.0%                  | 3                        | 206,000                  | 17,167                | 17,167                   | 17,167                 | 100.0%                    | (0)                  | 2,720                      |
| All Other Expenses                 | 279,200                | 23,267              | 9,749                | 41.9%                   | 13,518                   | 337,200                  | 28,100                | 4,371                    | 4,371                  | 15.6%                     | 23,729               | (5,378)                    |
| Total Other Expenses               | 1,626,100              | 135,508             | 39,749               | 29.3%                   | 95,759                   | 2,174,700                | 181,225               | 50,390                   | 50,390                 | 27.8%                     | 130,835              | 10,641                     |
| Transfers to Other Funds & Units   | 709,600                | 59,133              | -                    | 0.0%                    | 59,133                   | 709,600                  | 59,133                | -                        | -                      | 0.0%                      | 59,133               | <u>-</u>                   |
| TOTAL EXPENSES & TRANSFERS         | 6,940,400              | 578,367             | 305,287              | 52.8%                   | 273,080                  | 8,083,100                | 673,592               | 365,960                  | 365,960                | 54.3%                     | 307,632              | 60,673                     |
| REVENUES & TRANSFERS:              |                        |                     |                      |                         |                          |                          |                       |                          |                        |                           |                      |                            |
| Charges, Commissions & Fees        |                        | -                   | -                    | 0.0%                    | -                        | -                        | -                     | 448                      | 448                    | 100.0%                    | (448)                | 448                        |
| Other Governments & Agencies:      |                        |                     |                      |                         |                          |                          |                       |                          |                        |                           |                      |                            |
| Federal Direct                     | -                      | -                   | -                    | 0.0%                    | -                        | -                        | -                     | -                        | -                      | 0.0%                      | -                    | -                          |
| Fed Through State Pass-Through     | -                      | -                   | -                    | 0.0%                    | -                        | -                        | -                     | -                        | -                      | 0.0%                      | -                    | =                          |
| Fed Through Other Pass-Through     | -                      | -                   | -                    | 0.0%                    | -                        | -                        | -                     | -                        | -                      | 0.0%                      | -                    | -                          |
| State Direct                       | -                      | -                   | -                    | 0.0%                    | -                        | -                        | -                     | -                        | -                      | 0.0%                      | -                    | -                          |
| Other Government & Agencies        |                        | -                   | -                    | 0.0%                    | -                        | -                        | -                     | -                        | -                      | 0.0%                      | -                    | <del>-</del>               |
| Total Other Governments & Agencies |                        |                     |                      | 0.0%                    | -                        |                          | -                     |                          | -                      | 0.0%                      |                      |                            |
| Other Revenue:                     |                        |                     |                      |                         |                          |                          |                       |                          |                        |                           |                      |                            |
| Property Taxes                     | -                      | _                   | -                    | 0.0%                    | -                        | _                        | -                     | _                        | -                      | 0.0%                      | -                    | -                          |
| Local Option Sales Tax             | -                      | _                   | -                    | 0.0%                    | -                        | -                        | -                     | -                        | -                      | 0.0%                      | -                    | -                          |
| Other Tax, Licences & Permits      | -                      | -                   | -                    | 0.0%                    | -                        | -                        | -                     | -                        | -                      | 0.0%                      | -                    | -                          |
| Fines, Forfeits & Penalties        | -                      | -                   | -                    | 0.0%                    | -                        | -                        | -                     | -                        | -                      | 0.0%                      | -                    | -                          |
| Compensation from Property         | -                      | -                   | -                    | 0.0%                    | -                        | -                        | -                     | -                        | -                      | 0.0%                      | -                    | -                          |
| Miscellaneous Revenue              |                        | -                   |                      | 0.0%                    | -                        | -                        | -                     | 181                      | 181                    | 100.0%                    | (181)                | 181                        |
| Total Other Revenue                |                        |                     |                      | 0.0%                    |                          | -                        |                       | 181                      | 181                    | 100.0%                    | (181)                | 181                        |
| Transfers From Other Funds & Units |                        |                     | <u>-</u>             | 0.0%                    |                          | -                        |                       | -                        |                        | 0.0%                      | <u>-</u>             | <u> </u>                   |
| TOTAL REVENUE & TRANSFERS          |                        | <u>-</u>            |                      | 0.0%                    |                          |                          |                       | 629                      | 629                    | 100.0%                    | (629)                | 629                        |

# State Trial Courts GSD General

| Groups  | Prior Annual<br>Budget | Prior YTD<br>Budget | Prior YTD<br>Actuals | Prior YTD<br>Variance % | Prior YTD<br>Variance \$ | Current Annual<br>Budget | Current YTD<br>Budget | Current Month<br>Actuals | Current YTD<br>Actuals | Current YTD Variance % |         | FY22-FY21 Act. Variance |
|---|------------------------|---------------------|----------------------|-------------------------|--------------------------|--------------------------|-----------------------|--------------------------|------------------------|------------------------|---------|-------------------------|
| EXPENSES & TRANSFERS:                         | <u> </u>               |                     |                      |                         |                          |                          |                       |                          |                        |                        |         |                         |
| Salaries:                                     |                        |                     |                      |                         |                          |                          |                       |                          |                        |                        |         |                         |
| Regular Pay                                   | 6,360,500              | 530,042             | 480,031              | 90.6%                   | 50,011                   | 6,792,600                | 566,050               | 504,281                  | 504,281                | 89.1%                  | 61,769  | 24,250                  |
| Overtime                                      | -                      | -                   | -                    | 0.0%                    | -                        | -                        | -                     | -                        | -                      | 0.0%                   |         | -                       |
| All Other Salary Codes                        |                        | -                   | -                    | 0.0%                    | -                        | 42,300                   | 3,525                 | -                        | -                      | 0.0%                   | 3,525   | <del>-</del>            |
| Total Salaries                                | 6,360,500              | 530,042             | 480,031              | 90.6%                   | 50,011                   | 6,834,900                | 569,575               | 504,281                  | 504,281                | 88.5%                  | 65,294  | 24,250                  |
| Fringes                                       | 2,058,200              | 171,517             | 165,845              | 96.7%                   | 5,672                    | 2,221,500                | 185,125               | 173,619                  | 173,619                | 93.8%                  | 11,506  | 7,774                   |
| Other Expenses:                               |                        |                     |                      |                         |                          |                          |                       |                          |                        |                        |         |                         |
| Utilities                                     | 2,800                  | 233                 | 229                  | 98.1%                   | 4                        | 2,800                    | 233                   | 229                      | 229                    | 98.1%                  | 4       | -                       |
| Professional & Purchased Services             | 84,800                 | 7,067               | 940                  | 13.3%                   | 6,127                    | 84,700                   | 7,058                 | 7,590                    | 7,590                  | 107.5%                 | (532)   | ) 6,650                 |
| Travel, Tuition & Dues                        | 76,100                 | 6,342               | 1,905                | 30.0%                   | 4,437                    | 76,100                   | 6,342                 | 3,068                    | 3,068                  | 48.4%                  |         |                         |
| Communications                                | 65,000                 | 5,417               | 5,105                | 94.2%                   | 312                      | 65,100                   | 5,425                 | 4,781                    | 4,781                  | 88.1%                  |         | (324)                   |
| Repairs & Maintenance Services                | 8,000                  | 667                 | -                    | 0.0%                    | 667                      | 8,000                    | 667                   | -                        | -                      | 0.0%                   |         | -                       |
| Internal Service Fees                         | 337,300                | 28,108              | 28,108               | 100.0%                  | 0                        | 429,000                  | 35,750                | 35,750                   | 35,750                 | 100.0%                 |         | 7,642                   |
| All Other Expenses                            | 310,700                | 25,892              | 7,318                | 28.3%                   | 18,574                   | 310,700                  | 25,892                | 4,295                    | 4,295                  | 16.6%                  | 21,597  | (3,023)                 |
| Total Other Expenses                          | 884,700                | 73,725              | 43,605               | 59.1%                   | 30,120                   | 976,400                  | 81,367                | 55,713                   | 55,713                 | 68.5%                  | 25,654  | 12,108                  |
| Transfers to Other Funds & Units              |                        |                     | -                    | 0.0%                    | -                        | -                        |                       | -                        | _                      | 0.0%                   | -       | <u>-</u>                |
| TOTAL EXPENSES & TRANSFERS                    | 9,303,400              | 775,283             | 689,481              | 88.9%                   | 85,802                   | 10,032,800               | 836,067               | 733,613                  | 733,613                | 87.7%                  | 102,454 | 44,132                  |
| REVENUES & TRANSFERS:                         |                        |                     |                      |                         |                          |                          |                       |                          |                        |                        |         |                         |
| Charges, Commissions & Fees                   | 8,000                  | 667                 | 275                  | 41.3%                   | 392                      | 8,000                    | 667                   | 650                      | 650                    | 97.5%                  | 17      | 375                     |
| Other Governments & Agencies:                 |                        |                     |                      |                         |                          |                          |                       |                          |                        |                        |         |                         |
| Federal Direct                                | -                      | -                   | -                    | 0.0%                    | -                        | -                        | -                     | -                        | -                      | 0.0%                   | -       | -                       |
| Fed Through State Pass-Through                | -                      | -                   | -                    | 0.0%                    | -                        | -                        | -                     | -                        | -                      | 0.0%                   |         | -                       |
| Fed Through Other Pass-Through                | -                      | -                   | -                    | 0.0%                    | -                        | -                        | -                     | -                        | -                      | 0.0%                   |         | -                       |
| State Direct                                  | -                      | -                   | -                    | 0.0%                    | -                        | -                        | -                     | -                        | -                      | 0.0%                   | -       | -                       |
| Other Government & Agencies                   |                        |                     | -                    | 0.0%                    | -                        | -                        |                       |                          |                        | 0.0%                   | -       | <u> </u>                |
| <b>Total Other Governments &amp; Agencies</b> |                        | -                   | -                    | 0.0%                    | -                        | -                        | -                     | -                        | -                      | 0.0%                   | -       |                         |
| Other Revenue:                                |                        |                     |                      |                         |                          |                          |                       |                          |                        |                        |         |                         |
| Property Taxes                                | -                      | -                   | -                    | 0.0%                    | -                        | -                        | -                     | -                        | -                      | 0.0%                   | -       | -                       |
| Local Option Sales Tax                        | -                      | -                   | -                    | 0.0%                    | -                        | -                        | -                     | -                        | -                      | 0.0%                   | _       | -                       |
| Other Tax, Licences & Permits                 | -                      | -                   | -                    | 0.0%                    | -                        | -                        | -                     | -                        | -                      | 0.0%                   |         | -                       |
| Fines, Forfeits & Penalties                   | -                      | -                   | -                    | 0.0%                    | -                        | -                        | -                     | -                        | -                      | 0.0%                   |         | -                       |
| Compensation from Property                    | -                      | -                   | -                    | 0.0%                    | -                        | -                        | -                     | -                        | -                      | 0.0%                   |         | -                       |
| Miscellaneous Revenue                         |                        | -                   | 30                   | 100.0%                  | (30)                     | -                        | -                     | 12                       | 12                     | 100.0%                 | (12)    | ) (18)                  |
| Total Other Revenue                           |                        | -                   | 30                   | 100.0%                  | (30)                     | -                        | -                     | 12                       | 12                     | 100.0%                 | (12)    | (18)                    |
| Transfers From Other Funds & Units            |                        |                     |                      |                         |                          |                          |                       |                          |                        |                        |         |                         |
|   |                        | -                   | -                    | 0.0%                    | -                        | -                        | -                     | -                        | -                      | 0.0%                   | -       |                         |

#### Trustee GSD General

| Groups                             | Prior Annual<br>Budget | Prior YTD<br>Budget | Prior YTD<br>Actuals | Prior YTD<br>Variance % | Prior YTD<br>Variance \$ | Current Annual<br>Budget | Current YTD<br>Budget | Current Month<br>Actuals | Current YTD<br>Actuals | Current YTD Variance % |              | FY22-FY21<br>Act. Variance |
|------------------------------------|------------------------|---------------------|----------------------|-------------------------|--------------------------|--------------------------|-----------------------|--------------------------|------------------------|------------------------|--------------|----------------------------|
| EXPENSES & TRANSFERS:              |                        |                     |                      |                         |                          |                          |                       |                          |                        |                        |              |                            |
| Salaries:                          |                        |                     |                      |                         |                          |                          |                       |                          |                        |                        |              |                            |
| Regular Pay                        | 1,339,600              | 111,633             | 77,045               | 69.0%                   | 34,588                   | 1,491,000                | 124,250               | 79,447                   | 79,447                 | 63.9%                  | 44,803       | 2,402                      |
| Overtime                           | -                      | -                   | -                    | 0.0%                    | <del>.</del>             | -                        | <del>-</del>          | -                        | -                      | 0.0%                   | <del>.</del> |                            |
| All Other Salary Codes             |                        | _                   | 14,175               | 100.0%                  | (14,175)                 | 17,700                   | 1,475                 | 12,628                   | 12,628                 | 856.1%                 | (11,153)     | (1,547)                    |
| Total Salaries                     | 1,339,600              | 111,633             | 91,220               | 81.7%                   | 20,413                   | 1,508,700                | 125,725               | 92,075                   | 92,075                 | 73.2%                  | 33,650       | 855                        |
| Fringes                            | 438,400                | 36,533              | 33,272               | 91.1%                   | 3,261                    | 487,000                  | 40,583                | 33,315                   | 33,315                 | 82.1%                  | 7,268        | 43                         |
| Other Expenses:                    |                        |                     |                      |                         |                          |                          |                       |                          |                        |                        |              |                            |
| Utilities                          | -                      | _                   | _                    | 0.0%                    | _                        | _                        | _                     | -                        | -                      | 0.0%                   | -            | -                          |
| Professional & Purchased Services  | 4,400                  | 367                 | 1                    | 0.3%                    | 366                      | 14,400                   | 1,200                 | -                        | -                      | 0.0%                   | 1,200        | (1)                        |
| Travel, Tuition & Dues             | 3,900                  | 325                 | 1,561                | 480.3%                  | (1,236)                  | 15,200                   | 1,267                 | 2,451                    | 2,451                  | 193.5%                 | (1,184)      | 890                        |
| Communications                     | 213,600                | 17,800              | 974                  | 5.5%                    | 16,826                   | 213,600                  | 17,800                | (1,830)                  | (1,830)                | -10.3%                 | 19,630       | (2,804)                    |
| Repairs & Maintenance Services     | 1,000                  | 83                  | -                    | 0.0%                    | 83                       | 1,000                    | 83                    | -                        | -                      | 0.0%                   | 83           | -                          |
| Internal Service Fees              | 591,300                | 49,275              | 49,275               | 100.0%                  | -                        | 614,500                  | 51,208                | 51,208                   | 51,208                 | 100.0%                 | 0            | 1,933                      |
| All Other Expenses                 | 16,400                 | 1,367               | 217                  | 15.9%                   | 1,150                    | 19,400                   | 1,617                 | -                        | -                      | 0.0%                   | 1,617        | (217)                      |
| Total Other Expenses               | 830,600                | 69,217              | 52,028               | 75.2%                   | 17,189                   | 878,100                  | 73,175                | 51,829                   | 51,829                 | 70.8%                  | 21,346       | (199)                      |
| Transfers to Other Funds & Units   |                        | -                   | -                    | 0.0%                    |                          |                          | -                     | -                        | -                      | 0.0%                   |              |                            |
| TOTAL EXPENSES & TRANSFERS         | 2,608,600              | 217,383             | 176,520              | 81.2%                   | 40,863                   | 2,873,800                | 239,483               | 177,219                  | 177,219                | 74.0%                  | 62,264       | 699                        |
| REVENUES & TRANSFERS:              |                        |                     |                      |                         |                          |                          |                       |                          |                        |                        |              |                            |
| Charges, Commissions & Fees        |                        | -                   |                      | 0.0%                    |                          | <u>-</u>                 | _                     |                          | -                      | 0.0%                   | _            |                            |
| Other Governments & Agencies:      |                        |                     |                      |                         |                          |                          |                       |                          |                        |                        |              |                            |
| Federal Direct                     | -                      | -                   | -                    | 0.0%                    | -                        | -                        | _                     | -                        | -                      | 0.0%                   | _            | -                          |
| Fed Through State Pass-Through     | -                      | -                   | -                    | 0.0%                    | -                        | -                        | -                     | -                        | -                      | 0.0%                   | -            | -                          |
| Fed Through Other Pass-Through     | -                      | -                   | -                    | 0.0%                    | -                        | -                        | -                     | -                        | -                      | 0.0%                   | -            | -                          |
| State Direct                       | -                      | -                   | -                    | 0.0%                    | -                        | -                        | -                     | -                        | -                      | 0.0%                   | -            | -                          |
| Other Government & Agencies        | -                      | -                   | -                    | 0.0%                    | -                        | -                        | -                     | -                        | -                      | 0.0%                   | -            | -                          |
| Total Other Governments & Agencies |                        | -                   | -                    | 0.0%                    | -                        | -                        | -                     | -                        |                        | 0.0%                   | _            |                            |
| Other Revenue:                     |                        |                     |                      |                         |                          |                          |                       |                          |                        |                        |              |                            |
| Property Taxes                     | -                      | _                   | -                    | 0.0%                    | _                        | -                        | -                     | -                        | -                      | 0.0%                   | -            | -                          |
| Local Option Sales Tax             | -                      | _                   | -                    | 0.0%                    | _                        | _                        | _                     | _                        | _                      | 0.0%                   | _            | _                          |
| Other Tax, Licences & Permits      | -                      | _                   | -                    | 0.0%                    | _                        | -                        | -                     | -                        | -                      | 0.0%                   | -            | -                          |
| Fines, Forfeits & Penalties        | -                      | _                   | -                    | 0.0%                    | _                        | _                        | _                     | _                        | _                      | 0.0%                   | _            | _                          |
| Compensation from Property         | -                      | _                   | -                    | 0.0%                    | _                        | _                        | -                     | _                        | -                      | 0.0%                   | -            | -                          |
| Miscellaneous Revenue              |                        | -                   | -                    | 0.0%                    | -                        | -                        | -                     | -                        | -                      | 0.0%                   | -            | <u>-</u>                   |
| Total Other Revenue                |                        | -                   | -                    | 0.0%                    | -                        | -                        | -                     | -                        | -                      | 0.0%                   | -            |                            |
| Transfers From Other Funds & Units |                        | -                   | -                    | 0.0%                    | -                        | -                        | -                     | -                        | -                      | 0.0%                   | -            |                            |
| TOTAL REVENUE & TRANSFERS          |                        |                     |                      | 0.0%                    |                          | -                        | _                     | <u>-</u>                 |                        | 0.0%                   |              | <u>-</u>                   |
|                                    |                        |                     |                      |                         | 40                       |                          |                       |                          |                        |                        |              |                            |

For an ADA accommodation, Please contact Kimberly Northern at 615-880-1710 or by email at kimberly.northern@nashville.gov

