Metro Nashville's ePermits System

Contents

Metro Nashville's ePermits System	
Getting Started	2
Public Users	
New permits	3
Renewing a Permit	3
Search Functions	4
Contractor Log Ins	6
Logging In	6
Account Home Page	7
Apply for Permit	9
Independent Permits (Not Under an Existing Building Permit)	9
Dependent Permits (Under and existing Building Permit)	14
Permit Fee Payment	20
Inspection Scheduling	23

Getting Started

- 1. Open a web browser and then open the following location: <u>https://ePermits.Nashville.gov</u>
- 2. The ePermits main page will load.
- **3.** Users can search for permits, apply for new permits, renew permits, pay for permits, schedule some inspections, and renew trade contractor licenses. Available functions depend on the department's requirements and the need to be a registered licensed contractor.

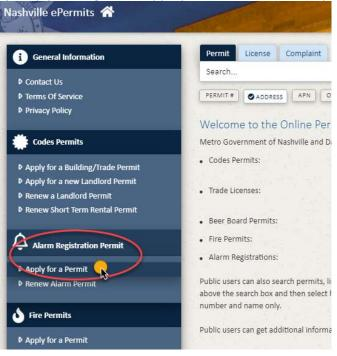
Nashville ePermits 🗥	de la com	AND AND AND AND
i General Information	Permit License Complain	
▶ Contact Us	Search	
 D Terms Of Service P Privacy Policy 	PERMIT # ADDRESS APN	OWNER CONTRACTOR Advanced
	Welcome to the Online F	Permits System for Metropolitan Government of Nashville and Davidson Col
Codes Permits	Metro Government of Nashville an	d Davidson County is pleased to introduce enhancements to our ePermits system that now include multip
 Apply for a Building/Trade Permit Apply for a new Landlord Permit 	Codes Permits:	Registered contractors can apply for new plumbing, electrical, gas/mechanical, and residentia number, company name, full address, phone number, fax number and email address. Trade Pe
Appry for a new candidid Permit Renew a Landlord Permit Renew Short Term Rental Permit	Trade Licenses:	Registered users can renew online. Public users can search for licenses.
	Beer Board Permits:	Public users can submit an application & pay privilege tax.
Alarm Registration Permit	Fire Permits:	Public users can submit an application & pay fees.
	Alarm Registrations:	Public users can apply for new Alarm registrations, renew current registrations, and pay fees.
 Apply for a Permit Renew Alarm Permit 	above the search box and then sele	s, licenses, and complaints by address, permit number, APN, Owner, or Contractor. Clicking on the Advance act how to search by clicking on Permit, Address, APN, Owner, Contractor, or Advanced below the search b
Fire Permits	number and name only.	
P Apply for a Permit	Public users can get additional info	rmation by clicking on the Contact Us link above and contacting the responsible department directly.

Public Users

Public users do not have to sign into the system and they can apply for some new permits, renew some permits, and search for permits, trade contractor licenses, or complaint cases.

New permits

Public users are allowed to apply for Landlord Permits, Alarm Registration Permits, Fire Permits, and Beer Board Permits by simply clicking on the appropriate link under the Department listing on the left side of the screen.



Renewing a Permit

Public users can renew a current Landlord Permit, Alarm Registration Permit, and Short Term Rental Permits by clicking the renewal link under the appropriate department listing on the left side of the page.



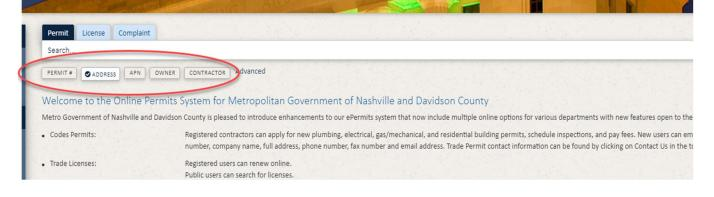
Search Functions

Public users can search for permits, Trade Contractor Licenses, and Complaint Cases. The search criteria can be by Permit#, Address, APN, Owner, or Contractor. There is also an Advanced search criteria that allows for multiple selections to narrow the search even further.

1. Search Type - Select the type of search by clicking on Permit, License, or Complaint across the top of the search bar. The chosen search type will be indicated by turning dark blue.

STATISTICS OF STREET, S	
Permit License Compl	aint
PERMIT # ADDRESS APP	OWNER CONTRACTOR Advanced
Welcome to the Online	Permits System for Metropolitan Government of Nashville and Davidson County
Metro Government of Nashville	and Davidson County is pleased to introduce enhancements to our ePermits system that now include multiple online options for various departments with new features open to the
Codes Permits:	Registered contractors can apply for new plumbing, electrical, gas/mechanical, and residential building permits, schedule inspections, and pay fees. New users can em number, company name, full address, phone number, fax number and email address. Trade Permit contact information can be found by clicking on Contact Us in the to
Trade Licenses:	Registered users can renew online.
	Public users can search for licenses.

2. Search Criteria – Select the type of search criteria to be used by clicking on Permit#, Address, APN, Owner, or Contractor below the search bar. Note that Address is default as most public searches are done by using the location address. The chosen search criteria will be indicated by a blue check mark.



Search – Once the Search Type and Search Criteria are selected, enter the specific information you
want to search for and click either the Enter key on the keyboard or the magnifying glass icon at the
end of the search bar. In the example below, the user is searching for a Permit by using Address 700 2nd
Ave.

Permit License Complaint	
700 2nd Ave	٩
PERMIT # ADDRESS APN OWNER CONTRACTOR Advanced	

4. Advanced Search Criteria – To access the advanced search criteria, click on the word "Advanced". The Advanced option page will open to allow for multiple search criteria to be entered. Click Search once all search criteria have been entered.

Permit License Compla	int
Search	
PERMIT # ADDRESS APN	OWNER CONTRACTOR Advanced
Welcome to the Online	Permits System for Metropolitan Government of Nashville and Davidson County
Metro Government of Nashville	and Davidson County is pleased to introduce enhancements to our ePermits system that now include multiple online options for various departments with new features open to
Codes Permits:	Registered contractors can apply for new plumbing, electrical, gas/mechanical, and residential building permits, schedule inspections, and pay fees. New users car number, company name, full address, phone number, fax number and email address. Trade Permit contact information can be found by clicking on Contact Us in t
Trade Licenses:	Registered users can renew online. Public users can search for licenses.

 \times

Advanced Search

Street			
		Туре	Post Di
		AVE,ST,RD	N,E,S,W
nber) /	Applicant		
	ocation Des	cription	
] [0		
1	ō		
		nber) Applicant	Location Description To

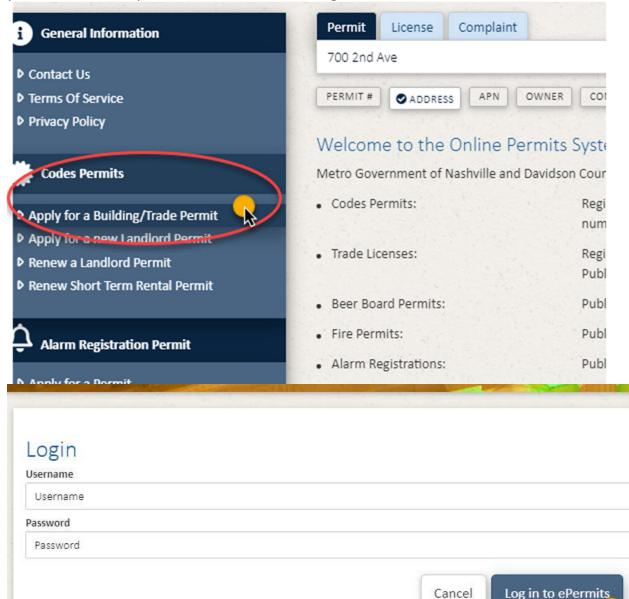


Contractor Log Ins

Contractors with a valid State or Metro license can obtain an ePermits log in username and password by contacting the Codes Permit Issuance division at <u>permitissuance@nashville.gov</u>. Logged in contractors can apply for all public permits and also Codes building and trade permits. Most trade permits will allow for self-issuance with no need for a department review.

Logging In

1. Click on Apply for a Building/Trade Permit under Codes Permits. The user login page will open. Enter your username and password and click on the "Log in to ePermits" button.



Account Home Page

2. The Account Home page will open. This page contains lists of 1.) Permit applications that have been started but not submitted—as well as 2.) Applications that have been submitted for review or issued. If you have no records in either list, skip to page 9 in this document to apply for a new permit application.

ashville ePe	ermits		ONSTRUCTION) Change Password		
count Hom	e				
ermits Licer	nses				
ncomplete	Applica	ations (0)			Apply for Pern
DRAFT #	LICE	ENSE LOC	ATION TYPE I	DATE STARTED	STATUS
			2		
Submitted /	Applicat	ions/Permits (6	581 All 🔻		Search
PERMIT #	LICENSE #	LOCATION	ТҮРЕ	DATE STARTED. EXP DAT	E STATUS
201529210 🚯	DC660	2023 GALBRAITH DR	CAEL - Emergency Electrical Reconnect	07-10-2015	Issued Schedu
201528603 3	MC6734	401 BROADWAY	CAGM - Gas/Mechanical Permit	07-08-2015	Issued Schedu
201528153 🚯	MC6734	3212 WEST END AVE	CAGM - Gas/Mechanical Permit	07-06-2015	Issued Schedu
201528153 () T201528143 ()	MC6734 MC6734	3212 WEST END AVE 408 SUNRISE CT	CAGM - Gas/Mechanical Permit	07-06-2015	OK to Pay Permit Fee Pay No

- Click on an application under Incomplete Applications to re-open an incomplete application. You may
 then continue entering your information and submit the application.
 Note that Metro personnel cannot see or review records in the Incomplete Applications category as you
 have not formally submitted them yet.
- 4. On the list of Submitted Applications/Permits— to quickly locate a permit you can enter the permit number in the

count Hom	ne							
Permits Lice	nses							
Incomplete	Applica	ations (0)					Ар	ply for Permit
DRAFT #	LICE	ENSE	LOCATION	TYPE	DATE STARTED		STATUS	
Submitted	Applicat	ions/Permi	ts (658) 🛛 All	۲			201528153	٩
PERMIT #	LICENSE #	LOCATION	TYPE		DATE STARTED.	EXP DATE	STATUS	
201529210 🚯	DC660	2023 GALBRAIT	H DR CAEL - Eme	ergency Electrical Reconnec	t 07-10-2015		Issued	Schedule
B Surgeration	Marria	401.BRO WA		- (Chapical Permit	07-08-2015		asued	Color-to

5. The specific permit will be returned from the list.

ubmitted A	Applicatio	ns/Permits (658)	All		S	earch	٩
PERMIT #	LICENSE #	LOCATION	TYPE	DATE STARTED-	EXP DATE	STATUS	
201528153 🚯	MC6734	3212 WEST END AVE	CAGM - Gas/Mechanical Permit	07-06-2015		Issued	Schedule
Results: 1-1 of	658			•			

6. Alternately, you can enter a permit address (or a portion of it such as a road name) in the search box and

locate a permit by that method. NOTE: To clear the search, simply click the button when the search box has no search criteria and all records will be shown.

IMPORTANT NOTE
When you are searching within the Submitted Applications/Permits, you are searching only for permits submitted by you/your company.

7. If you wish to view the scope of any permit, click the
next to the permit number. If you desire more information about the permit, click on the permit number to view the permit details.

Submitted A	pplicati	ons/Permits (658)	All			Search	Q
PERMIT #+	LICENSE #	LOCATION	TYPE	DATE STARTED	EXP DATE	STATUS	
T20152 3 🕄	MC6734	408 SUNRISE CT	CAGM - Gas/Mechanical Permit	07-06-2015		OK to Pay Permit Fee	Pay Now

8. If you want to sort the list by a column, simply click the column header once to sort ascending and again to sort descending.

ubmitted A	Applicat	ions/Permits (658)	All			Search	Q
	LICENSE #	LOCATION	TYPE	DATE STARTED	EXP DATE	STATUS	
1201522972	MC6734	305 KATE ST	CAGM - Gas/Mechanical Permit	06-05-2015		OK to Pay Permit Fee	Pay Now
7201523349 🚯	MC6734	676 KINGS WAY DR	CAGM - Gas/Mechanical Permit	06-08-2015		OK to Pay Permit Fee	Pay Now
7201523351 🚯	MC6734	621 BLUEWATER DR	CAGM - Gas/Mechanical Permit	06-08-2015		OK to Pay Permit Fee	Pay Now

9. You may initiate scheduling an inspection or paying for permit fees (and re-inspection fees) directly from this screen by simply clicking the button if available. If the button is not available, the permit is not ready or does not require either action at this time.

Submitted A	Applicat	ions/Permits (65	8) All 🔻			Search	٩
PERMIT #	LICENSE #	LOCATION	TYPE	DATE STARTED*	EXP DATE	STATUS	
T201525285 🚯	MC6734	2116 CHRISTINA CT	CAGM - Gas/Mechanical Permit	06-18-2015		OK to Pay Permit Fee	Pay Now
201525439 🚯	MC6734	2515 PARK PLZ	CAGM - Gas/Mechanical Permit	06-18-2015		Issued	Schedu
201525469 ()	PC9618	2000 CHURCH ST	CAPL - Plumbing Permit	06-18-2015		Issued	Schedule
20152547	M6-34	2000 CHURCH AT	CAGM Gas Merting	Ac.18-2045		Lened	

10. To return back to the permit listing on the Home page, click on the **button** located in the top left corner of the screen.

Nashville ePerm	(BURNETT BUILDERS INC) Change Pa	ssword	
Account Home			
Permits Licenses			
Incomplete Applica	tions (0)		
DRAFT #	LICENSE	LOCATION	TYPE #
	ions/Permits (12) 🛛 🗛 🗸 🗸	1	
Submitted Applicat			

Apply for Permit

1. From the Account Home Page, click the Apply for Permit button.

count Hom	e		
ermits Licen	ses		
ncomplete	Applications (0)		Apply for Permi
ncompiere	1. 1. 1. 1. 1. 1. 1. 1. 1. 1. 1. 1. 1. 1		

2. On the next page, click the down arrow to select the permit type and sub-type you are applying for. The Terms & Conditions are required to be accepted. Be sure to read them and check the box to accept. Enter the Scope of Work and select the License to be used, then click Next in the bottom right corner. For permits that are independent and not under an existing Building permit, proceed to step 3. For permits that are dependent and will be under an existing Building permit, skip to step 15.

What type of Permit are you applying for? 🌟		What is the sub-type of Permit are you applying for? *
CAEL- Electrical Permit	1 -	CAELEC- Full Electrical Permit
true; and that I am authorized by said owner, or oth	er person in control of this p	verty, and that the information given herein, and as shown on the applicati property, to obtain this permit. I understand that if the construction and/o tropolitan codes or regulations, said violations must be corrected, and the
		2-6-101 et seq. (Tennessee contractor's licensing act) for the work describe
permit may be voided. I further certify that I am in a this permit. Work must start within six (6) months a	compliance with the T.C.A. 6 nd must be completed withi ar after start date. Extension	2-6-101 et seq. (Tennessee contractor's licensing act) for the work describ- in two (2) years of issue date. Permits become invalid if work does not star is of ninety (90) days each may be allowed in writing by the Director.
permit may be voided. I further certify that I am in a this permit. Work must start within six (6) months a within six (6) months or is suspended for one (1) ye	compliance with the T.C.A. 6 nd must be completed withi ar after start date. Extension	2-6-101 et seq. (Tennessee contractor's licensing act) for the work describ- in two (2) years of issue date. Permits become invalid if work does not star is of ninety (90) days each may be allowed in writing by the Director.
permit may be voided. I further certify that I am in this permit. Work must start within six (6) months a within six (6) months or is suspended for one (1) ye * 1 3 and that checking this checkbox m	compliance with the T.C.A. 6 nd must be completed withi ar after start date. Extension	2-6-101 et seq. (Tennessee contractor's licensing act) for the work describ- in two (2) years of issue date. Permits become invalid if work does not star is of ninety (90) days each may be allowed in writing by the Director.
permit may be voided. I further certify that I am in this permit. Work must start within six (6) months a within six (6) months or is suspended for one (1) ye * Image:	compliance with the T.C.A. 6 nd must be completed withi ar after start date. Extension	2-6-101 et seq. (Tennessee contractor's licensing act) for the work describ- in two (2) years of issue date. Permits become invalid if work does not star is of ninety (90) days each may be allowed in writing by the Director.

Independent Permits (Not Under an Existing Building Permit)

3. Specify if the permit being applied for is NOT under an existing building permit.



4. A permit not associated with an existing permit must be associated with a parcel/address. Once the selection is made to create do a new permit in this manner, an address search form appears. Enter the official address for the permit location and click the Search button.

Street Number	Prefix	Street Name	Туре	Post Dir	Suite
15		Lindsley			
	N,E,S,W		AVE,ST,DR	N,E,S,W	-
Cancel					Search_
Cancel					\smile

5. A list of candidate addresses will be returned. Click the Select button to select the correct address. In some cases, addresses are very close to each other, be specific!

Street Number	Prefix	Stree	t Name	Түре	Post Dir	Suite
15		Line	dsley			1
	N,E,S,W			AVE,ST,DR	N,E,S,W	
Cancel						Search
Cancer						
Found 2 matches						
Found 2 matches	1.1.1.1	CITX	STATE /710	PROPERTY OWNER		
ADDRESS		СІТҮ	STATE/ZIP	PROPERTY OWNER		
	6	CITY	STATE/ZIP TN 37210	PROPERTY OWNER	1	Select

6. Enter the Applicant and Contact Information and click the Next button in the bottom right corner. Click the My Information button to populate your company info with what we have on file. Fields with a red box are required and must be entered.

Permit Type: CAEL - CAELEC Permit Description: Full Electrical	
Applicant Information	Contact Information
Company	Company
Name	Name

7. Upload files if needed and click Next. If no files are needed, simply click Next to continue.

Permit Type: Permit Description:	CAEL - CAELEC Full Electrical		
ocuments, Plar	ns, Images		
Current files		Remove All	Upload Documents, Plans and/or Images
			Choose file(s)
Cancel			< Back Next

8. Enter the applicable construction value and quantities for the permit.

Permit Ty Permit De	/pe: escription:	CAEL - CAELEC Full Electrical	
iswer que	estions as accur	ately as possible.	
ONTRVAL	LUE Construct	ion Contract Value	en en Saet a
SEQ#	CODE	DESCRIPTION	
1	CONSTVALUE	Total Value of Construction (Used for Checking Monetary Limits)	2200 👌
AE1SERV	Electrical Ser	vice	and a start
SEQ#	CODE	DESCRIPTION	
1	60 AMP	Electrical Service 60A	1
2	100 AMP	Electrical Service 100 Amp	\$
3	125 AMP	Elect Service 125 Amp	
		and the second	

9. Click the Complete Application button at the bottom.

13	UGPP	Underground Piping
	the second second	* are required

10. Confirm the permit details. If they need to be corrected, click the < Back button. If everything looks good, click the **Submit For Review >** button.

Permit Type: Permit Descrip	CAGM - C/ otion: Gas/Mech	AGM Nanical Permit		
Address 903 MAIN ST		Applicant CLIFTON OGDEN 25 LINDSLEY AVE . NASHVILLE, TN 37210 615-567-1000	Contact CLIFTON OGDEN 25 LINDSLEY AVE . NASHVILLE, TN 37210 615-567-1000	
	rk IVAC units 10 ton e			
CODE	DESCRIPTION			QUANTITY
CONSTVALUE	[CONTRVALUE]	Total Value of Construction / Use	ed for Checking Monetary Limits)	1778 (1885 E 181
CAG1HVAC - GA		Total value of construction (ose	to of checking monetary chines/	10,000.00
	S MECHANICAL HV	and the second se	and encoung monetary ennicat	
and the second s		and the second se	to the checking monetary chinicar	
and the second s	DESCI	AC	to the checking monetary chinicar	10,000.00
CODE PKGU	DESCI	AC RIPTION age Units	to for checking monetary limitary	10,000.00 QUANTITY
CODE PKGU CAG3TOTBTU - C	DESCE Packa GAS MECHANICAL	AC RIPTION age Units		10,000.00 QUANTITY
CODE PKGU	DESCI Packa GAS MECHANICAL DESC	AC RIPTION age Units TOTAL BTU		10,000.00 QUANTITY 2.00
CODE PKGU CAG3TOTBTU - C CODE	DESCI Packa GAS MECHANICAL DESC	AC RIPTION age Units FOTAL BTU RIPTION	or for encering monetary ennicity	10,000.00 QUANTITY 2.00 QUANTITY

11. The application will now be submitted. It will take a few moments to submit the application during which an animation will appear.

Stand St.	IVAC units 10 ton each	
CODE	DESCRIPTION	QUANTITY
CONSTVALUE	[CONTRVALUE] Total Value of Construction (Used for Checking Monetary Limits)	10,000.00
CAG1HVAC - GA	S MECHANICAL HVAC	
CODE	DESCRIPTION	OUANTITY

12. After successful submission, a confirmation page will appear and Metro will review the permit as soon as possible. Upon review you should get an e-mail with approval or rejection of the permit application.

1	pplication has been down your application number				
CAGN	1 T201527298				
Metro Dep	partment of Codes and Buil	ing Safety			
	ce Building - 3rd Floor d Avenue South				
Nashville, T Codes Cont	TN 37210 tact Information				
Home	Apply For Another Per	nit			

13. To review the status of a permit, click the permit number on the Account Home.

Submitted Appl	lications/Perr	nits (658) [All		Search	Q
PERMIT #+	LICENSE #	LOCATION	TYPE	DATE STARTED	EXP DATE	STATUS
120152	VC461		CAGM - Gas/Mechanical Permit	07-22-2015	07-22-2016	Open

14. Scroll down to the **Reviews / Inspections** section to see the review or inspection details/results on a permit.

Keview	vs / Inspections			
TYPE	DESCRIPTION	STATUS	COMPLETED BY	COMPLETED
REVIEW	Mechanical Payment Approval	APPROVED	Potter, Margo	Jun 24, 2015
	© 06/24/2015- MRP- YOUR APPLICATION HAS *** PAYING, HAVE A BLESSED DAY ! ********		PLEASE VERIFY THAT YOUR AP	PLICATION IS CORRECT *** BEFORE

Dependent Permits (Under and existing Building Permit)

15. If the permit being applied for is under the scope of an existing parent (building permit), click the first button.



16. A search screen/page will appear. This search is to be used to locate the PARENT/BUILDING PERMIT using an address, a permit number, owner name, parcel number or prime contractor. Use the buttons under the search box to select the item you wish to search. By default it is set to Address. Enter some search criteria and click Search.

903 main 1 2	٩
OPERMIT # OADDRESS OAPN OOWNER OCONTRACTOR	6
Cancel	Search

17. If you get zero results, check the address or permit number. You can also use a partial address in case you have the wrong street suffix (e.g. Rd vs Ave, etc.). Leaving off specifics such as the street type will typically result in more items found. Once results are listed, permits that are eligible for associated trade permits will show a select button. Permits that are not approved for trade permits will state "No trade permits allowed". Again you can click the permit number to review the entire parent permit details. Once the proper building permit is located, click Select.

PERMIT #	PERMIT TYPE / SUB-TYPE	ADDRESS	PROPERTY	CONTRACTOR	STATUS	
2022000105	CAEL - Electrical Permit	2006 A HUTTON DR	D & M PARTNERS, GP	12	Issued	No trade permits allowed
2022000076	CAEL - Electrical Permit	2006 A HUTTON DR	D & M PARTNERS, GP		Issued	No trade permits allowed
2022000055	CAPL - Codes Plumbing Permit	2006 A HUTTON DR	D & M PARTNERS, GP		Issued	No trade permits allowed
2021006510	CAEL - Electrical Permit	2006 A HUTTON DR	D & M PARTNERS, GP		Done	No trade permits allowed
T2021003399	SWSF - Stormwater Single Family Permit	2006 A HUTTON DR	D & M PARTNERS, GP		Pending	No trade permits allowed
2021000319	CARN - Building Residential - New	2006 A HUTTON DR	D & M PARTNERS, GP		Issued	Select

18. The key parent permit details will be displayed. Verify again that this is the correct parent permit. If it is confirmed correct, click Next in the bottom right corner.

	Parent Permit Summary	Parce	l/Address
Number	CARN 2021000319	Address	2006 A HUTTON DR
Туре	Building Residential - New / Single Family Residence	City & Zip	NASHVILLE, TN 37210
		Property	451873
Status	ISSUE	Case Identification	3911377
Decision	Issued		
	ct a new HPR/duplex single family residence with		
sq. ft. of p rear setba stories wit	ct a new HPR/duplex single family residence, with orches and/or decks, Minimum: 35.3' street/front ck, Minimum 6' between buildings. Must conform ch a maximum height of 45', Height cannot exceed	2265 sq. ft. of living space, 51 setback contextual setback; 5' to all easements on property, a ratio of 1.0 horizontal to 1.5	side setback(s); and, 20' Shall not exceed three vertical. Total building
sq. ft. of p rear setba stories wit coverage c M.C.L. 17.	ict a new HPR/duplex single family residence with orches and/or decks. Minimum: 35.3' street/front ck. Minimum 6' between buildings. Must conform h a maximum height of 45'. Height cannot exceed on parcel not to exceed 50%. Individual single and 24.100, including at least one two-inch caliper tree	2265 sq. ft. of living space, 51 setback contextual setback; 5' to all easements on property. a ratio of 1.0 horizontal to 1.5 two-family lot tree density star for each thirty feet of lot fron	side setback(s); and, 20' Shall not exceed three vertical. Total building ndards apply pursuant to tage (or portion thereof),
sq. ft. of p rear setba stories wit coverage c M.C.L. 17. excluding	ict a new HPR/duplex single family residence with orches and/or decks. Minimum: 35.3' street/front ck. Minimum 6' between buildings. Must conform th a maximum height of 45'. Height cannot exceed on parcel not to exceed 50%. Individual single and t	2265 sq. ft. of living space, 51 setback contextual setback; 5' to all easements on property. a ratio of 1.0 horizontal to 1.5 two-family lot tree density star for each thirty feet of lot fron b M.C.L. 16.28.230, including p	side setback(s); and, 20' Shall not exceed three vertical. Total building ndards apply pursuant to itage (or portion thereof), roject information signs,

19. On the next screen/page you can specify Applicant and Contact information. You can use the buttons at the top to copy information from your Metro Contractor record but also have the opportunity to modify the information to include a specific project manager or job foreman's information. When information has been entered, click the Next button in the bottom right corner.

Permit Type: CAEL - CA Permit Description: Full Elect						
Applicant Information	act Clear fields	Contact Infor	mation	Applicant	Clear fields	
Company		Company	in information	Appreant	Clear neros	6
Name		Name			1.14	
	*	-				*

20. Upload files if needed and click Next. If no files are needed, simply click Next to continue.

Permit Type: Permit Description:	CAEL - CAELEC Full Electrical		
ocuments, Plar	ns, Images		
Current files		Remove All	Upload Documents, Plans and/or Images
			Choose file(s)
Cancel			< Back Next

21. On the next screen/page specify the construction value and the quantities for the job.

Permit T		CAEL - CAELEC Full Electrical	
Permit L	escription:	Fuil Electrical	
swer qu	estions as accuri	ately as possible.	
ONTRVA	LUE Construct	ion Contract Value	
SEQ#	CODE	DESCRIPTION	
1	CONSTVALUE	Total Value of Construction (Used for Checking Monetary Limits)	2200 🗲
AE1SER\	/ Electrical Ser	vice	and the second
SEQ#	CODE	DESCRIPTION	
1	60 AMP	Electrical Service 60A	1
2	100 AMP	Electrical Service 100 Amp	\$
3	125 AMP	Elect Service 125 Amp	

22. When done entering the quantities, click **Complete Application** at the bottom of the page.

SEQ#	CODE	DESCRIPTION	QUAN
1	SWR	Number of Sewer Repairs?	
2	WTR	Number of Water Repairs?	
3	OFW	Number of Overflow Repairs?	
incel		* are required	< Back Complete Applicati

23. The system will take a few moments as the permit application is created in Metro's system and the fees for the permit are calculated. An animation on the page will show during that time.

0	EXTFIRE	Number of external fire backflow preventer?
4	EXTIRRGATN	Number of external irrigation backflow preventer?
5	INTERNAL	Number of internal backflow preventer?
APCONNECT P	lumbing Connection	ns
SEQ#	CODE	DESCRIPTION

24. After the fees are calculated, the Application Overview will be displayed along with the applicable fees. If you wish to make corrections to the quantities, click the < Back button. To proceed with the application, click the Proceed to Payment > button.

Address	Applicant	Contact		
903 MAIN ST	CLIFTON OGDEN	CLIFTON OGDEN		
	25 LINDSLEY AVE .	25 LINDSLEY AVE .		
	, TN 37210	, TN 37210		
	615-425-2000	615-425-2000		
Scope of Work				
Install plumbing fixtures	s in two bathrooms.			
CONTRVALUE - CONSTR	RUCTION CONTRACT VALUE			
CODE	DESCRIPTION			QUANTIT
CONSTVALUE	Total Value of Construction (Used for Checking Mo	netary Limits)		10,000.00
CAP1RFXTR - PLUMBIN	G RESIDENTIAL FIXTURES			
CODE	DESCRIPTION			QUANTIT
HWH	Number of Hot Water Heaters?			1.00
LAV	Number of Lavatories?			2.00
WTRCLS	Number of Water Closets?			2.00
	G COMMERCIAL FIXTURES			
CODE	DESCRIPTION			QUANTIT
DRKFNT	Number of Drinking Fountains?			1.00
URN	Number of Urinals?			2.00
COMSNK	Number of Commercial Sinks?			2.00
Fees				
DESCRIPTION	VA	LUE	RATE	FE
COMMERCIAL SINK		2	\$9.25	\$19.00
DRINKING FOUNTAINS		1	\$9.25	\$10.00
LAVATORY		2	\$9.25	\$19.00
URINALS		2	\$9.25	\$19.00
WATER CLOSETS		2	\$9.25	\$19.00
WATER HEATER		1	\$18.50	\$19.00
			Sub-Total	\$105.00
				4.0.40
			* Convenience Fee	\$2.42
			Total Fees	\$107.42
			Totarrees	\$107.42
* A 2 30% convenience	fee will be charged on all debit and credit card transact.	ions. This fee is collected by a third part	v processor and Metro does	not receive any
part of it.	ee millingen on an active und create card transact	end the jee is concered by a time part	, processor and metro does	inder course any
part of th				

25. Click the My Information button to pre-populate your company info. Enter payment information and click **Submit Payment >**.

ermit Type: ermit Description:	CAPL - CAPL Plumbing Per	mit		Permit Fees Convenience Fee *	\$105.00 \$2.42	
					\$107.42	
	The inform	ation being ent	ered on this s	creen is secure.		
C	OPY FROM	My informatio	n	Clear fields		
Credit Card Numb	er			VISA 🔜	And	
4055011111111	11				*	
Expire Date			CVV	A MARTIN		
09/2015		*	123		*	
Name on Card						
CIVIC CONSTRUCT	TION				*	
Billing						
25 LINDSLEY AVE					*	
City		State		Zip	1.1.1	
Nashville	*	Tennessee	•	37210	× *	
Email			Phone			
BILL@CIVICINC.CO	DM	*	615-425	-2000	*	
processor and Metro understand that the	o does not recei convenience fe or processing. Ij	ive any part of i ee will be charge f you do not wis	t. By clicking c ed as calculate	t card transactions. This on "Submit Payment >" ed above and you agree his payment as calculat	below, you ackno to pay this fee.	owledge that you Your payment will
Cancel	* a	re required		Pay by Another N		Submit Payment

26. While the payment is being processed, you will see an animation on the screen for approximately 10 seconds. Do not click the Submit Payment button again or you may be charged twice.

	COPY FROM	My information	Clear fields
Credit Card I	Number		

27. After payment is successful, a confirmation page will display your permit number and the **Print** button will allow you to print your permit. You may also begin a new permit application from this screen or return to your Account Home page.

lease write	down your permit number for reference:	
CAPL	201529267	
/letro Dep	artment of Codes and Building Safety	
Aetro Offi	ce Building - 3rd Floor	
00 Second	d Avenue South	
lashville,	N 37210	
odes Con	tact Information	
Home	Apply For Another Permit	Print
	ummary	Print
Permit S		

Permit Fee Payment

1. The Pay Now button is only available after Metro has reviewed the permit application and there is a

balance due on the permit. When this is the case, the Pay Now button will be displayed next the permit on your account home page after logging in.

Submitted A	pplicati	ons/Permits (658)	All			Search Q
PERMIT #+	LICENSE #	LOCATION	TYPE	DATE STARTED	EXP DATE	STATUS
T201528143 🕄	MC6734	408 SUNRISE CT	CAGM - Gas/Mechanical Permit	07-06-2015		OK to Pay Permit Fee Pay Now
mar ha	C6734	1402-0	GI		\sim	Permit Low

2. Click the Pay Now button to proceed with fee payments. The payment form will open. Enter your payment information. You can quickly enter default information by clicking the button to

COPY FROM My information. When you have completed entering payment information affirm to the charge by clicking Submit Payment >

on Date		c, Mc / Gas /
	OK to Pay Permit Fee Jul 6, 2015	
	OV to Day Darmit Free	
	OK to Pay Permit Fee	
Work		
4 TON F	URNACE, COIL, CONDENSER	HORZ IN ATTIC.
yment		
_	DESCRIPTION	FEE AMOUNT
C.E.		S10.0
UE .		\$10.0
NS	CONDENSER	\$10.0
	Convenience Fee *	
	Total Fees	\$85.9
	CE NS	TOTAL BTU FEE NS CONDENSER

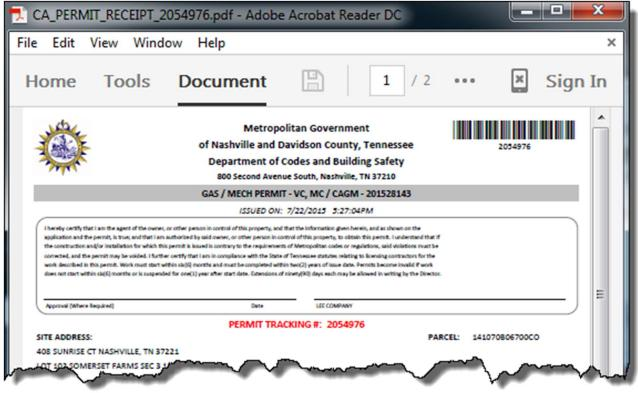
3. After a few moments, if the payment was successful, the permit issuance confirmation page will be shown. Click the **Print** button to print the permit/receipt.

Metro Depai	ailable Reports	×
Metro Office 800 Second / Nashville, TN Codes Conta	CA Conditions of Approval <u>print</u> CA Permit Receipt <u>print</u>	Close
Home		Print
Permit Summa	ary	Print
Permit Number Type Status Application Date Date Issued Decision	CAGM 201528143 Gas / Mech Permit - Vc, Mc / Gas / Mech Permit Issued Jul 6, 2015 Jul 22, 2015 Issued	
100 March 100 Ma		

4. Depending on your web browser and browser settings, your permit may automatically open or you may be prompted to open or save as the file.



5. You may also select Save or Save As if you wish to save the PDF to your local computer. You can also return to the permit and print the receipt/placard at a later time. You will need software to read PDF files to open and view the permit if you don't already have it. If you do not have an application to read PDFs, you can download Adobe Reader for free at http://www.adobe.com. The permit is to be printed and displayed at the jobsite.



6. To return back to the permit listing on the Home page, click on the **Source** button located in the top left corner

Nashville ePermi	(BURNETT BUILDERS INC) Change Pa	issword	
Account Home			
Permits Licenses			5
Incomplete Applicat	tions (0)		
DRAFT #	LICENSE	LOCATION	туре
Submitted Applicati	ono/Dormito (12)	7	
Submitted Applicati	ons/Permits (12) All		
the second second	CENISE #	and the second s	and the second second

7. This permit will now appear in the system as issued and inspections may now be scheduled.

Submitted Ap	pplications,	/Permits (658)	All 🗸			Search	Q
PERMIT #	LICENSE #	LOCATION	TYPE	DATE STARTED-	EXP DATE	STATUS	
201528143 🚯	MC6734	408 SUNRISE CT	CAGM - Gas/Mechanical Permit	07-06-2015		Issued	Schedule

Inspection Scheduling

1	From the		e page, click on	the Schedule button	for the co	orrect c	permit.	
			ions/Permits (658				Search	
	PERMIT #	LICENSE #	LOCATION	TYPE	DATE STARTED*	EXP DATE	STATUS	
	T201525285 ()	MC6734	2116 CHRISTINA CT	CAGM - Gas/Mechanical Permit	06-18-2015		OK to Pay Permit Fee	Pay N
	201525439 🕄	MC6734	2515 PARK PLZ	CAGM - Gas/Mechanical Permit	06-18-2015		Issued	Sched
	201525469 0	PC9618	2000 CHURCH ST	CAPL - Plumbing Permit	06-18-2015		Issued	Sched

9. The inspection form will appear. Select the inspection type desired and enter any comments, a contact name and phone number (if different from your contractor record with Metro). Pick a day for the

85-18-2045

inspection and click Schedule and the inspection request will be recorded.

2015754700 Mers34 2000 CHURCH AT CAGIN Gas Her in

ve: Gas / Mech Permit - Vc, Mc / Gas / Mech Permit mit: CAGM 201525439 Jed: 06-18-2015 Jires:	Contractor: Address: 2515 PARK PLZ NASHVILLE, TN 37203				
	* are required				
Inspection Types ★	⊖Gas Mechanical Progress				
Special Instructions / Comments	Date of Inspection *				
Come to the back of the building. [Do not enter security information here!]	07-23-2015 5				
Contact Name 🛊	Schedule 6				
Jesse James 3					
Contact Phone 🛊	Cancel				
615-425-2000 4					



10. To return back to the permit listing on the Home page, click on the **button** located in the top left corner

count Home		
ermits Licenses		
ncomplete Applicat	tions (0)	

11. If you review your permit in the list again, you will notice you can cancel the inspection or request another different inspection. Note that the system will not allow inspection cancellations the day of the scheduled inspection.

Submitted	Applicat	ions/Permits	(658) All 🔹				Search	h Q
PERMIT #	LICENSE #	LOCATION	TYPE	DATE STARTED*	EXP DATE	STATUS		
201525439 🟮	MC6734	2515 PARK PLZ	CAGM - Gas/Mechanical Permit	06-18-2015		Issued	Schedule	Cancel Inspection