Overdose Response Quarterly Surveillance Update

2nd Quarter 2020

Prepared by the Overdose Reduction Program - Metro Public Health Department of Nashville/Davidson County

The objective of this report is to provide education and increase awareness in the Nashville community about the local drug overdose epidemic.

EXECUTIVE SUMMARY

2020 | Quarters 1-2 (January 1-June 30)

309 Fatal Drug Overdoses

- Between January and June of this year, there have been 309 fatal drug overdoses in Nashville.

- Compared to the first six months of 2019, Nashville has seen a 47% increase in fatal drug overdoses in 2020 (2019 was the deadliest year on record).

- More than three-quarters of all fatal drug overdoses in 2020 have involved fentanyl, a synthetic opioid pain reliever that has been the main driver in the increased number of drug overdose deaths in Nashville.

- Approximately 68% of all fatal drug overdoses were males while the majority of deaths have occurred among 25-34 year olds (28%).

916 Nonfatal Drug Overdose Emergency Department (ED) Visits

- Compared to the same time period last year, drug overdose-related ED visits have increased by 36%.

- Over the last 12 months, drug overdose-related ED visits reported to involve heroin have continued to decrease, comprising 51% of visits during the second quarter, while visits involving opioids without heroin have steadily increased during this same time period.

- Approximately 7 out of 10 drug overdose-related ED visits in Nashville were among males.

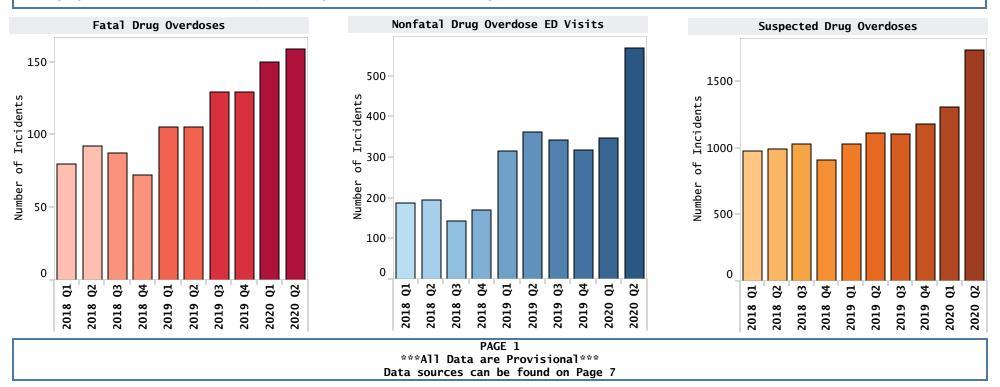
- By age group, 40% of drug overdose-related ED visits occurred among persons 25-34 years old.

3,044 Suspected Drug Overdose Events

- Compared to the first six months of 2019, suspected drug overdoses increased by 42% during the same period in 2020.

- Approximately 6 out of 10 suspected drug overdoses in Nashville were among males. This trend has remained consistent over the last 3 years.

- By age group, one-third of all suspected drug overdoses occurred among persons 25-34 years old.



Overdose Response Quarterly Surveillance Update |

2nd Quarter 2020

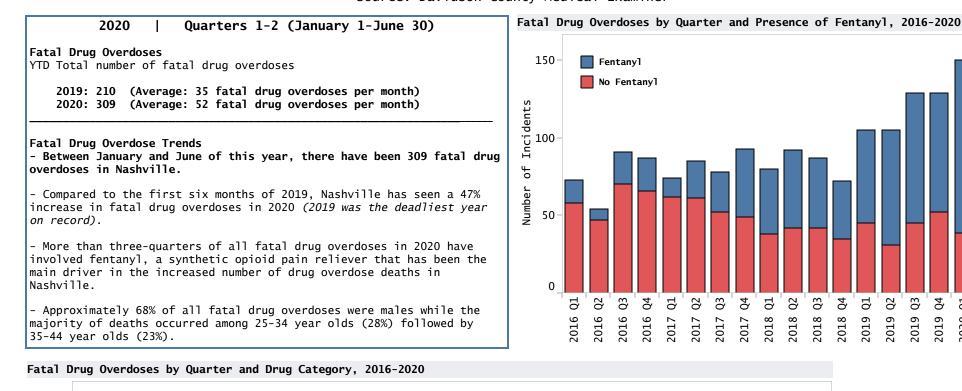
Q1 Q2

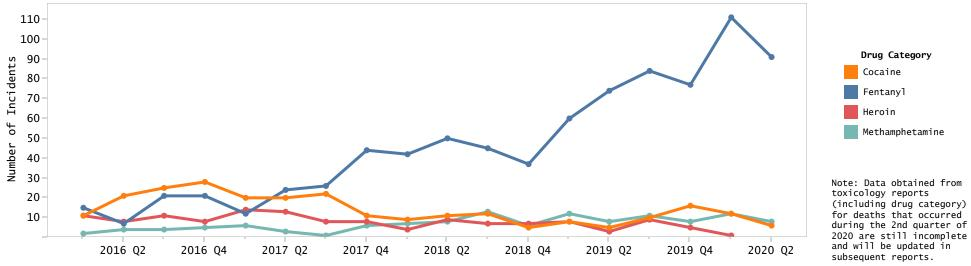
2020 2020

Prepared by the Overdose Reduction Program - Metro Public Health Department of Nashville/Davidson County

Fatal Drug Overdoses

Source: Davidson County Medical Examiner



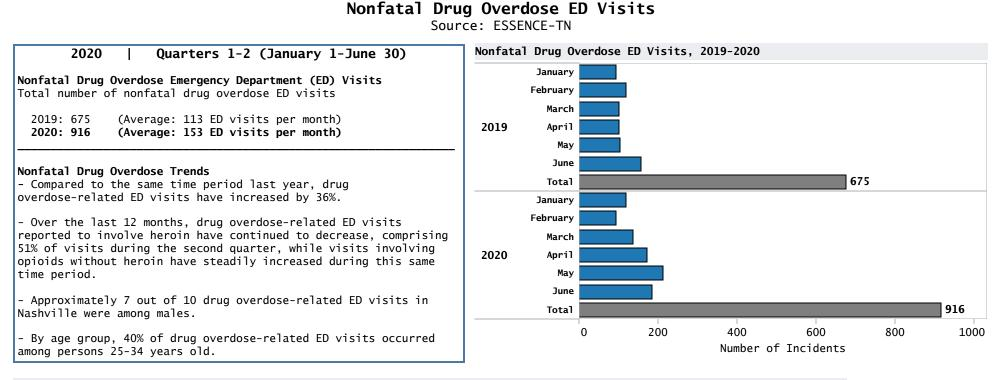


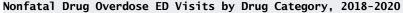


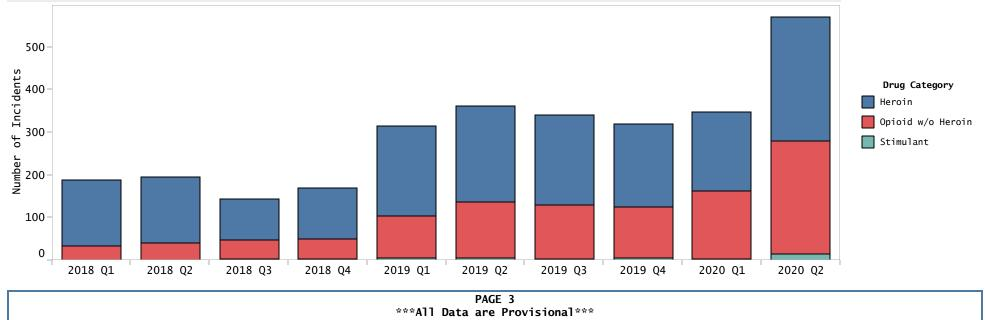
Overdose Response Quarterly Surveillance Update

| 2nd Quarter 2020

Prepared by the Overdose Reduction Program - Metro Public Health Department of Nashville/Davidson County





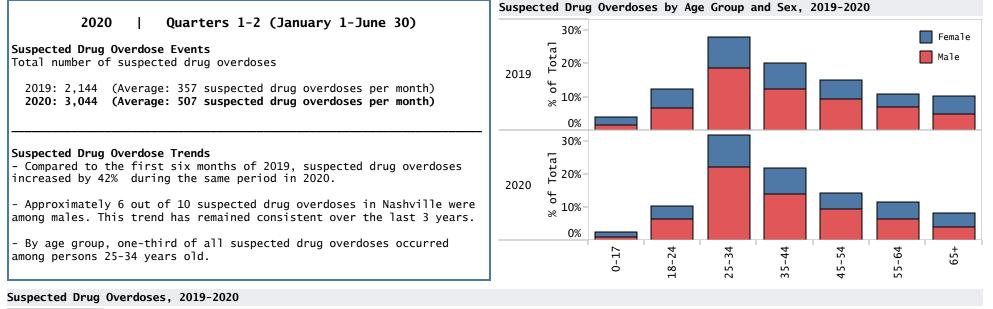


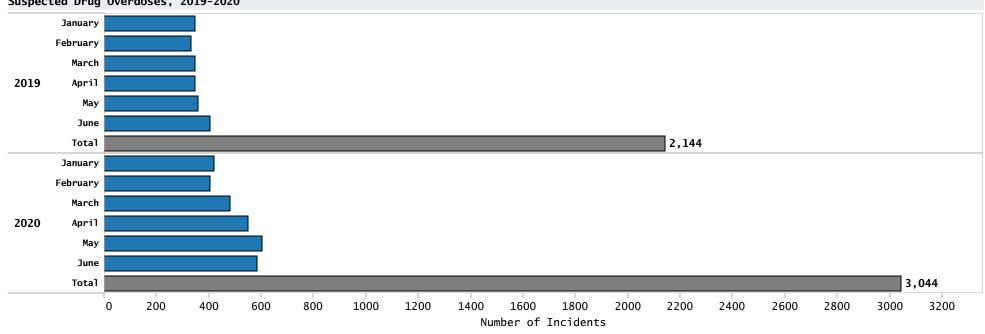
Overdose Response Quarterly Surveillance Update |

Prepared by the Overdose Reduction Program - Metro Public Health Department of Nashville/Davidson County

Suspected Drug Overdoses

Source: Nashville Fire Department EMS





	PAGE 4
All Data	are Provisional

Prepared by the Overdose Reduction Program - Metro Public Health Department of Nashville/Davidson County

Fatal and Nonfatal Drug Overdose Events by ZIP Code

Fatal Drug Overdose Trends

- Through the first six months of 2020, the highest number of fatal drug overdoses have occurred in ZIP Codes 37207 (23). 37209 (20). 37115 (20), 37211 (18), and 37013 (15), accounting for roughly one-third of all deaths in Nashville.

Nonfatal Drug Overdose ED Visits Trends

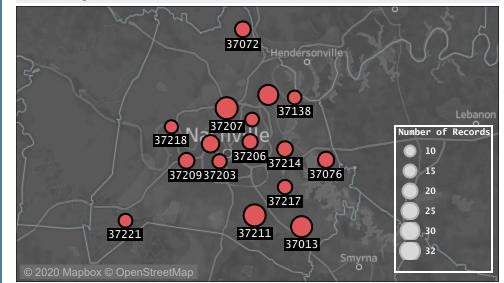
- Through the first six months of 2020, the highest number of drug overdose-related ED visits have occurred among patients from ZIP Codes 37211 (92), 37207 (90), 37115 (78), 37013 (58), and 37076 (53). - Compared to the same time period last year, there were notable increases in drug overdose-related ED visits that occurred among patients from ZIP Codes 37076 (+89%), 37207 (+84%), and 37209 (+60%).

Suspected Drug Overdose Trends

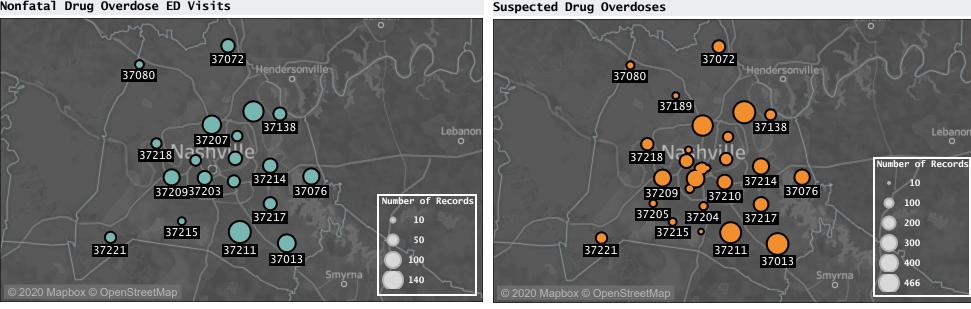
- In 2020, the majority of suspected drug overdoses have occurred in ZIP Codes 37115 (329). 37211 (307). 37207 (294). 37013 (262). and 37214 (202).

- Compared to 2019, the most notable increases in suspected drug overdose events occurred among patients from ZIP Codes 37214 (+108%). 37076 (+79%), 37207 (+55%), 37115 (+53%), and 37211 (+53%).

Fatal Drug Overdoses



Nonfatal Drug Overdose ED Visits



PAGE 5 ***All Data are Provisional*** Notes: ZIP Codes with counts less than 10 were suppressed. Dots on the map are positioned at the center point of each ZIP Code and do not indicate a particular location.

Resources for the Public

Where to Find Help

Tennessee REDLINE

- The purpose of the Tennessee REDLINE is to provide accurate, up-to-date alcohol, drug, problem gambling, and other addiction information and referrals to all citizens of Tennessee at their request.

- Phone: 1.800.889.9789 (toll free 24 hours/7 days)

- Website: https://www.taadas.org/our-programs-and-services/redline

Naloxone Training

- Information regarding Naloxone training can be found on the Nashville Prevention Partnership website: http://nashvilleprevention.org/what-we-do/

Overdose Signs

- Person is not responsive
- Fingertips or lips turn blue or grey
- Breathing is slow, shallow, or has stopped
- Person is gurgling or making snoring noises

What can you do if you see an opioid overdose?

- Call 911
- If you have naloxone, give the person naloxone and perform rescue breathing
- If no response after 2-3 minutes, give a second dose of naloxone
- Do not leave the person alone (help will arrive)

- If the person starts to breathe or becomes more alert, lay the person in the recovery position: put the person slightly on the left side so that their body is supported by a bent knee with their face turned to the side and bottom arm reaching out to stabilize the position

PAGE 6 ***All Data are Provisional***	

Overdose Response Quarterly Surveillance Update | 2nd Quarter 2020

Prepared by the Overdose Reduction Program - Metro Public Health Department of Nashville/Davidson County

Footnotes and Supplemental Information

Fatal Drug Overdoses

- Fatal drug overdose data were provided by the Davidson County Medical Examiner's office and ranged from 01/01/2016-06/30/2020.

Nonfatal Drug Overdose ED Visits

- Nonfatal drug overdose data were extracted from ESSENCE-TN and ranged from 01/01/2018-06/30/2020.
- All ED visits including those involving nonfatal drug overdoses (categorized below) were reported to ESSENCE by the following hospitals:
- Nashville General Hospital, Saint Thomas Midtown Hospital, Saint Thomas West Hospital, TriStar Centennial Medical Center, TriStar Skyline Medical Center, TriStar Southern Hills Medical Center, and TriStar Summit Medical Center

- Note: Vanderbilt University Medical Center is not currently included, and, therefore, nonfatal overdose ED visits are likely to be underreported.

- Updated query language was utilized to capture nonfatal drug overdoses reported to ESSENCE in 2019.
- ICD-10-CM diagnosis injury codes were used to classify nonfatal drug overdoses and are categorized as follows:
 - Opioids: T40.0
 - Heroin: T40.1
 - Other opioids: T40.2
 - Methadone: T40.3
 - Other synthetic narcotics: T40.4
 - Cocaine: T40.5
 - Other/unspecified narcotics: T40.6
 - Amphetamines: T43.62
- Opioids without heroin were categorized by the following ICD-10-CM diagnosis injury codes:
 - Opioids: T40.0
 - Other opioids: T40.2
 - Methadone: T40.3
 - Other synthetic narcotics: T40.4
 - Other/unspecified narcotics: T40.6
- Heroin was categorized by the following ICD-10-CM diagnosis injury codes:
 - Heroin: T40.1
- Stimulants were categorized by the following ICD-10-CM diagnosis injury codes:
 - Cocaine: T40.5
 - Amphetamines: T43.62

- Notably missing from this report is the number of fentanyl-involved drug overdoses. Currently, due to various circumstances (drug screening not captured fentanyl, patient unaware of consuming a fentanyl-laced substance, etc.), fentanyl appears to be underreported.

Suspected Drug Overdoses

- Suspected drug overdose data were provided by the Nashville Fire Department EMS Data and ranged from 01/01/2016-06/30/2020.

PAGE 7 Data are Provisional***