



Metropolitan Audit Committee

- Brackney Reed(Chairman) Nashville Area Chamber of Commerce
- John Cooper Council Representative
- Charles Frasier— TSCPA Nashville Chapter
- ❖ Talia Lomax-O'dneal Director of Finance
- ❖ Bob Mendes Council Representative
- ❖ Jim Shulman– Vice Mayor

3



AUDIT SERVICES

Assurance Services

- > Performance
 - Achieve Objectives
 - Effective and Efficient
- Compliance
 - Policy
 - Contract
- > Financial
- > Information Systems
- > Continuous Auditing

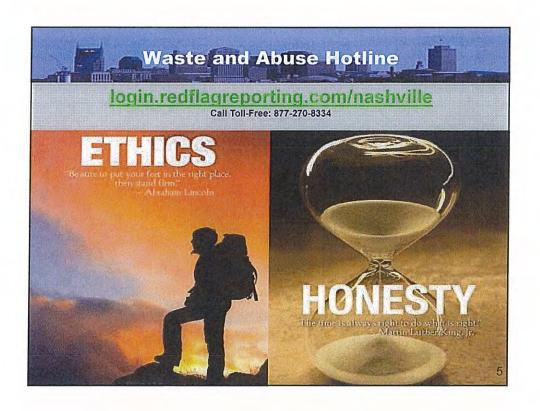
Advisory Services

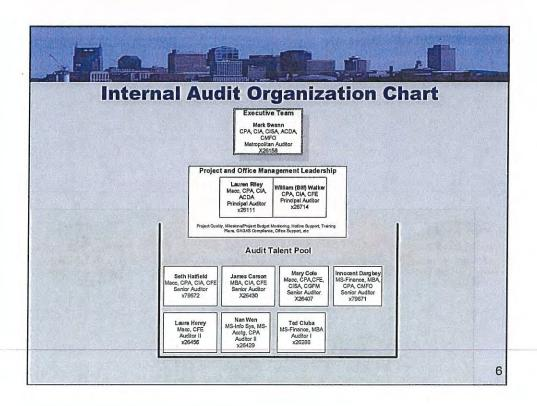
- Risk & Controls Awareness Training / Advice
- Control Self-Assessment Facilitation
- Compliance Self-Monitoring
- Development Assignments

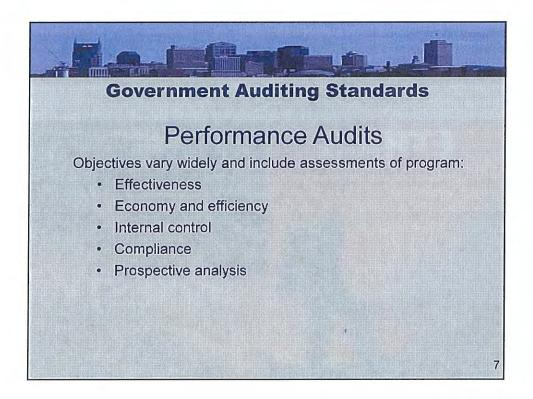
Fraud and Abuse Services

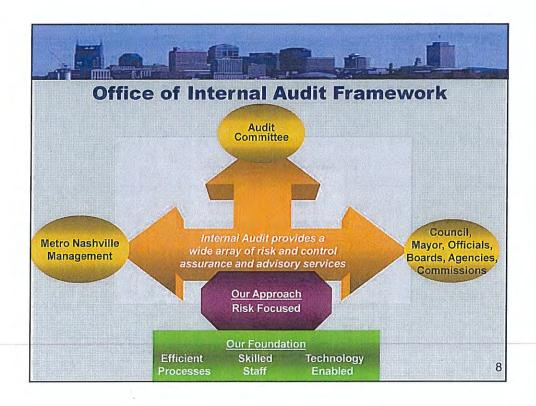
- > Hot Line
- > Due Diligence Investigations

1









Nashville.gov | Metro Government of Nashville

Internal Audit Reports by Fiscal Year

FY2017 | FY2016 | FY2015 | FY2014 | FY2013 | FY2012 | FY2011 | FY2010 | FY2009 | FY2008 | FY2007 | Other

Fiscal Year 2019

- 1. Short Term Rental Permitting Process Follow-Up (01/04/2019)
- 2. Parks & Recreation Wave Country Operations (12/28/2018)
- 3. Metro Water Services Fire Hydrant Inspections (11/19/2018)
- 4. Investigation Report Collier Engineering Inc. (10/26/2018)
- 5. Nashville General Hospital Procurement-to-Pay Process (08/28/2018)
- 6. Investigation Report for then-Mayor Megan Barry's Travel and Dignitary Security Detail (08/22/2018)
- 7. MNPS Financial Matters (08/20/2018)
- 8. Metro Water Services Process Control System Security Public Notice (08/20/2018)
- 9. Finance Department Procurement Division (08/17/2018)
- 10. Oracle R12.2 E-Business Suite Implementation (08/17/2018)
- 11. MNPS Purchasing Card Program (08/01/2018)

Fiscal Year 2018

- 1. ITS Software Asset Management (05/02/2018)
- 2. Office of Family Safety (04/03/2018)
- 3. MDHA Development Incentives Audit (03/30/2018)
- 4. Metropolitan Transit Authority Revenue Collection Process (03/01/2018)
- 5. Health & Educational Facilities Board (01/31/2018)
- 6. Metro Water Services Payroll Process (12/28/2017)
- 7. General Sessions Recovery Court Case Management (12/18/2017)
- 8. DCSO Information Technology Security Practices (10/31/2017)
- 9. General Government Occupational Safety Program (10/10/2017)
- 10. Office Fleet Management (09/18/2017)
- 11. Codes and Building Safety Short Term Rental Program (08/30/2017)
- 12. General Session Recovery Court Fiscal Audit (08/18/2017)
- 13. Autumn Assisted Living Partners, Inc. and Vision Real Estate Investment Corp. Contracts (07/18/2017)

Fiscal Year 2017

- 1. Human Resources Department Talent Acquisition (06/28/2017)
- 2. Health Department Finance and Administration Bureau (05/03/2017)
- 3. Assessor of Property (05/01/2017)
- 4. First Tennessee Ballpark Construction Project (04/24/2017)
- 5. Office of Internal Audit External Quality Review (04/06/2017)
- 6. Human Relations Commission (04/05/2017)
- 7. Metro Parks Police (02/24/2017)
- 8. Public Works Traffic Signalization Improvement Projects (12/08/2016)
- 9. Metropolitan Nashville Public Schools Performance Reporting Process (12/06/2016)
- 10. Office of Conservatorship Management (12/02/2016)
- 11. Finance Debt Management Process (11/02/2016)
- 12. Information Technology Services Radio Shop Follow-Up
- 13. Nashville Fairgrounds (11/01/2016)
- 14. Information Technology Services Email Services (9/23/2016)
- 15. Nashville Farmers Market (8/18/2016)
- 16. Hotel Occupancy Tax for FY 2016 (7/21/2016)
- 17. Finance Credit Card Purchases (7/18/2016)

Fiscal Year 2016

- 1. Comcast Franchise Fee (06/03/2016)
- 2. Juvenile Court (03/31/2016)
- 3. Clerk and Master of the Chancery Court (03/18/2016)
- 4. Health Department Immunization Program (02/18/2016)
- 5. Finance Revenue Forecasting (01/22/2016)
- 6. Parks and Recreation Maintenance Division (11/05/2015)
- 7. General Services Radio Communication Division (11/02/2015)
- 8. Finance General Reserve Funding and Capital Asset Process (09/04/2015)



- 9. Circuit Court Clerk Funds Held In Trust (09/03/2015)
- 10. Cityworks Interim System Development Report (08/30/2015)
- 11. Trustee Office Cash Collections (07/24/2015)
- Fire Department Payroll Process (07/24/2015)
- 13. Metro Nashville Hotel Occupancy Tax Audit Fiscal Year 2015 (07/09/2015)
- 14. Police Department Secondary Employment (07/08/2015)

- 1. Public Works Parking Management (06/26/2015)
- 2. Medical Examiner's Office (04/14/2015)
- 3. Davidson County Clerk's Cash Collections (03/24/2015)
- 4. Metropolitan Nashville Public School System (02/10/2015)
- 5. Police Department Active Directory Services (02/06/2015)
- 6. Historic Zoning and Historical Commission Work Force (01/26/2015)
- 7. Water Services Cash Collections (12/22/2014)
- 8. Permitting and Licensing System Upgrade Interim Report II (11/11/2014)
- 9. Sheriff's Office Firearms and Equipment Inventory (11/06/2014)
- Community Education Commission (10/31/2014)
- 11. Justice Integration Services Active Directory (10/22/2014)
- 12. Unusual Financial Related Transactions (09/22/2014)
- 13. Hotel Occupancy Tax Audit Summary FY2014 (09/17/2014)
- 14. Law Department Claims Process (09/09/2014)
- 15. Social Services (08/20/2014)
- 16. Parks & Recreation Centennial Sportsplex (07/18/2014)
- 17. Internal Audit Peer Review (07/10/2014)

Fiscal Year 2014

- 1. Assessor of Property (06/24/2014)
- 2. Criminal Justice Planning (05/08/2014)
- 3. District Energy System (04/23/2014)
- 4. Office of Emergency Management (04/04/2014)
- 5. Permitting and Licensing System Upgrade Interim Report I (02/24/2014)
- 6. Planning Department (02/14/2014)
- 7. Police Department Firearms and Equipment Tracking (02/06/2014)
- 8. Mayors Office Final Report (01/30/2014)
- 9. Metro Water Services Home Buyout Program (01/29/2014)
- 10. Metropolitan Nashville Credit Card and Expense Reimbursement Top Users (12/26/2013)
- 11. Industrial Development Board (12/16/2013)
- 12. Davidson County Soil Conservation District (10/30/2013)
- 13. Nashville Education Community and Art Television Corporation (10/29/2013)
- 14. Circuit Court Clerk Metropolitan Citations Process (10/09/2013)
- 15. Clerk and Master (08/28/2013)
- 16. Hotel Occupancy Taxes Fiscal Year 2013 (08/22/2013)
- 17. Metropolitan Development and Housing Agency Procurement-to-Pay Process (08/02/2013)
- 18. Fire Department's Grant Administration (07/26/2013)
- 19. Information Technology Services Telecom Services (07/12/2013)

Fiscal Year 2013

- 1. Nashville Expo Center Food and Beverages Operations Management Contract (05/03/2013)
- 2. Music City Convention Center Construction Project Interim Report Six (04/29/2013)
- 3. Beer Permit Board (04/23/2013)
- 4. Election Commission (04/17/2013)
- 5. Library (03/28/2013)
- 6. Finance Department Metro Investment Pool (03/28/2013)
- 7. Metro Action Commission Acceptable Use Policy (02/08/2013)
- 8. Payments From and To Nashville Electric Services (01/17/2013)
- 9. Historical Commission (12/3/2012)
- 10. Office of Emergency Management Acceptable Use Policy (11/29/2012)
- 11. Nashville Career Advancement Center (11/27/2012)
- 12. Fire Department Drug Inventory Management (10/26/2012)
- 13. General Services Department Fuel Management (10/26/2012)
- Information Technology Services Certificate Services (10/19/2012)
 Public Works Department Contract Monitoring (10/2/2012)
- 16. Nashville Expo Center Acceptable Use Policy (09/28/2012)
- 17. General Sessions Courts Probation Department Agreed Upon Procedure (9/27/2012)

6

- 18. Public Schools Custodial Outsourcing (8/15/2012)
- 19. Music City Convention Center Construction Project Interim Report Five (8/14/2012)
- 20. Public Health Department Drug Inventory Management (8/10/2012)
- 21. Metropolitan Transit Authority Procure to Pay Process (8/10/2012)
- 22. Juvenile Court Clerk's Office (8/9/2012)

- 1. Hospital Authority's Revenue (6/28/2012)
- 2. Parks and Recreation Golf Operations Division (5/22/2012)
- 3. Register of Deeds (4/17/2012)
- 4. Public Schools Payroll Process (3/27/2012)
- 5. County Clerk (1/26/2012)
- 6. Criminal Court Clerk (12/20/2011)
- 7. Music City Convention Center Construction Project Interim Report Four (12/19/2011)
- 8. Gulch Business Improvement District (10/13/2011)
- 9. Nashville District Management Corporation (10/13/2012)
- District Attorney General 20th Judicial District (9/21/2011)
- 11. Emergency Communications Center (8/25/2011)
- 12. State Trial Courts 20th Judicial District (7/29/2011)

Fiscal Year 2011

- 1. Music City Convention Center Construction Project Interim Report Three (6/27/2011)
- 2. Police Department Crime Statistical Reporting Process (6/24/2011)
- 3. Human Relations Commission (6/20/2011)
- 4. Sports Authority Contracts (5/16/2011)
- 5. Information Technology Services Active Directory Services 94/18/2011)
- 6. Internal Audit Peer Review (4/8/2011)
- 7. Nashville Convention Center (4/8/2011)
- 8. Justice Integration Services (2/8/2011)
- 9. Music City Convention Center Construction Project Interim Report Two (12/28/2010)
- 10. Metropolitan Council (10/19/2010)
- 11. Transportation Licensing Commission (9/30/2011)
- 12. Municipal Auditorium (9/15/2011)
- 13. Public Schools Food Service Program (8/28/2010)
- 14. Music City Convention Center Construction Project Interim Report One (8/5/2010)
- 15. Metropolitan Clerk (8/3/2010)
- 16. Public Defender (7/15/2010)
- 17. Finance Department Accounts Payable Process (7/1/2010)

Fiscal Year 2010

- 1. Circuit Court Clerk Traffic and Parking Citation Process (6/18/2010)
- 2. Agricultural Extension Service (6/15/2010)
- 3. Water and Sewer Billing and Collections (6/4/2010)
- 4. Trustee Tax Collections (3/17/2010)
- 5. General Services Capital Projects (3/16/2010)
- 6. Arts Commission Public Art Process (2/24/2010)
- 7. Codes and Building Safety (9/29/2009)
- 8. Employee Benefits Board Employee General Benefits (9/23/2009)
- 9. Employee Benefits Investment Board Pension and Insurance Follow-Up (7/29/2009)
- General Sessions Court Probation Department Revenue and Collections (7/29/2009)
- 11. Public Schools Information Security Management (7/6/2009)

Fiscal Year 2009

- 1. Sheriff's Office Cash Handling (6/12/2009)
- 2. Juvenile Court Clerk's Trust Account Management (3/31/2009)
- 3. Public Works Traffic Operations (3/31/2009)
- 4. Hospital Authority Follow-Up (3/2/2009)
- 5. Public Health Department Food Protection Services (1/16/2009)
- 6. Police Department Vehicle Impound (12/18/2008)
- 7. Information Technology Services Security Management (11/11/2008)
- 8. General Services Department Facility Security (10/31/2008)
- 9. Law Department Cash Handling (9/8/2008)
- 10. Metro Action Commission Cash Handling (7/25/2008)

- 1. County Clerk's Hotel Occupancy Tax Collections (6/30/2008)
- 2. General Sessions Court DUI Safety Center Agreed-Upon Procedure (4/18/2008)
- 3. Fire Department Emergency Medical Services (1/28/2008)
- 4. Metro Arts Commission (10/25/2007)
- 5. Historical Commission (8/21/2007)
- 6. Public Works Solid Waste Management (7/30/2007)
- 7. District Energy System (7/20/2007)
- 8. General Sessions Court Traffic School (7/17/2007)

Fiscal Year 2007

- 1. Public Health Department Animal Control Facilities (6/4/2007)
- 2. Library Cash Handling Follow Up (6/1/2007)
- 3. Social Services Follow Up (4/1/2007)

Other Public Interest Reports

- 1. Water Service Clean Water Nashville Overflow Abatement Program (10/11/2016)
- 2. Water Service Clean Water Nashville Overflow Abatement Program (9/29/2015)
- 3. Water Service Clean Water Nashville Overflow Abatement Program (9/1/2014)
- 4. Water Service Clean Water Nashville Overflow Abatement Program (8/13/2013)
- 5. Davidson County Election Commission State Review (5/13/2013)
- 6. Nashville Electric Service Special Report (12/12/2012)
- 7. Davidson County Clerk Special Report (1/25/2012)
- 8. Election Commission Computer Security Management (6/9/2008)

The Metropolitan Nashville Division of Audit was approved by ordinance number BL2007-1318 on March 21, 2007. Reports issued by the Department of Finance Internal Audit Division can be found in the archived internal audit report section of this site.

Nashville.gov | Metro Government of Nashville

Archived Audit Reports by Fiscal Year

FY2007 | FY2006 | FY2005 | FY2004 | FY2003 | FY2002 | FY2001 | FY2000

Fiscal Year 2007

- 1. The Parthenon at Parks and Recreation (2/20/2007)
- 2. Industrial Development Board (1/16/2007)
- 3. Wave Country at Parks and Recreation (11/21/2006)
- 4. Social Services Procurement Card Process and Related Transactions (9/22/2006)
- 5. Office of Emergency Management (9/1/2006)
- 6. Finance Department Audit (8/25/2006)
- 7. Mayor's Office Audit (8/25/2006)
- 8. Metro Water Services Financial Control and Compliance Audit (8/18/2006)
- 9. Planning Department Cash Receipting Process Follow-up Audit (7/18/2006)

Fiscal Year 2006

- 1. Performance Audit Building and Grounds Maint and Construct Mgmt (6/20/2006)
- 2. Juvenile Court System Performance Audit (3/28/2006)
- 3. Juvenile Court Executive Summary Performance Audit (3/1/2006)
- 4. Occupational Health and Safety Services Program Performance Audit (1/17/2006)
- 5. Radio Communication Services Performance Audit (12/20/2005)
- 6. Farmers Market Performance Audit (8/16/2005)
- 7. Juvenile Court Audit Report (7/19/2005)
- 8. Tennessee State Fair Performance Audit (7/19/2005)

Fiscal Year 2005

- 1. General Hospital Performance Audit (2/22/2005)
- 2. Convention Center Study (11/1/2004)
- 3. Colliseum and GEC Capital Expense Review (10/18/2004)
- 4. Police Training Study (10/18/2004)
- 5. Water Cost of Service Study (9/8/2004)
- 6. Nashville Speedway Review (8/27/2004)
- 7. Police SEU Rate Analysis (7/20/2004)

Fiscal Year 2004

- 1. Social Services Performance Audit (5/19/2004)
- 2. Fleet Utilization Study (5/12/2004)
- 3. Cell Phone Recommendations (3/12/2004)
- 4. Planning Commission Analysis of Fees for Services (3/6/2004)
- 5. 800 MHz Capacity Study (3/4/2004)
- 6. Booking Process Analysis (3/4/2004)
- 7. Teachers Pension Investments Performance Audit (2/4/2004)
- 8. Crime Lab Report (1/15/2004)
- 9. Police Department Staffing Study (12/18/2003)
- 10. Planning Department Performance Audit (12/12/2003)
- 11. Codes Administration Analysis of Fees for Service (10/15/2003)
- 12. Juvenile Court Clerk (8/19/2003)
- 13. Sheriff's Department (8/19/2003)

Fiscal Year 2003

- 1. Parks and Recreation Performance Audit (6/11/2003)
- 2. Codes Administration Audit (6/5/2003)
- 3. Gaylord Entertainment Center Audit (3/17/2003)
- 4. Municipal Auditorium Audit (3/12/2003)
- 5. Convention Center and CVB Audit (2/20/2003)
- 6. Airport Interest Rate Swap Review (11/18/2002)
- 7. Disability Pension Plan Review (9/10/2002)

- 1. Police Department Audit (5/28/2002)
- 2. State Taxes Audit (5/23/2002)
- 3. Public Works Audit (5/10/2002)
- 4. Beer Permit Board Audit (4/22/2002)
- 5. Fleet Audit (11/28/2001)

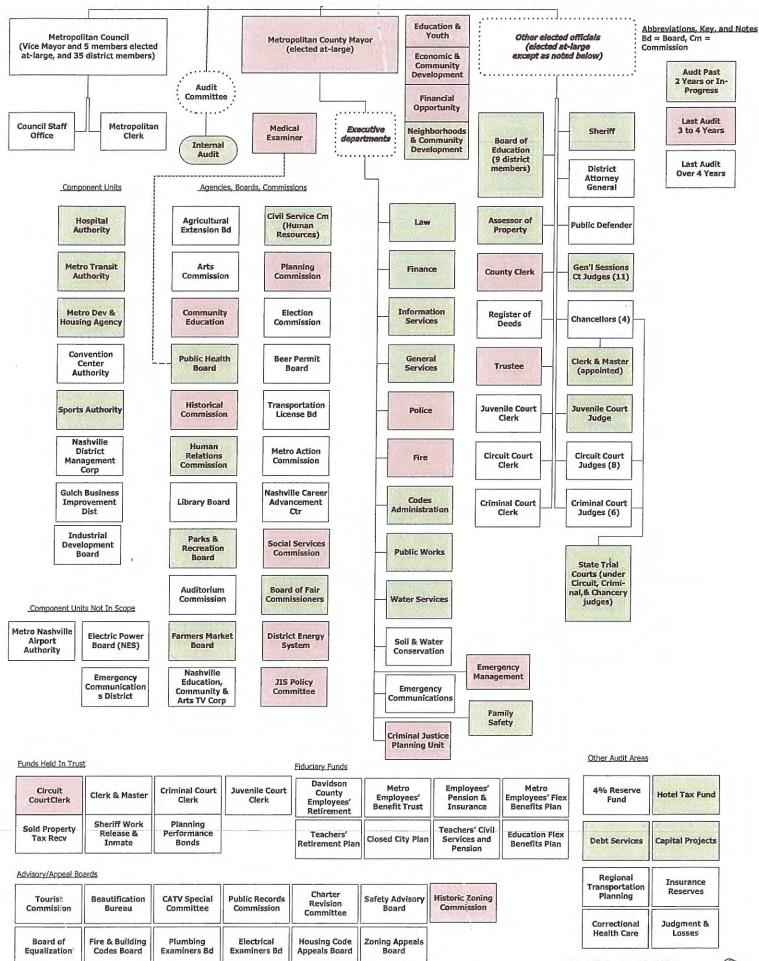
Fiscal Year 2001

- 1. Metropolitan Transit Authority (5/24/2001)
- 2. Bordeaux Hospital Audit (4/20/2001)
- 3. Emergency 911 System Audit (4/16/2001)
- 4. Nashville Public Schools Audit Internal Audit Report (1/26/2001)
- 5. Nashville Public Schools Audit MGT Report (1/26/2001)
- 6. Benefit Board Audit (12/31/2000)

Fiscal Year 2000

1. Benefit Board Pension Investments Audit (2/31/2000)

Attachment D - Office of Internal Audit Coverage Map



.

Audit Entity	Audit Plan	Inherent	Last Audit Date	Months Over	Total Expenses	FTEs	Fees & Collections	Total Payroll	Vendor Payments	Grants or Government Transfers	Net Position
31-Police	1	2.73	7/8/2015	30	188,374,142	1,852	5,689,781	116,585,933	15,996,655	5,610,732	-
32-Fire	1	2.73	8/6/2015	29	130,707,528	1,206	7,946,179	75,827,912	17,146,710	9,772,690	-
38-Health	1	2.64	5/10/2017	8	42,155,780	486	6,490,753	21,328,028	10,709,220	20,468,629	
39-Library	1	2.55	5/28/2013	56	38,591,437	360	1,221,261	12,975,012	18,999,791	145,884	-
42-Public Works	11	2.55	12/8/2016	13	144,210,128	395	16,451,878	17,192,533	94,274,065	3,681,398	-
80-MNPS General Purpose Fund	Wi	2.55	12/14/2016	13	1,359,200,619	9,294	809,074,865	481,327,999	621,573,687	391,614,274	-
65-Water & Sewer Services	VVV	2.55	12/28/2017	1	192,255,970	806	251,358,621	42,978,213	115,981,952	1,181,557	-
40-Parks and Recreation	1	2.36	2/24/2017	11	80,630,470	575	19,247,516	19,386,029	50.617,909	1,506,911	-
30-Sheriff	1	2.36	10/31/2017	31	87,498,630	865	4,392,791	39,778,722	20,513,337	18,918,556	
91-Emergency Communication Center		2.09	8/25/2011	77	13,636,451	185	83	9,279,544	466,090	481,694	_
75-Metro Action Commission		2.09	2/8/2013	59	23,377,081	383	18,986,960	10,074,589	-	4,921,900	-
10-General Services	7	2.09	9/18/2017	4	76,587,234	169	27,783,859	7,039,564	55,209,648	5,541	-
14-Information Tech Services	17	2.00	1/9/2017	12	32,956,061	138	17,918,111	8,151,127	21,737,912	892	_
19-District Attorney		1.91	9/21/2011	76	7,455,320	96	3,258,070	4,335,369	1,308,715	168,779	_
24-Criminal Court Clerk		1.91	12/20/2011	73	5,271,369	81	4,641,279	3,416,107	343,113	1,230,825	-
76-Nashville Career Advancement Center	1	1.91	11/27/2012	62	6,978,021	41	(1,724)	2,149,508	3,311,039	6,173,486	
23-Circuit Court Clerk	WASHINGTON .	1.91	10/9/2013	51	9,667,633	46	11,951,446	5,910,216	1,259,036	-	<u></u>
26-Juvenile Court	-	1.91	3/31/2016	22	13,045,514	119	5,289	5,841,576	4,177,417	1,270,950	-
21-Public Defender		1.82	7/15/2010	90	7,176,775	84	7,110	4,816,579	581,753	2,219,809	_
33-Codes Administration		1.82	8/30/2017	5	8,057,822	95	25,029,266	4,734,824	566,038	2,356	-
68-District Energy System (01101218)		1.73	4/24/2014	45	18,063,187	1	17,408,314	148,037	17,915,150	-	AN ELECTRICAL PROPERTY AND ADDRESS OF THE PARTY AND ADDRESS OF THE PART
37-Social Services		1.73	8/20/2014	41	8,927,588	76	157,710	3,510,233	3,233,560	1,557,945	-
18-County Clerk		1.73	3/24/2015	34	4,080,805	79	7,367,463	2,483,197	450,199	74,881	and the state of t
28-State Trial Courts	-	1.73	12/8/2016	3 13	12,110,110	158	626,567	7,463,538	1,596,028	3,006,728	-
27-General Sessions Court		1.73	12/18/2017	7 1	11,110,699	123	3,711,483	7,524,356	688,846	17	_
41-Arts Commission	1	1.64	2/24/2010	95	3,993,808	9	10,216	575,344	3,174,455	113,500	-
09-Register of Deeds	1	1.64	4/17/2012	2 69	2,862,481	-	5,276,111	1,845,149	203,765	-	-
05-Elections		1.64	6/20/2013	3 55	5,156,370	39	3,875	3,258,192	1,126,705	785,469	-
49-Office of Emergency Management		1.64	4/4/2014	4 45	1,259,799	-	504	425,006	410,027	464,780	-
51-Office of Family Safety	1	1.55	1/1/2008	120	813,665	1	534	486,957	162,211	134,283	-
61-Municipal Auditorium		1.55	9/15/2010	88 0	2,041,384	10	1,787,620	524,428	-	213	-
22-Juvenile Court Clerk	-	1.55	8/9/2012	2 65	1,661,040	-	530,822	1,111,296	55,298	21	-



Audit Entity	Audit Plan	Inherent	Last Audit Date	Months Over	Total Expenses	FTEs	Fees & Collections	Total Payroll	Vendor Payments	Grants or Government Transfers	Net Position
07-Planning Commission	1	1.55	2/14/2014	47	5,967,243	55	950,945	3,195,070	1,399,657	2,109,946	
04-Mayor's Office	11	1.55	4/4/2014	45	4,142,322	30	807,846	2,185,817	1,276,471	127,221	-
62-State Fair		1.55	11/23/2016	14	3,751,792	28	3,317,760	1,072,613	-	247	-
15-Finance	1	1.55	7/18/2017	6	9,454,084	104	781,258	5,989,428	1,066,533	233,928	- 11 con con
06-Law		1.55	10/10/2017	3	13,685,406	48	8,013,436	3,580,550	6,824,172	_	-
02-Council Staff			10/19/2010	87	1,703,992	49	-	1,128,592	34,751	-	•
17-Trustee		LAB	7/24/2015	30	2,229,594	25	-	1,071,952	187,057	-	-
16-Assessor of Property	***************************************	1.48	5/1/2017	8	6,654,360	78	-	3,893,650	891,137	18,240	-
35-Agricultural Extension Serv	THE RESERVE	1.00	6/15/2010	91	275,384	7		210,865	37,401	-	-
45-Transportation Licensing Commission	CONTRACT OF THE PARTY OF THE PA	136	9/30/2010	88	-	6	-		_	-	•
03-Metropolitan Clerk		17-36	8/3/2012	65	791,486	6	12,824	312,073	307,745	-	-
34-Beer Board		1170	9/6/2013	52	646,565	5	565,356	454,711	15,739	-	
29-Justice Integration Services	-	1.30	10/22/2014	39	2,786,555	19	-	1,283,014	873,935	-	_
70-Community Education Commission		1.26	10/31/2014	39	-	3	-	152,858	-	-	-
11-Historical Commission		125	1/26/2015	36	950,941	10	_	552,524	152,641	42,000	-
36-Soil and Water Conservation		127	10/30/2013	51	83,415	1	•	49,299	8,221	-,5	-
08-Human Resources	1	1127	6/28/2017	7	4,449,582	55	_	2,340,140	998,364	-	
25-Clerk and Master of the Chancery Court		1,187	3/18/2016	22	1,267,155	18	1,385,351	827,103	121,075	-	-
60-Farmers Market		1.18	8/18/2016	17	2,107,613	7	973,672	269,557	-	72,149	
44-Human Relations Commission		1.18	4/5/2017	9	437,174	4	-	226,250	125,838	-	-
47-Criminal Justice Planning		1.05	5/8/2014	44	482,794	4	-	312,754	40,455	-	
48-Office of Internal Audit		1:00	4/6/2017	9	1,024,443	10	-	615,245	162,378	-	
	-				2,602,806,821	18,341	1,285,143,061	952,209,182	1,107,346,901	478,118,431	
Other Audit Entities											
99-Capital Projects	11	1.55	1/1/2008	120	248,859,331		11,714,670	-		_	-
F30042-30046 Hotel Tax Funds	1	C TALE	4/29/2014	45	54,808,538	-	68,515,507	_	-		
F30003 4% Reserve Fund (01101499)		1.30	1/1/2008	120	18,356,948	-	258,806	-	_	29,872,430	56,951,836
01-Economic Development (Various BUs)		1.36	1/1/2008	120	19,436,800	-		-		20,072,100	-
F30114-Barnes Fund for Affordable Housing	1	1.36	1/1/2008	120	3,273,447	-	3,273,447	-	_	_	_
Forensic Medical Examiner (01101614)	-	7.36	4/14/2015		4,573,700	24	140,065	_	-		
90-Debt Services		7.36	11/2/2016		228,838,375		189,195,535	_			
01-Correctional Healthcare (01101613)		1.27	1/1/2008	120	12,619,700		100,100,000		_		_
(5.13.3.0)			., 112000	120	12,010,700	-	- 1		_	•	-



Audit Entity	Audit Plan	Inherent	Last Audit Date	Months Over	Total Expenses	FTEs	Fees & Collections	Total Payroll	Vendor Payments	Grants or Government	Net Position
01-Community Support (Various BUs)	profesional adaption		1/1/2008	120	12,470,800		ke lainin na ana an a		Anto di albininga atti	Transfers -	
F61200-Surplus Property Auction		1:27	1/1/2008	120	728,960	-	1,253,461	-	_	-	ALTERNATION OF THE PARTY AND T
01-Employee Benefits Plans (Various)	1	1/27	9/23/2014	40	91,131,500	-	-	_	-	_	
01-Post Audit (01101412)		1.18	1/1/2008	120	1,027,200	-	-				
01-Commuter Rail (01101237)		1.18	1/1/2008	120	1,500,000	-		-		_	TANKS W. W. Standson of the Control
01-Regional Transportation Authority Subside	y	1.13	1/1/2008	120	155,700		-			_	
F30706 Regional Transportation Planning		1:18	1/1/2008	120	-	-	_	-			
F61200-Police Impound		1118	12/18/2008	109	375,000	-	490,868	_	The second second	_	-
F34100- Public, Education, & Government A	ccess (N	1.18	10/29/2013	51	_	-	-	-			
01-Insurance Reserve (01101301)		1.09	9/9/2014	40	1,681,800	-	_	_		-	
01-Judgement and Losses (01101308)		1.110	9/9/2014	40	1,416,100	_	-			-	**
Police Secondary Employment		TIME.	7/8/2015		-,,	_					-
00-Health and Education Facilities Board		1.00	2/2/2018	-1	-	-			-		
					701,253,899		274,842,359		•	-	-
Fidiciuary and Trust Funds							274,042,000				
TF-Sold Property Tax Recv	-	1.55	1/1/2008	120	46,080,131		46,027,350				1 070 000
FF-Teachers' Retirement Plan		1.55	1/1/2008	120	31,704,774		41,819,632	-	-	-	1,879,090
FF-Metro Employees' Benefit Trust		1.55	7/29/2009	102	163,211,738		424,398,197		-	-	89,448,235
TF-Criminal Court Clerk		10 1/H5 Te	12/20/2011	73	10,866,332	_	11,081,743	_	-	-	2,968,258,792
TF-Circuit Court Clerk		1.46	9/3/2015		106,357,517		106,861,013			-	11,711,592
FF-Closed City Plan		1,36	1/1/2008		5,760,650		5,760,650	_	_	-	14,291,249
FF-Teachers' Civil Services and Pension		K36	1/1/2008		3,046,404		3,183,568	_	-	-	-
FF-Metro Employees' Flex Benefits		1636	1/1/2008	120	3,872,694	-	3,668,627	-	-	-	920,749
TF-Sheriff Work Release & Inmate Trust		1.35	6/12/2009		2,438,619		2,469,997		•	-	1,886,446
FF-Employees' Pension and Insurance		1136	7/29/2009		5,759,535		5,958,365		-	*	365,931
TF-Clerk and Master		1.36	3/18/2016		35,363,008		49,121,779	-	-	-	1,172,919
TF-County Clerk		1.36	3/24/2015				106,861,013	-	•	-	6,007,236
TF-County Register (ROD)		1.36	4/17/2012	0	63,485,312		63,480,830	-	-	-	765,224
FF-Davidson County Employees' Retirement			1/1/2008	120	1,226,758		1,226,758	-	-	-	6,848,004
TF-Juvenile Court Clerk			8/9/2012	65	648,093	-	699,016	-	-	-	-
TF-Planning Performance Bonds	3	ENTITIES IN	2/14/2014		367,289				-	-	1,938,679
FF-Education Flex Benefits		1.08	1/1/2008				692,406	-	•	-	1,704,048
T Education Flex Deficition			1/1/2008	0	890,841	-	1,117,387	-	-	-	440,569

Audit Entity	Audit Plan	Inherent	Last Audit Date	Months Over	Total Expenses	FTEs	Fees & Collections	Total Payroll	Vendor Payments	Grants or Government Transfers	Net Position
					587,437,212		874,428,331			THE RESERVE OF THE PARTY OF THE	
	4										
Component Units											
CU Nashville Convention Center Authority		2.18	4/30/2013	57	75,820,411	158	25,163,940	7,024,955	- 1	92,371,504	-
CU Metropolitan Development & Housing Ag	1	1.91	8/2/2013	53	124,301,210	300	27,297,669	- 1	- 1	93,694,318	-
CU Metropolitan Transit Authority	1	1.82	8/16/2012	65	100,180,680	1	20,129,310	215,000	- 1	71,125,988	
CU Metropolitan Nashville Hospital Authority	1	1.82	7/18/2017	6	104,949,141	563	62,779,797	-	-	55,713,223	
CU Sports Authority	1	1.55	4/24/2017	9	49,219,806	2	4,984,911	129,433	28,089,362	38,142,312	-
CU Industrial Development Board		146	12/16/2013	49	17,390,060	1	4,950	-	- 1	17,389,600	-
CU Nashville District Management Corp		1.36	10/13/2011	75	1,932,595	- 1	1,871,792	-	-	59,620	-
CU Gulch Business Improvement District		1-27	10/13/2011	75	416,361	1	379,756	-	-	-	-
					474,210,264	1,026	142,612,125			368,496,565	
Entities Not in OIA Scope of Services											
CU Electric Power Board (NES)					1,220,802,000	948	1,260,957,000	-	- 1	-	-
CU Metropolitan Nashville Airport Authority					126,604,537	270	168,188,254	-	-	14,552,791	
CU Emergency Communication District					6,834,614	- 1	7,170,889	-	-		-

