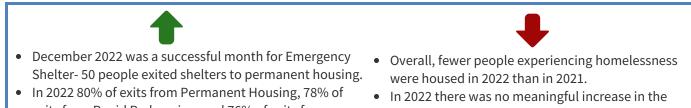
#### **1,811 people** experiencing homelessness were housed in Nashville from January 2022 through December 2022. This is a **3.5% decrease** from last year (January through December 2021.)



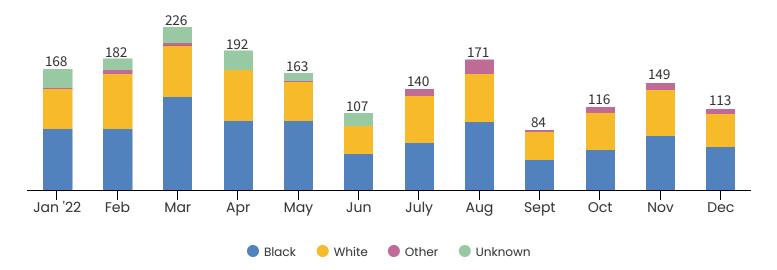
Source: De-duplicated Nashville-Davidson County HMIS data including permanent housing exits and movein dates from **Emergency Shelters**\*, **Transitional Housing**, **Street Outreach**, **Rapid Rehousing**, **Permanent Housing**, **Coordinated Entry (CE)**, and **Domestic Violence Coordinated Entry (DV CE)**\*\*.

\*This data does not include information from the Nashville Rescue Mission.

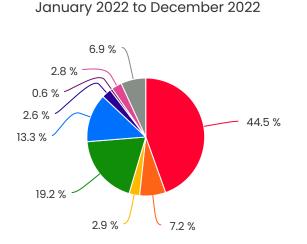
\*\*DV CE data only includes the heads of household's information, and may under-represent the number of people fleeing domestic violence who were housed.



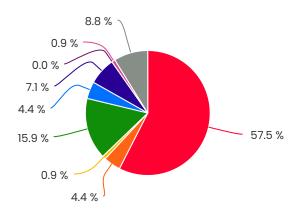
- In 2022 80% of exits from Permanent Housing, 78% of exits from Rapid Re-housing, and 76% of exits from Transitional housing were positive.
- In 2022 there was no meaningful increase in the number of people housed directly from street outreach.



## Housing Exits by Destination



December 2022



## **Street Outreach**



**Street Outreach (SO)** projects offer services necessary to reach out to people experiencing unsheltered homelessness, connect them to emergency shelters, housing, or other services, and provide urgent non-facility-based care to people unwilling or unable to access emergency shelter or other housing.

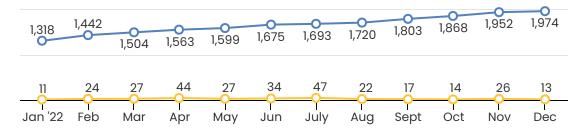
#### HMIS-Participating SO providers:

Bridge Ministry Colby's Army Community Care Fellowship Centerstone The Contributor Centerstone Green Street Church

Mental Health Coop Metro Homeless Impact Division Nashville Downtown Partnership Nashville Street Project Neighborhood Health Oasis Center

Open Table Nashville Park Center People Loving Nashville The Salvation Army Step Up on Second

- 17 agencies provided Street Outreach services to 1,974 clients (1,899 households) in December.
- 13 clients (0.7%) exited Street Outreach programs to permanent housing destinations in December.
- 2,593 unique clients have been served by Street Outreach projects since January 2022.
- The completeness of this data has fluctuated based on agency participation.



-O- # of People Served by SO programs

-O- # of People Per Month Exiting SO Programs to permanent destinations

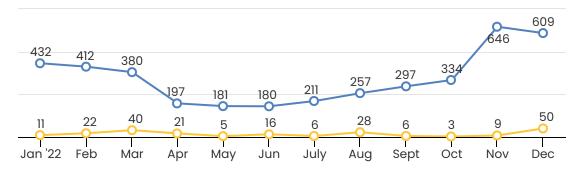
## **Emergency Shelters**

**Emergency Shelter (ES)** projects offer temporary shelter/lodging for people experiencing homelessness in general or specific populations of people experiencing homelessness.

HMIS-Participating ES Providers:



- 8 agencies provided Emergency Shelter bed services to 609 clients (451 households) in December.
- 50 clients (8.2%) exited Emergency Shelter programs to positive housing destinations in December.
- 1,509 unique clients have been served by Emergency Shelter projects since January 2022.



-O- # of People Served by ES programs

• RHY

• VA • Local/Other

Funding Source Key: • CoC • ESG • ESG-CV • PATH

Nashville-Davidson County HMIS, 1.1.22-12.31.22 Prepared by Metro Homeless Impact Division

# **Transitional Housing**



**Transitional Housing (TH)** projects provide individuals and families experiencing homelessness with the interim stability and support needed to successfully move to and maintain permanent housing.

#### HMIS-Participating TH Providers:



- 7 agencies provided Transitional Housing services to 193 clients (159 households) in **December**. This data does not include the Nashville Rescue Mission.
- 11 clients (5.7%) exited Transitional Housing programs to positive housing destinations in December.
- 438 unique clients have been served by Transitional Housing programs since January 2022.



# of People Served by TH programs
 # of People Per Month Exiting TH Programs to permanent destinations

## **Rapid Rehousing**

**Rapid Rehousing (RRH)** projects fund short-or medium-term rental assistance and housing relocation/stabilization services designed to quickly move individuals and families from emergency shelters or places not meant for habitation into permanent housing.

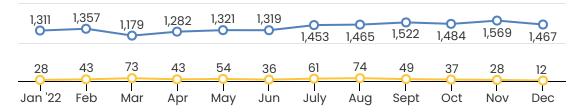
HMIS-Participating RRH Providers:

Catholic Charities  $\bigcirc$   $\bigcirc$ Community Cares Fellowship  $\bigcirc$ The Contributor  $\bigcirc$ 





- 10 agencies provided Rapid Rehousing services to 1,467 clients (708 households) in December.
- 825 of those people (417 households) have moved into housing so far.
- 12 clients exited Rapid Rehousing programs to positive housing destinations in December.
- O clients exited Rapid Rehousing programs to homelessness, institutions, or death in December.
- 2,377 unique clients have been served by Rapid Rehousing programs since January 2022.



• # of People Served by Rapid Rehousing programs

-O- # of People Per Month Exiting RRH Programs to permanent destinations

## **Permanent Housing**

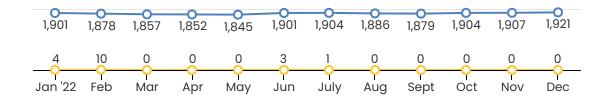


**Permanent Housing (PH)** projects are community-based housing without a designated length of stay in which formerly homeless individuals and families live as independently as possible. Under PH, a program participant must be the tenant on a lease for an initial term that is renewable. Permanent Supportive Housing (PSH) projects are projects that offer permanent housing and supportive services to assist homeless persons with a disability to live independently.

HMIS-Participating PH Providers:

Matthew 25 MDHA Room in the Inn Park Center 🔴 Urban Housing Solutions 🔴

- 5 agencies provided Permanent Housing services to 1,921 clients (1,296 households) in December.
- O clients exited Permanent Housing programs to positive housing destinations in December.
- O clients exited Permanent housing programs to homelessness, institutions, or death in December.
- 2,073 unique clients have been served by PH programs since January 2022.



+ of People Served by Permanent Housing programs
 - + of People Per Month Exiting PH programs to permanent destinations

## **Homelessness Prevention**

**Homelessness Prevention (HP)** projects fund short-and/or medium-term rental assistance and housing relocation and stabilization services (financial assistance and service costs) designed to prevent an at-risk individual or family from moving into an emergency shelter or place not meant for habitation.

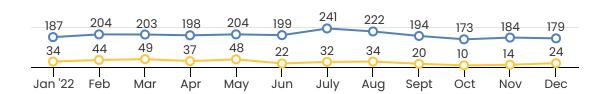
HMIS-Participating HP Providers:

Catholic Charities 
The Contributor 
Nashville CARES

Oasis Center 
Nashville International Center for
Empowerment

Operation Stand Down 
The Salvation Army
Step Up on Second

- 8 agencies provided Homelessness Prevention services to 179 clients (74 households) in December.
- 24 clients exited Homelessness Prevention programs to positive housing destinations in December.
- 580 unique clients have been served by HP programs since January 2022.



# of People Served by Homelessness Prevention programs
 # of People Per Month Exiting HP Programs to permanent destinations