# Nashville HMIS Data Report November 2020

Funding Source Key: • CoC • ESG • ESG-CV • PATH • RHY • VA • Other

#### **Current Participating Projects**

**Rapid Rehousing (RRH)** projects fund short-or medium-term rental assistance and housing relocation/stabilization services designed to quickly move individuals and families from emergency shelters or places not meant for habitation into permanent housing.



**Street Outreach (SO)** projects offer services necessary to reach out to people experiencing unsheltered homelessness, connects them to emergency shelters, housing, or other services, and provides urgent non-facility-based care to people unwilling or unable to access emergency shelter or other housing.



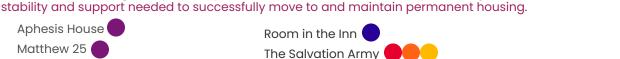
**Emergency Shelter (ES)** projects offer temporary shelter/lodging for people experiencing homelessness in general or specific populations of people experiencing homelessness.



**Homelessness Prevention (HP)** projects fund short-and/or medium-term rental assistance and housing relocation and stabilization services (financial assistance and service costs) designed to prevent an at-risk individual or family from moving into an emergency shelter or place not meant for habitation.



**Transitional Housing (TH)** projects provide individuals and families experiencing homelessness with the interim stability and support needed to successfully move to and maintain permanent housing



**Permanent Housing (PH)** projects are community-based housing without a designated length of stay in which formerly homeless individuals and families live as independently as possible. Under PH, a program participant must be the tenant on a lease for an initial term that is renewable. Permanent Supportive Housing (PSH) projects are projects that offer permanent housing and supportive services to assist homeless persons with a disability to live independently.

Welcome Home Ministries



Operation Stand Down

<sup>\*</sup>This report does not include "Support Services Only" projects or data from the Coordinated Entry process at this time.

## **Rapid Rehousing**

In November 2020, 888 clients have been served by Rapid Rehousing programs in HMIS.

509 households were served, including 568 adults and 320 children.



12% of RRH clients were chronically homeless at entry.


**51%** were Male.

**57%** were Black or **5%** were African American. Hispanic/Latino.

84% of clients were literally homeless prior to enrolling in an RRH program.

**64%** entered an RRH program receiving one or more sources of Income. **6%** of adult participants increased their income from program entry to program exit.

**35%** entered an RRH program receiving one or more sources of Non-Cash Benefits. **67%** of leavers had Non-Cash benefits when they exited an RRH program.



#### Street Outreach...

In November 2020, **7 clients** were **exited** from a Street Outreach program to **permanent housing**.

116 clients were entered into a Street Outreach program in HMIS in November 2020.

The HMIS team is currently undertaking a large-scale data clean-up effort for Street Outreach programs. Many clients had not been exited from the system for several years, causing our system-level data to show extensive "length of time homeless" for these individuals (which may or may not be accurate). We look forward to presenting more comprehensive data from Street Outreach projects in the coming months.

## **Emergency Shelter**

In November 2020, 253 clients have been served by Emergency Shelter programs in HMIS. \*This does not include the

\*This does not include the Nashville Rescue Mission.

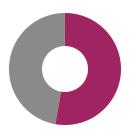
211 households were served, including 214 adults and 38 children.



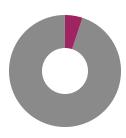
**28%** of ES clients were chronically homeless at entry.



**79%** were Male.



**48%** were Black or African American.



**5%** were Hispanic/Latino.

81% of clients were literally homeless prior to enrolling in an ES program.

**35%** entered an ES program receiving one or more sources of Income. **0%** of adult participants increased their income from program entry to program exit.

**30%** entered an ES program receiving one or more sources of Non-Cash Benefits. **39%** of clients had Non-Cash benefits when they exited an ES program.



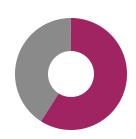
### **Homelessness Prevention**

In November 2020, **344** clients have been served by **Homelessness Prevention** programs in HMIS.

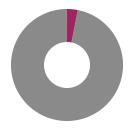
175 households were served, including 227 adults and 117 children.



**68%** were Male.



**59%** were Black or African American.



**3%** were Hispanic/Latino.

73% of clients lived in a rental with no ongoing rental subsidy when entering an HP program.

**73%** entered an HP program receiving one or more sources of Income. **29%** of adult participants increased their income from program entry to program exit.

**23%** entered an HP program receiving one or more sources of Non-Cash Benefits. **21%** of clients had Non-Cash benefits when they exited an HP program.

Program Entry + Entry + Entry + 180 days

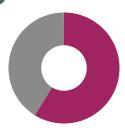
**Transitional Housing** 

In November 2020, **266** clients have been served by **Transitional Housing** programs in HMIS.

214 households were served, including 232 adults and 34 children.



18% of RRH clients were chronically homeless at entry.



**70%** were Male.



47% were Black or <1% were African American. Hispanic/Latino.



**36%** of clients were literally homeless prior to enrolling in a TH program.

50% entered a TH program receiving one or more sources of Income. 12% of adult participants increased their income from program entry to program exit.

40% entered a TH program receiving one or more sources of Non-Cash Benefits. 42% of clients had Non-Cash benefits when they exited a TH program.



## Permanent Housing.

In November 2020, 1709 clients have been served by **Permanent Housing** programs in HMIS.

1054 households were served, including 1200 adults and 507 children.



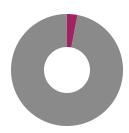
19% of PH clients were chronically homeless at entry.



48% were Male.



65% were Black or African American.



3% were Hispanic/Latino.

69% of clients were literally homeless prior to enrolling in a PH program.

69% entered a PH program receiving one or more sources of Income. 78% of adult participants increased their income from program entry to program exit.

**53%** entered a PH program receiving one or more sources of Non-Cash Benefits.

Entry + 3 Program Entry + 1 Entry + 2 years years Entry year