Nashville Homelessness Data, September 2023

Source: De-duplicated Nashville-Davidson County HMIS data including permanent housing exits and move-in dates from Emergency Shelters*, Transitional Housing, Street Outreach, Rapid Rehousing, and Permanent Housing. This months report does not include clients who were served in Coordinated Entry only.

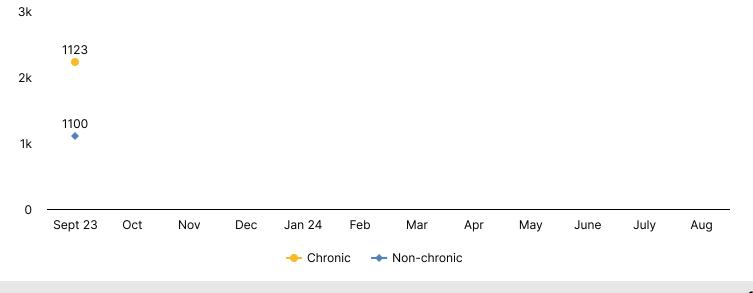


*This data does not include information from the Nashville Rescue Mission or the Domestic Violence Coordinated Entry process.

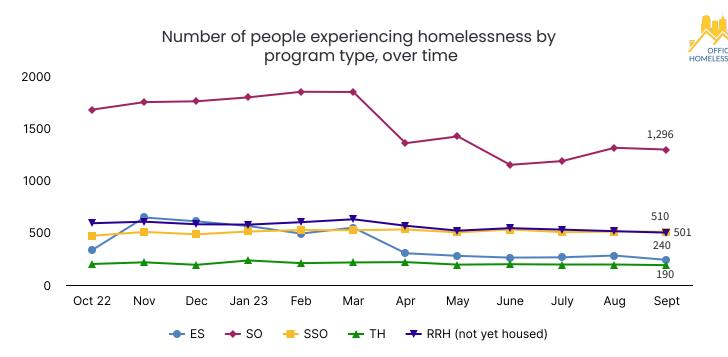
2,223 people experienced homelessness in Nashville in **September 2023**. These 2,223 people were in **1,923 households**; **154 families** and **1,769 adult only households**.



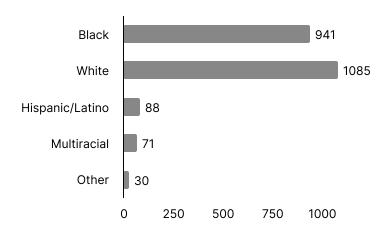
Number of people experiencing chronic homelessness over time



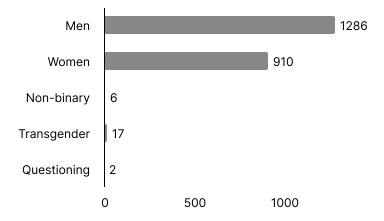
Nashville Homelessness Data, September 2023



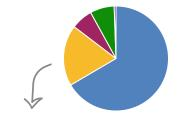
In September, **240** people experiencing homelessness were served in Emergency Shelters, **1,296** in Street Outreach, **190** in Transitional Housing, **510** in Supportive Services only, and **501** in Rapid Re-Housing who had not yet been housed.



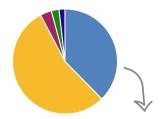
In **September**, **42**% of people experiencing homelessness were Black, **49**% were White, **4**% were Hispanic/Latino, **3**% were Multiracial, and **1**% were other.



In **September**, **58%** of people experiencing homelessness were men, **41%** were women, **<1%** were non-binary, **1%** were transgender, and **<1%** were other.



In family households, **67%** of people are Black and **19%** are White.



In adult only households, **38%** of people are Black and **55%** are White.



Nashville Housing Data, September 2023

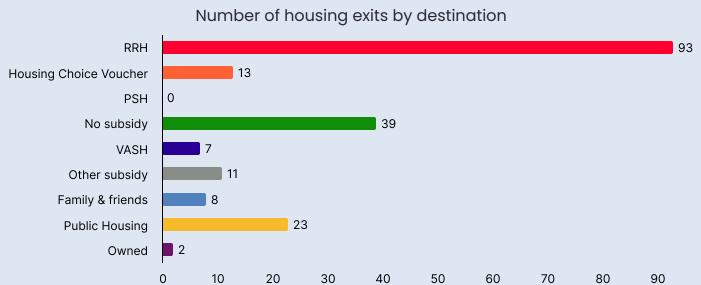
196 people experiencing homelessness were housed in Nashville in **September 2023**. These 196 people were in **103 households**; **41 families** and **63 adult only households**.





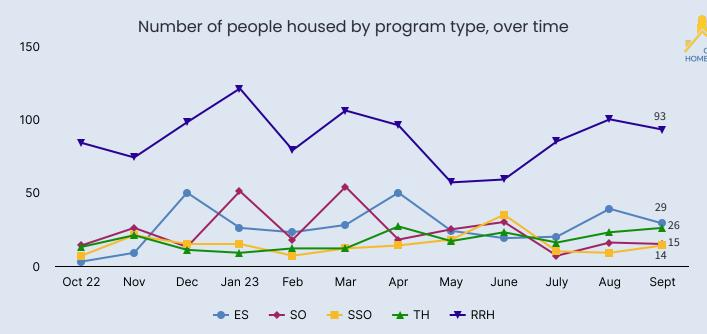
The **Top 3 agencies** who housed the most **households** in **September** were: **Safe Haven Family Shelter (21)**, **Operation Stand Down (21)**, and **The Salvation Army (11)**.



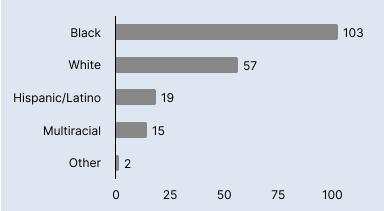


93 people were housed with **rapid re-housing subsidies** in **September**, followed by **39** people who were housed with **no subsidy**, and **23** people who were housed in **public housing units**.

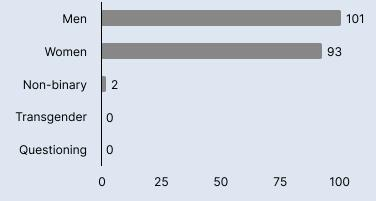
Nashville Housing Data, September 2023



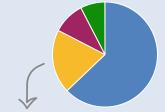
In **September**, **29** people experiencing homelessness were housed from Emergency Shelters, **15** from Street Outreach, **26** from Transitional Housing, **14** from Supportive Services Only, and **93** from Rapid Re-Housing.



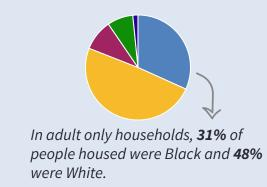
In **September**, **52**% of people housed were Black, **29**% were White, **10**% were Hispanic/Latino, **8**% were Multiracial, and **1**% were other.



In **September**, **52%** of people housed were men, **47%** were women, **1%** were non-binary, **<1%** were transgender, and **<1%** were other.



In family households, **63%** of people housed were Black and **13%** were White.



● Black ● White ● Hispanic/Latino ● Multiracial ● Other

The Top 3 agencies who housed the most people in September were: **Safe Haven Family Shelter**, **Operation Stand Down**, and **The Salvation Army**.