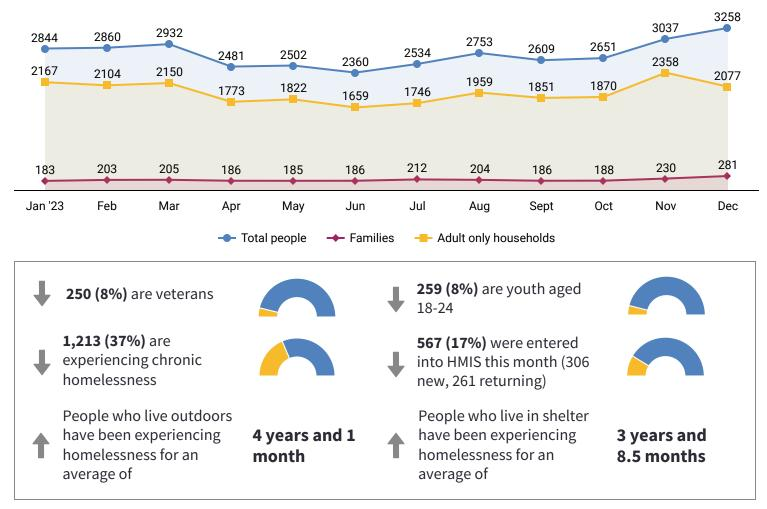
## Nashville Homelessness Data, December 2023

Source: De-duplicated Nashville-Davidson County HMIS data including permanent housing exits and move-in dates from Emergency Shelters, Transitional Housing, Street Outreach, Rapid Rehousing, and Permanent Housing.\*

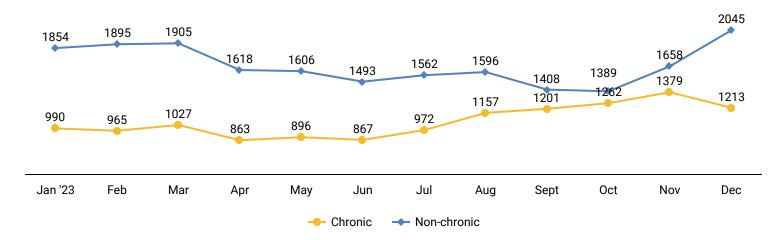


\*This data does not include information from the Nashville Rescue Mission or the Domestic Violence Coordinated Entry process.

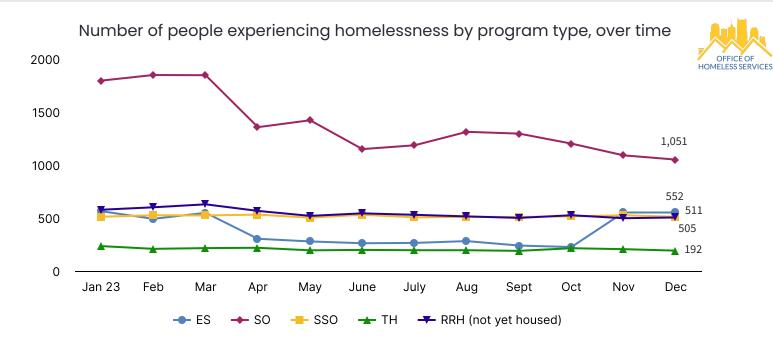
# **3,258 people** experienced homelessness in Nashville in **December 2023**. These 3,258 people were in **2,358** households; **281 families** and **2,077 adult only households**. Over the past 12 months, **8,272 unique people** have experienced homelessness in Nashville.



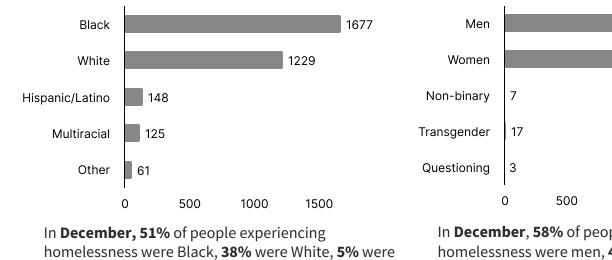
Number of people experiencing chronic homelessness over time



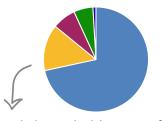
#### Nashville Homelessness Data, December 2023



In December, **552** people experiencing homelessness were served in Emergency Shelters, **1,051** in Street Outreach, **192** in Transitional Housing, **511** in Supportive Services only, and **505** in Rapid Re-Housing who had not yet been housed.



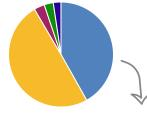
homelessness were Black, **38%** were White, **5%** were Hispanic/Latino, **4%** were Multiracial, and **2%** were other.



*In family households, 71% of people are Black and 14% are White.* 

In **December**, **58%** of people experiencing homelessness were men, **41%** were women, **<1%** were non-binary, **1%** were transgender, and **<1%** were other.

1000



In adult only households, **41%** of people are Black and **49%** are White.

● Black ● White ● Hispanic/Latino ● Multiracial ● Other

1881

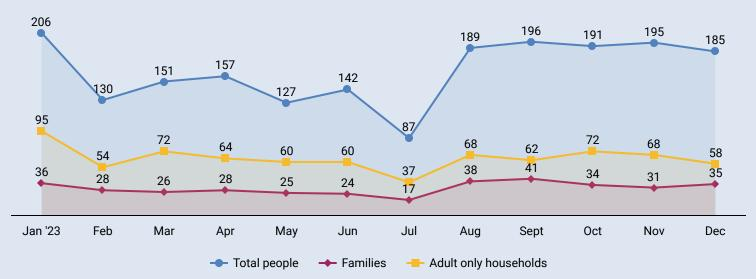
1343

1500

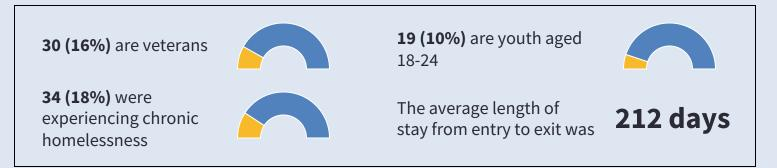
### Nashville Housing Data, December 2023

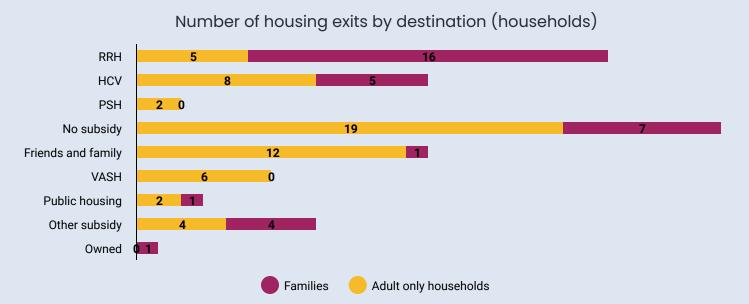
**185 people** experiencing homelessness were housed in Nashville in **December 2023**. These 185 people were in **93 households**; **35 families** and 58 adult only households. Over the past 12 months, **1,956 people** have been housed in Nashville.





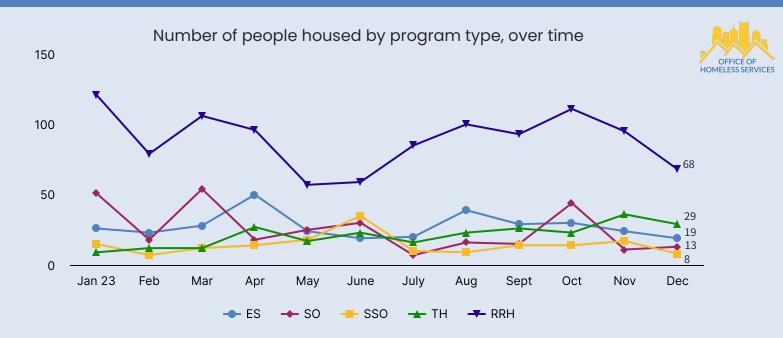
Nashville housed 6% of the total people experiencing homelessness in November; 12% of the families and 3% of the adult only households.



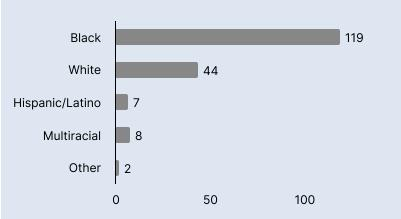


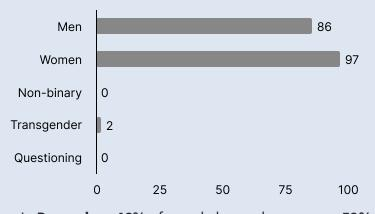
**26 households** were housed with no subsidy in **December**, followed by **21 households** who were housed with rapid re-housing subsidies, **13 households** who were housed with Housing Choice vouchers, and **13** households housed with family and friends.

#### Nashville Housing Data, December 2023



In **December**, **19** people experiencing homelessness were housed from Emergency Shelters, **13** from Street Outreach, **29** from Transitional Housing, **8** from Supportive Services Only, and **68** from Rapid Re-Housing.

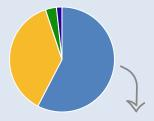




In **November**, **64%** of people housed were Black, **24%** were White, **4%** were Hispanic/Latino, **4%** were Multiracial, and **1%** were other.



In family households, **67%** of people housed were Black and **17%** were White. In **December**, **46%** of people housed were men, **52%** were women, **0%** were non-binary, **1%** were transgender, and **0%** were other.



In adult only households, **58%** of people housed were Black and **37%** were White.

The top agencies who housed the most households in November were: **Operation Stand Down (20)**, **Safe Haven Family Shelter (17)**, and **The Salvation Army (15)**.